**Run-Time Library Reference** 

© 1999 Sony Computer Entertainment Inc.

Publication date: January 1999

Sony Computer Entertainment America 919 E. Hillsdale Blvd., 2nd floor Foster City, CA 94404

Sony Computer Entertainment Europe Waverley House 7-12 Noel Street London W1V 4HH, England

The *Run-Time Library Reference* manual is supplied pursuant to and subject to the terms of the Sony Computer Entertainment PlayStation® License and Development Tools Agreements, the Licensed Publisher Agreement and/or the Licensed Developer Agreement.

The *Run-Time Library Reference* manual is intended for distribution to and use by only Sony Computer Entertainment licensed Developers and Publishers in accordance with the PlayStation® License and Development Tools Agreements, the Licensed Publisher Agreement and/or the Licensed Developer Agreement.

Unauthorized reproduction, distribution, lending, rental or disclosure to any third party, in whole or in part, of this book is expressly prohibited by law and by the terms of the Sony Computer Entertainment PlayStation® License and Development Tools Agreements, the Licensed Publisher Agreement and/or the Licensed Developer Agreement.

Ownership of the physical property of the book is retained by and reserved by Sony Computer Entertainment. Alteration to or deletion, in whole or in part, of the book, its presentation, or its contents is prohibited.

The information in the *Run-Time Library Reference* manual is subject to change without notice. The content of this book is Confidential Information of Sony Computer Entertainment.

PlayStation and PlayStation logos are registered trademarks of Sony Computer Entertainment Inc. All other trademarks are property of their respective owners and/or their licensors.

# Summary Table of Contents

About This Manual	
Changes Since Last Release	V
Related Documentation	V
Manual Structure	V
Developer Reference Series	vi
Typographic Conventions	vii
Developer Support	vii
Chapter 1: Kernel Library	
Structures	1-3
Functions	1-9
Chapter 2: Standard C Library	
Functions	2-2
Chapter 3: Math Library	
Functions	3-3
Chapter 4: Memory Card Library	
Functions	4-3
Chapter 5: Extended Memory Card Library Functions	5-3
	0-0
Chapter 6: Data Compression Library	
Structures	6-3
Functions	6-5
Chapter 7: Basic Graphics Library	
Structures	7-4
Functions	7-33
Macros	7-118
Chapter 8: Basic Geometry Library	
Structures	8-5
Functions	8-21
Chapter 9: Extended Graphics Library	
Structures	9-3
Functions	9-31
Macros	9-110
External Variables	9-113
Chapter 10: CD/Streaming Library	
Structures	10-3
Functions	10-8
Chapter 11: Extended CD-ROM Library	
Structures	11-3
Functions	11-7
Chapter 12: Controller/Peripherals Library Functions	10.0
	12-3
Chapter 13: Link Cable Library	
Functions	13-3
Macros	13-9

#### iv Table of Contents

Chapter 14: Extended Sound Library	
Structures	14-5
Functions	14-14
Chapter 15: Basic Sound Library	
Structures	15-5
Functions	15-15
Chapter 16: Serial Input/Output Library	
Functions	16-3
Chapter 17: HMD Library	
Structures	17-3
Functions	17-23
Chapter 18: PDA Library (libmcx)	
Functions	18-3
Chapter 19: Memory Card GUI Module (mcgui)	
Structures	19-3
Functions	19-10

#### Index

### **About This Manual**

This manual is the latest release of the PlayStation® *Library Reference* as of Run-Time Library release 4.4. The purpose of this manual is to define all available PlayStation run-time library functions, macros and structures. The companion *Run-Time Library Overview* volume describes the structure and purpose of the libraries in programming software for the PlayStation.

### **Changes Since Last Release**

This manual has been significantly changed since the previous version.

The following formatting changes have been made:

- All functions now conform to C function prototype syntax. The description for each argument is to the right of the argument, rather than in a separate "Arguments" section, for easier viewing.
- Similarly, the description for each structure member is to the right of the member name.
- The "Remarks" section has been incorporated into the "Explanation" section.
- The "Return Value" section has been omitted for void functions.

The ability to navigate the reference has been improved:

- More function references have been provided in the "See also" sections. These references are hyperlinked to their definitions.
- Structure names in function definitions, as well as in the "Explanation" section, are also hyperlinked to their definitions.

An attempt has been made to make the text more readable:

- The tenses of function descriptions and explanations have been standardized.
- References to structure members and function parameters are uniformly in italics, e.g. mode.
- Function names are uniformly referred to with parentheses, e.g. ResetGraph().
- Many typographical errors have been fixed.
- In some cases, functions that are extremely similar have been combined into a single section.

A number of other improvements have been made, including corrections to argument order, argument descriptions and return value descriptions.

### **Related Documentation**

This manual should be read in conjunction with the *Run-Time Library Overview*, since the *Overview* summarizes the use of the libraries.

**Note:** the Developer Support Web site posts current developments regarding the run-time libraries and also provides notice of future documentation releases and upgrades.

#### Manual Structure

The Library Reference contains nineteen chapters providing definitions of library structures and functions.

Generally, each chapter defines the structures and/or functions of a single library. Note, however, that some chapters provide definitions for several related libraries. In particular, note that Chapter 2, the Standard C Library, describes libc and libc2. Chapter 12, the Controller/Peripherals Library, describes libetc, libgun, libpad and libtap.

### **Developer Reference Series**

This manual is part of the *Developer Reference Series*, a series of technical reference volumes covering all aspects of PlayStation development. The complete series is listed below:

Manual	Description
PlayStation Hardware	Describes the PlayStation hardware architecture and overviews its subsystems.
PlayStation Operating System	Describes the PlayStation operating system and related programming fundamentals.
Run-Time Library Overview	Describes the structure and purpose of the run-time libraries provided for PlayStation software development.
Run-Time Library Reference	Defines all available PlayStation run-time library functions, macros and structures.
Inline Programming Reference	Describes in-line programming using DMPSX, GTE inline macro and GTE register information.
SDevTC Development Environment	Describes the SDevTC (formerly "Psy-Q") Development Environment for PlayStation software development.
3D Graphics Tools	Describes how to use the PlayStation 3D Graphics Tools, including the animation and material editors.
Sprite Editor	Describes the Sprite Editor tool for creating sprite data and background picture components.
Sound Artist Tool	Provides installation and operation instructions for the DTL-H800 Sound Artist Board and explains how to use the Sound Artist Tool software.
File Formats	Describes all native PlayStation data formats.
Data Conversion Utilities	Describes all available PlayStation data conversion utilities, including both stand-alone and plug-in programs.
CD Emulator	Provides installation and operation instructions for the CD Emulator subsystem and related software.
CD-ROM Generator	Describes how to use the CD-ROM Generator software to write CD-R discs.
Performance Analyzer User Guide	Provides general instructions for using the Performance Analyzer software.
Performance Analyzer Technical Reference	Describes how to measure software performance and interpret the results using the Performance Analyser.
DTL-H2000 Installation and Operation	Provides installation and operation instructions for the DTL-H2000 Development System.
DTL-H2500/2700 Installation and Operation	Provides installation and operation instructions for the DTL-H2500/H2700 Development Systems.

### **Typographic Conventions**

Certain Typographic Conventions are used through out this manual to clarify the meaning of the text. The following conventions apply:

Convention	Meaning
Italic	Function arguments and structure members.
Courier	Literal program code.
Medium Bold	Types and structure/function names (in structure/function definitions only)
Blue	Hyperlink to function or structure description

### **Developer Support**

#### Sony Computer Entertainment America (SCEA)

SCEA developer support is available to licensees in North America only. You may obtain developer support or additional copies of this documentation by contacting the following addresses:

Order Information	Developer Support
In North America:	In North America:
Attn: Developer Tools Coordinator Sony Computer Entertainment America 919 East Hillsdale Blvd., 2nd floor Foster City, CA 94404 Tel: (650) 655-8000	E-mail: DevTech_Support@playstation.sony.com Web: http://www.scea.sony.com/dev Developer Support Hotline: (650) 655-8181 (Call Monday through Friday, 8 a.m. to 5 p.m., PST/PDT)

#### Sony Computer Entertainment Europe (SCEE)

SCEE developer support is available to licensees in Europe only. You may obtain developer support or additional copies of this documentation by contacting the following addresses:

Order Information	Developer Support
In Europe:	In Europe:
Attn: Production Coordinator Sony Computer Entertainment Europe Waverley House 7-12 Noel Street London W1V 4HH Tel: +44 (0) 171 447 1600	E-mail: dev_support@playstation.co.uk Web: https://www-s.playstation.co.uk Developer Support Hotline: +44 (0) 171 447 1680 (Call Monday through Friday, 9 a.m. to 6 p.m., GMT or BST/BDT)

viii About This Manual

## Chapter 1: Kernel Library Table of Contents

Structures	
DIRENTRY	1-3
EvCB	1-4
EXEC	1-5
TCB	1-6
TCBH	1-7
ТоТ	1-8
Functions	
calloc2	1-9
calloc3	1-10
cd	1-11
ChangeClearPAD	1-12
ChangeTh	1-13
close	1-14
CloseEvent	1-15
CloseTh	1-16
DeliverEvent	1-17
DisableEvent	1-18
DisablePAD	1-19
EnableEvent	1-20
EnablePAD	1-21
EnterCriticalSection	1-22
erase	1-23
Exception	1-24
Exec	1-25
ExitCriticalSection	1-26
firstfile	1-27
FlushCache	1-28
format	1-29
free2	1-30
free3	1-31
GetConf	1-32
GetCr	1-33
GetGp	1-34
GetRCnt	1-35
GetSp	1-36
GetSr	1-37
GetSysSp	1-38
InitHeap	1-39
InitHeap2	1-40
InitHeap3	1-41
InitPAD	1-42
ioctl	1-43
Krom2RawAdd	1-44
Krom2RawAdd2	1-45
Load	1-46
	1-47
LoadTest	1-48
lseek	1-49
malloc2	1-50
malloc3	1-51
nextfile	1-52
open	1-53

OpenEvent	1-54
OpenTh	1-55
read	1-56
realloc2	1-57
realloc3	1-58
rename	1-59
ResetRCnt	1-60
ReturnFromException	1-61
SetConf	1-62
SetMem	1-63
SetRCnt	1-64
SetSp	1-65
StartPAD	1-66
StartRCnt	1-67
StopPAD	1-68
StopRCnt	1-69
SwEnterCriticalSection	1-70
SwExitCriticalSection	1-71
SystemError	1-72
TestEvent	1-73
undelete	1-74
UnDeliverEvent	1-75
WaitEvent	1-76
write	1-77
_96_init	1-78
_96_remove	1-79
_boot	1-80
_get_errno	1-81
_get_error	1-82

## DIRENTRY

Directory entries.

Library	Header File	Introduced	Documentation Date
libapi.lib	kernel.h	2.x	12/14/98

#### Structure

struct DIRENTRY {	
char name[20];	Filename
long attr;	Attributes (dependent on file system)
long size;	File size (in bytes)
<pre>struct DIRENTRY *next;</pre>	Pointer to next file entry (for user)
<b>char</b> system[8];	Reserved by system

};

### Explanation

Stores information relating to files registered in the file system.

#### See Also

firstfile(), nextfile()

## EvCB

Event Control Block

Library	Header File	Introduced	Documentation Date
libapi.lib	kernel.h	2.x	12/14/98

#### Structure

struct EvCB {	
u_long desc;	Cause descriptor
long status;	Status
long spec;	Event type
long mode;	Mode
( <b>long</b> *FHandler)();	Pointer to a function type handler
long system[2];	Reserved by system
•	

};

#### Explanation

Stores information for each event.

#### See Also

OpenEvent(), GetConf(), SetConf().

## EXEC

Execution file data structure.

Library	Header File	Introduced	Documentation Date
libapi.lib	kernel.h	2.x	12/14/98

### Structure

struct EXEC {	
unsigned long pc0;	Execution start address
unsigned long gp0;	gp register initial value
unsigned long t_addr;	Starting address of initialized text section
unsigned long t_size;	Size of text section
unsigned long d_addr;	Starting address of initialized data section
unsigned long d_size;	Size of initialized data section
unsigned long b_addr;	Uninitialized data section start address
unsigned long b_size;	Uninitialized data section size
unsigned long s_addr;	Stack start address (specified by the user)
unsigned long s_size;	Stack size (specified by the user)
unsigned long sp;	Register shunt variable
unsigned long fp;	Register shunt variable
unsigned long gp;	Register shunt variable
unsigned long ret;	Register shunt variable
unsigned long base;	Register shunt variable
·	

### };

### Explanation

Stores information for loading and executing a program. The data is stored in the first 2K bytes of the execution file (PS-X EXE format). By adding stack information and transfering it to Exec(), the program is activated.

#### See Also

Exec()

## тсв

Task Control Block.

Library	Header File	Introduced	Documentation Date
libapi.lib	kernel.h	2.x	12/14/98

### Structure

struct TCB {	
long status;	Status
long mode;	Mode
unsigned long reg[NREGS];	Register saving area (specified by register
	designation macro)
long system[6];	Reserved by system

};

### Explanation

Stores a context (including contents of the registers) for thread management.

#### See Also

OpenTh(), ChangeTh(), GetConf(), SetConf()

## тсвн

Task Control Block Header.

Library	Header File	Introduced	Documentation Date
libapi.lib	kernel.h	2.x	12/14/98

#### Structure

#### struct TCBH {

```
struct TCB *entry;
long flag;
```

Pointer to execution TCB System reserved

### Explanation

};

Used for thread management. *entry* is a pointer to the currently executing TCB.

#### See Also

OpenTh(), ChangeTh()

## ТоТ

System Table Information.

Library	Header File	Introduced	Documentation Date
libapi.lib	kernel.h	2.x	12/14/98

### Structure

struct ToT {

Pointer to a system table start address
System table size (in bytes)

### };

#### Explanation

Information about various system tables used by the kernel. The tables begin at address 0x00000100.

### calloc2

Allocate a block in main memory.

Library	Header File	Introduced	Documentation Date
libapi.lib	malloc.h	3.6	12/14/98

#### Syntax

void \*calloc2(
size\_t n,
size\_t s)

Number of partitions Size of one partition

### Explanation

Allocates a block of n\*s bytes in the heap memory and initializes it to 0. Corresponds to InitHeap2().

#### **Return value**

Pointer to the allocated memory block. If allocation fails, NULL is returned.

#### See Also

InitHeap2(), malloc2(), realloc2(), free2()

### calloc3

Allocate a block in main memory.

Library	Header File	Introduced	Documentation Date
libapi.lib	malloc.h	4.0	12/14/98

#### Syntax

void *calloc3 (	
size_t n,	Number of partitions
size_t s)	Size of one partition

#### Explanation

Allocates a block of n\*s bytes in the heap memory and initializes it to 0. Corresponds to InitHeap3().

#### **Return value**

A pointer to the allocated memory block. If allocation fails, NULL is returned.

#### See Also

InitHeap3(), malloc3(), realloc3(), free3()

### cd

Change default directory.

Library	Header File	Introduced	Documentation Date
libapi.lib	libapi.h	2.x	12/14/98

#### Syntax

#### long cd(

char \*path)

Pointer to the default directory path

### Explanation

Changes the default directory path for a given file system (specified by the device name at the beginning of *path*).

#### **Return value**

1 if it succeeds, and 0 otherwise.

#### See Also

## ChangeClearPAD

Set the control driver.

Library	Header File	Introduced	Documentation Date
libapi.lib	libapi.h	2.x	12/14/98

#### **Syntax**

void ChangeClearPAD( long val)

Vertical retrace line interruption clear flag

#### Explanation

if *val* is 1, interrupt processing in a control driver started by a vertical retrace line interrupt is completed. If *val* is 0, processing is passed to a lower priority interrupt module without completion.

#### See Also

StartPAD(), StopPAD(), StartCARD() (see libcard), StopCARD() (see libcard)

## ChangeTh

Change the thread to be executed.

Library	Header File	Introduced	Documentation Date
libapi.lib	libapi.h	2.x	12/14/98

#### Syntax

long ChangeTh(	
unsigned long thread)	Thread

Thread descriptor

#### Explanation

Transfers execution to the thread specified by *thread*. The current thread is saved in a TCB. This function returns when the original thread is restored.

Before executing ChangeTh(), initialize TCB reg [R-SR] to the following:

- The interrupt context is 0X404
- The main flow is 0X401

#### **Return value**

On success and re-execution, the function returns 1. On failure, it returns 0. The return value on reexecution can be changed by any other thread.

#### See Also

OpenTh()

### close

Close a file.

Library	Header File	Introduced	Documentation Date
libapi.lib	libapi.h	2.x	12/14/98

### Syntax

int close( int fd)

File descriptor

#### Explanation

Closes the file specified by fd.

#### **Return value**

fd, if the function succeeds, -1 otherwise.

#### See Also

Open()

## CloseEvent

Close an event.

Library	Header File	Introduced	Documentation Date
libapi.lib	libapi.h	2.x	12/14/98

#### **Syntax**

long CloseEvent( unsigned long event)

Event descriptor

#### Explanation

Releases the EvCB specified by event. Must be executed in a critical section.

#### **Return value**

1 on success, 0 on failure.

#### See Also

OpenEvent(), EnterCriticalSection(), SwEnterCriticalSection()

## CloseTh

Close a thread.

Library	Header File	Introduced	Documentation Date
libapi.lib	libapi.h	2.x	12/14/98

#### **Syntax**

long closeTh( unsigned long thread)

Thread descriptor

#### Explanation

Closes a thread and releases its TCB. Must be executed in a critical section.

#### **Return value**

1 on success, 0 on failure.

#### See Also

OpenTh(), EnterCriticalSection(), SwEnterCriticalSection()

## DeliverEvent

Generate an event.

Library	Header File	Introduced	Documentation Date
libapi.lib	libapi.h	2.x	12/14/98

#### Syntax

void DeliverEvent(	
unsigned long ev1,	Cause descriptor
long ev2)	Event class

#### Explanation

Delivers an event if the event's current status is EvStACTIVE (event not yet generated, generation possible). If the event mode is EvMdINTR, the event handler function is called. If the event mode is EvMdNOINTR, the event status is changed to EvStALREADY (event already occurred, generation prohibited). This function must be executed in a critical section.

#### See Also

UnDeliverEvent(), OpenEvent(), TestEvent(), EnterCriticalSection(), SwEnterCriticalSection(), DisableEvent(), EnableEvent(), WaitEvent(), CloseEvent()

## DisableEvent

Disable an event.

Library	Header File	Introduced	Documentation Date
libapi.lib	libapi.h	2.x	12/14/98

#### **Syntax**

long DisableEvent(			
unsigned long event)			

Event descriptor

#### Explanation

Inhibits occurrence of an event specified by the descriptor *event*. It changes the event status to EvStWAIT (event generation prohibited).

#### **Return value**

1 on success, 0 on failure.

#### See Also

EnableEvent()

## **DisablePAD**

Disable communication with the controller.

Library	Header File	Introduced	Documentation Date
libapi.lib	libapi.h	2.x	12/14/98

#### **Syntax**

void DisablePad(void)

#### Explanation

Temporarily disables communication with the controller.

Unlike StopPAD(), which deletes the controller handler activated by Vsync interrupts, this function simply skips controller communication by setting a flag in the handler.

Since a controller normally communicates via Vsync interrupts, this function can be used in situations when the controller status is needed less frequently than every 1/60 sec.

See Also

EnablePAD(), StopPAD()

## EnableEvent

Enable occurrence of an event.

Library	Header File	Introduced	Documentation Date
libapi.lib	libapi.h	2.x	12/14/98

#### Syntax

long EnableEvent(	
unsigned long event	)

Event descriptor

#### Explanation

Enables occurrence of an event specified by the descriptor *event*. It changes the event status to EvStACTIVE (event not yet generated, generation possible).

#### **Return value**

1 on success, 0 on failure.

#### See Also

DisableEvent(), TestEvent()

## EnablePAD

Enable communication with the controller.

Library	Header File	Introduced	Documentation Date
libapi.lib	libapi.h	2.x	12/14/98

#### Syntax

void EnablePAD(void)

#### Explanation

Enables communication with a controller which was disabled with DisablePAD(). Although a normal controller communicates via Vsync interrupts, this function is used only with timing longer than 1/60 sec. when the controller status is not needed.

#### See Also

DisablePAD()

## **EnterCriticalSection**

Disable interrupts.

Library	Header File	Introduced	Documentation Date
libapi.lib	libapi.h	2.x	12/14/98

#### Syntax

void EnterCriticalSection(void)

#### Explanation

Disables interrupts (enters a critical section).

Executes an internal system call and destroys the interrupt context. However, does not call the main function from the event handler callback interrupt context.

#### **Return value**

0 when this function is called in a critical section, 1 otherwise.

#### See Also

ExitCriticalSection()

### erase

Delete a file.

Library	Header File	Introduced	Documentation Date
libapi.lib	libapi.h	2.x	12/14/98

#### Syntax

long erase( char \*name)

Pointer to a filename

#### Explanation

Deletes the file specified by name.

This function was formerly called "delete."

#### **Return value**

1 on success, 0 on failure.

#### See Also

undelete()

## Exception

Cause an interrupt.

Library	Header File	Introduced	Documentation Date
libapi.lib	libapi.h	2.x	12/14/98

#### **Syntax**

void Exception(void)

#### Explanation

Causes an interrupt, and stores the current context in the execution TCB. It is also valid in a critical section. Executes an internal call and destroys the exception context.

#### See Also

ChangeTh(), ReturnFromException()

## Exec

Execute an execution file.

Library	Header File	Introduced	Documentation Date
libapi.lib	libapi.h	2.x	12/14/98

#### Syntax

long Exec(	
struct EXEC *exec,	Pointer to execution file information
long argc,	Number of arguments
char *argv)	Pointer to argument

#### Explanation

Executes a module that has already been loaded into memory, using the execution file information specified by *exec*. If *exec*->s\_addr is 0, neither the stack nor frame pointers are set.

The function does the following:

- Clears a data section without initial values to zero.
- Saves sp, fp, and gp, and then initializes them. (fp is set to the same value as sp.)
- Sets the arguments of main() in the a0 and a1 registers.
- Calls the execution start address.
- Restores sp, fp, and gp after a return is made.

It must be executed in a critical section.

This function needs the ISO 9660 file system to run properly. Call \_96\_init() to initialize the system and \_96\_remove() to exit the system.

#### **Return value**

1 on success; 0 on failure.

See Also

Load(), \_96\_init(), \_96\_remove()

## ExitCriticalSection

Enable interrupts.

Library	Header File	Introduced	Documentation Date
libapi.lib	libapi.h	2.x	12/14/98

#### Syntax

void ExitCriticalSection(void)

#### Explanation

Enables interrupts (exits from a critical section).

Executes an internal system call and destroys the interrupt context. However, it does not call the main function from the event handler callback interrupt context.

#### See Also

EnterCriticalSection()

## firstfile

Find the first file matching a filename.

Library	Header File	Introduced	Documentation Date
libapi.lib	libapi.h	2.x	12/14/98

#### Syntax

struct DIRENTRY *firstfile(	
char *name,	Pointer to a filename
struct DIRENTRY *dir)	Pointer to the buffer holding information relating to the
	referenced file.

#### Explanation

Finds the first file corresponding to the filename pattern *name*, and stores data relating to this file in the directory *dir*. The wildcard characters "?" (standing for any one character) and "\*" (standing for a character string of any length) can be used in the filename pattern. Characters specified after "\*" are ignored.

#### **Return value**

Returns *dir* if it succeeds, and 0 otherwise.

#### See Also

nextfile()

## FlushCache

Flush instruction cache.

Library	Header File	Introduced	Documentation Date
libapi.lib	libapi.h	2.x	12/14/98

#### **Syntax**

void FlushCache(void)

#### Explanation

Flushes the instruction cache (I-cache). Must be executed in a critical section.

#### See Also

EnterCriticalSection()

# format

Initialize file system.

Library	Header File	Introduced	Documentation Date
libapi.lib	libapi.h	2.x	12/14/98

#### **Syntax**

long format( char \*fs)

Pointer to file system name

## Explanation

Initializes file system *fs*. This function is only effective on writeable file systems.

When initializing the Memory Card, it's preferable to use the libcard function \_card\_format().

#### **Return value**

Always returns 1.

### See Also

\_card\_format() (see libcard)

# free2

Free allocated memory blocks.

Library	Header File	Introduced	Documentation Date
libapi.lib	malloc.h	3.6	12/14/98

#### Syntax

void free2

(void \*block)

Area to be released

### Explanation

Releases a memory block that was allocated by calloc2(),malloc2(), or realloc2(). Corresponds to InitHeap2().

#### See Also

InitHeap2(), calloc2(), malloc2(), realloc2()

# free3

Free allocated memory blocks.

Library	Header File	Introduced	Documentation Date
libapi.lib	malloc.h	4.0	12/14/98

#### Syntax

void free3

(void \*block)

Area to be released

## Explanation

Releases a memory block that was allocated by calloc3(), malloc3(), or realloc3().

### See Also

InitHeap3(), calloc3(), malloc3(), realloc3()

# GetConf

Get the kernel configuration.

Library	Header File	Introduced	Documentation Date
libapi.lib	libapi.h	3.0	12/14/98

### Syntax

void GetConf(	
unsigned long *ev,	Pointer to number of event management blocks
unsigned long *tcb,	Pointer to number of task management blocks
unsigned long *sp)	Ignored

#### Explanation

Stores a system configuration parameter set by SetConf() to the address given by the pointer as the argument. It returns an undefined value before the execution of SetConf() because this function refers to its internal parameter.

#### See Also

SetConf()

# GetCr

Get cause register value.

Library	Header File	Introduced	Documentation Date
libapi.lib	libapi.h	3.0	12/14/98

### Syntax

## unsigned long GetCr(void)

### Explanation

Gets the value of the cause register (a coprocessor control register).

#### Table 1-1: Description of Cause-Register Bits for GetCr

Bit	Description
31-6	Reserved by the system
5-2	Exception code
	0000 External interrupt
	0001 Not used
	0010 Not used
	0011 Not used
	0100 Address read error
	0101 Address write error
	0110 Command bus error
	0111 Data bus error
	1000 System call
	1001 Break point
	1010 Undefined command
	1011 Co-processor not mounted
	1100 Overflow
1-0	Reserved by the system

#### **Return value**

The current cause register value.

#### See Also

OpenTh()

# GetGp

Get value of gp register.

Library	Header File	Introduced	Documentation Date
libapi.lib	libapi.h	3.0	12/14/98

### Syntax

unsigned long GetGp(void)

### Explanation

Gets the value of the gp register.

#### **Return value**

The current gp register value.

#### See Also

OpenTh(), Load(), Exec()

# GetRCnt

Get value of a root counter.

Library	Header File	Introduced	Documentation Date
libapi.lib	libapi.h	2.x	12/14/98

#### **Syntax**

long GetRCnt( long spec)

Root counter

#### Explanation

Returns the current value of root counter *spec*. To be used when root counter *spec* has been set by SetRCnt to a polling mode (RCntMdNOINTR).

#### **Return value**

The 32-bit unsigned expanded counter value. On failure, it returns -1.

#### See Also

SetRCnt(), StartRCnt(), StopRCnt(), ResetRCnt()

# GetSp

Get value of stack pointer.

Library	Header File	Introduced	Documentation Date
libapi.lib	libapi.h	3.0	12/14/98

#### Syntax

unsigned long GetSp(void)

### Explanation

Gets value of sp register.

#### **Return value**

The current sp register value.

### See Also

OpenTh(), Load(), Exec(), SetSp()

# GetSr

Get value of status register.

Library	Header File	Introduced	Documentation Date
libapi.lib	libapi.h	3.0	12/14/98

## Syntax

## unsigned long GetSr(void)

### Explanation

Gets the value of the status register.

Bit	Description
31-28	Co-processor installation flag (1: Installed); Bit 29 is GTE.
27-11	Reserved by the system
10	Always 1
9-3	Reserved by the system
2	Main flow interrupt permission (1: Permission)
1	Reserved by the system
0	Interrupt permission (1: Permission)

## **Return value**

The current status register value.

### See Also

OpenTh()

# GetSysSp

Get address of system stack.

Library	Header File	Introduced	Documentation Date
libapi.lib	libapi.h	3.0	12/14/98

#### Syntax

long GetSysSp(void)

#### Explanation

Gets the highest address of a system stack area for event handler function execution.

The size of the stack area is 2 K-bytes.

### **Return value**

Highest address of the system stack area

## See Also

GetSp()

# InitHeap

Initialize heap area.

Library	Header File	Introduced	Documentation Date
libapi.lib	libapi.h	2.0	12/14/98

## Syntax

void InitHeap(	
unsigned long *head,	Pointer to heap start address
unsigned long size)	Heap size (a multiple of 4, in bytes)

#### Explanation

Initializes a group of standard function library memory control functions. After using this function, malloc(), free(), etc. are usable.

There is some overhead, so the entire size in bytes cannot be used.

Must be executed in a critical section. If several executions of this function overlap, the previous memory control information is lost.

#### See Also

malloc() (see libc/libc2)

# InitHeap2

Initialize heap area.

Library	Header File	Introduced	Documentation Date
libapi.lib	malloc.h	3.6	12/14/98

Syntax	
void InitHeap(	
void *head,	Pointer to heap start address
long size)	Heap size (a multiple of 4, in bytes)

#### Explanation

Initializes a heap area of *size* bytes. (Since there is overhead, the entire size in bytes cannot be used.)

After calling this function, the library memory routines in the "malloc3" group (malloc3(), free3(), etc.) are usable. This routine fixes a bug in InitHeap() but has larger program size since this is a memory resident function. See "Memory Allocation Functions" in the Kernel chapter of the Library Overview for more information on the malloc systems.

If several executions of this function overlap, the previous memory control information is lost.

## See Also

InitHeap(), malloc2(), realloc2(), calloc2(), free2()

# InitHeap3

Initialize heap area.

Library	Header File	Introduced	Documentation Date
libapi.lib	malloc.h	4.0	12/14/98

#### Syntax

void InitHeap3(	
void *head,	Pointer to heap start address
long size)	Heap size (a multiple of 8, in bytes)

#### Explanation

Initializes a heap area of *size* bytes. If *size* is not divisible by 8, the remainder after dividing by 8 is discarded and isn't allocated. (Since there is overhead, the entire size in bytes cannot be used.)

After calling this function, the library memory routines in the "malloc3" group (malloc3(), free3(), etc.) are usable. This function is a higher speed than the "malloc2" system and is smaller in size. See "Memory Allocation Functions" in the Kernel chapter of the Library Overview for more information on the malloc systems.

If several executions of this function overlap, the previous memory control information is lost.

#### See Also

InitHeap(), InitHeap2(), malloc3(), realloc3(), calloc3(), free3()

# InitPAD

Initialize the controller.

Library	Header File	Introduced	Documentation Date
libapi.lib	libapi.h	2.x	12/14/98

#### Syntax

long InitPAD(	
char *bufA, char *bufB,	Pointers to incoming data buffers
long lenA, long lenB)	Length of incoming data buffers (in bytes)

#### Explanation

Registers a receive data buffer for the controller. For the format of this buffer, see "Receive Buffer Data Format" of Chapter 13 (Controller/Peripherals Library) of the Library Overview.

Since it is possible for mistakes to occur when an unexpected controller is connected to the receive data length, always allocate 34 bytes.

When using the Multi Tap, use InitTAP(). When using the gun controller, use InitGUN().

#### **Return value**

Always 1.

#### See Also

StartPAD(), StopPAD(), ChangeClearPAD(), InitTAP() (see libetc), InitGUN() (see libetc).

# ioctl

Control devices.

Library	Header File	Introduced	Documentation Date
libapi.lib	libapi.h	2.x	12/14/98

#### Syntax

long ioctl(	
int fd,	File descriptor
int com,	Control command
int arg)	Control command argument

## Explanation

Executes control commands on the device. Details of the commands and their arguments are given separately for each device.

#### **Return value**

1 if it succeeds and 0 otherwise.

#### See Also

open()

# Krom2RawAdd

Get Kanji font pattern addresses.

Library	Header File	Introduced	Documentation Date
libapi.lib	libapi.h	3.0	12/14/98

#### Syntax

#### unsigned long Krom2RawAdd( unsigned short sjiscode)

Shift-JIS code

#### Explanation

Gets the starting address in the kernel of the font pattern for the Kanji character specified by *sjiscode*.

Refer to the codeview sample in \psx\kanji\sjiscode for a list of usable fonts and the actual fonts themselves.

#### **Return value**

The starting address of a Kanji font pattern. If there is no font data corresponding to the specified Kanji character, a value of -1 is returned.

**Bug alert:** The normal arguments are Shift-JIS code values between 0x8140~0x84BE or 0x889F~0x9872. If a Shift-JIS code within that region corresponds to a blank area in the code table, a font pattern unrelated to that code is returned as the starting address. This problem has been corrected in Krom2RawAdd2, so we recommend using Krom2RawAdd2 to obtain the font pattern starting address.

#### See Also

Krom2RawAdd2()

# Krom2RawAdd2

Get shift-JIS font pattern addresses.

Library	Header File	Introduced	Documentation Date
libapi.lib	libapi.h	3.2	12/14/98

#### Syntax

unsigned long Krom2RawAdd2( unsigned short sjiscode)

Shift-JIS code

#### Explanation

Gets the starting address in the font pattern kernel for the non-Kanji/Kanji level 1 character specified by the *sjiscode*.

(Refer to the codeview sample in \psx\kanji\sjiscode for a list of usable fonts and the actual fonts themselves.)

#### **Return value**

The font pattern starting address. When there is no font data corresponding to the specified shift-JIS code, an address containing a full space font pattern is returned.

#### See Also

Krom2RawAdd()

# Load

Load an execution file.

Library	Header File	Introduced	Documentation Date
libapi.lib	libapi.h	2.x	12/14/98

#### Syntax

long Load(	
char *name,	Pointer to filename
<pre>struct EXEC *exec)</pre>	Pointer to execution file information

#### Explanation

Reads the PlayStation EXE format file *name* to the address specified by its internal header, and writes internal information to *exec*.

This function needs the ISO 9660 file system to run properly. To initialize this system, call \_96\_init(); to exit the system, call \_96\_remove().

Calls FlushCache() internally.

#### **Return value**

1 if it succeeds, and 0 otherwise.

#### See Also

Exec(), FlushCache(), \_96\_init(), \_96\_remove()

# LoadExec

Load and execute an execution file.

Library	Header File	Introduced	Documentation Date
libapi.lib	libapi.h	2.x	12/14/98

#### **Syntax**

void LoadExec(	
char *name,	Pointer to a PS-X EXE format execution file name (fewer than
	19 characters)
unsigned long s_addr,	Stack area starting address
unsigned long s_size)	Number of bytes in stack area

#### Explanation

Calls Load() and Exec(), then reads a file name into memory and executes the file. *s\_addr* and *s\_size* are passed to Exec() and set by the structure EXEC.

This function needs the ISO 9660 file system to run properly. To initialize this system, call \_96\_init(); to exit the system, call \_96\_remove().

#### See Also

Load(), Exec(), \_96\_init(), \_96\_remove()

# LoadTest

Load test.

Library	Header File	Introduced	Documentation Date
libapi.lib	libapi.h	2.x	12/14/98

### Syntax

#### long LoadTest( char \*name, struct EXEC \*exec)

Pointer to filename Pointer to data in an execution file

### Explanation

Writes internal information from a PS-X EXE format file name to exec.

#### **Return value**

The execution starting address. On failure, it returns 0.

#### See Also

Load()

# lseek

Move a file pointer.

Library	Header File	Introduced	Documentation Date
libapi.lib	libapi.h	2.x	12/14/98

#### Syntax

unsigned long lseek(	
int fd,	File descriptor
unsigned int offset,	Number of bytes to move pointer
int flag)	Start point flag

### Explanation

Moves a file pointer of the device indicated by the descriptor fd.

If *flag* is SEEK\_SET, movement starts at the start of the file; if *flag is* SEEK\_CUR, movement starts with the current position.

This function does not apply to a PC communication link.

#### **Return value**

The current file pointer, if it succeeds. On failure, it returns -1.

### See Also

open(), read(), write()

## malloc2

Allocate main memory.

Library	Header File	Introduced	Documentation Date
libapi.lib	malloc.h	3.6	12/14/98

#### Syntax

void \*malloc2 ( size\_t s)

Size of memory block to be allocated

#### Explanation

Allocates *s* bytes of memory block from the heap memory. InitHeap2() must be executed in advance.

Heap memory is defined as below:

Low Address High Address Module Highest Address + 4 On-board memory - 64KB

#### **Return value**

A pointer to the allocated memory block. On failure, NULL is returned.

#### See Also

InitHeap2(), calloc2(), realloc2(), free2()

# malloc3

Allocate main memory.

Library	Header File	Introduced	Documentation Date
libapi.lib	malloc.h	4.0	12/14/98

#### **Syntax**

void \*malloc3 ( size\_t s)

Size of memory block to be allocated

#### Explanation

Allocates *s* bytes of memory block from the heap memory. InitHeap3() must be executed in advance.

Refer to the section entitled "Memory Allocation Functions" in the Kernel chapter of the Library Overview for the differences between the various malloc systems.

#### **Return value**

A pointer to the allocated memory block. If allocation fails, NULL is returned.

#### See Also

InitHeap3(), calloc3(), realloc3(), free3()

# nextfile

Find the next file matching a filename.

Library	Header File	Introduced	Documentation Date
libapi.lib	libapi.h	2.x	12/14/98

#### Syntax

struct	DIRENTRY	*nextfile(
struct	DIRENTRY	*dir <b>)</b>

Pointer to buffer holding file information

#### Explanation

Continues a file lookup under the same conditions as the previous call to firstfile(). If it finds a corresponding file, it stores file information in *dir*.

If the shell cover of the CD-ROM drive has been opened since the execution of the previous firstfile() call, this function fails, and reports that the file has not been found.

#### **Return value**

*dir* if it succeeds, and 0 otherwise.

See Also

firstfile()

## open

Open a file.

Library	Header File	Introduced	Documentation Date
libapi.lib	libapi.h	2.x	12/14/98

#### Syntax

long open(	
char *devname,	Pointer to a filename
int flag)	Open mode

#### Explanation

Opens a device for low-level input/output, and returns the descriptor. The values of *flag* are dependent on the device; they can be the following:

## Table 1-3: Open Modes

Macro	Open mode
O_RDONLY	Read only
O_WRONLY	Write only
O_RDWR	Both read and write
O_CREAT	Create new file
O_NOBUF	Non-buffer mode
O_NOWAIT	Asynchronous mode

#### **Return value**

The file descriptor, if the function succeeds. On failure, it returns -1.

#### See Also

close()

# OpenEvent

Open an event.

Library	Header File	Introduced	Documentation Date
libapi.lib	libapi.h	2.x	12/14/98

#### Syntax

long OpenEvent(	
unsigned long desc,	Cause descriptor
long spec,	Event type
long mode,	Mode
long *func())	Pointer to the handler function

#### Explanation

Secures an EvCB for an event with the descriptor *desc* and event class *spec*. Must be executed in a critical section.

#### **Return value**

The event descriptor, if the function succeeds. On failure, it returns -1.

#### See Also

CloseEvent(), DeliverEvent(), EnterCriticalSection()

# OpenTh

Open a thread.

Library	Header File	Introduced	Documentation Date
libapi.lib	libapi.h	2.x	12/14/98

#### Syntax

unsigned long OpenTh(	
unsigned long (*func)(),	Pointer to the execution start function
unsigned long sp,	Stack pointer value
unsigned long gp)	Global pointer value

#### Explanation

Secures a TCB for a given thread, and initializes it with the arguments given. Must be executed in a critical section.

The thread can be executed using ChangeTh().

#### **Return value**

The thread descriptor, if the function succeeds. On failure, it returns -1.

#### See Also

CloseTh(), ChangeTh()

## read

Read data from a file

Library	Header File	Introduced	Documentation Date
libapi.lib	libapi.h	2.x	12/14/98

#### Syntax long read ( long fd, void \*buf,

File descriptor Pointer to read buffer address Number of bytes to read

## Explanation

long n)

Reads *n* bytes from the descriptor *fd* to the area specified by *buf*.

#### **Return value**

The actual number of bytes read into the area. An error returns -1.

#### See Also

open(), lseek()

# realloc2

Change a block's memory allocation.

Library	Header File	Introduced	Documentation Date
libapi.lib	malloc.h	3.6	12/14/98

#### Syntax

void *realloc2(	
void *block,	Area to be reallocated
size_t s)	Size of area to be reallocated

#### Explanation

Changes the size of the memory block previously allocated to *s* bytes. Same as malloc2() when *block* is NULL. Corresponds to InitHeap2().

#### **Return value**

A pointer to the reallocated memory block. The address may be from the original. If reallocation fails, NULL is returned, and the original block is not released.

#### See Also

calloc2(), malloc2(), free2()

# realloc3

Change a block's memory allocation.

Library	Header File	Introduced	Documentation Date
libapi.lib	malloc.h	4.0	12/14/98

#### Syntax

void *realloc3	
(void *block,	Area to be reallocated
size_t s)	Size of area to be reallocated

#### Explanation

Changes the size of the memory block previously allocated to *s* bytes. When *block* is NULL, it operates in the same way as malloc3().

#### **Return value**

A pointer to the reallocated block address; this address may be different from the original. If reallocation fails, NULL is returned, and the original block is not released. NULL is also returned if *s* is 0.

#### See Also

InitHeap3(), calloc3(), malloc3(), free3()

## rename

Change a file name.

Library	Header File	Introduced	Documentation Date
libapi.lib	libapi.h	2.x	12/14/98

## Syntax

long rename(	
char *src,	Pointer to the old filename
char *dest)	Pointer to the new filename

## Explanation

Changes a filename from *src* to *dest*. In both cases, the full path from the device name must be specified. This function is only effective on writeable file systems.

#### **Return value**

1 if it succeeds, and 0 otherwise.

#### See Also

open()

# ResetRCnt

Reset a root counter.

Library	Header File	Introduced	Documentation Date
libapi.lib	libapi.h	2.x	12/14/98

#### Syntax

long ResetRCnt( long spec)

Root counter specification

## Explanation

Resets the root counter spec to 0.

### **Return value**

1 if it succeeds, and 0 otherwise. (0 is always returned if you specify RCntCNT3, since it can't be set.)

#### See Also

SetRCnt(), GetRCnt(), StartRCnt(), StopRCnt()

# ReturnFromException

Return from exception.

Library	Header File	Introduced	Documentation Date
libapi.lib	libapi.h	2.x	12/14/98

#### **Syntax**

void ReturnFromException(void)

#### Explanation

Accesses the exception context and returns from exception processing. It is used in an event handler or callback function.

## See Also

Exception()

# SetConf

Modify the kernel configuration.

Library	Header File	Introduced	Documentation Date
libapi.lib	libapi.h	2.x	12/14/98

#### Syntax

long SetConf(	
unsigned long ev,	Number of event control block (EvCB) elements
unsigned long tcb,	Number of task control block (TCB) elements
unsigned long sp)	Ignored

#### Explanation

Modifies system configuration parameters. The contents of event and task control blocks, and all settings for event handlers and callback functions in each library, are destroyed. However, file descriptors are not affected (all the descriptors should be closed before SetConf() call) because most of the device drivers are driven by the event handler.

All patches to the kernel are invalidated.

This function should be executed at the head of the first execution file. The operations of libraries initialized before the execution of this function are not ensured.

This function eliminates the ISO-9660 file system installed in the kernel immediately after activation (call \_96\_init() to reinstate). The result of operations on the opened files are not predictable.

If the number of the designated elements exceeds the maximum, the operation of the system after the execution of this function is not defined.

#### Return value

1 if the function succeeds, 0 otherwise.

See Also

GetConf()

# SetMem

Modify the valid memory size.

Library	Header File	Introduced	Documentation Date
libapi.lib	libapi.h	2.x	12/14/98

#### Syntax

void SetMem(
unsigned long n)

Valid memory size (in megabytes)

### Explanation

Changes the valid memory size to *n*. It must be 2 or 8 (megabytes); any other values are ignored.

Memory access out of the valid range causes a CPU exception regardless of how much physical memory is present.

#### See Also

SetConf()

# SetRCnt

Set a root counter.

Library	Header File	Introduced	Documentation Date
libapi.lib	libapi.h	2.x	12/14/98

#### Syntax

long SetRCnt(	
long spec,	Root counter specification
unsigned short target,	Target value
long mode)	Mode

#### Explanation

Sets the root counter in spec to the target value in target, and the mode in mode.

#### **Return value**

1 if it succeeds, and 0 otherwise. (0 is always returned if you specify RCntCNT3, since it can't be set.)

#### See Also

GetRCnt(), StartRCnt(), StopRCnt(), ResetRCnt()

# SetSp

Set the stack pointer.

Library	Header File	Introduced	Documentation Date
libapi.lib	libapi.h	2.x	12/14/98

## Syntax

### unsigned long SetSp( unsigned long new-sp)

value to set sp register

## Explanation

Sets the sp register to the value *new-sp*.

## **Return value**

The previous sp register value.

## See Also

OpenTh(), Load(), Exec(), GetSp()

## **StartPAD**

Start reading the controller.

Library	Header File	Introduced	Documentation Date
libapi.lib	libapi.h	2.x	12/14/98

## Syntax

long StartPAD(void)

#### Explanation

Triggered by the interruption of a vertical retrace line, this function starts to read the controller. ChangeClearPAD (1) is executed internally.

Interrupts are permitted.

#### **Return value**

Always returns 1.

See Also

InitPAD(), ChangeClearPAD(), StopPAD()

# StartRCnt

Start a root counter.

Library	Header File	Introduced	Documentation Date
libapi.lib	libapi.h	2.x	12/14/98

## Syntax

long StartRCnt( long spec)

Root counter

## Explanation

Enables interrupts for root counter spec.

## **Return value**

1 if it succeeds, and 0 otherwise. (0 is always returned if you specify RCntCNT3, since it can't be set.)

### See Also

GetRCnt(), ResetRCnt(), SetRCnt(), StopRCnt()

# **StopPAD**

Stop reading the controller.

Library	Header File	Introduced	Documentation Date
libapi.lib	libapi.h	2.x	12/14/98

### Syntax

void StopPAD(void)

## Explanation

Stops reading the controller. Interrupts are not permitted.

## See Also

InitPAD(), ChangeClearPAD(), StartPAD()

# StopRCnt

Stop a root counter.

Library	Header File	Introduced	Documentation Date
libapi.lib	libapi.h	2.x	12/14/98

## Syntax

long StopRCnt( long spec)

Root counter

## Explanation

Disables interrupts for root counter spec.

## **Return value**

1 if it succeeds, and 0 otherwise. (0 is always returned if you specify RCntCNT3, since it can't be set.)

### See Also

StartRCnt(), SetRCnt(), ResetRCnt(), GetRCnt()

# **SwEnterCriticalSection**

Suppress interrupts.

Library	Header File	Introduced	Documentation Date
libapi.lib	libapi.h	2.x	12/14/98

#### **Syntax**

void SwEnterCriticalSection(void)

#### Explanation

Suppresses interrupts. Because no system call interrupt is generated internally, this function can be invoked in event handling and callback functions. It must be executed in a critical section.

#### See Also

EnterCriticalSection(), SwExitCriticalSection()

# **SwExitCriticalSection**

Enable interrupts.

Library	Header File	Introduced	Documentation Date
libapi.lib	libapi.h	2.x	12/14/98

## Syntax

void SwExitCriticalSection(void)

#### Explanation

Enables interrupts. Because no system call interrupt is generated internally, this function can be invoked in event handling and callback functions.

Must be executed in a critical section.

#### See Also

EnterCriticalSection(), SwExitCriticalSection()

# SystemError

Display the system error screen.

Library	Header File	Introduced	Documentation Date
libapi.lib	libapi.h	2.x	12/14/98

## Syntax

void SystemError(	
char C,	Error identification character (Alphabetic character)
long n)	Error identification code (0 to 999)

## Explanation

Displays a detected system error for the user. On the PlayStation, it calls exit().

## See Also

# TestEvent

Test an event.

Library	Header File	Introduced	Documentation Date
libapi.lib	libapi.h	2.x	12/14/98

## Syntax

long TestEvent(
unsigned long event)

Event descriptor

#### Explanation

Checks to see whether or not the event specified by the descriptor *event* has occurred. If so, the function restores the event state to EvStACTIVE.

## **Return value**

1 if the event is found to have occurred, 0 otherwise.

### See Also

DeliverEvent(), EnableEvent(), WaitEvent(), OpenEvent(), CloseEvent(), UnDeliverEvent(), DisableEvent()

## undelete

Resurrect a file.

Library	Header File	Introduced	Documentation Date
libapi.lib	libapi.h	2.x	12/14/98

### Syntax

## long undelete(

char \*name)

Pointer to filename

## Explanation

Resurrects the previously deleted file specified by name.

## **Return value**

1 if it succeeds, and 0 otherwise.

#### See Also

erase()

## **UnDeliverEvent**

Cancel an event.

Library	Header File	Introduced	Documentation Date
libapi.lib	libapi.h	2.x	12/14/98

### Syntax

void UnDeliverEvent(	
unsigned long ev1,	Cause descriptor
long ev2)	Event class

#### Explanation

Returns event state from EvStALREADY (already occurred) to EvStACTIVE if the event mode is EvMdNOINTR. Must be executed in a critical section.

#### See Also

DeliverEvent(), EnableEvent(), OpenEvent(), TestEvent(), WaitEvent(), EnterCriticalSection()

## WaitEvent

Wait for the occurrence of an event.

Library	Header File	Introduced	Documentation Date
libapi.lib	libapi.h	2.x	12/14/98

### Syntax

long WaitEvent( unsigned long event)

Event descriptor

### Explanation

Waits until an event specified by the descriptor *event* occurs, and returns after restoring the event state to EvStACTIVE.

## **Return value**

1 if it succeeds, and 0 otherwise.

## See Also

TestEvent(), OpenEvent(), CloseEvent(), DeliverEvent(), UnDeliverEvent(), DisableEvent(), EnableEvent()

## write

Write data to a file.

Library	Header File	Introduced	Documentation Date
libapi.lib	libapi.h	2.x	12/14/98

## Syntax

int write(	
int fd,	File descriptor
char *buf,	Pointer to the write buffer address
int n)	Number of bytes to be written

## Explanation

Writes *n* bytes from the descriptor *fd* to the area specified by *buf*.

#### **Return value**

The number of bytes actually written to the area. If there is an error, -1 is returned.

#### See Also

open(), lseek()

# \_96\_init

Install the ISO-9660 file system.

Library	Header File	Introduced	Documentation Date
libapi.lib	libapi.h	2.x	12/14/98

## Syntax

void \_96\_init(void)

## Explanation

Installs the ISO-9660 file system driver that manages access to the CD-ROM.

## See Also

\_96\_remove()

## \_96\_remove

Remove the ISO-9660 file system.

Library	Header File	Introduced	Documentation Date
libapi.lib	libapi.h	2.x	12/14/98

## Syntax

void \_96\_remove(void)

## Explanation

Removes the ISO-9660 file system driver that manages access to the CD-ROM.

### See Also

\_96\_init()

# \_boot

Reboot the system.

Library	Header File	Introduced	Documentation Date
libapi.lib	libapi.h	2.x	12/14/98

## Syntax

void \_boot(void)

## Explanation

Reboots the system. This function is useful for demonstration programs; don't use it for general title applications.

## See Also

# \_get\_errno

Get the latest I/O error code.

Library	Header File	Introduced	Documentation Date
libapi.lib	libapi.h	3.0	12/14/98

## Syntax

int \_get\_errno(void)

## Explanation

Gets the latest error code from all file descriptors. (Error codes are defined in sys/errno.h.)

### **Return value**

Error code.

## See Also

\_get\_error()

## \_get\_error

Get an error code for a file descriptor.

Library	Header File	Introduced	Documentation Date
libapi.lib	libapi.h	3.0	12/14/98

### **Syntax**

int\_get\_error(
int fd)

File descriptor

## Explanation

Gets the most recent error code of the specified file descriptor. (Error codes are defined in sys/errno.h.)

## **Return value**

Error code.

## See Also

get\_errno()

## Chapter 2: Standard C Library Table of Contents

Functions	
abs	2-2
atoi	2-3
atol	2-4
bcmp	2-5
bcopy	2-6
bsearch	2-7
bzero	2-8
calloc	2-9
exit	2-10
free	2-11
getc	2-12
getchar	2-13
gets	2-14
isXXXX	2-15
labs	2-16
longjmp	2-17
malloc	2-18
memchr	2-19
memcmp	2-20
memcpy	2-21
memmove	2-22
memset	2-23
printf	2-24
putc	2-25
putchar	2-26
puts	2-27
qsort	2-28
rand	2-29
realloc	2-30
setjmp	2-31
sprintf	2-32
srand	2-33
strcat	2-34
strchr	2-35
strcmp	2-36
strcpy	2-37
strcspn	2-38
strien	2-39
strncat	2-40
strncmp	2-41
strncpy	2-42
strpbrk	2-43
strrchr	2-44
strspn	2-45
strstr	2-46
strtok	2-47
strtol	2-48
strtoul	2-49
toascii	2-50
tolower	2-51
toupper	2-52
	2 02

## abs

Calculate absolute value.

Library	Header File	Introduced	Documentation Date
libc\ibc2.lib	abs.h	2.x	12/14/98

### **Syntax**

int abs( int /)

Integer

## Explanation

Calculates the absolute value of the integer *i*. On the R3000, int and long are the same size, so this function is equivalent to labs().

## **Return value**

Absolute value of the argument.

## See also

labs()

## atoi

Convert a string to an integer.

Library	Header File	Introduced	Documentation Date
libc\ibc2.lib	convert.h	2.x	12/14/98

## Syntax

int atoi( char \*s)

Pointer to a character string

## Explanation

Converts a string to its integer equivalent. On this system, it is equivalent to atol().

## **Return value**

Integer equivalent of s.

## See also

atol(), strtol(), strtoul()

## atol

Convert a character string to a long.

Library	Header File	Introduced	Documentation Date
libc\libc2.lib	convert.h	2.x	12/14/98

### Syntax

long atol( char \*s)

Pointer to a character string

## Explanation

Converts a string to its long equivalent. On this system, it is equivalent to atoi().

## **Return Value**

Integer equivalent of s.

### See also

atoi(), strtol(), strtoul

## bcmp

Compare memory blocks.

Library	Header File	Introduced	Documentation Date
libcNibc2.lib	memory.h	2.x	12/14/98

## Syntax

int bcmp(	
u_char *b1,	Pointer to first block
u_char *b2,	Pointer to second block
int n)	Number of bytes to be compared

### Explanation

Compares the first n bytes of b1 and b2.

#### **Return value**

0 if $b1 == b2$ .
<0 if <i>b1 &lt; b2</i>
>0 if <i>b1 &gt; b2</i> .

## See also

memcmp()

# bcopy

Copy a memory block.

Library	Header File	Introduced	Documentation Date
libc\ibc2.lib	memory.h	2.x	12/14/98

## Syntax

void bcopy(	
u_char *src,	Pointer to copy source
u_char *dest,	Pointer to copy destination
int n)	Number of bytes copied

## Explanation

Copies the first *n* bytes of *src* to *dest*.

### See also

memcpy(), memmove()

## bsearch

Perform a binary search.

Library	Header File	Introduced	Documentation Date
libc\ibc2.lib	stdlib.h	2.x	12/14/98

## Syntax

void *bsearch(	
u_char *key,	Pointer to the value to be searched for
u_char *base,	Pointer to the array to be searched
size_t n,	Number of elements
size_t <i>w,</i>	Size of one element
int (*fcmp)() <b>)</b>	Pointer to address of comparison function

## Explanation

Carries out a binary search on a table of *n* items (of item size *w*) starting from base, for an item matching *key*.

## **Return value**

The address of the first item matching the search key. If no matching item is found, 0 is returned.

#### See also

## bzero

Fill a memory block with zeros.

Library	Header File	Introduced	Documentation Date
libc\ibc2.lib	memory.h	2.x	12/14/98

## Syntax

void bzero(	
u_char *p,	Pointer to memory block
<b>int</b> <i>n</i> <b>)</b>	Size

## Explanation

Sets n bytes to the value 0, starting from p..

## See also

## calloc

Allocate main memory.

Library	Header File	Introduced	Documentation Date
libc\libc2.lib	malloc.h	2.x	12/14/98

### Syntax

void *calloc(	
size_t n,	Number of blocks
size_t s)	Size of block

### Explanation

Allocates a memory area of *n* blocks of *s* bytes each from the heap and initializes it to 0.

#### **Return value**

A pointer to the memory area allocated. If the function fails, it returns NULL.

#### See also

malloc(), realloc(), free()

## exit

Terminate a program normally.

Library	Header File	Introduced	Documentation Date
libc\ibc2.lib	stdlib.h	2.x	12/14/98

#### Syntax

void exit( int *err*)

Error code

### Explanation

When executed on the PlayStation, a system error notice window is displayed (including the error code), and the system enters an infinite loop. When executed on a development machine, the program currently being executed is terminated, and the system returns to the debug monitor.

#### See also

## free

Release an allocated memory block.

Library	Header File	Introduced	Documentation Date
libc\ibc2.lib	malloc.h	2.x	12/14/98

### Syntax

void free(

void \*block)

Pointer to a memory block allocated by a function such as malloc().

## Explanation

Releases a memory block that was allocated by calloc(), malloc() or realloc().

## See also

calloc(), malloc(), realloc()

## getc

Get one character from a stream.

Library	Header File	Introduced	Documentation Date
libc\ibc2.lib	stdio.h	2.x	12/14/98

#### **Syntax**

char getc(	
int fd)	File descriptor

#### Explanation

Gets one character from the file indicated by fd.

Devices and systems with a block size of 1 may all be used as the standard input/output stream as follows:

- Close (0);
- Close (1);
- Open (<device name>, O\_RDONLY);
- Open (<device name>, O\_WRONLY);

### **Return value**

The character read. If the end of file is reached, or when an error is generated, the function returns EOF.

See also

getchar(), gets(), putc()

## getchar

Get one character from the standard input stream.

Library	Header File	Introduced	Documentation Date
libc\ibc2.lib	stdio.h	2.x	12/14/98

## Syntax

char getchar(void)

## Explanation

Gets one character from the standard input stream. It is the same as getc(stdin).

### **Return value**

The character read. If the end of file is reached, or when an error is generated, the function returns EOF.

#### See also

getc(), gets(), putchar()

## gets

Read a character string from standard input.

Library	Header File	Introduced	Documentation Date
libc\ibc2.lib	stdio.h	2.x	12/14/98

#### Syntax

char \*gets( char \*s)

Pointer to storage destination for input character string

### Explanation

Reads a character string from the standard input stream (stdin) and stores it in s until a new-line character is read.

### **Return value**

If this function succeeds, it returns *s*. The new-line character is discarded and a null character is written immediately after the last character read. If it reaches the end of the file, or if an error is generated, it returns NULL.

## See also

getc(), getchar(), puts()

## isXXXX...

Test characters.

Library	Header File	Introduced	Documentation Date
libc\ibc2.lib	ctype.h	2.x	12/14/98

## Syntax

isXXXX(C)

Character

### Explanation

These are macros that perform the following tests on the character c:

#### Table 2–1: Character Macros

Name	Conditions	
isalnum(c)	isalpha(c)    isdigit(c)	
isalpha(c)	isupper(c)    islower(c)	
isascii(c)	ASCII character	
iscntrl(c)	Control character	
isdigit(c)	Decimal	
isgraph(c)	Printing characters other than space	
islower(c)	Lower-case character	
isprint(c)	Printing characters including space	
ispunct(c)	Printing characters other than space and alphanumerics	
isspace(c)	Space, new page, new line, restore, tab	
isupper(c)	Upper-case character	
isxdigit(c)	Hexadecimal	

### **Return value**

Non-zero if the character c satisfies the test conditions; 0 otherwise.

## See also

toascii(), tolower(), toupper()

## labs

Calculate absolute value.

Library	Header File	Introduced	Documentation Date
libc\ibc2.lib	convert.h	2.x	12/14/98

## Syntax

long labs( long /)

Long value

## Explanation

Calculates the absolute value of *i*.

## **Return value**

Absolute value of the argument.

#### See also

abs()

# longjmp

Non-local jump.

Library	Header File	Introduced	Documentation Date
libc\ibc2.lib	setjmp.h	2.x	12/14/98

## Syntax

## void longjmp(

jmp_buf $ ho_{,}$	Environment storage variable.
int val)	setjmp() Return value

## Explanation

Makes a non-local jump to the destination specified by *p*.

## See also

setjmp()

## malloc

Allocate main memory.

Library	Header File	Introduced	Documentation Date
libc\ibc2.lib	malloc.h	2.x	12/14/98

#### Syntax

void *malloc(	
size_t s)	Number of bytes to be allocated

#### Explanation

Allocates a block of *s* bytes from the memory heap.

Note that the memory heap is defined as follows when the user program is activated:

Bottom address: top address of module + 4.

Top address: available memory -32KB.

This function has a bug whereby the area is not completely released in free(). This function can be replaced by malloc2() or malloc3() from libapi. For more information, refer to the Kernel Library chapter of the *Run-time Library Overview*.

### **Return value**

A pointer to the secured memory block. If allocation fails, NULL is returned.

#### See also

calloc(), realloc(), free()

### memchr

Search a memory block for a character.

Library	Header File	Introduced	Documentation Date
libcNibc2.lib	memory.h	2.x	12/14/98

Syntax	
void *memchr(	
u_char *s,	Pointer to memory block
u_char c,	Character
int n)	Number of bytes

### Explanation

Searches the memory block of *n* bytes starting from *s*, looking for the first appearance of the character c.

### **Return value**

A pointer to the location at which c was found. If c was not found, NULL is returned.

### See also

strchr()

### memcmp

Compare memory blocks.

Library	Header File	Introduced	Documentation Date
libc\ibc2.lib	memory.h	2.x	12/14/98

### Syntax

void *memcmp(	
<b>u_char</b> *s1,	Pointer to first memory block
<b>u_char</b> *s2,	Pointer to second memory block
int n)	Number of bytes to be compared

### Explanation

Compares the first n bytes of s1 and s2.

#### **Return value**

0 if s1 = s2. <0 if s1< s2. >0 if s1 > s2.

### See also

bcmp()

### memcpy

Copy a memory block.

Library	Header File	Introduced	Documentation Date
libc\ibc2.lib	memory.h	2.x	12/14/98

### Syntax

### void \*memcpy(

<b>u_char</b> *dest,	Pointer to copy destination memory block
u_char *src,	Pointer to copy source memory block
int <i>n</i> )	Number of bytes copied

### Explanation

Copies the first n bytes of src to dest.

#### **Return value**

Pointer to destination (dest).

### See also

bcopy()

### memmove

Copy a memory block.

Library	Header File	Introduced	Documentation Date
libc\ibc2.lib	memory.h	2.x	12/14/98

#### Syntax

void *memmove)	
<b>u_char</b> *dest,	Pointer to copy destination memory block
u_char *src,	Pointer to copy source memory block
int n)	Number of bytes copied

### Explanation

Copies the first *n* bytes of *src* to *dest*. The block is copied correctly, even between overlapping objects.

#### **Return value**

Pointer to destination (dest).

#### See also

bcopy(), memcpy()

### memset

Write a character to a memory block.

Library	Header File	Introduced	Documentation Date
libcNibc2.lib	memory.h	2.x	12/14/98

### Syntax

# void \*memset(u\_char \*s,Pointer to memory blocku\_char c,Characterint n)Number of characters

#### Explanation

Writes c to the first n bytes of s.

#### **Return value**

Pointer to block (s).

### See also

# printf

Print formatted output.

Library	Header File	Introduced	Documentation Date
libc\ibc2.lib	stdio.h	2.x	12/14/98

### Syntax

### int printf(

**char** \**fmt[, argument ...]*) Pointer to input format character string

### Explanation

See a C language reference. Conversion directives f, e, E, g and G cannot be used.

### **Return value**

The length of the output character string. If an error is generated, the function returns NULL.

### See also

sprintf()

# putc

Output one character to a stream.

Library	Header File	Introduced	Documentation Date
libc\ibc2.lib	stdio.h	2.x	12/14/98

### Syntax

void putc(	
char C,	Output character
int fd)	File descriptor

### Explanation

Outputs a character *c* to the file indicated by fd.

### **Return value**

*c* if the function succeeds; EOF if an error is generated.

### See also

getc(), putchar(), puts()

# putchar

Output one character to the standard output stream.

Library	Header File	Introduced	Documentation Date
libc\ibc2.lib	stdio.h	2.x	12/14/98

### **Syntax**

void putchar(	
char c);	Output character

### Explanation

Outputs a character *c* to standard output. It is the same as putc(stdout).

### **Return value**

*c* if the function succeeds; EOF if an error is generated.

### See also

getchar(), putc(), puts()

### puts

Output a character string to the standard output stream.

Library	Header File	Introduced	Documentation Date
libc\ibc2.lib	stdio.h	2.x	12/14/98

### Syntax

void puts( char \*s)

Pointer to output character string

### Explanation

Outputs a character string ending in NULL to the standard output stream (stdout), and finally outputs a newline character.

### **Return value**

A non-negative value, if the function succeeds; EOF if an error is generated.

### See also

gets(), putc(), putchar()

# qsort

Perform a quick sort.

Library	Header File	Introduced	Documentation Date
libc\ibc2.lib	qsort.h	2.x	12/14/98

### Syntax

void qsort(	
void *base,	Pointer to storage destination of array to be sorted
size_t n,	Number of elements
size_t <i>w</i> ,	Size of on element
int (*fcmp)())	Pointer to address of comparison function

### Explanation

Quick-sorts a table of *n* items (of item size *w*) starting with base, with *fcmp* as the comparison function.

### See also

### rand

Generate a random number.

Library	Header File	Introduced	Documentation Date
libc\ibc2.lib	rand.h	2.x	12/14/98

### Syntax

int rand(void)

### Explanation

Generates a pseudo-random number from 0 to RAND\_MAX (0x7FFF=32767).

### **Return value**

The generated pseudo-random number.

#### See also

srand()

# realloc

Change heap memory allocations.

Library	Header File	Introduced	Documentation Date
libc\ibc2.lib	malloc.h	2.x	12/14/98

Syntax	
void *realloc(	
void *block,	Pointer to a block allocated by a function such as malloc()
size_t s;	New size

### Explanation

Takes a previously allocated *block* and contracts it or expands it to *s* bytes. If *block* is NULL, this function works in the same way as malloc.

### **Return value**

The address of the reallocated block. May be different from the old address.

If the allocation fails, the function returns NULL, and the old block is not released.

#### See also

calloc(), malloc(), free()

# setjmp

Defines non-local jump destination.

Library	Header File	Introduced	Documentation Date
libc\libc2.lib	setjmp.h	2.x	12/14/98

### Syntax

int setjmp( jmp\_buf p)

Environment storage variable

### Explanation

Stores the destination information for a non-local jump at p. If longjmp(p, val) is executed, the system returns from setjmp().

### **Return value**

Returns the value given to the second argument of longjmp() when the jump is executed.

### See also

longjmp()

# sprintf

Write formatted output to a string.

Library	Header File	Introduced	Documentation Date
libc\libc2.lib	stdio.h	2.x	12/14/98

### Syntax

long sprintf(	
char *s,	Storage location fo
const char *fmt[,argument])	Input format charac

torage location for variable character string put format character string

### Explanation

This function is like printf(), except that it writes the formatted output to a string, followed by a null character. Refer to a C language reference for a detailed explanation of the input format.

The conversion designators [f] [e] [E] [g] [G] are not supported. Use sprintf2() from the math library to display floating points.

### **Return value**

The length of the output character string. NULL is returned when an error occurs.

### See also

printf(), sprintf2() see libmath)

# srand

Initialize the random number generator.

Library	Header File	Introduced	Documentation Date
libc\ibc2.lib	rand.h	2.x	12/14/98

### Syntax

void srand(
u\_long seed)

Random number seed

### Explanation

Sets a new starting point for random number generation. The default is 1.

### See also

rand()

# strcat

Concatenate character strings.

Library	Header File	Introduced	Documentation Date
libc\ibc2.lib	strings.h	2.x	12/14/98

### Syntax

### char \*strcat(

char *dest,	Pointer to destination string
char *src;	Pointer to source string

### Explanation

Appends the character string src to the end of the character string dest.

### **Return value**

Address of destination string (dest).

### See also

strncat()

# strchr

Search for the first location at which a character appears in a string.

Library	Header File	Introduced	Documentation Date
libc\ibc2.lib	strings.h	2.x	12/14/98

### Syntax

char *strchr(	
<b>char</b> *s,	Pointer to character string searched
char c)	Character searched for

### Explanation

Searches for the first location at which the character *c* appears in the character string *s*.

### **Return value**

Address of the location at which *c* appears. If *c* has not been found, NULL is returned.

### See also

strrchr(), strpbrk()

# strcmp

Compare character strings.

Library	Header File	Introduced	Documentation Date
libc\ibc2.lib	strings.h	2.x	12/14/98

### Syntax

int strcmp(	
<b>char</b> *s1,	Pointer to character string 1
<b>char</b> *s2)	Pointer to character string 2

### Explanation

Compares the character string s2 with the character string s1, treating each character as an unsigned char.

Return value		
<0 if s1 <s2< th=""><th></th><th></th></s2<>		
0 if s1 = s2		
>0 if s1 > s2		
See also		
strncmp()		

# strcpy

Copy a character string.

Library	Header File	Introduced	Documentation Date
libc\ibc2.lib	strings.h	2.x	12/14/98

### Syntax

### char \*strcpy(

char *dest,	Pointer to destination location.
char *src)	Pointer to source character string

### Explanation

Copies the character string src to the character string dest.

### **Return value**

Pointer to destination string (dest).

#### See also

strncpy()

# strcspn

Search for a string of characters not included in the a character set.

Library	Header File	Introduced	Documentation Date
libc\ibc2.lib	strings.h	2.x	12/14/98

### Syntax

int strcspn(	
<b>char</b> *s1,	Pointer to string
<b>char</b> *s2)	Pointer to character set

### Explanation

Returns the length of the first part of the character string s1 consisting only of characters not included in the character string s2.

### **Return value**

The length of the partial character string found.

### See also

strpbrk(), strtok(), strspn()

# strlen

Count characters in a string.

Library	Header File	Introduced	Documentation Date
libc\ibc2.lib	strings.h	2.x	12/14/98

### Syntax

int strlen( char \*s)

Pointer to character string

### Explanation

Counts the number of characters in string *s*.

### **Return value**

The number of characters in the string.

#### See also

# strncat

Concatenate character strings.

Library	Header File	Introduced	Documentation Date
libc\ibc2.lib	strings.h	2.x	12/14/98

### Syntax

char *strncat(	
char *dest,	Pointer to destination string
char *src,	Pointer to source string
int n)	Number of characters concatenated

### Explanation

Appends the first *n* characters from *src* to the end of the character string dest.

#### **Return value**

Pointer to destination string (dest).

### See also

strcat()

### strncmp

Compare character strings.

Library	Header File	Introduced	Documentation Date
libc\ibc2.lib	strings.h	2.x	12/14/98

### Syntax

Pointer to character string 1
Pointer to character string 2
Number of characters compared

### Explanation

Compares the first *n* characters of *s1* and *s2*, treating each character as an unsigned char.

### **Return value**

One of the following values, depending on the comparison result (the values are the same as for strcmp).

<0 if s1<s2

0 if s1 = s2

>0 if s1 > s2

### See also

strcmp()

# strncpy

Copy a character string.

Library	Header File	Introduced	Documentation Date
libc\ibc2.lib	strings.h	2.x	12/14/98

### Syntax

char *strncpy(	
char *dest,	Pointer to destination string
char *src,	Pointer to source string
int <i>n</i> )	Number of bytes to copy

### Explanation

Copies the first *n* bytes of *src* to the character string *dest*.

### **Return value**

Pointer to destination string (dest).

### See also

strcpy()

# strpbrk

Search for the first occurrence of a character in a character set.

Library	Header File	Introduced	Documentation Date
libcNibc2.lib	strings.h	2.x	12/14/98

### Syntax

char *strpbrk(	
<b>char</b> *s1,	Pointer to character string searched
<b>char</b> *s2)	Pointer to character group

### Explanation

Searches for the first location at which any of the characters contained in the character string *s2* appear within the character string *s1*.

#### **Return value**

The address of the first character found. If no character was found, NULL is returned.

#### See also

strcspn(), strtok()

# strrchr

Search for the last location of a character in a character string.

Library	Header File	Introduced	Documentation Date
libcVibc2.lib	strings.h	2.x	12/14/98

### Syntax

char *strrchr(	
char *s,	Pointer to character string searched
char c)	Character searched for

### Explanation

Searches for the last occurrence of the character *c* within the character string *s*.

### **Return value**

The address of the last occurrence of *c*. If *c* does not occur, NULL is returned.

### See also

strchr(), strpbrk()

# strspn

Search for the part of a string consisting solely of characters in a character set.

Library	Header File	Introduced	Documentation Date
libcNibc2.lib	strings.h	2.x	12/14/98

### Syntax

int strspn(	
<b>char</b> *s1,	Pointer to string
<b>char</b> *s2)	Pointer to character set

#### Explanation

Returns the length of the first part of the character string *s1* which consists solely of characters included in the character string *s2*.

### **Return value**

The length of the partial character string found.

### See also

strcspn(), strpbrk()

# strstr

Search for the location of a partial character string.

Library	Header File	Introduced	Documentation Date
libc\ibc2.lib	strings.h	2.x	12/14/98

### Syntax

### char \*strstr(

<b>char</b> *s1,	Pointer to character string searched
<b>char</b> *s2)	Pointer to string searched for

### Explanation

Searches for the first location of character string s2 within character string s1.

### **Return value**

The address of s2. If it was not found, the function returns NULL.

### See also

strchr()

# strtok

Search for a string demarcated by characters in a character set.

Library	Header File	Introduced	Documentation Date
libc\ibc2.lib	strings.h	2.x	12/14/98

#### Syntax

char *strtok(	
<b>char</b> *s1,	Pointer to character string searched
<b>char</b> *s2)	Pointer to separator characters

#### Explanation

Treats character string s1 as a set of tokens punctuated by one or more characters from the separator character string s2. The first call in the sequence searches s1 for the first character that is not contained within s2.

The first time strtok() is called, the starting address of the first token of s1 is returned, and a NULL character is written in immediately after this token. The address of s1 is stored in the function, and then, when strtok() is called with NULL entered as the first argument, a search is carried out until there are no tokens left in the character string s1.

### **Return value**

The starting address of the tokens found in s1. If it does not find any s1 tokens, strtok() returns NULL.

#### See also

strcspn(), strpbrk()

# strtol

Convert a character string to a long.

Library	Header File	Introduced	Documentation Date
libc\ibc2.lib	convert.h	2.x	12/14/98

Syntax	
long strtol( char *s, char **endp, unsigned int base)	Pointer to character string Storage destination of pointer to a non-convertible character string Radix specification
Explanation	
Converts a character strin	g s to a long (the same as an int in R3000). s must be formatted as follows:
[ws][sn][ddd]	

[ws]	white space (may be omitted)
[sn]	sign (may be omitted)
[ddd]	number string (may be omitted)

The value of base determines the format of [ddd]. The letters a (or A) thru z (or Z) are ascribed values from 10-35. Only values less than base may be included in [ddd]. For some values of base, optional characters may precede the sequence of letters and digits following the sign (if present).

### Table 2–2

Base Value	Optional Characters
2	0b, 0B
8	"O," "O"
16	Ox, OX

The function strtol() stops converting when it encounters a non-convertible character, and if *endp* is not NULL, it sets *endp* as the pointer to the character at which it stopped converting.

### **Return value**

The result obtained by converting the input value s to a long. If an error is generated, it returns 0.

#### See also

atol(), strtoul()

# strtoul

Convert a character string to an unsigned long.

Library	Header File	Introduced	Documentation Date
libc\ibc2.lib	convert.h	2.x	12/14/98

### Syntax

u_long strtoul(	
char *s,	Pointer to character string
char **endp,	Storage destination of pointer to a non-convertible character string
int base)	Radix specification

### Explanation

Converts a character string *s* to unsigned long type (the same as unsigned int type in R3000). s must be formatted as follows.

#### [ws][sn][ddd]

[WS]	white space (may be omitted)
[sn]	sign (may be omitted)
[ddd]	number string (may be omitted)

The value of base determines the format of [ddd]. The letters a (or A) thru z (or Z) are ascribed values from 10-35. Only values less than base may be included in [ddd]. For some values of base, optional characters may precede the sequence of letters and digits following the sign (if present).

#### Table 2–3

Base Value	Optional Characters
2	0b, 0B
8	"O," "O"
16	0x, 0X

The function strtoul() stops converting when it encounters a non-convertible character, and if *endp* is not NULL, it sets *endp* as the pointer to the character at which it stopped converting.

#### **Return value**

The result obtained by converting the input value s to a long.

#### See also

atol(), strtol()

# toascii

Mask bit 7 of the input value.

Library	Header File	Introduced	Documentation Date
libc\ibc2.lib	ctype.h	2.x	12/14/98

### Syntax

toascii (c)

Value

### Explanation

This macro returns an ASCII value equal to the low 7 bits of the input.

### **Return value**

The low 7 bits of the input value c.

### See also

isXXXX()

# tolower

Convert a letter to lower-case.

Library	Header File	Introduced	Documentation Date
libc\ibc2.lib	ctype.h	2.x	12/14/98

### Syntax

tolower(c)

Character

### Explanation

This macro converts a character *c* to lower case. The behavior of this macro when it is given a value not an upper-case letter is undefined.

### **Return value**

The lower-case letter that corresponds to *c*.

#### See also

toupper(), isXXXX()

# toupper

Converts a character to upper case.

Library	Header File	Introduced	Documentation Date
libc\ibc2.lib	ctype.h	2.x	02/15/98

### Syntax

toupper(C)

Character

### Explanation

This macro converts a character *c* to upper case. The behavior of this macro when it is given a value not a lower-case letter is undefined.

### **Return value**

The upper-case letter that corresponds to the character *c*.

#### See also

tolower(), isXXXX()

# Chapter 3: Math Library Table of Contents

### Functions

acos	3-3
asin	3-4
atan	3-5
atan2	3-6
atof	3-7
ceil	3-8
COS	3-9
cosh	3-10
exp	3-11
fabs	3-12
floor	3-13
fmod	3-14
frexp	3-15
hypot	3-16
ldexp	3-17
log	3-18
log10	3-19
modf	3-20
pow	3-21
printf2	3-22
sin	3-23
sinh	3-24
sprintf2	3-25
sqrt	3-26
strtod	3-27
tan	3-28
tanh	3-29

## acos

Arccosine.

Library	Header File	Introduced	Documentation Date
libmath.lib	libmath.h	3.0	12/14/98

### Syntax

## double acos(

double x)

Value whose arccosine is to be determined, ranging from -1 to 1

### Explanation

Determines the arccosine of *x*.

### **Return value**

Arccosine of *x*, ranging from 0 to pi.

Error handling: if fabs(x)>1, 0 is returned, and math\_errno is set to EDOM (domain error).

### See also

cos(), asin(), atan(), atan2()

## asin

Arcsine.

Library	Header File	Introduced	Documentation Date
libmath.lib	libmath.h	3.0	12/14/98

### Syntax

double asin( double *x*)

Value whose arcsine is to be determined, ranging from -1 to 1.

## Explanation

Determines the arcsine of *x*.

### **Return value**

Arcsine of x, ranging from -pi/2 to pi/2.

Error handling: if fabs(x)>1, 0 is returned, and math\_errno is set to EDOM (domain error).

### See also

sin(), acos(), atan(), atan2()

## atan

Arctangent.

Library	Header File	Introduced	Documentation Date
libmath.lib	libmath.h	3.0	12/14/98

## Syntax

double atan( double *x*)

Value whose arctangent is to be calculated

## Explanation

Determines the arctangent of *x*.

## **Return value**

Arctangent of x, ranging from -pi/2 to pi/2 radians.

## See also

tan(), asin(), acos(), atan2()

# atan2

Arctangent.

Library	Header File	Introduced	Documentation Date
libmath.lib	libmath.h	3.0	12/14/98

### Syntax

#### double atan2(

**double** *x*, double *y*) Floating-point values

## Explanation

Determines the arctangent of x/y. If x and y are 0, a value of 0 is returned.

### **Return value**

Arctangent of x/y, ranging from -pi to pi.

### See also

acos(), asin(), tan(), atan()

## atof

Convert a string to a floating-point equivalent.

Library	Header File	Introduced	Documentation Date
libmath.lib	libmath.h	3.0	12/14/98

Syntax	
double atof(	
char *s)	Pointer to a string

## Explanation

Converts a string "s" to its floating-point (double type) equivalent.

### **Return value**

The result from converting input string "s" to a double floating point equivalent.

Error handling: if there is an overflow error, either +HUGE\_VAL(1.797693134862316e+308) or -HUGE\_VAL depending on the sign, is returned, and math\_errno is set to ERANGE (range error). If there is an underflow, 0 is returned, and math\_errno is set to ERANGE (range error).

### See also

strtod()

## ceil

Minimum integer not less than x (ceiling function).

Library	Header File	Introduced	Documentation Date
libmath.lib	libmath.h	3.0	12/14/98

### Syntax

double ceil( double *x*)

Floating-point value

## Explanation

Determines the minimum integer (double type) not less than x.

## **Return value**

Minimum integer (double type) not less than x.

### See also

floor()

## COS

Cosine.

Library	Header File	Introduced	Documentation Date
libmath.lib	libmath.h	3.0	12/14/98

## Syntax

double cos( double *x*)

Angle in radians

## Explanation

Determines the cosine of x.

## **Return value**

Cosine of  $x (\cos(x))$ .

## See also

sin(), tan(), acos()

## cosh

Hyperbolic cosine.

Library	Header File	Introduced	Documentation Date
libmath.lib	libmath.h	3.0	12/14/98

### Syntax

double cosh(
 double x)

Angle in radians

## Explanation

Determines the hyperbolic cosine of *x*.

## **Return value**

Hyperbolic cosine of x (cosh(x)).

## See also

sinh(), tanh()

## ехр

Exponent.

Library	Header File	Introduced	Documentation Date
libmath.lib	libmath.h	3.0	12/14/98

## Syntax

double exp( double *x*)

Floating-point value

## Explanation

Determines the exponential of x.

### **Return value**

e raised to the x-th power ( $e^{**}x$ ).

### See also

pow(), log(), ldexp()

# fabs

Absolute value (macro).

Library	Header File	Introduced	Documentation Date
libmath.lib	libmath.h	3.0	12/14/98

### Syntax

double fabs( double *x*)

Floating-point value

## Explanation

This macro determines the absolute value of a double.

### **Return value**

Absolute value of *x*.

## See also

abs (see libc), labs() (see libc)

# floor

Maximum integer not more than x (lower function).

Library	Header File	Introduced	Documentation Date
libmath.lib	libmath.h	3.0	12/14/98

### Syntax

double floor( double *x*)

Floating-point value

## Explanation

Determines the maximum integer (double type) not more than *x*.

### **Return value**

Maximum integer not more than x (double type)

#### See also

ceil()

# fmod

Floating-point remainder resulting from x/y.

Library	Header File	Introduced	Documentation Date
libmath.lib	libmath.h	3.0	12/14/98

### Syntax

### double fmod(

**double** *x*, double *y*) Floating-point values

## Explanation

Determines the floating-point remainder resulting from x/y. The sign of the return value is the same as that of x.

### **Return value**

Floating-point remainder resulting from x/y. If y is 0, 0 is returned.

### See also

modf()

# frexp

Resolve into a normalized fraction and a power of 2.

Library	Header File	Introduced	Documentation Date
libmath.lib	libmath.h	3.0	12/14/98

Syntax	
double frexp(	
double <i>x</i> ,	Floating-point value
int *n)	Pointer to the part that is a power of 2

### Explanation

Resolves x into a fraction in the interval [1/2, 1) (that is,  $1/2 \le x \le 1$ ), and a power of 2. The fractional part is returned, and the power of 2 is stored in *n*.

A pair of square brackets [] indicates a closed area, while a pair of parentheses () indicates an open area.

### **Return value**

The normalized fraction.

# hypot

Absolute value of a complex number.

Library	Header File	Introduced	Documentation Date
libmath.lib	libmath.h	3.0	12/14/98

### Syntax

double hypot(
double x, double y)

Floating-point values

## Explanation

Computes the square root of the sum of the squares of *x* and *y*.

### **Return value**

Square root of the sum of  $(x^{**}2)$  and  $(y^{**}2)$ .

# ldexp

Calculate a real number from a mantissa and an exponent.

Library	Header File	Introduced	Documentation Date
libmath.lib	libmath.h	3.0	12/14/98

## Syntax

double Idexp(	
double X,	Floating-point value
int n)	Integral exponent

## Explanation

Determines a real number from a mantissa and an exponent.

### **Return value**

Value of x multiplied by 2 raised to the  $n^{th}$  power.

# log

Natural logarithm.

Library	Header File	Introduced	Documentation Date
libmath.lib	libmath.h	3.0	12/14/98

### Syntax

double log( double *x*)

Value subjected to logarithmic operation

## Explanation

Determines the natural logarithm of x.

### **Return value**

Logarithm of x (ln(x)) for x > 0.

Error handling: If x = 0, 1 is returned, and math\_errno = ERANGE (range error). If x < 0, 0 is returned, and math\_errno = EDOM (domain error).

### See also

exp(), log10()

# log10

Base 10 logarithm.

Library	Header File	Introduced	Documentation Date
libmath.lib	libmath.h	3.0	12/14/98

#### Syntax

double log10( double *x*)

Value subjected to logarithmic operation

## Explanation

Determines the logarithm of x whose base is 10.

### **Return value**

Logarithm of x whose base is 10 (log10(x))

*x* must be greater than zero. Otherwise, an error results: If x = 0, 1 is returned, and math\_errno = ERANGE (range error). If x < 0, 0 is returned, and math\_errno = EDOM (domain error).

### See also

log()

## modf

Separate a double into integral and fractional parts.

Library	Header File	Introduced	Documentation Date
libmath.lib	libmath.h	3.0	12/14/98

## Syntax

double modf(	
double x,	Floating-point value
double *y <b>)</b>	Pointer to the integral part

### Explanation

Separates x into integral and fractional parts. The integral part is stored in y, and the return value is the fractional part. The signs of both parts are the same as the sign of x.

### **Return value**

Fractional part of *x*.

### See also

fmod()

## pow

Raise a double to a power.

Library	Header File	Introduced	Documentation Date
libmath.lib	libmath.h	3.0	12/14/98

## Syntax

double pow(	
double X,	Floating-point value
double y)	Pointer to the integral part

## Explanation

Raises *x* to the *y*-th power.

## **Return value**

x raised to the y-th power( $x^{**}y$ ).

#### Table 3-1

Condition	Return value	Error (math_errno)
x==0 && y>0	0	Domain error (EDOM)
x==0 && y<=0	1	Domain error (EDOM)
x<0 && [y not an integer]	0	Domain error (EDOM)

### See also

exp(), sqrt()

# printf2

Convert formatted output as standard output (with floating-point and double-precision arguments).

Library	Header File	Introduced	Documentation Date
libmath.lib	libmath.h	3.0	12/14/98

## Syntax

#### int printf2(

**const char** \**fmt[,argument...]*) Pointer to input format character string

## Explanation

The conversion directives [f] [e] [E] [g] and [G] can be used.

Stack consumption is greater than with printf().

### **Return value**

Output character length.

### See also

sprintf2()

## sin

Sine.

Library	Header File	Introduced	Documentation Date
libmath.lib	libmath.h	3.0	12/14/98

## Syntax

double sin( double *x*)

Angle in radians

## Explanation

Determines the sine of x.

## **Return value**

Sine of x (sin(x)).

## See also

cos(), tan(), asin()

# sinh

Hyperbolic sine.

Library	Header File	Introduced	Documentation Date
libmath.lib	libmath.h	3.0	12/14/98

### Syntax

double sinh( double *x*)

Angle in radians

## Explanation

Determines the hyperbolic sine of x.

### **Return value**

Hyperbolic sine of x (sinh(x)).

### See also

cosh(), tanh()

# sprintf2

Format output to a string (with floating-point and double-precision arguments).

Library	Header File	Introduced	Documentation Date
libmath.lib	libmath.h	3.0	12/14/98

### Syntax

### int sprintf2(

char \*s, Pointer to destination string
const char \*fmt[,argument...]) Pointer to input format character string

### Explanation

The conversion directives [f] [e] [E] [g] and [G] can be used.

Stack consumption is greater than with sprintf.

### **Return value**

Output character length.

### See also

printf2()

## sqrt

Square root.

12/14/98	Header File	Introduced	Documentation Date
libmath.lib	libmath.h	3.0	12/14/98

Syntax		
double sqrt( double <i>x</i> )	Non-negative floating-point value	
Explanation		

Determines the non-negative square root of *x*.

Error processing: if x<0, zero is returned, and math\_errno = EDOM (domain error).

### **Return value**

Square root of *x*.

### See also

pow()

# strtod

Convert a string to a floating-point equivalent.

Library	Header File	Introduced	Documentation Date
libmath.lib	libmath.h	3.0	12/14/98

### Syntax

### double strtod(

<b>char</b> *s,	Input string
char **endp)	Pointer to a string that was unable to be converted (output)

#### Explanation

Converts a string to a double type floating-point equivalent.

s must be one of the following:

[ws][sn][ddd]

[ws]	White space (may be omitted)
[sn]	Sign (may be omitted)
[ddd]	Number string (may be omitted)

Stops converting upon encountering a character that was unable to be converted. If *endp* is not NULL, the pointer to the character in error is set to *endp*.

#### **Return value**

The result from converting *s* to a floating point double type.

Error handling: if the converted value overflows, either +HUGE\_VAL(1.797693134862316e+308) or -HUGE\_VAL according to the sign, is returned. 0 is returned for an underflow case, or if no conversion could be performed. In either case, math\_errno = ERANGE (range error).

### See also

atof()

## tan

Tangent.

Library	Header File	Introduced	Documentation Date
libmath.lib	libmath.h	3.0	12/14/98

## Syntax

double tan( double *x*)

Angle in radians

## Explanation

Determines the tangent of x.

### **Return value**

Tangent of x (tan(x)).

## See also

sin(), cos(), atan(), atan2()

## tanh

Hyperbolic tangent.

Library	Header File	Introduced	Documentation Date
libmath.lib	libmath.h	3.0	12/14/98

### Syntax

double tanh( double *x*)

Angle in radians

## Explanation

Determines the hyperbolic tangent of *x*.

## **Return value**

Hyperbolic tangent of *x* (tanh(x)).

## See also

sinh(), cosh()

3-30 Math Library Functions

## Chapter 4: Memory Card Library Table of Contents

## Functions

InitCARD	4-3
StartCARD	4-4
StopCARD	4-5
_bu_init	4-6
_card_auto	4-7
_card_chan	4-8
_card_clear	4-9
_card_format	4-10
_card_info	4-11
_card_load	4-12
_card_read	4-13
_card_status	4-14
_card_wait	4-15
_card_write	4-16
_new_card	4-17

# InitCARD

Initialize Memory Card BIOS.

Library	Header File	Introduced	Documentation Date
libcard.lib	libapi.h	3.0	12/14/98

### Syntax

#### void InitCARD( long val)

Specify sharing with controller

### Explanation

Initializes the Memory Card BIOS and enters an idle state. *val* specifies whether or not there is sharing with the controller. (0: not shared; 1: shared.)

When the BIOS is subsequently put into operation by StartCARD(), the low-level interface functions that begin with "\_card" can be used directly.

The Memory Card file system uses these interfaces internally, so InitCARD() needs to be executed before \_bu\_init().

There is no effect on the controller.

### See also

\_bu\_init()

# StartCARD

Start Memory Card BIOS.

Library	Header File	Introduced	Documentation Date
libcard.lib	libapi.h	3.0	12/14/98

### Syntax

void StartCARD(void)

#### Explanation

Changes the Memory Card BIOS initialized by InitCARD() to a run state.

Performs ChangeClearPAD(1) internally.

## See also

InitCARD(), StopCARD(), \_bu\_init(), ChangeClearPAD() (see libapi)

# StopCARD

Stop Memory Card BIOS.

Library	Header File	Introduced	Documentation Date
libcard.lib	libapi.h	3.0	12/14/98

### Syntax

void StopCARD(void)

### Explanation

Changes Memory Card BIOS to an idle state--the same state as that immediately after executing InitCARD().

It also stops the controller. It is necessary to call StartPAD() to start the controller.

#### See also

InitCARD(), StartCARD(), \_bu\_init(), ChangeClearPAD() (see libapi)

# \_bu\_init

Initialize Memory Card file system.

Library	Header File	Introduced	Documentation Date
libcard.lib	libapi.h	3.0	12/14/98

### Syntax

void\_bu\_init(void)

### Explanation

Initializes the Memory Card file system. This file system is not initialized automatically, so it is necessary to call this function.

### See also

InitCARD(), StartCARD(), StopCARD()

## \_card\_auto

Set automatic format function.

Library	Header File	Introduced	Documentation Date
libcard.lib	libapi.h	3.0	12/14/98

### Syntax

long _card_auto(	
long val)	Indicates automatic formatting

## Explanation

When *val* is 0, the automatic format function is disabled; when *val* is 1, it is enabled.

This function should be used for testing purposes only.

### **Return value**

Previously set automatic format value.

## \_card\_chan

Get a Memory Card BIOS event.

Library	Header File	Introduced	Documentation Date
libcard.lib	libapi.h	3.0	12/14/98

### Syntax

long \_card\_chan(void)

#### Explanation

Returns the device number of the Memory Card that just generated an event.

### **Return value**

2-digit hex device number.

### See also

card\_status(), \_card\_wait()

# \_card\_clear

Clear unconfirmed flags.

Library	Header File	Introduced	Documentation Date
libcard.lib	libapi.h	3.0	12/14/98

### Syntax

long \_card\_clear(
long chan)

Port number x 16 + Card number

## Explanation

Performs a dummy write to the system management area of the card and clears the card's unconfirmed flags.

When calculating *chan*, "port number" is 0 for Port 1 and 1 for Port 2. "Card number" is zero when a standard controller is connected, and may be in the range 0-3 if a Multi Tap is connected.

This function executes asynchronously, so it returns immediately. Processing completion is communicated by an event. (See table below.) In order to use this command with multiple slots in a Multi Tap, you must wait until processing has completed before sending another \_card\_clear() call.

#### Table 4-1: Events on completion of processing

Source Descriptor/Event Class	Contents
HwCARD/EvSpIOE	Ends process
HwCARD/EvSpTIMOUT	Card not connected
HwCARD/EvSpNEW	New card detected
HwCARD/EvSpERROR	Error generated
HwCARD/EvSpUNKOWN	Source unknown

### **Return value**

1 if registration successful, otherwise 0.

### See also

card\_info()

# \_card\_format

Format the Memory Card.

Library	Header File	Introduced	Documentation Date
libcard.lib	libapi.h	3.0	12/14/98

# Syntax

long _card_format(	
long chan)	Port number x 16 + Card number

### Explanation

Formats the Memory Card. When calculating *chan*, "port number" is 0 for Port 1 and 1 for Port 2. "Card number" is zero when a standard controller is connected, and may be in the range 0-3 if a Multi Tap is connected.

Does not enter critical section. Synchronous functions are blocked for approximately 144 Vsync.

# **Return value**

1 if formatting is successful, otherwise 0.

See also

\_card\_load()

# \_card\_info

Get card status.

Library	Header File	Introduced	Documentation Date
libcard.lib	libapi.h	3.0	12/14/98

### Syntax

long	_card_	_info(
long	chan)	

Port number x 16 + Card number

### Explanation

Tests the connection of the Memory Card specified in chan.

When calculating *chan*, "port number" is 0 for Port 1 and 1 for Port 2. "Card number" is zero when a standard controller is connected, and may be in the range 0-3 if a Multi Tap is connected.

This function executes asynchronously, so it returns immediately. Processing completion is communicated by an event. (See table below.) In order to use this command with multiple slots in a Multi Tap, you must wait until processing has completed before sending another \_card\_info() call.

#### Table 4-2: Posts an event on completion of processing

Source Descriptor/Event Class	Description
SwCARD/EvSpIOE	Connected
SwCARD/EvSpTIMOUT	Not connected
SwCARD/EvSpNEW	No writing after connection
SwCARD/EvSpERROR	Generates an error

Do not use \_new\_card() to suppress EvSpNEW.

### **Return value**

1 if registration successful, otherwise 0.

#### See also

\_card\_clear(), \_card\_status(), \_new\_card()

# \_card\_load

Test logical format

Library	Header File	Introduced	Documentation Date
libcard.lib	libapi.h	3.0	12/14/98

### Syntax

long _card_load(	
long chan)	Port number x 16 + Card number

## Explanation

Reads file management information for the card specified by *chan* in the file system in order to get asynchronous access using the I/O management service.

When calculating *chan*, "port number" is 0 for Port 1 and 1 for Port 2. "Card number" is zero when a standard controller is connected, and may be in the range 0-3 if a Multi Tap is connected.

\_card\_load() must be called at least once before you can use open() on a Memory Card file in O\_NOWAIT mode. It does not have to be called again unless a card is changed.

This function executes asynchronously, so it returns immediately. Processing completion is communicated by an event. (See table below.) In order to use this command with multiple slots in a Multi Tap, you must wait until processing has completed before sending another \_card\_load() call.

### Table 4–3: Posts an event on completion of processing

Source Descriptor/ Event Class	Contents
SwCARD/EvSpIOE	Read completed
SwCARD/EvSpTIMOUT	Not connected
SwCARD/EvSpNEW	Uninitialized card
SwCARD/EvSpERROR	Generates an error

# **Return value**

1 if the read is successful, otherwise 0.

### See also

format() (see libcd), card\_info()

# \_card\_read

Read one block from the Memory Card.

Library	Header File	Introduced	Documentation Date
libcard.lib	libapi.h	3.0	12/14/98

### Syntax

long _card_read(	
long chan,	Port number x 16 + card number
long block,	Target block number
long *buf)	Pointer to 128 byte data buffer

### Explanation

Reads 128 bytes of buffer data into *buf* from the target block number (*block*) of the Memory Card of the specified channel (chan).

When calculating *chan*, "port number" is 0 for Port 1 and 1 for Port 2. "Card number" is zero when a standard controller is connected, and may be in the range 0-3 if a Multi Tap is connected.

This function executes asynchronously so it returns immediately after completion. Actual processing termination is communicated by an event. (See table below.) Multiplex processing to the same card slot can't be performed.

#### Table 4-4: Events on completion of processing

Source Descriptor / Event Class	Contents
HwCARD/EvSpIOE	Ends processing
HwCARD/EvSpTIMOUT	Card not connected
HwCARD/EvSpNEW	New card detected
HwCARD/EvSpERROR	Error generated
HwCARD/EvSpUNKOWN	Source unknown

This function exists within the low-level interface and is one of the special functions used for testing.

### **Return value**

1 if successful processing registration, otherwise 0.

#### See also

\_card\_write(), open() (see libapi), read() (see libapi)

# \_card\_status

Get Memory Card BIOS status.

Library	Header File	Introduced	Documentation Date
libcard.lib	libapi.h	3.0	12/14/98

# Syntax

long _card_status(	
long drv)	Port number

# Explanation

Gets the Memory Card BIOS status of each slot, *drv*. Specify drv as 0 for Port 1, 1 for Port 2.

This is a synchronous function.

# **Return value**

If the Memory Card BIOS is in run state, it can return any of the following values.

#### Table 4-5

Value	State
0x01	Idle processing
0x02	READ processing
0x04	WRITE processing
0x08	Connection test processing registration
0x11	No registered processing (just prior to EvSpTIMOUT generation)
0x21	No registered processing (just prior to EvSpERROR generation)

# See also

card\_wait(), \_card\_chan(), \_card\_info()

# \_card\_wait

Wait for Memory Card BIOS completion.

Library	Header File	Introduced	Documentation Date
libcard.lib	libapi.h	3.0	12/14/98

# **Syntax**

long \_card\_wait( long *drv*)

Sets slot number

# Explanation

Wait until registration processing completes for the *drv* slot. Specify drv as 0 for Port 1, 1 for Port 2.

# **Return value**

Always 1.

# See also

\_card\_status(), \_card\_chan()

# \_card\_write

Write to one block of the Memory Card (for testing only)

Library	Header File	Introduced	Documentation Date
libcard.lib	libapi.h	3.0	12/14/98

### Syntax

long _card_write(	
long chan,	Port number x 16 + card number
long block,	Target block number
long *buf)	Pointer to 128-byte data buffer

### Explanation

Writes 128 bytes of buffer data pointed to by *buf* to the target block number (*block*) of the Memory Card of the specified channel (*chan*).

When calculating *chan*, "port number" is 0 for Port 1 and 1 for Port 2. "Card number" is zero when a standard controller is connected, and may be in the range 0-3 if a Multi Tap is connected.

This function executes asynchronously, so it returns immediately. Actual processing termination is communicated by an event. (See table below.) Multiplex processing to the same card slot can't be performed; that is, multiple \_card\_write() calls to the same Multi Tap cannot be processed synchronously.

### Table 4-6: Events on completion of processing

Source Descriptor/Event Class	Contents
HwCARD/EvSpIOE	Ends process
HwCARD/EvSpTIMOUT	Card not connected
HwCARD/EvSpNEW	New card detected
HwCARD/EvSpERROR	Error generated
HwCARD/EvSpUNKOWN	Source unknown

This is a low-level function that should be used for testing only. It bypasses the memory card file system; therefore, in a released product, use the C file-handling routines such as write().

### **Return value**

1 if registration successful, otherwise 0.

#### See also

\_card\_read(), open() (see libapi), write() (see libapi)

# \_new\_card

Change settings of unconfirmed flag test.

Library	Header File	Introduced	Documentation Date
libcard.lib	libapi.h	3.0	12/14/98

# Syntax

void \_new\_card(void)

# Explanation

Masks the generation of an EvSpNEW event immediately after \_card\_read() or \_card\_write().

Terminates immediately even though it is a synchronous function.

# See also

\_card\_clear(), \_card\_read(), \_card\_write()

# 4-18 Memory Card Library Functions

# Chapter 5: Extended Memory Card Library Table of Contents

# Functions

MemCardAccept	5-3
MemCardCallback	5-4
MemCardClose	5-5
MemCardCreateFile	5-6
MemCardDeleteFile	5-7
MemCardEnd	5-8
MemCardExist	5-9
MemCardFormat	5-10
MemCardGetDirentry	5-11
MemCardInit	5-12
MemCardOpen	5-13
MemCardReadData	5-14
MemCardReadFile	5-15
MemCardStart	5-16
MemCardStop	5-17
MemCardSync	5-18
MemCardUnformat	5-19
MemCardWriteData	5-20
MemCardWriteFile	5-21

# MemCardAccept

Check Memory Card status.

Library	Header File	Introduced	Documentation Date
libmcrd.lib	libmcrd.h	4.0	12/14/98

# Syntax

long	MemCardAccept(
------	----------------

long chan)

port number + card number port number(port A: 0x00; port B: 0x10) card number (normally 0)

# Explanation

Tests connection with the Memory Card specified by *chan*. If the card is connected, additional information is obtained. If the card is new, \_card\_clear() and \_card\_load() are executed, allowing the use of file access functions.

MemCardAccept() must be executed before using file access functions such as MemCardOpen(). MemCardAccept() does not need to be called again as long as the card is not swapped.

The function is asynchronous and returns immediately. (Multiple instances can't be registered.) Use MemCardSync() or an exit callback to determine completion and get the result, which is one of the following:

#### Table 5-1

Value	Macro	Status
0x00	McErrNone	Connected
0x01	McErrCardNotExist	Not connected
0x02	McErrCardInvalid	Bad card
0x03	McErrNewCard	New card (card was replaced)
0x04	McErrNotFormat	Not formatted

The maximum time required to perform this operation is 76 VSyncs. Approximately 4 VSyncs are needed if a card is not present.

A new card is detected only once and returns McErrNewCard. Subsequent calls return McErrNone.

### **Return value**

1 if registration successful, otherwise 0.

### See also

MemCardOpen(), MemCardReadFile(), MemCardWriteFile(), MemCardExist()

# MemCardCallback

Define exit callback.

Library	Header File	Introduced	Documentation Date
libmcrd.lib	libmcrd.h	4.0	12/14/98

### Syntax

### MemCB MemCardCallback( MemCB func)

pointer to callback function

## Explanation

Sets the callback function (*func*) to be triggered when an asynchronous function completes. If *func* is 0, no callback is generated.

The following format is used for exit callback functions:

typedef void (\*MemCB)( unsigned long cmds, unsigned long result )

cmds: the completed asynchronous function (see below)

result: the execution result from the asynchronous function

Allowed value for *cmds*:

### Table 5-2

Value	Macro	Function
0x01	McFuncExist	MemCardExist
0x02	McFuncAccept	MemCardAccept
0x03	McFuncReadFile	MemCardReadFile
0x04	McFuncWriteFile	MemCardWriteFile
0x05	McFuncReadData	MemCardReadData
0x06	McFuncWriteData	MemCardWriteData

See the sections on the respective functions for details of the result value.

# **Return value**

The address of the previously set callback.

### See also

MemCardAccept(), MemCardExist(), MemCardReadFile(), MemCardWriteFile(), MemCardReadData(), MemCardWriteData(), MemCardSync()

# MemCardClose

Close file.

Library	Header File	Introduced	Documentation Date
libmcrd.lib	libmcrd.h	4.0	12/14/98

# Syntax

void MemCardClose(void)

### Explanation

Closes the file that was opened with MemCardOpen(). It is an asynchronous function that exits immediately.

# See also

MemCardOpen()

# **MemCardCreateFile**

Create a new file in the Memory Card

Library	Header File	Introduced	Documentation Date
libmcrd.lib	libmcrd.h	4.0	12/14/98

# Syntax

long MemCardCreateFile(	
long chan,	port number + card number
	port number (port A: 0x00, port B: 0x10)
	card number (normally 0)
char *file,	filename
long blocks)	number of blocks

### Explanation

Creates the specified file in the Memory Card. It is a synchronous function; blocking time is 1 - 4 VSyncs for normal exit, 4 - 76 VSyncs otherwise. It doesn't enter a critical section.

The *block* parameter is given in units of 8192 bytes.

#### **Return value**

### Table 5-3

Macro	Status	
McErrNone	Normal exit	
McErrCardNotExist	Card is not connected	
McErrCardInvalid	Communication error generated	
McErrNotFormat	Not formatted	
McErrAlreadyExist	File already exists	
McErrBlockFull	Not enough available blocks	
None	A non-synchronous function is active.	
	McErrNone McErrCardNotExist McErrCardInvalid McErrNotFormat McErrAlreadyExist McErrBlockFull	

## See also

MemCardOpen(), MemCardWriteFile(), MemCardDeleteFile()

# MemCardDeleteFile

Delete file from Memory Card.

Library	Header File	Introduced	Documentation Date
libmcrd.lib	libmcrd.h	4.0	12/14/98

# Syntax

port number + card number
port number (port A: 0x00, port B: 0x10) card number (normally 0)
filename

# Explanation

Deletes the specified file from the Memory Card. It is a synchronous function; blocking time: 1 - 4 VSyncs for normal exit. 4 - 76 VSyncs otherwise. Does not enter critical section.

# **Return value**

Table 5-4

Value	Macro	Status	
0x00	McErrNone	Normal exit	
0x01	McErrCardNotExist	Card is not connected	
0x02	McErrCardInvalid	Communication error generated	
0x04	McErrNotFormat	Not formatted	
0x05	McErrFileNotExist	File not found	
-1	None	A non-synchronous function is active.	

### See also

MemCardCreateFile()

# MemCardEnd

Terminate Memory Card system.

Library	Header File	Introduced	Documentation Date
libmcrd.lib	libmcrd.h	4.0	12/14/98

# **Syntax**

void MemCardEnd(void)

### Explanation

Terminates the Memory Card system. It is a synchronous function.

MemCardStop() needs to be executed first if the system was activated from MemCardStart().

# See also

MemCardInit(), MemCardStart(), MemCardStop()

# MemCardExist

Get connection status of card.

Library	Header File	Introduced	Documentation Date
libmcrd.lib	libmcrd.h	4.0	12/14/98

### Syntax

long MemCardExist(	
long chan)	port number + card number port number (port A: 0x00, port B: 0x10) card number (normally 0)

### Explanation

Tests the connection status of the Memory Card specified by *chan*. MemCardExist() is faster than MemCardAccept(), since it checks only the presence of the card. MemCardAccept() must be used for more detailed information, such as whether the card is formatted. If cards are swapped, MemCardAccept() must be executed before using file access functions such as MemCardOpen().

The function is asynchronous and exits immediately. Multiple instances of the function cannot be registered. Use MemCardSync() or an exit callback to determine completion and obtain the result of the operation, as shown below:

### Table 5-5

Value	Macro	Status
0x00	McErrNone	Connected
0x01	McErrCardNotExist	Not connected
0x02	McErrCardInvalid	Bad card
0x03	McErrNewCard	New card (card was replaced)

The time required is approximately 4 VSyncs.

When a new card is detected (McErrNewCard), you must call MemCardAccept() to clear the new card status, before performing any other operations.

### **Return value**

1, if the command was successfully registered; 0 otherwise.

#### See also

MemCardAccept()

# MemCardFormat

Format Memory Card.

Library	Header File	Introduced	Documentation Date
libmcrd.lib	libmcrd.h	4.0	12/14/98

### Syntax

# Iong MemCardFormat(Iong chan)port number + card numberport number (port A: 0x00, port B: 0x10)card number (normally 0)

# Explanation

Formats the specified Memory Card. Synchronous function. Blocking time: approx. 144 VSyncs. Does not enter critical section.

# **Return value**

#### Table 5-6

Value	Macro	Status
0x00	McErrNone	Connected
0x01	McErrCardNotExist	Not connected
0x02	McErrCardInvalid	Communication error
-1	None	A non-synchronous function is active

# See also

MemCardUnformat()

# MemCardGetDirentry

Get directory information from Memory Card.

Library	Header File	Introduced	Documentation Date
libmcrd.lib	libmcrd.h	4.0	12/14/98

### Syntax

long MemCardGetDirentry(	
long chan,	port number + card number
	port number (port A: 0x00, port B: 0x10)
	card number (normally 0)
char *name,	filename to be searched (wildcards can be used)
struct DIRENTRY *dir,	pointer to structure to hold information about matching files
long *files,	pointer to buffer to hold number of matching files
long ofs,	offset for entry. Specifies the number of files to skip from the first file
	that matches before saving to the buffer (0 - 14).
long max)	maximum number of entries to store in the buffer

#### Explanation

Finds files matching the filename pattern *name*. Data for these files are stored in *dir*, and the total number of matching files is returned in *files*. The buffer must be prepared by the user application.

Synchronous function. Blocking time: 1 - 2 VSyncs for normal exit. Otherwise, 4 - 76 VSyncs.

Wildcard characters can be used in the filename pattern: "?" for any single character; "\*" for any number of characters. Characters following \* are ignored.

#### Return value

### Table 5-7

Value	Macro	Status
0x00	McErrNone	Normal exit
0x01	McErrCardNotExist	Card is not connected
0x02	McErrCardInvalid	Bad card
0x03	McErrNewCard	New card inserted
-1	None	A non-synchronous function is active.

### See also

# MemCardInit

Initialize Memory Card system.

Library	Header File	Introduced	Documentation Date
libmcrd.lib	libmcrd.h	4.0	12/14/98

### **Syntax**

void MemCardInit(	
long val)	Use of control routine in ROM (0: do not use, 1: use)

### Explanation

Initializes the Memory Card system. If the system is subsequently activated with MemCardStart(), libmcrd functions (those beginning with "MemCard") are available. MemCardInit() should be executed after InitPAD(), InitGUN(), or InitTAP().

val should be set to 0 when using libtap or libgun.

MemCardInit() requires 60 - 70 VSyncs to complete. It cannot be executed twice.

#### See also

MemCardEnd(), MemCardStart(), MemCardStop()

# MemCardOpen

Open file.

Library	Header File	Introduced	Documentation Date
libmcrd.lib	libmcrd.h	4.0	12/14/98

0x00, port B: 0x10)

### Syntax

long MemCardOpen(	
long chan,	port number + card number
	port number (port A: 0x00, p
	card number (normally 0)

	card number (normally 0)
char *file,	filename
long flag)	specifies method with which to open
	(read only: O_RDONLY, write only: O_WRONLY)

### Explanation

Opens the specified Memory Card file with the method specified by *flag*. Once the file is open, MemCardReadData() and MemCardWriteData() can be used.

Methods cannot be combined (O\_RDONLYIO\_WRONLY). Multiple files cannot be opened.

Synchronous function. Blocking time: Exits immediately for normal completion. Otherwise, 4 - 76 VSyncs.

### **Return value**

Table	5-8
-------	-----

Value	Macro	Status
0x00	McErrNone	Normal exit
0x01	McErrCardNotExist	Card is not connected
0x02	McErrCardInvalid	Bad card
0x04	McErrNotFormat	Not formatted
0x05	McErrFileNotExist	File not found
-1	None	Either another file is already open or a non- synchronous function is active in the background.

# See also

MemCardReadData(), MemCardWriteData(), MemCardClose()

# MemCardReadData

Read data from Memory Card.

Library	Header File	Introduced	Documentation Date
libmcrd.lib	libmcrd.h	4.0	12/14/98

### Syntax

long MemCardReadData(	
unsigned long *adrs,	pointer to destination buffer in main memory
long offset,	offset in bytes from which to read, where the start of the file is defined to be 0
long bytes)	number of bytes to read (multiple of 128)

### Explanation

Reads data from the Memory Card file previously opened in MemCardOpen() and stores it in the buffer pointed to by *adrs*.

It is an asynchronous function and exits immediately. Multiple instances cannot be registered.

Use MemCardSync() or an exit callback to determine completion and obtain the result of the operation. (The time required is approximately 1 VSync overhead + approximately 130 VSyncs per block (8192 bytes).

*bytes* is specified in units of 128. If a number that is not a multiple of 128 is specified, the process is not registered and the operation terminates with a return value of 0.

The function result can have the values shown below.

#### Table 5-9

Value	Macro	Status
0x00	McErrNone	Normal exit
0x01	McErrCardNotExist	Not connected
0x02	McErrCardInvalid	Communication error
0x03	McErrNewCard	New card (card swapped)

### **Return value**

1 if operation was registered successfully. Otherwise, 0.

### See also

MemCardOpen(), MemCardSync()

# MemCardReadFile

Read file from Memory Card.

Library	Header File	Introduced	Documentation Date
libmcrd.lib	libmcrd.h	4.0	12/14/98

### Syntax

long MemCardReadFile(	
long chan,	port number + card number
	port number (port A: 0x00, port B: 0x10)
	card number (normally 0)
char *file,	filename
unsigned long *adrs,	pointer to destination buffer in main memory
long offset,	offset in bytes from which to read, where the start of the file is defined
	to be 0
long bytes)	number of bytes to read (multiple of 128)

### Explanation

Reads data from the specified Memory Card file and stores it in the buffer pointed to by *adrs*. *bytes* is specified in units of 128. If a number that is not a multiple of 128 is specified, the process is not registered and the operation terminates with a return value of 0.

This function is asynchronous and returns immediately. Multiple instances cannot be registered. Use MemCardSync() or an exit callback to determine completion and obtain the result of the operation, as shown below.

#### Table 5-10

Value	Macro	Status
0x00	McErrNone	Normal exit
0x01	McErrCardNotExist	Not connected
0x02	McErrCardInvalid	Communication error
0x03	McErrNewCard	New card (card swapped)
0x05	McErrFileNotExist	File cannot be found

Required time: approximately 1 VSync overhead + approximately 130 VSyncs per block (8192 bytes).

MemCardOpen() and MemCardReadData() are executed within MemCardReadFile(). If MemCardOpen() is executed on a file which is already open, an error is generated and the value 0 is returned.

#### **Return value**

1 if operation was registered successfully. If the file was already open, or another asynchronous function was already registered, 0 is returned.

#### See also

MemCardOpen(), MemCardReadFile(), MemCardSync()

# MemCardStart

Start Memory Card system.

Library	Header File	Introduced	Documentation Date
libmcrd.lib	libmcrd.h	4.0	12/14/98

# Syntax

void MemCardStart(void)

### Explanation

Places the Memory Card system, previously initialized with MemCardInit() in an active state. Internally, eight events such as HwCARD and SwCARD are opened.

Asynchronous Function. Exits immediately.

#### See also

MemCardInit(), MemCardStop()

# MemCardStop

Stop Memory Card system.

Library	Header File	Introduced	Documentation Date
libmcrd.lib	libmcrd.h	4.0	12/14/98

# Syntax

void MemCardStop(void)

### Explanation

Stops the Memory Card system activated by MemCardStart(). Various events are closed.

Asynchronous Function. Exits immediately.

# See also

MemCardInit(), MemCardStart(), MemCardStop()

# MemCardSync

Wait for completion of an asynchronous function or check status.

Library	Header File	Introduced	Documentation Date
libmcrd.lib	libmcrd.h	4.0	12/14/98

### Syntax

0: wait for termination of asynchronous function
1: check current status and return immediately
pointer to the terminated asynchronous function
pointer to execution results from the asynchronous function

#### Explanation

If *mode* is 0, this function waits for termination of an asynchronous function such as MemCardAccept() and MemCardReadFile().The execution time depends on the corresponding asynchronous function.

If mode is 1, it exits immediately and returns the status of the asynchronous function (see Return value).

cmds stores the operation code corresponding to the terminated asynchronous function:

#### Table 5-11

Value	Macro	Function
0x01	McFuncExist	MemCardExist
0x02	McFuncAccept	MemCardAccept
0x03	McFuncReadFile	MemCardReadFile
0x04	McFuncWriteFile	MemCardWriteFile
0x05	McFuncReadData	MemCardReadData
0x06	McFuncWriteData	MemCardWriteData

### **Return value**

- 0: Still active
- 1: Terminated
- -1: No registered process

#### See also

MemCardAccept(), MemCardExist(), MemCardReadFile(), MemCardWriteFile(), MemCardReadData(), MemCardWriteData(), MemCardCallback()

# MemCardUnformat

Uninitialize a Memory Card (for debugging only).

Library	Header File	Introduced	Documentation Date
libmcrd.lib	libmcrd.h	4.3	12/14/98

#### Syntax

long MemCardUnFormat( long chan)

port number + card number port number (port A: 0x00, port B: 0x10) card number (default 0)

#### Explanation

Puts Memory Card in uninitialized (unformatted) state. Synchronous function.

MemCardUnFormat() is a debugging function that can be used to create an unformatted card. This function should only be used for testing Memory Card initialization during program debugging. It should not be used in an actual title.

### **Return value**

1: Completed successfully. 0: Error. -1: Could not be executed because of an asynchronous function running in the background.

#### See also

MemCardFormat()

# **MemCardWriteData**

Write data to Memory Card.

Library	Header File	Introduced	Documentation Date
libmcrd.lib	libmcrd.h	4.0	12/14/98

### Syntax

long MemCardWriteData(	
unsigned long *adrs,	pointer to destination buffer in main memory
long offset,	offset in bytes from which to read, where the start of the file is defined to be 0
long byte)	number of bytes to read (multiple of 128)

#### Explanation

Writes data from the buffer pointed to by *adrs* to the Memory Card file previously opened with MemCardOpen().

MemCardWriteData() is asynchronous and exits immediately. Multiple instances cannot be registered. Required time: Approximately 1 VSync overhead + 130 VSyncs per block (8192 bytes)

Use MemCardSync() or an exit callback to determine completion and obtain the result of the operation.

*bytes* is specified in units of 128. If a number that is not a multiple of 128 is specified, the process is not registered and the operation terminates with a return value of 0.

The function result can have the values shown below.

#### Table 5-12

Value	Macro	Status
0x00	McErrNone	Normal exit
0x01	McErrCardNotExist	Not connected
0x02	McErrCardInvalid	Communication error
0x03	McErrNewCard	New card (card swapped)

#### **Return value**

1 if the operation was registered successfully, 0 otherwise.

#### See also

MemCardOpen(), MemCardSync()

# **MemCardWriteFile**

Write file to Memory Card.

Library	Header File	Introduced	Documentation Date
libmcrd.lib	libmcrd.h	4.0	12/14/98

### Syntax

long MemCardWriteFile(	
long chan,	port number + card number port number (port A: 0x00, port B: 0x10)
	card number (normally 0)
char *file,	filename
unsigned long *adrs,	pointer to destination buffer in main memory
long offset,	offset in bytes from which to read, where the start of the file is defined to be 0
long bytes)	number of bytes to read (multiple of 128)

### Explanation

Writes data from the buffer pointed to by *adrs* to the specified Memory Card. If the file is new, it must be created beforehand with MemCardCreateFile(). *bytes* is specified in units of 128. If a number not a multiple of 128 is specified, the process is not registered and the operation terminates with a return value of 0.

MemCardWriteFile() is an asynchronous function and returns immediately. Multiple instances cannot be registered. Use MemCardSync() or an exit callback to determine completion and obtain the result of the operation, as shown below:

The function result can have the values shown below.

#### Table 5-13

Value	Macro	Status
0x00	McErrNone	Normal exit
0x01	McErrCardNotExist	Not connected
0x02	McErrCardInvalid	Communication error
0x03	McErrNewCard	New card (card swapped)
0x05	McErrFileNotExist	File not found

Required time: Approximately 1 VSync overhead + 130 VSyncs per block (8192 bytes).

MemCardOpen() and MemCardWriteData() are executed within MemCardWriteFile(). If MemCardOpen() is executed on a file which is already open, an error is generated and the value 0 is returned.

### **Return value**

1 if operation was registered successfully. If the file was already open, or another asynchronous function was already registered, 0 is returned.

### See also

MemCardCreateFile(), MemCardSync()

# Chapter 6: Data Compression Library Table of Contents

Structures	
DECDCTENV	6-3
ENCSPUENV	6-4
Functions	
DecDCTBufSize	6-5
DecDCTGetEnv	6-6
DecDCTin	6-7
DecDCTinCallback	6-8
DecDCTinSync	6-9
DecDCTout	6-10
DecDCToutCallback	6-11
DecDCToutSync	6-12
DecDCTPutEnv	6-13
DecDCTReset	6-14
DecDCTvlc	6-15
DecDCTvlc2	6-16
DecDCTvlcBuild	6-17
DecDCTvlcSize	6-18
DecDCTvlcSize2	6-19
EncSPU	6-20

# DECDCTENV

Quantization tables used during MDEC decoding process.

Library	Header File	Introduced	Documentation Date
libpress.lib	libpress.h	3.5	12/14/98

# Structure

# typedef struct {

u\_char iq\_y[64]; u\_char iq\_c[64]; short dct[64]; } DECDCTENV; Brightness component quantization table Chrominance component quantization table System reserved

### Explanation

This structure contains the tables used during the reverse-quantization step of the MDEC decoding process. The default values used by the system are:

iq_y									-	
	2	16	19	22	26	27	29	34		
	16	16	22	24	27	29	34	37		
	19	22	26	27	29	34	34	38		
	22	22	26	27	29	34	37	40		×
	1/16	5								
	22	26	27	29	32	35	40	48		
	26	27	29	32	35	40	48	58		
	26	27	29	34	38	46	56	69		
L	27	29	35	38	46	56	69	83		
iq_c										
Ē	2	16	19	22	26	27	29	34	1	
	16	16	22	24	27	29	34	37		
	19	22	26	27	29	34	34	38		
	22	22	26	27	29	34	37	40		×
	1/16	5								
	22	26	27	29	32	35	40	48		
	26	27	29	32	35	40	48	58		
	26	27	29	34	38	46	56	69		
L	27	29	35	38	46	56	69	83		

The values in the *iq\_y* and *iq\_c* tables are sorted in a diagonal zig-zag scanning order.

### See also

# **ENCSPUENV**

SPU encode environment attribute structure.

Library	Header File	Introduced	Documentation Date
libpress.lib	libpress.h	3.6	12/14/98

Structure	
typedef struct {	
short *src;	16-bit PCM data address
<pre>short *dest;</pre>	PlayStation original waveform data
short *work;	Work area when encode processing
long size;	16-bit PCM data size(in bytes)
long loop_start;	PCM data loop start point(in bytes)
char loop;	Loop waveform generation specification
	ENCSPU_ENCODE_LOOP: Generate loop waveform data
	ENCSPU_ENCODE_NO_LOOP: Generate non-loop waveform data
<b>char</b> byte_swap;	PCM data endian specification
	ENCSPU_ENCODE_ENDIAN_BIG: 16-bit big endian
	ENCSPU_ENCODE_ENDIAN_LITTLE: 16-bit little endian
char proceed;	Whole/Divided encoding specification
	ENCSPU_ENCODE_WHOLE: Whole encoding
	ENCSPU_ENCODE_START: Start divided encoding
	ENCSPU_ENCODE_CONTINUE: Continue divided encoding
	ENCSPU_ENCODE_END: End divided encoding
char pad4;	System reserved
} ENCSPUENV;	

# Explanation

This structure is used to specify the SPU encode environment attributes for EncSPU() function.

When 0 is specified for *loop*, *loop\_start* is ignored.

### See also

EncSPU()

## DecDCTBufSize

Get size of run-level DCT data.

Library	Header File	Introduced	Documentation Date
libpress.lib	libpress.h	2.x	12/14/98

#### Syntax

#### long DecDCTBufSize(

u\_long \*bs) Pointer to bitstream

#### Explanation

Returns the uncompressed length of the data contained in the Huffman-encoded bitstream pointed to by the *bs* parameter. It does not perform the actual decoding.

When using DecDCTvlc()/DecDCTvlc2() to perform decoding, you must reserve a 1-word header buffer to add to the size obtained by this function.

#### **Return value**

Length of uncompressed data in long words (i.e. returns 1000 for a 4000-byte length).

#### See also

DecDCTvlc(), DecDCTvlc2()

## DecDCTGetEnv

Get current quantization tables and environment data used during MDEC image decoding.

Library	Header File	Introduced	Documentation Date
libpress.lib	libpress.h	3.5	12/14/98

#### Syntax

DECDCTENV \*DecDCTGetEnv( DECDCTENV \*env)

Pointer to decoding environment

#### Explanation

Returns the current decoding environment to env.

#### **Return value**

Address of env.

#### See also

DecDCTPutEnv()

## DecDCTin

Begin decoding RLE-encoded MDEC image data.

Library	Header File	Introduced	Documentation Date
libpress.lib	libpress.h	2.x	12/14/98

#### Syntax

void DecDCTin(	
unsigned long *runlevel,	Pointer to input runlevel
long mode)	Decode mode

#### Explanation

Begins decoding the RLE-encoded MDEC image data at the address specified by *runlevel*. A maximum of 128k may be decoded at a time. The resulting image data is retrieved by the DecDCTout() function.

Bit 0 of the *mode* parameter controls the depth of the output pixels: 0 = 16-bit direct color; 1 = 24-bit direct color. In 16-bit mode, bit 1 of *mode* is the STP bit that determines bit 15 of the pixel.

The image data produced is raw pixel data without any header information. The width and height of the image is not maintained; the application or a higher level structure (such as the STR format) must maintain such information.

Data decoded from a single DecDCTin() call may be read using multiple DecDCTout() calls, or the data created by multiple DecDCTin() calls may be read using a single DecDCTout() call.

DecDCTin() is non-blocking. To detect when execution of the primitive list is complete, use DecDCTinSync() or install a callback routine with DecDCTinCallback(). If DecDCTin() is called before a previous DecDCTin() operation has finished, it is blocked until the previous operation is complete.

#### See also

DecDCTout(), DecDCTinSync(), DecDCTinCallback()

## DecDCTinCallback

Install a callback routine to be called at termination of MDEC transmission.

Library	Header File	Introduced	Documentation Date
libpress.lib	libpress.h	2.x	12/14/98

#### Syntax

#### long DecDCTinCallback(

void (\*func)() Pointer to callback function

#### Explanation

Installs the user-defined callback routine specified by *func*. This routine is called when the data transmission initiated by a DecDCTin() call has been completed. If *func* is 0, any previous callback routine is disabled.

Although the callback is called during an interrupt, it is not an interrupt handler; it should be written as a normal subroutine that is called by the main interrupt handler. Inside the callback, subsequent termination interrupts are masked; therefore, the callback should return as soon as possible.

#### **Return value**

A pointer to a previously set callback function.

#### See also

DecDCTin()

## DecDCTinSync

Detect DecDCTin() termination.

Library	Header File	Introduced	Documentation Date
libpress.lib	libpress.h	2.x	12/14/98

#### **Syntax**

## long DecDCTinSync( long mode)

0: Blocks until termination; 1: Performs only status notification

#### Explanation

Detects termination of DecDCTin().

Synchronization with DecDCTinSync()must be performed after reading the appropriate amount of decode data with DecDCTout(). When calling this function without using DecDCTout() after DecDCTin(), a timeout occurs and MDEC is reset.

#### **Return value**

Image processing subsystem status: 1 if transmission is in process and 0 if transmission is not being performed.

#### See also

DecDCTin(), DecDCTout()

## DecDCTout

Receive decoded data from the image processing subsystem.

Library	Header File	Introduced	Documentation Date
libpress.lib	libpress.h	2.x	12/14/98

#### Syntax

void DecDCTout(	
unsigned long *cell,	Pointer to decoded image data
long size)	Received data size (long words)

#### Explanation

The RLE-encoded MDEC image data previously specified in a DecDCTin() call is decoded and stored in the buffer specified by the *cell* parameter. The amount of data is specified in long words by *size* (e.g. size=1000 to transfer 4000 bytes of data). Multiple calls to DecDCTout() may be made to retrieve image data.

You must specify a *size* value that is the same as or smaller than the available decoded data. If there is more data available than is read by one DecDCTout() call, additional calls must be made to avoid MDEC transmission deadlocks.

The decoded image is output one 16 x 16 macroblock at a time. *size* must be a multiple of the total macroblock size for the current decoding mode. If decoding to 16-bit, a macroblock is 128 words. If decoding to 24-bit, the macroblock length is 192 words.

DecDCTout() is non-blocking. To detect when execution is complete, use DecDCToutSync() or install a callback routine with DecDCToutCallback(). If a DecDCTout() call is executed before a previous one has finished, the transmission is blocked until the previous operation is complete.

#### See also

DecDCTin(), DecDCToutSync(), DecDCToutCallback()

## DecDCToutCallback

Install a callback routine to be called at termination of MDEC transmission.

Library	Header File	Introduced	Documentation Date
libpress.lib	libpress.h	2.x	12/14/98

#### Syntax

#### long DecDCToutCallback(

long (\*func)() Pointer to callback function address

#### Explanation

Installs the user-defined callback routine specified by *func*. This routine is called when the data transmission initiated by a DecDCTout() call has been completed. If *func* is 0, any previous callback routine is disabled.

Although the specified function is called during an interrupt, it is not an interrupt handler; it should be written as a normal subroutine that is called by the main interrupt handler. Inside the callback, subsequent transmission termination interrupts are masked; therefore, the callback should return as soon as possible.

#### **Return value**

A pointer to the previously set callback function.

#### See also

DecDCTout()

## DecDCToutSync

Detect termination of DecDCTout().

Library	Header File	Introduced	Documentation Date
libpress.lib	libpress.h	2.x	12/14/98

#### Syntax

## long DecDCToutSync( long mode)

0: blocks until termination; 1: performs only status notification

#### Explanation

Detects termination of DecDCTout().

#### **Return value**

Image processing subsystem status: 1 if reception is in progress and 0 if reception is not being performed.

#### See also

DecDCTout()

## DecDCTPutEnv

Set image-processing-subsystem environment.

Library	Header File	Introduced	Documentation Date
libpress.lib	libpress.h	3.5	12/14/98

#### Syntax

DECDCTENV \*DecDCTPutEnv( DECDCTENV \*env)

Pointer to decoding environment

#### Explanation

Sets the quantization tables and environment data used during the reverse-quantization step of the MDEC decoding process.

#### **Return value**

Address of env.

#### See also

DecDCTGetEnv()

## DecDCTReset

Initialize image processing subsystem.

Library	Header File	Introduced	Documentation Date
libpress.lib	libpress.h	2.x	12/14/98

void DecDCTReset(	
long mode)	0: Initializes all internal states 1: Discontinues only current decoding; does not affect internal states

#### Explanation

Resets the image processing subsystem.

Processing time is longer for mode 0 than for mode 1 because internal tables are initialized.

#### See also

## DecDCTvlc

Decode Huffman-compressed MDEC image data.

Library	Header File	Introduced	Documentation Date
libpress.lib	libpress.h	2.x	12/14/98

#### Syntax

int DecDCTvlc(	
u_long *bs,	Input bitstream
u_long *buf)	Output runlevel

#### Explanation

Builds the run-level intermediate format in *buf* by decoding the bitstream *bs*. If runlevel data exceeds the value specified in DecDCTvlcSize(), DecDCTvlc() is interrupted and returns control to the application. The interrupted VLC decode can be restarted by executing DecDCTvlc (0,0).

With *buf*, the 1 word area added to the header buffer in DecDCTBufSize() must be reserved in advance.

This is a blocking function.

This function is only the first stage of decoding an MDEC image. The Huffman-encoded bitstream must always be decoded using DecDCTvlc() before DecDCTin() is executed. A partial result run level cannot be provided as DecDCTin() input.

#### Return value

0	Decoding for all bit stream is successfully completed.
1	Returned with some bit stream left non-
	decoded.
-1	Decode failed.

#### See also

DecDCTvlc2(), DecDCTin(), DecDCTBufSize(), DecDCTvlcSize()

## DecDCTvlc2

Decode VLC.

Library	Header File	Introduced	Documentation Date
libpress.lib	libpress.h	3.7	12/14/98

#### Syntax

int DecDCTvlc2(	
u_long *bs,	Input bit stream
u_long *buf,	Output run level
DECDCTTAB table)	VLC table

#### Explanation

Builds the run-level intermediate format in *buf* by decoding the bitstream *bs* using the *table*. When the run level data exceeds the value specified in DecDCTvlcSize2(), DecDCTvlc2() is suspended and control is returned to the application. The suspended VLC decoding process can be restarted by executing DecDCTvlc2(0, 0, *table*). With *buf*, the 1-word area added to the header buffer in DecDCTBufSize() must be reserved in advance.

This is a blocking function.

This function is only the first stage of decoding an MDEC image. The Huffman-encoded bitstream must always be decoded using DecDCTvlc() before DecDCTin() is executed.

A partial result run level cannot be provided as DecDCTin() input.

The VLC table should be decoded in advance using DecDCTBuild().

Return value	
0	Decoding for all bit stream is successfully completed.
1	Returned with some bit stream left non- decoded.
-1	Decode failed.

#### See also

DecDCTvlcSize2(), DecDCTin(), DecDCTvlcBuild(), DecDCTBufSize()

## DecDCTvlcBuild

Build the VLC table.

Library	Header File	Introduced	Documentation Date
libpress.lib	libpress.h	3.7	12/14/98

#### **Syntax**

void DecDCTvlcBuild(
u\_short \*table) VLC Buffer

#### Explanation

Builds the VLC table that will be used for DecDCTvlc2(). The size of the VLC table to be built can be obtained using sizeof (DECDCTTAB). See libpress.h for the definition of DECDCTTAB.

The VLC table is held in a compressed (4KB) format and only when a movie is playing is it released to the work area and used in its decompressed form (64 KB).

#### See also

DecDCTvlc2()

## DecDCTvlcSize

Set maximum amount of data returned by a single call to DecDCTvlc().

Library	Header File	Introduced	Documentation Date
libpress.lib	libpress.h	3.2	12/14/98

#### Syntax

```
int DecDCTvlcSize(
int size)
```

Maximum value of a decoded runlevel (long word)

#### Explanation

Sets the maximum number of long words that DecDCTvlc() can return. Subsequent calls to DecDCTvlc() halt after decoding *size* long words. If *size* is zero, DecDCTvlc() decodes the entire bitstream regardless of length.

This allows your program to make multiple calls to DecDCTvlc() to decode a bitstream in chunks using a smaller buffer size.

This is a blocking function. A bitstream must be converted to run-levels by DecDCTvlc() before executing DecDCTin().

#### **Return value**

Previously set buffer size.

#### Example:

```
/* Decoding the first VLC_SIZE word in VLC */
DecDCTvlcSize (VLC_SIZE);
isvlcLeft = DecDCTvlc (next, dec.vlcbuf[dec.vlcid]);
/* Waiting for data to be completed */
do {
    /* Decoding the remaining VLC_SIZE words in VLC */
    if (isvlcLeft) {
        isvlcLeft = DecDCTvlc (0, 0);
        FntPrint ("%d, ", VSync (1));
    }
    /* Application code is here */
} while (isvlcLeft || isEndOfFlame == 0);
isEndOfFlame = 0;
```

See also

DecDCTvlc(), DecDCTin()

## DecDCTvlcSize2

Set maximum size of single VLC decoding process.

Library	Header File	Introduced	Documentation Date
libpress.lib	libpress.h	3.7	12/14/98

#### Syntax

int DecDCTvlcSize2(
int size)

Maximum value of a decoded runlevel (long word)

#### Explanation

Sets the maximum size of bitstream that can be decoded per decoding process. DecDCTvlc2() suspends the decoding process when decoding the first block after the number of words specified by *size*. If *size* is 0 (the default), the decoding process is not suspended.

Since this is a blocking function, the bit stream must be converted to a run level by DecDCTvlc2() before executing DecDCTin().

#### **Return value**

Maximum run level set immediate before.

#### See also

DecDCTvlc2(), DecDCTin()

## EncSPU

Encode 16-bit PCM data into PlayStation waveform format.

Library	Header File	Introduced	Documentation Date
libpress.lib	libpress.h	3.6	12/14/98

#### Syntax

```
long EncSPU(
```

**ENCSPUENV** \*es env)

SPU encode environment attribute structure

#### Explanation

Encodes the PCM data specified by *es\_env->src* into PlayStation waveform data (VAG, without header information) and returns the encoded data in *es\_env->dest*.

If es\_env->loop\_start is not a multiple of 56 (28 samples), the loop start point is set to the next lower multiple of 56.

Specify the user area address for both es\_env->src and es\_env->dest.

Divided encoding can be done by specifying an attribute to es\_env->proceed.

If es\_env->size is not a multiple of 56 (28 samples), the data is padded with zeroes until it is. This causes the generated waveform to be discontinuous; to maintain continuity, perform a divided encode on the data with es\_env->size equal to a multiple of 56. If es\_env->proceed is set to ENCSPU\_ENCODE\_WHOLE, the waveform is padded with zeroes to make es\_env->size a multiple of 56, and waveform encoding is performed all at once.

To use the scratchpad as the workspace, specify *es\_env->work* as the scratchpad address; 168 bytes are used from the specified address. If *es\_env->work* is set to NULL, the automatic variables are used internally.

#### **Return value**

The data size of the encoded waveform (VAG).

ENC\_ENCODE\_ERROR is returned when an encoding error occurs.

#### See also

## Chapter 7: Basic Graphics Library Table of Contents

Structures	

Suruc	clules	
	DISPENV	7-4
	DRAWENV	7-5
	DR AREA	7-7
	DR_ENV	7-8
	DR_LOAD	7-9
	DR_MODE	7-10
	DR_MOVE	7-11
	DR_OFFSET	7-12
	DR_STP	7-13
	DR_TPAGE	7-14
		7-15
	LINE_F2, LINE_F3, LINE_F4	7-16
	LINE_G2, LINE_G3, LINE_G4	7-17
	POLY_F3, POLY_F4	7-19
	POLY_FT3, POLY_FT4	7-20
	POLY_G3, POLY_G4	7-22
	POLY_GT3, POLY_GT4	7-23
	RECT	7-25
	RECT32	7-26
	SPRT	7-27
	SPRT_8, SPRT_16	7-28
	TILE	7-29
	TILE_1, TILE_8, TILE_16	7-30
	TIM_IMAGE	7-31
_	TMD_PRIM	7-32
Func	ctions	
	AddPrim, addPrim	7-33
	AddPrims, addPrims	7-34
	BreakDraw	7-35
	CatPrim, catPrim	7-36
	CheckPrim	7-37
	ClearImage	7-38
	ClearImage2	7-39
	ClearOTag	7-40
	ClearOTagR	7-41
	ContinueDraw	7-42
	DrawOTag	7-43
	DrawOTag2	7-44
		7-45
	DrawOTagEnv	
	DrawOTaglO	7-46
	DrawPrim	7-47
	DrawSync	7-48
	DrawSyncCallback	7-49
	DumpClut, dumpClut	7-50
	DumpDispEnv	7-51
	DumpDrawEnv	7-52
	DumpOTag	7-53
	DumpTPage, dumpTPage	7-54
	FntFlush	7-55
	FntLoad	7-56
	FntOpen	7-57
	FntPrint	7-58
		1.00

GetClut, getClut 7-59 GetDispEnv 7-60 GetDrawArea 7-61 GetDrawEnv 7-62 7-63 GetDrawMode 7-64 GetDrawOffset GetGraphDebug 7-65 GetODF 7-66 GetTexWindow 7-67 GetTimSize 7-68 GetTPage, getTPage 7-69 IsEndPrim, isendprim 7-70 IsIdleGPU 7-71 7-72 KanjiFntClose KanjiFntFlush 7-73 KanjiFntOpen 7-74 KanjiFntPrint 7-75 7-76 Krom2Tim LoadClut 7-77 LoadClut2 7-78 LoadImage 7-79 7-80 LoadImage2 LoadTPage 7-81 MargePrim 7-82 Movelmage 7-83 Movelmage2 7-84 NextPrim, nextPrim 7-85 OpenTIM 7-86 OpenTMD 7-87 PutDispEnv 7-88 7-89 PutDrawEnv 7-90 ReadTIM 7-91 ReadTMD ResetGraph 7-92 7-93 SetDefDispEnv SetDefDrawEnv 7-94 SetDispMask 7-95 SetDrawArea 7-96 SetDrawEnv 7-97 SetDrawLoad 7-98 SetDrawMode 7-99 SetDrawMove 7-100 SetDrawOffset 7-101 SetDrawStp 7-102 SetDrawTPage, setDrawTPage 7-103 SetDumpFnt 7-104 SetGraphDebug 7-105 SetLineF2, SetLineF3, SetLineF4; setLineF2, setLineF3, setLineF4; SetLineG2, SetLineG3, SetLineG4; setLineG2, setLineG3, setLineG4 7-106 SetPolyF3, SetPolyF4; setPolyF3, setPolyF4; SetPolyG3, SetPolyG4; setPolyG3, setPolyG4; SetPolyGT3, SetPolyGT4; setPolyGT3, setPolyGT4 7-107 SetSemiTrans, setSemiTrans 7-108 SetShadeTex, setShadeTex 7-109 SetSprt, SetSprt8, SetSprt16; setSprt, setSprt8, setSprt16 7-110 SetTexWindow 7-111 SetTile, SetTile1, SetTile8, SetTile16; setTile, setTile1, setTile8, setTile16 7-112 Storelmage 7-113

**Run-Time Library Reference** 

Storelmage2	7-114
TermPrim, termPrim	7-115
VSync	7-116
VSyncCallback	7-117
Macros	
addVector	7-118
applyVector	7-119
copyVector	7-120
dumpMatrix	7-121
dumpRECT	7-122
dumpVector	7-123
dump	7-124
setClut	7-125
setRECT	7-126
setRGB0, setRGB1, setRGB2, setRGB3	7-127
setTPage	7-128
setUV0, setUV3, setUV4	7-129
setUVWH	7-130
setVector	7-131
setWH	7-132
setXY0, setXY2, setXY3, setXY4	7-133
setXYWH	7-134

## DISPENV

Display environment.

Library	Header File	Introduced	Documentation Date
libgpu.lib	libgpu.h	2.x	12/14/98

Structure	
struct DISPENV {	
RECT disp;	Display area within frame buffer. Width: 256, 320, 384, 512, or 640. Height: 240 or 480.
RECT screen;	Output screen display area. It is calculated without regard to the value of <i>disp</i> , using the standard monitor screen upper left-hand point (0, 0) and lower right-hand point (256, 240).
<b>u_char</b> isinter;	Interlace mode flag. 0: non-interlace; 1: interlace
<b>u_char</b> isrgb24;	24-bit mode flag. 0: 16-bit mode; 1: 24-bit mode
u_char pad0, pad1;	Reserved by system
};	

#### Explanation

Specifies display parameters for screen display mode, frame buffer display value, and so on.

#### See also

DumpDispEnv(), GetDispEnv(), PutDispEnv(), SetDefDispEnv()

## DRAWENV

Drawing environment.

Library	Header File	Introduced	Documentation Date
libgpu.lib	libgpu.h	2.x	12/14/98

Structure	
struct DRAWENV {	
RECT clip;	Drawing area. Drawing is restricted to the area specified by <i>clip</i> . It must be within the area area (0, 0) - (1023, 511).
short ofs[2];	The offsets <i>ofs[0]</i> and <i>ofs[1]</i> are added to the X and Y values, respectively, of all primitives before drawing. <b>Note:</b> Addresses after adding offsets are wrapped around at (-1024, -1024) - (1023, 1023).
<b>RECT</b> <i>tw;</i>	Texture window. Specifies a rectangle inside the texture page, to be used for drawing textures.
u_short tpage;	Initial value of texture page
u_char dtd;	Dithering processing flag. 0: off; 1: on
u_char dfe;	0: drawing to display area is blocked 1: drawing to display area is permitted
<b>u_char</b> isbg;	0: Does not clear drawing area when drawing environment is set. 1: Paints entire clip area with brightness values ( <i>r0</i> , <i>g0</i> , <i>b0</i> ) when drawing environment is set.
u_char r0, g0, b0; DR_ENV dr_env;	Background color. Valid only when <i>isbg</i> is 1. System reserved

#### };

#### Explanation

Sets basic drawing parameters, such as drawing offset and drawing clip area.

The GPU uses 8 bits for R, G, B internally; when writing to the frame buffer, each value is reduced to 5 bits. When dtd is ON, a 4x4 dither matrix is used as follows:

i = 8 bit brightness value + 1/2 \* D - 4

D = Dither matrix [X%4][Y%4]

_	0	8	2	10
	12	4	14	6
	3	11	1	9
	15	7	13	5

5 bit brightness value = 1 >> 3

The values which may be specified for the texture window are restricted to the following combinations:

Tab	le	7-2

tw.w, tw	.x					
tw.w	0 (=256)	8	16	32	64	128
tw.x	0	Multiple of 8	Multiple of 16	Multiple of 32	Multiple of 64	Multiple of 128
tw.h, tw.	.y					
tw.h	0 (=256)	8	16	32	64	128
tw.y	0	Multiple of 8	Multiple of 16	Multiple of 32	Multiple of 64	Multiple of 128

#### See also

DrawOTagEnv(), DumpDrawEnv(), GetDrawEnv(), PutDrawEnv(), SetDefDrawEnv(), SetDrawEnv()

## DR\_AREA

Drawing area change primitive.

Library	Header File	Introduced	Documentation Date
libgpu.lib	libgpu.h	3.0	12/14/98

#### Structure

struct	DR	_ARE/	} {
--------	----	-------	-----

u\_long \*tag;Pointer to the next primitive in primitive listu\_long code[2];New drawing area information specified by SetDrawArea()

};

#### Explanation

Modifies the drawing area of the current drawing environment while a primitive list is being drawn. Use SetDrawArea() to set the contents of this primitive.

#### See also

GetDrawArea(), SetDrawArea()

## DR\_ENV

Drawing environment modification primitive.

Library	Header File	Introduced	Documentation Date
libgpu.lib	libgpu.h	2.x	12/14/98

#### Structure

```
struct DR_ENV {
```

```
u_long *tag;Pointer to the next primitive in primitive listu_long code[15];New drawing environment information specified by SetDrawEnv()
```

#### };

#### Explanation

Changes the drawing environment (DRAWENV) while a primitive list is being drawn. Use SetDrawEnv() to specify the new DRAWENV parameters.

This primitive affects only the drawing environment, not the display environment (see DISPENV). The entire drawing environment may be changed using this primitive; see also the DR\_MODE primitive, which sets a subset of the drawing environment.

#### See also

SetDrawEnv(), PutDrawEnv()

## DR\_LOAD

Load Image primitive.

Library	Header File	Introduced	Documentation Date
libgpu.lib	libgpu.h	3.4	12/14/98

Structure	
typedef struct {	
u_long *tag;	Pointer to next primitive (reserved)
u_long code[3];	Primitive ID
<b>u_long</b> <i>p</i> [13];	Transfer data
} DR_LOAD;	

#### Explanation

Transfers data below array *p* to the frame buffer. As with LoadImage(), semitransparent/ transparent color control is not performed. Also, there is no dependence on the drawing environment.

Maximum data transfer amount is 12 words (24 pixels).

#### See also

LoadImage(), SetDrawLoad()

## DR\_MODE

Drawing mode modification primitive.

Library	Header File	Introduced	Documentation Date
libgpu.lib	libgpu.h	3.0	12/14/98

#### Structure

typedef struct {	
u_long *tag;	Pointer to the next primitive in primitive list
u_long code[2];	New drawing environment information as specified by
	SetDrawMode()

#### } DR\_MODE;

#### Explanation

Changes the texture page, texture window, dithering flag, and drawing flag parameters of the current drawing environment while a primitive list is being drawn. See the *tpage, tw, dtd,* and *dfe* members of the DRAWENV structure for more information. Use SetDrawMode() to specify the parameters to be used.

#### See also

SetDrawMode(), GetDrawMode()

## **DR\_MOVE**

Rectangle copy primitive.

Library	Header File	Introduced	Documentation Date
libgpu.lib	libgpu.h	3.2	12/14/98

#### Structure

# typedef struct { u\_long tag; Hook to the next primitive (reserved) u\_long code[5]; Primitive ID } DR\_MOVE;

#### Explanation

Copies a rectangle. Speed is the same as Movelmage().

Unlike the 16-bit SPRT primitive, semitransparent/transparent color control is not carried out. Also, transfer does not depend on the drawing environment.

#### See also

Movelmage(), Movelmage2(), SetDrawMove()

## **DR\_OFFSET**

Drawing offset modification primitive.

Library	Header File	Introduced	Documentation Date
libgpu.lib	libgpu.h	3.0	12/14/98

#### Structure

typedef struct {
 u\_long \*tag;
 u\_long code[2];
} DR\_OFFSET;

Pointer to the next primitive in primitive list New drawing offset information specified by SetDrawOffset()

#### Explanation

Changes the drawing offset parameters of the current drawing environment while a primitive list is being drawn. See the *ofs* member of the DRAWENV structure for more information. Use SetDrawOffset() to specify the parameters to be used.

#### See also

GetDrawOffset(), SetDrawOffset()

## DR\_STP

STP bit updated primitive.

Library	Header File	Introduced	Documentation Date
libgpu.lib	libgpu.h	4.1	12/14/98

#### Structure

# typedef struct DR\_STP { u\_long tag; Pointer to the next primitive in primitive list (reserved) u\_long code[2]; Primitive ID } DR\_STP;

#### Explanation

Updates the STP bit during drawing. Use SetDrawStp() to set the contents of this primitive.

#### See also

SetDrawStp()

## **DR\_TPAGE**

Texture page change primitive.

Library	Header File	Introduced	Documentation Date
libgpu.lib	libgpu.h	3.5	12/14/98

#### Structure

typedef struct {

u\_long \*tag; u\_long code[2]; } DR\_TPAGE; Pointer to the next primitive in primitive list New texture page information specified by SetDrawTPage()

#### Explanation

Changes the texture page parameter of the current drawing environment while a primitive list is being drawn. See the *tpage* member of the DRAWENV structure for more information. Use SetDrawTPage() to specify the parameters to be used.

#### See also

SetDrawTPage()

## **DR\_TWIN**

Texture window change primitives.

Library	Header File	Introduced	Documentation Date
libgpu.lib	libgpu.h	3.0	12/14/98

#### Structure

typedef struct {	
u_long *tag;	Pointer to the next primitive in primitive list
u_long code[2];	New texture window information specified by
	SetDrawTexWindow()

#### } DR\_TWIN;

#### Explanation

Changes the texture window of the current drawing environment while a primitive list is being drawn. See the *tw* member of the DRAWENV structure for more information. Use SetTexWindow() to specify the parameters to be used.

#### See also

GetTexWindow(), SetTexWindow()

## LINE\_F2, LINE\_F3, LINE\_F4

One flat-shaded non-connecting line/ Two flat-shaded connected lines/ Three flat-shaded connected lines.

Library	Header File	Introduced	Documentation Date
libgpu.lib	libgpu.h	2.x	12/14/98

Structure	
<pre>struct LINE_F2 {     u_long *tag;     u_char r0, g0, b0;     u_char code;     short x0, y0, x1, y1; };</pre>	Pointer to the next primitive (reserved) RGB color specifed by straight line Primitive ID Coordinate of vertices forming straight lines
<pre>struct LINE_F3 {     u_long *tag;     u_char r0, g0, b0;     u_char code;     short x0, y0, x1, y1, x2, y2;     u_long pad; };</pre>	Pointer to the next primitive (reserved) RGB color specifed by straight line Primitive ID Coordinate of vertices forming straight lines Reserved
<pre>struct LINE_F4 {     u_long *tag;     u_char r0, g0, b0;     u_char code;     short x0, y0, x1, y1, x2, y2, x3, y3;     u_long pad; };</pre>	Pointer to the next primitive (reserved) RGB color specifed by straight line Primitive ID Coordinate of vertices forming straight lines Reserved

#### Explanation

LINE\_F2 draws a non-connecting line linking (x0, y0) - (x1, y1) with the RGB color specifed by (r0, g0, b0).

LINE\_F3 draws 2 connecting lines linking (x0, y0) - (x1, y1) - (x2, y2) with the RGB color specifed by (r0, g0, b0).

LINE\_F4 draws 3 connecting lines linking (x0, y0) - (x1, y1) - (x2, y2) - (x3, y3), with the RGB color specifed by (r0, g0, b0).

#### See also

SetLineF2()

## LINE\_G2, LINE\_G3, LINE\_G4

One Gouraud-shaded non-connecting line/ Two Gouraud-shaded connected lines/ Three Gouraud-shaded connected lines

Library	Header File	Introduced	Documentation Date
libgpu.lib	libgpu.h	2.x	12/14/98

Structure		
<pre>struct LINE_G2 {     u_long *tag;     u_char r0, g0, b0;     u_char code;     short x0, y0;     u_char r1, g1, b1;     u_char p1;     short x1, y1; };</pre>	Pointer to the next primitive RGB color values Primitive ID (reserved) Vertex coordinates RGB color values Primitive ID (reserved) Vertex coordinates	
<pre>struct LINE_G3 {     u_long *tag;     u_char r0, g0, b0;     u_char code;     short x0, y0;     u_char r1, g1, b1;     u_char p1;     short x1, y1;     u_char r2, g2, b2;     u_char p2;     short x2, y2;     u_long pad; };</pre>	Pointer to the next primitive RGB color values Primitive ID (reserved) Vertex coordinates RGB color values Primitive ID (reserved) Vertex coordinates RGB color values Primitive ID (reserved) Vertex coordinates Reserved	
<pre>struct LINE_G4 {     u_long *tag;     u_char r0, g0, b0;     u_char code;     short x0, y0;     u_char r1, g1, b1;     u_char p1;     short x1, y1;     u_char r2, g2, b2;     u_char p2;     short x2, y2;     u_char r3, g3, b3;     u_char p3;     short x3, y3;     u_long pad; };</pre>	Pointer to the next primitive RGB color values Primitive ID (reserved) Vertex coordinates RGB color values Primitive ID (reserved) Vertex coordinates Reserved	

#### Explanation

LINE\_G2 draws a non-connecting line linking (x0, y0) - (x1, y1) in such a way that its vertices have the RGB color specified by (r0, g0, b0) - (r1, g1, b1), and perform Gouraud shading at the same time.

LINE\_G3 draws connecting lines linking (x0, y0) - (x1, y1) - (x2, y2) in such a way that their vertices have the RGB color specified by (r0, g0, b0) - (r1, g1, b1) - (r2, g2, b2), and perform Gouraud shading at the same time.

LINE\_G4 draws connecting lines linking (x0, y0) - (x1, y1) - (x2, y2) - (x3, y3) in such a way that their vertices have the RGB color specified by (r0, g0, b0) - (r1, g1, b1) - (r2, g2, b2) - (r3, g3, b3) and perform Gouraud shading at the same time.

#### See also

SetLineF2()

## POLY\_F3, POLY\_F4

Flat-shaded, non-textured mapped triangel/ Flat-shaded, not-textured mapped quad.

Library	Header File	Introduced	Documentation Date
libgpu.lib	libgpu.h	2.x	12/14/98

#### Structure

struct POLY _F3 {	
u_long *tag;	Pointer to the next primitive
<b>u_char</b> r0, g0, b0;	RGB color values
u_char <i>code;</i>	Primitive ID (reserved)
short x0, y0;	Vertex coordinates
short <i>x1, y1;</i>	Vertex coordinates
short x2, y2;	Vertex coordinates
};	

struct POLY\_F4 {

u_long *tag;	Pointer to the next primitive
<b>u_char</b> r0, g0, b0;	RGB color values
u_char <i>code;</i>	Primitive ID (reserved)
<b>short</b> <i>x0, y0;</i>	Vertex coordinates
short <i>x1, y1;</i>	Vertex coordinates
short <i>x2, y2;</i>	Vertex coordinates
short <i>x3, y3;</i>	Vertex coordinates

#### };

#### Explanation

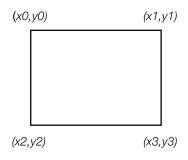
POLY\_F3 paints the area demarcated by (x0, y0) - (x1, y1) - (x2, y2) using RGB color specified by (ro, g0, b0).

POLY\_F4 paints the area demarcated by (x0, y0) - (x1, y1) - (x3, y3) - (x2, y2) using RGB color specified by (ro, g0, b0).

The address where a picture is actually drawn is equivalent to the value of *x0-x3* to which the offset value specified by the drawing environment is added. What is drawn is clipped according to the clip area (quadrilateral area) specified by the drawing environment.

If the polygon has a width greater than 1024 and a height greater than 512, all of it is clipped. In the case of a quadrilateral primitive, the corners are specified in the order shown below.

#### Figure 7–1



See also

SetPolyF3()

## POLY\_FT3, POLY\_FT4

Flat-shaded, texture-mapped triangle/ Flat-shaded, texture-mapped quad.

Library	Header File	Introduced	Documentation Date
libgpu.lib	libgpu.h	2.x	12/14/98

Structure	
struct POLY_FT3 {	
u_long *tag;	Pointer to the next primitive
<b>u_char</b> r0, g0, b0;	RGB color values
u_char <i>code;</i>	Primitive ID (reserved)
<b>short</b> <i>x0, y0;</i>	Vertex coordinates
<b>u_char</b> <i>u0, v0;</i>	Texture coordinates
u_short clut;	CLUT ID (color-look-up table for 4-bit/8-bit mode only)
<b>short</b> <i>x</i> 1, <i>y</i> 1;	Vertex coordinates
<b>u_char</b> <i>u1, v1;</i>	Texture coordinates
u_short tpage;	Texture page ID
<b>short</b> <i>x2, y2;</i>	Vertex coordinates
u_char	Texture coordinates
u_short pad1;	Reserved by the system
};	
struct POLY_FT4 {	
u_long *tag;	Pointer to the next primitive
<b>u_char</b> <i>r</i> 0, <i>g</i> 0, <i>b</i> 0;	RGB color values
u_char <i>code;</i>	Primitive ID (reserved)
short x0, y0;	Vertex coordinates
u_char u0, v0;	Texture coordinates
u_short clut;	CLUT ID (color-look-up table for 4-bit/8-bit mode only)
<b>short</b> <i>x</i> 1, <i>y</i> 1;	Vertex coordinates
<b>u_char</b> <i>u</i> 1, <i>v</i> 1;	Texture coordinates
u_short tpage;	Texture page ID Vertex coordinates
<b>short</b> <i>x</i> 2, <i>y</i> 2;	
u_char <i>u2, v2;</i>	Texture coordinates
u_short pad1;	Reserved by the system
short $x3$ , $y3$ ;	Vertex coordinates
<b>u_char</b> <i>u</i> 3, <i>v</i> 3;	Texture coordinates
u_short <i>pad2;</i>	Reserved by the system

#### };

#### Explanation

POLY\_FT3 draws an area demarcated by (x0, y0) - (x1, y1) - (x2, y2) while mapping the area demarcated by (u0, v0) - (u1, v1) - (u2, v2) in the texture pattern on the texture page *tpage*.

POLY\_FT4 draws an area demarcated by (x0, y0) - (x1, y1) - (x3, y3) - (x2, y2) while mapping the area demarcated by (u0, v0) - (u1, v1) - (u3, v3) - (u2, v2) in the texture pattern on the texture page *tpage*.

The actual brightness value for drawn graphics are obtained by multiplying the RGB color values from the texture pattern by the RGB color values given *by r0, g0, b0*.

The texture coordinates are the coordinates (0 to 255) inside the texture page corresponding to the vertices of the triangle to be drawn. if the texture mode is 4-bit or 8-bit, the texture coordinates and the actual frame buffer address are not 1-to-1.

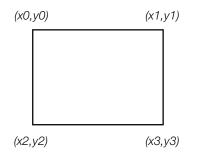
Texture page ID is given to *tpage*. Using GetTPage(), the texture page ID is obtained from the address (x, y) of the buffer frame where the texture page is located.

A texture using CLUT gives CLUT ID to be set in *clut*. Using GetClut(), CLUT ID is obtained from the address (x, y) of the frame buffer where CLUT is located.

The size of the texture page which can be used by one drawing command is 256 x 256. One primitive can only use one texture page.

In the case of a quadrilateral primitive, the corners are specified in the order shown below. The same applies to designation of (u, v) for a texture map rectangle, and (r, g, b) for a Gouraud shaded rectangle.

### Figure 7–2



See also

GetTPage(), GetClut(), SetPolyF3()

# POLY\_G3, POLY\_G4

Gouraud-shaded, non-textured mapped triangle/ Gouraud-shaded, non-textured mapped quad.

Library	Header File	Introduced	Documentation Date
libgpu.lib	libgpu.h	2.x	12/14/98

Structure		
struct POLY_G3 { u_long *tag; u_char r0, g0, b0; u_char code; short x0, y0; u_char r1, g1, b1; u_char pad1; short x1, y1; u_char r2, g2, b2; u_char pad2; short x2, y2;	Pointer to the next primitive RGB color values Primitive ID (reserved) Vertex coordinates RGB color values Reserved by the system Vertex coordinates RGB color values Reserved by the system Vertex coordinates	
};		
struct POLY_G4 {	Pointer to the next primitive RGB color values Primitive ID (reserved) Vertex coordinates RGB color values Reserved by the system Vertex coordinates	

### };

### Explanation

When drawing while performing Gouraud shading, POLY\_G3 paints the area demarcated by (x0, y0) - (x1, y1) - (x2, y2) so that vertex RGB color value may be set to (r0, g0, b0) - (r1, g1, b1) - (r2, g2, b2).

When drawing while performing Gouraud shading, POLY\_G4 paints the area demarcated by (x0, y0) - (x1, y1) - (x3, y3) - (x2, y2) so that vertex RGB color value may be set to (r0, g0, b0) - (r1, g1, b1) - (r3, g3, b3) - (r2, g2, b2).

The brightness of triangle-internal pixels is calculated by performing linear interpolation of the RGB color values of the three vertices. (Gouraud shading).

### See also

SetPolyF3()

## POLY\_GT3, POLY\_GT4

Gouraud-shaded, texture-mapped triangle/ Gouraud-shaded, texture-mapped quad.

Library	Header File	Introduced	Documentation Date
libgpu.lib	libgpu.h	2.x	12/14/98

Structure	
struct POLY_GT3	}{
u_long *tag;	Pointer to the next primitive
<b>u_char</b> r0, g0,	<i>b0;</i> RGB color values
u_char code;	Primitive ID (reserved)
short x0, y0;	Vertex coordinates
u_char u0, v0	; Texture coordinates
u_short clut;	CLUT ID (color-look-up table for 4-bit/8-bit mode only)
<b>u_char</b> <i>r</i> 1, <i>g</i> 1	
u_char p1;	Primitive ID (reserved)
<b>short</b> <i>x</i> 1, <i>y</i> 1;	Vertex coordinates
<b>u_char</b> <i>u</i> 1, <i>v</i> 1	; Texture coordinates
u_short tpage	
$u_char r^2, g^2$	
u_char p2;	Primitive ID (reserved)
<b>short</b> <i>x</i> 2, <i>y</i> 2;	Vertex coordinates
<b>u_char</b> <i>u</i> 2, <i>v</i> 2	; Texture coordinates
u_short pad2	
};	
struct POLY_GT4	-{
u_long *tag;	Pointer to the next primitive
<b>u_char</b> r0, g0	<i>b0;</i> RGB color values
u_char code;	Primitive ID (reserved)
<b>short</b> <i>x0, y0;</i>	Vertex coordinates
<b>u_char</b>	; Texture coordinates
u_short clut;	CLUT ID (color-look-up table for 4-bit/8-bit mode only)
<b>u_char</b> <i>r</i> 1, <i>g</i> 1	<i>b1;</i> RGB color values
u_char <i>p1;</i>	Primitive ID (reserved)
<b>short</b> <i>x1, y1;</i>	Vertex coordinates
<b>u_char</b> <i>u1, v1</i>	; Texture coordinates
u_short tpage	; Texture page ID
<b>u_char</b> <i>r</i> 2, <i>g</i> 2,	<i>b2;</i> RGB color values
u_char <i>p2;</i>	Primitive ID (reserved)
<b>short</b> <i>x2, y2;</i>	Vertex coordinates
<b>u_char</b> <i>u2, v2</i>	; Texture coordinates
u_short pad2	; Reserved by the system
<b>u_char</b> <i>r</i> 3, g3	
u_char <i>p3;</i>	Primitive ID (reserved)
<b>short</b> x3, y3;	Vertex coordinates
<b>u_char</b> <i>u</i> 3, <i>v</i> 3	
u_short pad3	Reserved by the system
};	

### };

### Explanation

POLY\_GT3 draws a triangle performing texture mapping and Gouraud shading simultaneously.

POLY\_GT4 draws a quadrilateral performing texture mapping and Gouraud shading simultaneously.

### 7-24 Basic Graphics Library Structures

The actual RGB color values for the picture are equal to the RGB color values obtained from the texture pattern multiplied by the RGB color values calculated by Gouraud shading.

### See also

SetPolyF3()

# RECT

Frame buffer rectangular area.

Library	Header File	Introduced	Documentation Date
libgpu.lib	libgpu.h	2.x	12/14/98

### Structure

struct RECT {	
short x, y;	

short w, h;

Top left coordinates of the rectangular area Width and height of the rectangular area

### };

### Explanation

Used by several library functions to specify a rectangular area of the frame buffer. Neither negative values, nor values exceeding the size of the frame buffer (1024x512), may be specified.

### See also

ClearImage(), LoadImage(), MoveImage(), StoreImage(), dumpRECT(), setRECT()

# RECT32

Rectangular area (32 bit)

Library	Header File	Introduced	Documentation Date
libgpu.lib	libgpu.h	4.3	12/14/98

### Structure

typedef struct {	
int x, y;	Top left coordinates of the rectangular area
<b>int</b> <i>w, h;</i>	Width and height of the rectangular area
} RECT32;	

### Explanation

Used by several library functions to specify a rectangular area of the frame buffer. Neither negative values, nor values exceeding the size of the frame buffer (1024x512) may be specified.

#### See also

# SPRT

Sprite of any desired size.

Library	Header File	Introduced	Documentation Date
libgpu.lib	libgpu.h	2.x	12/14/98

### Structure

struct SPRT {	
u_long *tag;	Pointer to next primitive (reserved)
<b>u_char</b> r0, g0, b0;	RGB color values for sprite
u_char <i>code;</i>	Primitive code (reserved)
<b>short</b> <i>x0, y0;</i>	Position of sprite (top left coordinate)
<b>u_char</b> <i>u0, v0;</i>	Position of sprite texture within the texture page (top left coordinate). <i>u0</i>
	should be an even number.
u_short clut;	CLUT ID used (for 4-bit/8-bit mode only)
short w, h;	Width and height of sprite. <i>w</i> is an even number
};	

### Explanation

Draws a texture-mapped rectangular area. Drawing speed for a SPRT primitive is faster than for a POLY\_FT4.

Only even numbers can be specified for u0 and w.

Because the SPRT primitive has no *tpage* parameter, the texture page of the current drawing environment is used. You can change the texture page by inserting a DR\_TPAGE or DR\_MODE primitive into the primitive list before your SPRT primitive.

### See also

SetSprt()

# SPRT\_8, SPRT\_16

8 x 8 fixed size, texture-mapped sprite / 16 x 16 fixed size, texture-mapped sprite.

libgpu.lib libgpu.h 2.x 12/14/98	Library	Header File	Introduced	Documentation Date
	libgpu.lib	libgpu.h	2.x	12/14/98

Structure struct SPRT_16 {	
- •	
— •	
<b>u_long</b> * <i>tag;</i> Pointer to next primitive (reserved)	
u_char r0, g0, b0; RGB color values for sprite	
u_char code; Primitive code (reserved)	
<b>short</b> <i>x0, y0;</i> Position of sprite (top left coordinate)	
<b>u_char</b> <i>u0, v0;</i> Position of sprite texture within the texture page (top left coordinate). u0	
should be an even number.	
u_short clut; CLUT ID used (for 4-bit/8-bit mode only)	
};	
];	
struct SPRT_8 {	
u_long *tag; Pointer to next primitive (reserved)	
<b>u_char</b> <i>r0, g0, b0;</i> RGB color values for sprite	
u_char code; Primitive code (reserved)	
<b>short</b> <i>x0</i> , <i>y0</i> ; Position of sprite (top left coordinate)	
u_char u0, v0; Position of sprite texture within the texture page (top left coordinate). u0	
should be an even number.	
<b>u_short</b> <i>clut;</i> CLUT ID used (for 4-bit/8-bit mode only)	
};	

### Explanation

Draws a sprite with a fixed size of 8 x 8 or 16 x 16. The same result can be obtained if 8 and 16 are designated as the w and h members of the SPRT structure.

### See also

SetSprt()

# TILE

Tile of any desired size.

Library	Header File	Introduced	Documentation Date
libgpu.lib	libgpu.h	2.x	12/14/98

### Structure

struct TILE {	
u_long *tag;	Pointer to next primitive (reserved)
<b>u_char</b> r0, g0, b0;	RGB color values for sprite
u_char code;	Primitive code (reserved)
<b>short</b> <i>x0, y0;</i>	Position of sprite (top left coordinate)
short w, h;	Width and height of sprite. <i>w</i> is an even number
۱.	•

### };

### Explanation

Draws a rectangular area with the specified RGB color value (*r0, g0, b0*). No texture mapping or shading is done. It is faster than the POLY\_F4 primitive.

### See also

SetTile()

# TILE\_1, TILE\_8, TILE\_16

1 x 1 fixed-size tile sprite / 8 x 8 fixed-size tile sprite / 16 x 16 fixed-size tile sprite.

Library	Header File	Introduced	Documentation Date
libgpu.lib	libgpu.h	2.x	12/14/98
Structure			
struct TILE_16 {	Pointer to next pri RGB color values Primitive code (res Position of sprite (	for sprite	
struct TILE_8 { u_long *tag; u_char r0, g0, b0; u_char code; short x0, y0; ;	Pointer to next pri RGB color values Primitive code (res Position of sprite (	for sprite	
struct TILE_1 { u_long *tag; u_char r0, g0, b0; u_char code; short x0, y0; ;	Pointer to next pri RGB color values Primitive code (res Position of sprite (	for sprite	

### Explanation

Fixed-size versions of the TILE primitive. The rectangular area is drawn with the specified RGB color value (*r0, g0, b0*). No texture mapping or shading is done. These are faster than the POLY\_F4 primitive.

### See also

SetTile()

### TIM\_IMAGE

TIM format image data header.

Library	Header File	Introduced	Documentation Date
libgpu.lib	libgpu.h	2.x	12/14/98

### Structure

typedef struct {

u_long mode;		
RECT *crect;		
u_long *caddr;		
RECT *prect;		
u_long *paddr;		
} TIM_IMAGE;		

Pixel mode Pointer to destination rectangle in VRAM for CLUT data Pointer to address of CLUT data in main memory Pointer to destination rectangle in VRAM for texture image data Pointer to address of texture image data in main memory

### f IIIVI\_IIVIAGE,

### Explanation

TIM data header information is acquired by ReadTIM().

crect and caddr are assigned a value of zero for TIM having no CLUT.

### See also

ReadTIM()

### TMD\_PRIM

TMD format model data header.

Library	Header File	Introduced	Documentation Date
libgpu.lib	libgpu.h	2.x	12/14/98

Structure	
typedef struct {	
u_long <i>id;</i>	TMD primitive ID
<b>u_char</b> r0, g0, b0, p0;	RGB color values of vertex 1 (+ 1-byte pad)
<b>u_char</b> <i>r1, g1, b1, p1;</i>	RGB color values of vertex 2 (+ 1-byte pad)
<b>u_char</b> <i>r</i> 2, <i>g</i> 2, <i>b</i> 2, <i>p</i> 2;	RGB color values of vertex 3 (+ 1-byte pad)
<b>u_char</b> r3, g3, b3, p3;	RGB color values of vertex 4 (+ 1-byte pad)
u_short tpage;	Texture page ID
u_short <i>clut;</i>	CLUT ID
<b>u_char</b> <i>u0, v0, u1, v1;</i>	Texture vertex coordinates
<b>u_char</b> <i>u2, v2, u3, v3;</i>	Texture vertex coordinates
<b>SVECTOR</b> <i>x0, x1, x2, x3;</i>	Three-dimensional coordinates
<b>SVECTOR</b> <i>n</i> 0, <i>n</i> 1, <i>n</i> 2, <i>n</i> 3;	Normal coordinates
SVECTOR *v_ofs;	Pointer to start coordinates of a vertex array
SVECTOR *n_ofs;	Pointer to start coordinates of a normal array
u_short vert0, vert1;	Offset to vertex array
u_short vert2, vert3;	Offset to vertex array
u_short norm0, norm1;	Offset to normal array
u_short norm2, norm3;	Offset to normal array
} TMD_PRIM;	

### Explanation

Information on primitives constituting a TMD object. The information is acquired using ReadTMD(). x0, x1, x3, n0, n1,n3 are used for an independent vertex model.  $v_ofs$ ,  $n_ofs$  and vert0,..vert3, norm0...norm3 are used for a common vertex model.

Some members have no meaning depending on the TMD primitive type.

#### See also

ReadTMD()

# AddPrim, addPrim

Register a primitive to the OT.

Library	Header File	Introduced	Documentation Date
libgpu.lib	libgpu.h	2.x	12/14/98

### Syntax

void AddPrim (	
<b>void</b> *ot	OT entry
void *p)	Start address of primitive to be registered

addPrim(ot, p) Macro version of AddPrim()

### Explanation

Registers a primitive beginning with the address \**p* to the OT entry \**ot* in OT table. *ot* is an ordering table or pointer to another primitive.

A primitive may be added to a primitive list only once in the same frame. Attempting to add it multiple times in the same frame results in a corrupted list.

### See also

AddPrims(), CatPrim()

# AddPrims, addPrims

Collectively register primitives to the OT.

Library	Header File	Introduced	Documentation Date
libgpu.lib	libgpu.h	2.x	12/14/98

### Syntax

e list
list

### Explanation

Registers primitives beginning with p0 and ending with p1 to the \*ot entry in the OT.

The primitive list is a list of primitives connected by AddPrim() or created by the local ordering table.

#### See also

AddPrim()

### **BreakDraw**

Interrupt drawing.

Library	Header File	Introduced	Documentation Date
libgpu.lib	libgpu.h	3.4	12/14/98

### **Syntax**

u\_long \*BreakDraw(void)

### Explanation

Interrupts drawing after the current polygon is drawn. The return value is the next drawing entry; to resume drawing, pass this value to DrawOTag().

### **Return value**

Next polygon drawing entry.

However, during a DMA transfer outside the OT (such as LoadImage(), etc.) 0xffffffff is returned.

### See also

ContinueDraw(), DrawOTag(), IsIdleGPU()

# CatPrim, catPrim

Concatenate primitives.

Library	Header File	Introduced	Documentation Date
libgpu.lib	libgpu.h	2.x	12/14/98

Syntax		
void CatPrim( void *p0, void *p1)	Starting addresses of primitives to be concatenated	
catPrim(p0, p1)	Macro version of CatPrim()	
Explanation		
Links the primitive <i>p1</i> to the	ne primitive <i>p0</i> .	
AddPrim() adds a primitive to a primitive list. CatPrim() simply concatenates two primitives.		
Return value		
Start address of p0.		

See also

AddPrim()

# **CheckPrim**

Check validity of a primitive.

Library	Header File	Introduced	Documentation Date
libgpu.lib	libgpu.h	2.x	12/14/98

### Syntax

long CheckPrim(	
<b>char</b> *s,	Pointer to optimal character string
u_long *p)	Pointer to primitive

### Explanation

Checks the validity of the primitive. If the primitive is found to be invalid, a message is printed with the contents of *s* followed by the type code and length of the primitive. The primitive is not modified in any case.

### **Return value**

0 for a valid primitive; -1 for an invalid primitive.

### See also

# ClearImage

Clear Frame Buffer at high speed.

Library	Header File	Introduced	Documentation Date
libgpu.lib	libgpu.h	2.x	12/14/98

#### Syntax

#### int ClearImage(

RECT *rect,	Pointer to rectangular area to be cleared
u_char r, u_char g, u_char b)	Pixel values to be used for clearing

### Explanation

Sets the rectangular area *rect* in the Frame Buffer to RGB color values (*r*, *g*, *b*).

Because this is a non-blocking function, the end of the operation must be detected using DrawSync(). The drawing area is not affected by the drawing environment (clip/offset).

When in interlace mode, use ClearImage2() instead.

#### **Return value**

Position of this command in the libgpu command queue.

#### See also

ClearImage2(), DrawSync()

### ClearImage2

Clear Frame Buffer at high speed (interlace mode).

Library	Header File	Introduced	Documentation Date
libgpu.lib	libgpu.h	2.x	12/14/98

#### Syntax

int ClearImage2(

RECT *rect,	Pointer to rectangular area to be cleared
u_char <i>r</i> , u_char <i>g</i> , u_char <i>b</i> )	Pixel values to be used for clearing

#### Explanation

Sets the rectangular area *rect* in the Frame Buffer to RGB color values (*r*, *g*, *b*).

Although ClearImage() only clears one field when in interlace mode, ClearImage2() clears both fields.

Because this is a non-blocking function, the end of the operation must be detected using DrawSync(). The drawing area is not affected by the drawing environment (clip/offset).

#### **Return value**

Position of this command in the libgpu command queue.

#### See also

ClearImage(), DrawSync()

# ClearOTag

Initialize an array to a linked list for use as an ordering table.

Library	Header File	Introduced	Documentation Date
libgpu.lib	libgpu.h	2.x	12/14/98

### **Syntax**

u_long *ClearOTag(	
u_long *ot,	OT starting pointer
int n)	Number of entries in OT

### Explanation

Walks the array specified by *ot* and sets each element to be a pointer to the following element, except the last, which is set to a pointer to a special terminator value which the PlayStation uses to recognize the end of a primitive list. *n* specifies the number entries in the array.

To execute the OT initialized by ClearOTag(), call DrawOTag(ot).

#### See also

DrawOTag(), ClearOTagR()

# ClearOTagR

Initialize an array to a linked list for use as an ordering table.

Library	Header File	Introduced	Documentation Date
libgpu.lib	libgpu.h	2.x	12/14/98

#### **Syntax**

void ClearOTagR(	
u_long *ot,	Head pointer of OT
long n <b>)</b>	Number of entries in OT

### Explanation

Walks the array specified by *ot* and sets each element to be a pointer to the previous element, except the first, which is set to a pointer to a special terminator value which the PlayStation uses to recognize the end of a primitive list. *n* specifies how many entries are present in the array.

To execute the OT initialized by ClearOTagR(), execute DrawOTag(ot+n-1).

#### See also

DrawOTag(), ClearOTag()

# ContinueDraw

Continue to draw the OT interrupted by BreakDraw()

Library	Header File	Introduced	Documentation Date
libgpu.lib	libgpu.h	2.x	12/14/98

#### Syntax

void ContinueDraw(	
<b>u_long</b> *inst_ot,	Address of interrupting OT
u_long *cont_ot)	Address of drawn OT immediately after drawing inst_ot

### Explanation

Immediately executes the OT supplied by *inst\_ot* without entering it in the libgpu queue. When the drawing of *inst\_ot* is completed, it then draws *cont\_ot*. Since the GPU must be in an immediately executable state, ContinueDraw() must be used in combination with routines such as BreakDraw().

This function is used when you wish to draw a specific OT with certain timing and high priority. In such cases, this can be achieved by using BreakDraw() to interrupt the OT being drawn and by executing the return value as *cont\_ot*.

### See also

BreakDraw()

# DrawOTag

Execute a list of GPU primitives.

Library	Header File	Introduced	Documentation Date
libgpu.lib	libgpu.h	3.0	12/14/98

### **Syntax**

void DrawOTag(
u\_long \*ot)

Pointer to a linked list of GPU primitives

### Explanation

Executes the GPU primitives in the linked list ot.

DrawOTag() is non-blocking. To detect when execution of the primitive list is complete, use DrawSync() or install a callback routine with DrawSyncCallback().

### See also

DrawSync(), DrawSyncCallback()

# DrawOTag2

Execute a list of GPU primitives (immediate execution).

Library	Header File	Introduced	Documentation Date
libgpu.lib	libgpu.h	4.1	12/14/98

#### Syntax

# int DrawOTag2( u\_long \*p)

Pointer to a linked list of GPU primitives

### Explanation

Executes the GPU primitives in the linked list *p*.

When drawing has been suspended using BreakDraw() and you want to execute a linked list of GPU primitives using DrawOTag(), immediate execution is not possible because of the need for queueing. If immediate execution is desired, you must use DrawOTag2().

When drawing is suspended with BreakDraw() after DrawOTag2() is called, before restarting the drawing with ContinueDraw(), it is necessary to confirm the completion of data transfer using IsIdleGPU(). This is because DrawOTag2() is a non-blocking function.

### **Return value**

0: Normal completion; -1: Abnormal completion.

#### See also

BreakDraw(), ContinueDraw(), IsIdleGPU(), DrawOTag()

# DrawOTagEnv

Set the drawing environment and draw the primitives registered in the OT.

Library	Header File	Introduced	Documentation Date
libgpu.lib	libgpu.h	3.0	12/14/98

### Syntax

void DrawOTagEnv	
u_long *p,	OT start pointer
DRAWENV *env)	Drawing environment

### Explanation

Sets drawing environment parameters and executes the primitives registered in the OT.

The drawing environment specified by DrawOTagEnv() is effective until PutDrawEnv(), DrawOTagEnv() or the DR\_ENV primitive are executed.

### See also

PutDrawEnv(), DrawOTagEnv()

# DrawOTaglO

Draw the primitives registered in the OT

Library	Header File	Introduced	Documentation Date
libgpu.lib	libgpu.h	3.0	12/14/98

### Syntax

void DrawOTaglO( u\_long \*p)

Pointer to top of OT

### Explanation

Collectively executes the primitives registered in the OT. It is the same as DrawOTag(), except that it uses CPU I/O instead of DMA, which results in a significant speed decrease.

#### See also

DrawOTag()

# **DrawPrim**

Draw a primitive.

Library	Header File	Introduced	Documentation Date
libgpu.lib	libgpu.h	2.x	12/14/98

### Syntax

void DrawPrim(
void \*p)

Pointer to primitive

### Explanation

Executes a primitive which has completed initialization. Slower than DrawOTag().

### See also

DrawOTag()

## DrawSync

Wait for all drawing to terminate.

Library	Header File	Introduced	Documentation Date
libgpu.lib	libgpu.h	2.x	12/14/98

### Syntax

long DrawSync( long mode)

- 0 Wait for termination of all non-blocking functions registered in the queue
- 1 Return the number of positions in the current queue

### Explanation

Waits for drawing to terminate.

If DrawSync(0) is used, and execution of the primitive list takes an exceptionally long time (approximately longer than 8 Vsync) to complete, a timeout is generated and the GPU is reset. Reasons why this might occur include an exceptionally long primitive list, or one that renders exceptionally large numbers of pixels. Another possibility is that the primitive list has been corrupted in some way. To avoid this, the application can use a loop such as:

```
while(DrawSync(1));
```

### **Return value**

Number of positions in the execution queue.

### See also

DrawSyncCallback()

# DrawSyncCallback

Define a callback function to be called when the GPU is finished executing a primitive list.

Library	Header File	Introduced	Documentation Date
libgpu.lib	libgpu.h	2.x	12/14/98

### **Syntax**

# void DrawSyncCallback( void (\*func)()) Pointer to callback function

### Explanation

Defines a routine to be used as a callback when drawing is completed. When all requests in the queue have terminated, the function *func* is called. If *func* is set to 0, then any previous callback routine is disabled.

Inside the callback, subsequent drawing termination interrupts are masked. Therefore, the callback routine should return as soon as possible. Although the specified function is called during an interrupt, it is not an interrupt handler; it should be written as a normal subroutine that is called by the main interrupt handler.

### See also

DrawSync()

# DumpClut, dumpClut

Print contents of *clut* member of primitive.

Library	Header File	Introduced	Documentation Date
libgpu.lib	libgpu.h	2.x	12/14/98
Syntax			
void DumpClut( u_short clut)	CLUT ID		
dumpClut(clut)	Macro version of DumpClut().		
Explanation			
Prints the CLUT contents			
See also			
GetClut(), LoadClut()			

# DumpDispEnv

Print contents of display environment Structure.

Library	Header File	Introduced	Documentation Date
libgpu.lib	libgpu.h	2.x	12/14/98

### **Syntax**

void DumpDispEnv(
DISPENV \*env)

Pointer to display environment

### Explanation

Prints the contents of the display environment structure.

### See also

# DumpDrawEnv

Print contents of drawing environment structure.

Library	Header File	Introduced	Documentation Date
libgpu.lib	libgpu.h	2.x	12/14/98

### **Syntax**

# void DumpDrawEnv( DRAWENV \*env)

Pointer to drawing environment

### Explanation

Prints the contents of the drawing environment structure.

#### See also

SetDrawEnv()

# DumpOTag

Print primitives registered in the OT.

Library	Header File	Introduced	Documentation Date
libgpu.lib	libgpu.h	2.x	12/14/98

### Syntax

void DumpOTag(
u\_long \*ot)

OT starting pointer

### Explanation

Prints the code fields of the primitives registered in the OT.

### See also

DrawOTag()

# DumpTPage, dumpTPage

Print contents of *tpage* member of primitive.

Library	Header File	Introduced	Documentation Date
libgpu.lib	libgpu.h	2.x	12/14/98

Syntax		
void DumpTPage( u_short <i>tpage</i> )	Texture page ID	
dumpTPage(tpage)	Macro version of DumpTPage().	
Explanation		
Prints the contents of the texture page ID.		
See also		

setTPage()

# FntFlush

Draw contents of print stream.

Library	Header File	Introduced	Documentation Date
libgpu.lib	libgpu.h	2.x	12/14/98

### **Syntax**

u_long *FntFlush(	
long id)	Print stream ID

### Explanation

Draws the contents of the print stream into the frame buffer. It initializes and then draws a sprite primitive list corresponding to the characters specified in the print stream.

When id is -1, the print stream ID which was set in SetDumpFnt() is used (0 if print stream ID was not set).

After the drawing has been done, the print stream contents are also flushed.

### **Return value**

The starting pointer of the primitive list used to perform the drawing.

### See also

SetDumpFnt()

# FntLoad

Transmit font pattern.

Library	Header File	Introduced	Documentation Date
libgpu.lib	libgpu.h	2.x	12/14/98

Syntax	
void FntLoad(	
long tx, long ty)	Font pattern frame buffer address

### Explanation

Transmits the built-in text font used for debugging text output to the frame buffer. It loads the basic font pattern (4-bit, 256x128) and initializes all the print streams.

FntLoad() must always be executed before FntOpen() and FntFlush(). The font area must not clash with the frame buffer area used by the application. Font data is located at the upper left of the texture page for FntFlush(). Font data is treated as a RECT (0,0,32,32) area consisting of 128 characters, each 128 x 32. As this is similar to the texture page area, *tx* is restricted to a multiple of 64 and *ty* is restricted to a multiple of 256.

Loads the Clut to location (tx, ty+128).

### See also

FntOpen(), FntFlush(), SetDumpFnt()

# **FntOpen**

Open a print stream.

Library	Header File	Introduced	Documentation Date
libgpu.lib	libgpu.h	2.x	12/14/98

#### Syntax

long FntOpen(	
long x, long y,	Display start location
long w, long h,	Display area
long isbg,	Automatic clearing of background
	0: Clear background to (0, 0, 0) when display is performed
	1: Do not clear background to (0, 0, 0) when display is performed
long n)	Maximum number of characters

#### Explanation

Opens the stream for on-screen printing. After this, character strings up to *n* characters long can be drawn in the (x, y)- (x+w, y+h) rectangular area of the frame buffer, using FntPrint(). If *isbg* is 1, the background is cleared when a character string is drawn.

Up to 8 streams can be opened at once. However, once a stream is opened, it cannot be closed until the next time FntLoad() is called.

*n* specifies the maximum number of characters. Up to 1024 characters can be specified together in 8 streams.

### **Return value**

The stream ID.

#### See also

FntLoad(), FntPrint()

# **FntPrint**

Print a string.

Library	Header File	Introduced	Documentation Date
libgpu.lib	libgpu.h	2.x	12/14/98

Syntax	
long FntPrint(	
long id,	Print stream ID
char *format)	Pointer to print format

#### Explanation

Sends the string *format* to the specified print stream using the same interface as the fprintf() standard C library function.

The character string is not actually displayed until FntFlush() has been executed.

#### **Return value**

The number of characters in the stream.

#### See also

FntOpen(), FntFlush()

# GetClut, getClut

Calculate value of the CLUT member in a primitive.

Library	Header File	Introduced	Documentation Date
libgpu.lib	libgpu.h	2.x	12/14/98

#### Syntax

#### u\_short GetClut( int x, int y)

Frame buffer address of CLUT

getClut(x, y) Macro version of getClut().

### Explanation

Calculates and returns the texture CLUT ID.

The CLUT address is limited to multiples of 16 in the x direction.

#### **Return value**

CLUT ID.

# See also

setClut()

# GetDispEnv

Get current display environment.

Library	Header File	Introduced	Documentation Date
libgpu.lib	libgpu.h	2.x	12/14/98

#### Syntax

#### DISPENV \*GetDispEnv( DISPENV \*env)

Pointer to display environment start address

### Explanation

Stores the current display environment in the address specified by env.

#### **Return value**

A pointer to the display environment obtained by the function.

#### See also

PutDispEnv(), SetDefDispEnv()

### GetDrawArea

Get data for the current draw area.

Library	Header File	Introduced	Documentation Date
libgpu.lib	libgpu.h	4.3	12/14/98

#### Syntax

void GetDrawArea( DR\_AREA \*p)

starting address for DR\_AREA primitive

### Explanation

Reads GPU's current draw area settings into *p*.

p must be initialized beforehand using SetDrawArea().

#### See also

SetDrawArea()

### GetDrawEnv

Get the current drawing environment.

Library	Header File	Introduced	Documentation Date
libgpu.lib	libgpu.h	2.x	12/14/98

#### Syntax

#### DRAWENV \*GetDrawEnv( DRAWENV \*env)

Pointer to drawing environment start address

### Explanation

Stores the current drawing environment in the address specified by env.

#### **Return value**

A pointer to the drawing environment obtained.

#### See also

PutDrawEnv(), SetDrawEnv()

## GetDrawMode

Get current draw mode data

Library	Header File	Introduced	Documentation Date
libgpu.lib	libgpu.h	4.3	12/14/98

#### Syntax

#### void GetDrawMode( DR\_MODE \*p)

Starting address for DR\_MODE primitives

### Explanation

Reads GPU's current draw mode settings into *p*.

p must be initialized beforehand with SetDrawMode().

#### See also

SetDrawMode()

# GetDrawOffset

Get the current draw offset.

Library	Header File	Introduced	Documentation Date
libgpu.lib	libgpu.h	4.3	12/14/98

#### **Syntax**

#### void GetDrawOffset( DR\_OFFSET \*p)

Starting address for DR\_OFFSET primitive

### Explanation

Reads GPU's current draw offset settings into *p*.

p must be initialized beforehand with SetDrawOffset().

#### See also

SetDrawOffset()

# GetGraphDebug

Get present debug level.

Library	Header File	Introduced	Documentation Date
libgpu.lib	libgpu.h	3.0	12/14/98

### Syntax

int GetGraphDebug(void)

### Explanation

Gets graphics system debug level.

#### **Return value**

Present debug level value.

#### See also

# GetODE

Get field currently being drawn.

Library	Header File	Introduced	Documentation Date
libgpu.lib	libgpu.h	2.x	12/14/98

### Syntax

int GetODE(void)

### Explanation

Gets field currently being drawn.

### **Return value**

Current drawing field:

0: VRAM even address being drawn

1: VRAM odd address being drawn

#### See also

### GetTexWindow

Get current texture window data.

Library	Header File	Introduced	Documentation Date
libgpu.lib	libgpu.h	4.3	12/14/98

#### **Syntax**

void GetTexWindow( DR\_TWIN \*p)

Starting address for DR\_TWIN primitives

### Explanation

Reads GPU's current texture window settings into *p*.

p must be initialized beforehand with SetTexWindow().

#### See also

SetTexWindow()

# GetTimSize

Calculate size of Tim data domain returned by Krom2Tim().

Library	Header File	Introduced	Documentation Date
libgpu.lib	libgpu.h	3.0	12/14/98

#### Syntax

#### int GetTimSize(

u\_char \*sjis)

Pointer to sjis character string

### Explanation

Calculates size of the Tim data domain returned by Krom2Tim(). This size domain is maintained in malloc() and is designated Krom2Tim().

#### **Return value**

Size of Tim data domain returned by Krom2Tim().

#### See also

Krom2Tim()

# GetTPage, getTPage

Calculate value of member *tpage* in a primitive.

Library	Header File	Introduced	Documentation Date
libgpu.lib	libgpu.h	2.x	12/14/98

#### **Syntax**

u_short GetTPage(	
int tp,	Texture mode
	0: 4bitCLUT
	1: 8bitCLUT
	2: 16bitDirect
int abr,	Semitransparency rate
	0: 0.5 x Back + 0.5 x Forward
	1: 1.0 x Back + 1.0 x Forward
	2: 1.0 x Back - 1.0 x Forward
	3: 1.0 x Back + 0.25 x Forward
int x, int y)	Texture page address
getTPage(tp, abr, x, y)	Macro version of GetTPage().

### Explanation

Calculates the texture page ID, and returns it.

The semitransparent rate is also effective for polygons on which texture mapping is not performed.

The texture page address is limited to a multiple of 64 in the X direction and a multiple of 256 in the Y direction.

#### **Return value**

Texture page ID.

#### See also

setTPage(), DumpTPage()

# IsEndPrim, isendprim

Determine if a primitive is the last in a list.

Library	Header File	Introduced	Documentation Date
libgpu.lib	libgpu.h	2.x	12/14/98

Syntax	
int IsEndPrim( void *p)	Primitive start address
isendprim(p)	Macro version of IsEndPrim().
Explanation	
Decides if the end of the	e primitive list is <i>p.</i>
Return value	
1: final end case; 0: nor	n-final end case.

### See also

AddPrim()

### IsIdleGPU

Check if drawing suspended by BreakDraw() was completed.

Library	Header File	Introduced	Documentation Date
libgpu.lib	libgpu.h	3.6	12/14/98

#### Syntax

int IsIdleGPU(	
int maxcount)	Count value

#### Explanation

Checks whether the GPU is idle.

When drawing is suspended by BreakDraw(), the GPU doesn't stop until drawing of the current primitive is completed. This function checks whether the drawing suspended by BreakDraw() has completed. *maxcount* is the number of times the function will check for idle before returning.

#### **Return value**

0: GPU is in idle state. -1: GPU is in drawing state.

#### See also

BreakDraw()

# KanjiFntClose

Close print streams.

Library	Header File	Introduced	Documentation Date
libgpu.lib	libgpu.h	3.0	12/14/98

#### Syntax

void KanjiFntClose(void)

#### Explanation

Closes all the streams currently open and are by KanjiFntPrint() and initializes the state of the Kanji font ruoutines. It will function correctly even when no streams are open.

#### See also

KanjiFntFlush(), KanjiFntOpen(), KanjiFntPrint()

# KanjiFntFlush

Draw contents of a Kanji print stream.

Library	Header File	Introduced	Documentation Date
libgpu.lib	libgpu.h	3.0	12/14/98

#### Syntax

u_long *KanjiFntFlush(	
int id)	Print stream ID

#### Explanation

Draws the contents of the Kanji print stream into the frame buffer. It initializes and then draws a sprite primitive list corresponding to the characters specified in the print stream.

The contents of a print stream are also flushed after the end of drawing.

To internally reserve the transfer buffer on the stack, approximately 72K is needed.

#### **Return value**

Start pointer of a primitive list used for drawing

#### See also

KanjiFntClose(), KanjiFntOpen(), KanjiFntPrint()

# KanjiFntOpen

Open a print stream.

Library	Header File	Introduced	Documentation Date
libgpu.lib	libgpu.h	3.0	12/14/98

Syntax	
int KanjiFntOpen(	
int x, int y,	Position of starting display
int w, int h,	Display area
int dx, int dy,	Kanji font pattern frame buffer address
int cx, int cy,	Kanji clut frame buffer address
int isbg,	Automatic background clear
	0: Does not clear the background to (0, 0, 0) during display
	1: Clears the background to (0, 0, 0) during display
int <i>n</i> )	Maximum number of characters

### Explanation

Opens a stream for screen printing. Then, KanjiFntPrint() can be used to render a character string composed of up to *n* characters in the rectangular area of (x, y) and (x+w, y+h) in the frame buffer. With *isbg* assigned a value of one, the background is cleared when a character string is rendered.

Up to eight streams can be opened at a time. The opened stream cannot be closed until KanjiFntLoad() is called. The kanji font area must not interfere in the frame buffer area used for applications.

#### **Return value**

Stream ID.

### See also

KanjiFntClose(), KanjiFntFlush(), KanjiFntPrint()

# KanjiFntPrint

Print a string, in SJIS ZENKAKU format.

Library	Header File	Introduced	Documentation Date
libgpu.lib	libgpu.h	3.0	12/14/98

#### Syntax

int KanjiFntPrint(	
int id,	Print stream ID
char *format, [arg])	Pointer to print format

#### Explanation

Send SJIS ZENKAKU string using printf() interface.

KANJI code must be the SJIS. Although both ZENKAKU and HANKAKU characters can be mixed in the string, a HANKAKU character is converted to ZENKAKU when it is drawn. HANKAKU KANA characters are not supported. Actual drawing of the string is done at execution of KanjiFntFlush(). When there is ~p in the string format, all the characters after ~p are drawn in half-pitch.

#### **Return value**

Number of characters within the stream.

#### See also

KanjiFntClose(), KanjiFntFlush(), KanjiFntOpen()

# Krom2Tim

Convert SJIS character string to 4-bit CLUT Tim data.

Library	Header File	Introduced	Documentation Date
libgpu.lib	libgpu.h	3.0	12/14/98

#### Syntax

int Krom2Tim (	
<b>u_char</b> *sjis	SJIS character string
u_long *taddr,	Tim area for storing data
int dx, int dy,	Pixel data x,y coordinates on VRAM
int cdx, int cdy,	Clut data x,y coordinates on VRAM
u_int fg, u_int bg)	Character color and bg color

#### Explanation

Converts SJIS character string to 4 bits CLUT TIM data and returns it to taddr.

The size area returned by GetTimSize() must be secured in advance.

The Kanji code must be SJIS. Full-width and half-width characters can be mixed within the character string, but when they are displayed, they area II converted to full-width characters. Half-width characters are not supported.

To internally reserve the transfer buffer on the stack, approximately 72K is needed.

### **Return value**

When an abnormal code is given, -1 is returned; 0 otherwise.

#### See also

GetTimSize()

# LoadClut

Load 256-color CLUT.

Library	Header File	Introduced	Documentation Date
libgpu.lib	libgpu.h	2.x	12/14/98

#### **Syntax**

u_short LoadClut(	
u_long *clut,	Pointer to CLUT data start address
long x, long y)	Destination coordinates in frame buffer

#### Explanation

Loads 256 entries of texture color data (CLUT) from main memory address *clut* into the frame buffer (x, y) and calculates the ID of the loaded texture CLUT.

256 palette entries are always transmitted, even in 4-bit mode.

#### **Return value**

The CLUT ID for the loaded CLUT.

#### See also

LoadClut2()

# LoadClut2

Load 16-color CLUT.

Library	Header File	Introduced	Documentation Date
libgpu.lib	libgpu.h	3.0	12/14/98

#### Syntax

u_short LoadClut2(	
u_long *clut,	Texture color start address
int x, int y)	Destination frame buffer address

#### Explanation

Loads 16 entries of texture color data (CLUT) from main memory address *clut* into the frame buffer (x, y) and calculates the ID of the loaded texture CLUT.

LoadClut2() transmits 16 palette entries whereas LoadClut() transmits 256 palette entries.

LoadClut2() internally invokes LoadImage().

#### **Return value**

The CLUT ID for the loaded CLUT.

### See also

LoadClut(), LoadImage()

### LoadImage

Transfer data to a frame buffer.

Library	Header File	Introduced	Documentation Date
libgpu.lib	libgpu.h	2.x	12/14/98

#### Syntax

int LoadImage(	
RECT *recp,	Pointer to destination rectangular area
u_long *p)	Pointer to main memory address of source of transmission

#### Explanation

Transfers the contents of memory from the address *p* to the rectangular area in the frame buffer specified by *recp*.

Because LoadImage() is a non-blocking function, transmission termination must be detected by DrawSync().

The source and destination areas are not affected by the drawing environment (clip, offset). The destination area must be located within a drawable area (0, 0) - (1023, 511). See the description of the DR\_LOAD primitive.

#### **Return value**

Position of this command in the libgpu command queue.

#### See also

DrawSync(), LoadImage2(), StoreImage()

### LoadImage2

Transfer data to a frame buffer (immediate execution).

Library	Header File	Introduced	Documentation Date
libgpu.lib	libgpu.h	4.1	12/14/98

#### Syntax

int LoadImage2(	
RECT *rect,	Pointer to destination rectangular area
u_long *p)	Pointer to main memory address of source of transfer

#### Explanation

Immediately transfers the contents of memory beginning at the address pointed to by *p* to the rectangular area in the frame buffer specified by *rect*, without queueing

When drawing has been suspended using BreakDraw() and you want to transfer data to the frame buffer using LoadImage(), immediate execution is not possible because of the need for queueing. If immediate execution is desired, you must use LoadImage2().

The drawing area (clip offset) does not affect the transfer area.

The destination area must be located within a drawable area (0, 0) - (1023, 511).

When drawing is suspended with BreakDraw() after LoadImage2() is called, before restarting the drawing with ContinueDraw(), it is necessary to confirm the completion of data transfer using IsIdleGPU(). This is because LoadImage2() is a non-blocking function.

#### **Return value**

0: Normal completion; -1: Abnormal completion.

#### See also

BreakDraw(), ContinueDraw(), IsIdleGPU(), LoadImage()

# LoadTPage

Load a texture page.

Library	Header File	Introduced	Documentation Date
libgpu.lib	libgpu.h	2.x	12/14/98

#### **Syntax**

u_short LoadTPage(	
u_long *pix,	Pointer to texture pattern start address
int tp,	Bit depth ( $0 = 4$ -bit; $1 = 8$ -bit; $2 = 16$ -bit)
int abr,	Semitransparency rate
int x, int y,	Destination frame buffer address
int w, int h)	Texture pattern size

### Explanation

Loads a texture pattern from the memory area starting at the address *pix* into the frame buffer area starting at the address (x, y), and calculates the texture page ID for the loaded texture pattern.

The texture pattern size *w* represents the number of pixels, not the actual size of the transfer area in the frame buffer.

LoadTPage() calls LoadImage() internally.

#### **Return value**

Texture page ID for the loaded texture pattern.

#### See also

LoadImage(), setTPage()

# MargePrim

Link primitives.

Library	Header File	Introduced	Documentation Date
libgpu.lib	libgpu.h	3.0	12/14/98

Syntax	
int MargePrim( void *p0,	First primitive
void *p1)	Second primitive

### Explanation

Links primitive p0 to primitive p1. The combined primitive size of p0 and p1 must be less than 15 words. Within this size, any number of connections is possible.

The resulting linked primitives can be added to an OT using AddPrim().

p0 and p1 describe continuous regions of memory. p1 must be the higher address.

#### **Return value**

0 on success, -1 on failure.

### See also

AddPrim()

### Movelmage

Transfer data between two locations within the frame buffer.

Library	Header File	Introduced	Documentation Date
libgpu.lib	libgpu.h	2.x	12/14/98

#### Syntax

int MoveImage(	
RECT *rect,	Pointer to source rectangular area
int x, int y)	Top left corner of the destination rectangle

#### Explanation

The rectangular area of the frame buffer specified by *rect* is copied to the rectangular area of the same size starting at (x, y).

The content at the source is preserved. If the source and destination areas are the same, normal operation is not guaranteed.

Because Movelmage() is a non-blocking function, the end of copying must be detected by DrawSync(). **Note:** Depending on the timing, there are cases when Movelmage() fails to execute when multiple Movelmage() functions are executed while a movie is playing. In such cases, it is necessary to wait for the transfer to terminate by calling DrawSync() after each Movelmage().

The source and destination areas are not affected by the drawing environment (clip, offset). The destination area must be located within a drawable area (0, 0) - (1023, 511). See also the description of the DR\_MOVE primitive.

#### **Return value**

Position of this command in the libgpu command queue.

#### See also

DrawSync(), LoadImage(), Movelmage2()

### Movelmage2

Transfer data between two locations within the frame buffer (immediate execution).

Library	Header File	Introduced	Documentation Date
libgpu.lib	libgpu.h	4.1	12/14/98

Syntax	
int Movelmage2(	
RECT *rect,	Pointer to source rectangular area
int x, y)	Top left corner of the destination rectangle

#### Explanation

The rectangular area of the frame buffer specified by *rect* is transferred to the rectangular area of the same size starting at (x, y).

The contents of the source rectangle are preserved. If the source and destination areas are the same, normal operation is not guaranteed.

When drawing is suspended with BreakDraw() and you want to move data within the frame buffer using Movelmage(), immediate execution is not possible because of the need for queueing. If immediate execution is desired, you must use Movelmage2().

The source and destination transfer areas are not affected by the drawing environment (clip, offset). The source and destination areas must be located within a drawable area (0, 0) - (1023, 511). See also the description of the DR\_MOVE primitive.

When drawing is suspended with BreakDraw() after Movelmage2() is called, before restarting the drawing with ContinueDraw(), it is necessary to confirm the completion of data transfer using IsIdleGPU(). This is because Movelmage2() is a non-blocking function.

### **Return value**

0: Normal completion; -1: Abnormal completion..

#### See also

BreakDraw(), ContinueDraw(), IsIdleGPU(), MoveImage()

# NextPrim, nextPrim

Get pointer to next primitive in primitive list.

Library	Header File	Introduced	Documentation Date
libgpu.lib	libgpu.h	2.x	12/14/98

Syntax void *NextPrim(	
void *p)	Pointer to start address of a primitive
nextPrim(p)	Macro version of NextPrim()
Explanation	
Returns a pointer to the ne	ext primitive in a primitive list.
Return value	
Pointer to the next primitiv	e.

See also

AddPrim()

# OpenTIM

Open TIM data.

Library	Header File	Introduced	Documentation Date
libgpu.lib	libgpu.h	2.x	12/14/98

#### Syntax

#### long OpenTIM( u\_long \*addr)

Pointer to main memory address to which the TIM has been loaded

#### Explanation

Opens a TIM in main memory. The information in the opened TIM can then be read using ReadTIM().

Only one TIM can be opened at a time. An opened TIM is not closed until the next time OpenTIM() is called.

#### **Return value**

0 on success; any other value indicates failure.

#### See also

ReadTIM()

# **OpenTMD**

Open TMD data.

Library	Header File	Introduced	Documentation Date
libgpu.lib	libgpu.h	2.x	12/14/98

### Syntax

long OpenTMD(	
u_long *tmd,	Pointer to main memory address to which TMD has been loaded
long obj_no)	Object number

### Explanation

Opens the TMD of the object specified by *obj\_no*. The information in the opened TMD can then be read using ReadTMD().

Calling OpenTMD() closes any previously opened TMD.

#### **Return value**

The number of polygons comprising the object as a positive integer; on failure, returns 0.

### See also

ReadTMD()

### **PutDispEnv**

Set the display environment.

Library	Header File	Introduced	Documentation Date
libgpu.lib	libgpu.h	2.x	12/14/98

#### Syntax

#### DISPENV \*PutDispEnv( DISPENV \*env)

Pointer to display environment start address

### Explanation

Sets a display environment according to information specified by env.

#### **Return value**

A pointer to the display environment set; on failure, returns 0.

#### See also

GetDispEnv(), SetDefDispEnv(), SetDefDispEnv()

### **PutDrawEnv**

Set the drawing environment.

Library	Header File	Introduced	Documentation Date
libgpu.lib	libgpu.h	2.x	12/14/98

#### Syntax

#### DRAWENV \*PutDrawEnv( DRAWENV \*env)

Pointer to drawing environment start address

#### Explanation

The basic drawing parameters s(uch as the drawing offset and the drawing clip area) are set according to the values specified in *env*.

The drawing environment is effective until the next time PutDrawEnv() is executed, or until the DR\_ENV primitive is executed.

#### **Return value**

A pointer to the drawing environment set. On failure, returns 0.

#### See also

DrawOTagEnv(), GetDrawEnv(), SetDefDrawEnv(), SetDrawEnv()

# ReadTIM

Produce TIM header.

Library	Header File	Introduced	Documentation Date
libgpu.lib	libgpu.h	2.x	12/14/98

#### **Syntax**

### TIM\_IMAGE \*ReadTIM(

TIM\_IMAGE \*timimg) TIM\_IMAGE structure pointer

#### Explanation

Sets the members of the TIM\_IMAGE structure pointed to by *timimg* according to the data specified by the most recent OpenTIM() call.

#### **Return value**

The timing start address, if succesful; 0 if TIM analysis fails.

#### See also

OpenTim()

### ReadTMD

Read contents of TMD primitives.

Library	Header File	Introduced	Documentation Date
libgpu.lib	libgpu.h	2.x	12/14/98

#### Syntax

#### TMD\_PRIM \*ReadTMD( TMD\_PRIM \*tmdprim)

m) Pointer to printer for TMD-PRIM structure

#### Explanation

Sets the members of the TMD\_PRIM structure pointed to by *tmdprim* according to the data specified by the most recent OpenTMD() call.

Note that the TMD\_PRIM structure includes fields that are not used for all types of objects. ReadTIM() copies only those fields that are valid for the current object.

#### **Return value**

*tmdprim* if successful; 0 on failure.

See also

OpenTMD()

# ResetGraph

Initialize drawing engine.

Library	Header File	Introduced	Documentation Date
libgpu.lib	libgpu.h	2.x	12/14/98

#### Syntax

### int ResetGraph(

int mode)

Reset mode

### Explanation

Resets the graphic system according to *mode*:

#### Table 7-3

Mode	Operation
0	Complete reset. The drawing environment and display environment are initialized.
1	Cancels the current drawing and flushes the command buffer.
3	Initializes the drawing engine while preserving the current display environmen (i.e. the screen is not cleared or the screer mode changed).

See also

## SetDefDispEnv

Set display environment structure members and screen display area.

Library	Header File	Introduced	Documentation Date
libgpu.lib	libgpu.h	2.x	12/14/98

#### Syntax

Pointer to display environment
Upper left corner of display area
Width and height of the display area

#### Explanation

Sets the members of a DISPENV (display environment) structure. The new display area is specified using the coordinates within the frame buffer of the top left corner, along with the width and height, of the desired rectangle.

#### Table 7-4

Member	Content	Value	
disp	Display area	(x, y, w, h)	
screen	Screen display area	(0, 0)-(0, 0)	
isinter	Interlace flag	0	
isrgb24	24-bit mode flag	0	

This function does not actually change the display environment. It merely sets the members of the specified structure as desired. Use PutDispEnv() with this structure to change the actual environment.

Note: While the screen width and height are set to (0, 0), internally they are processed as (256, 240).

#### **Return value**

Pointer to the display environment set.

#### See also

GetDispEnv(), PutDispEnv()

## **SetDefDrawEnv**

Set standard drawing environment structure.

Library	Header File	Introduced	Documentation Date
libgpu.lib	libgpu.h	2.x	12/14/98

#### Syntax

DRAWENV *SetDefDrawEnv(	
DRAWENV *env,	Pointer to drawing environment
int x, int y,	Upper left corner of drawing area
int w, int h)	Width and height of drawing area

#### Explanation

Sets the drawing area members of a DRAWENV (drawing environment) structure. The new drawing area is specified using the coordinates within the frame buffer of the top left corner, along with the width and height, of the desired rectangle.

#### Table 7-5

Member	Content	Value
clip	Drawing area	(x, y, w, h)
ofs[2]	Drawing offset	(x, y)
tw	Texture window	(0, 0, 0, 0)
tpage	Texture page (tp, abr, tx, ty)	(0, 0, 640, 0)
dtd	Dither processing flag	1 (ON)
dfe	Permission flag for drawing	1 (drawing on display area is inhibited)
isbg	Draw area clear flag	0 (clear: OFF)
r0, g0, b0	Background color	(0, 0, 0)

This function does not actually change the drawing environment. It merely sets the members of the specified structure as desired. Use PutDrawEnv() with this structure to change the actual environment.

#### **Return value**

The starting pointer of the drawing environment set.

#### See also

GetDrawEnv(), PutDrawEnv(), SetDrawEnv()

## **SetDispMask**

Set and cancel display mask.

Library	Header File	Introduced	Documentation Date
libgpu.lib	libgpu.h	2.x	12/14/98

### Syntax

void SetDispMask( int mask) Display mask

## Explanation

Puts display mask into the status specified by mask. mask = 0: not displayed on screen; mask = 1; displayed on screen.

## **SetDrawArea**

Initialize content of drawing area setting primitive.

Library	Header File	Introduced	Documentation Date
libgpu.lib	libgpu.h	2.x	12/14/98

### Syntax

void SetDrawArea(	
DR_AREA *p,	Pointer to drawing area setting primitive
RECT *r)	Pointer to drawing area

#### Explanation

Initializes a DR\_AREA primitive. By using AddPrim() to insert a DR\_AREA primitive into your primitive list, it is possible to change part of your drawing environment in the middle of drawing.

#### See also

AddPrim(), GetDrawArea()

## **SetDrawEnv**

Initialize content of drawing environment change primitive.

Library	Header File	Introduced	Documentation Date
libgpu.lib	libgpu.h	2.x	12/14/98

#### Syntax

void SetDrawEnv(	
DR_ENV *dr_env,	Pointer to drawing environment change primitive
DRAWENV *env)	Pointer to drawing environment structure in which the drawing
	environment is described

#### Explanation

Initializes a DR\_ENV primitive using the values contained in a DRAWENV structure. By using AddPrim() to insert a DR\_ENV primitive into your primitive list, it is possible to change part of your drawing environment in the middle of drawing.

The DR\_ENV primitive uses the same information as the DRAWENV structure, but the data format is different and the DRAWENV structure cannot be used as a primitive. When the DR\_ENV primitive is executed, the previous drawing environment settings are destroyed.

#### See also

AddPrim(), GetDrawEnv(), PutDrawEnv(), SetDefDrawEnv()

## SetDrawLoad

Initialize content of the LoadImage primitive.

Library	Header File	Introduced	Documentation Date
libgpu.lib	libgpu.h	2.x	12/14/98

### Syntax

void SetDrawLoad(	
DR_LOAD *p,	Destination rectangular area primitive
RECT *rect)	Destination rectangular area

### Explanation

Initializes the destination rectangular area primitive. By registering the initialized primitive in OT using AddPrim(), the rectangular area can be transferred just as in LoadImage().

Maximum data transfer amount is 12 words (24 pixels).

### See also

AddPrim(), LoadImage()

## **SetDrawMode**

Initialize content of a drawing mode primitive.

Library	Header File	Introduced	Documentation Date
libgpu.lib	libgpu.h	2.x	12/14/98

### Syntax

void SetDrawMode(	
DR_MODE *p,	Pointer to drawing mode primitive
int dfe,	0: drawing not allowed in display area, 1: drawing allowed in display area
int dtd,	0: dithering off, 1: dithering on.
int tpage,	Texture page
RECT *tw)	Pointer to texture window

## Explanation

Initializes a DR\_MODE primitive. By using AddPrim() to insert a DR\_MODE primitive into your primitive list, it is possible to change part of your drawing environment in the middle of drawing.

If *tw* is 0, the texture window is not changed.

#### See also

GetDrawMode()

## **SetDrawMove**

Initialize rectangle copy primitive.

Library	Header File	Introduced	Documentation Date
libgpu.lib	libgpu.h	2.x	12/14/98

### Syntax

void SetDrawMove(	
DR_MOVE *p,	Pointer to rectangular area copy primitive
RECT *rect,	Rectangular area to be transferred
int x,y)	Upper left edge of the rectangular area transfer destination

#### Explanation

Initializes the rectangular area copy primitive. After the primitive is initialized, it can be entered in the OT using AddPrim(). When the primitive is executed, it performs the same copying of a rectangular area as Movelmage().

#### See also

AddPrim(), Movelmage()

## SetDrawOffset

Initialize drawing offset setting primitive.

Library	Header File	Introduced	Documentation Date
libgpu.lib	libgpu.h	2.x	12/14/98

### Syntax

void SetDrawOffset(	
DR_OFFSET *p,	Pointer to drawing offset setting primitive
u_short *ofs)	Pointer to drawing offset

### Explanation

Initializes a DR\_OFFSET primitive. By using AddPrim() to insert a DR\_OFFSET primitive into your primitive list, it is possible to change part of your drawing environment in the middle of drawing.

#### See also

AddPrim(), GetDrawOffset()

## **SetDrawStp**

Initializes STP bit update primitive.

Library	Header File	Introduced	Documentation Date
libgpu.lib	libgpu.h	4.1	12/14/98

### Syntax

void SetDrawStp(	
DR_STP *p,	Pointer to primitive
int pbw)	STP bit update flag (0: STP bit OFF, 1: STP bit ON)

## Explanation

Initializes the DR\_STP primitive pointed to by p.

When pbw = 0, normal drawing is performed. When pbw = 1, drawing is performed with the STP bit set (STP is a 16-bit object).

## SetDrawTPage, setDrawTPage

Initialize texture page change primitive.

Library	Header File	Introduced	Documentation Date
libgpu.lib	libgpu.h	2.x	12/14/98

Syntax	
void SetDrawTPage(	
DR_TPAGE *p,	Texture page setting primitive
int dfe,	Flag for drawing to a display area
	0: no drawing in display area
	1: drawing in display area
int dtd,	Dither processing flag
	0: dither processing not performed
	1: dither processing performed
int tpage)	Texture page

setDrawTPage(p, dfe, dtd, tpage) Macro version of SetDrawTPage().

#### Explanation

Initializes a texture page change primitive. By registering the initialized primitive in OT using AddPrim(), the texture page can be changed while drawing.

#### See also

AddPrim(), setTPage()

## SetDumpFnt

Define stream for onscreen dump.

Library	Header File	Introduced	Documentation Date
libgpu.lib	libgpu.h	2.x	12/14/98

### Syntax

void SetDumpFnt(	
long id)	Print stream ID

## Explanation

Sets the print stream for debug printing. The output of the debug printing functions can then be carried out in relation to the stream specified in *id*.

The actual display is executed by FntFlush().

#### See also

dumpRECT(), dumpMatrix(), dumpVector(), dump...(), FntFlush()

## SetGraphDebug

Set debugging level.

Library	Header File	Introduced	Documentation Date
libgpu.lib	libgpu.h	2.x	12/14/98

#### **Syntax**

void SetGraphDebug( int level) D

nlanation

Debugging level

## Explanation

Sets a debugging level for the graphics system. *level* can be one of the following:

#### Table 7-6

<b>,</b>	
Level	Operation
0	No checks are performed. (Highest speed mode)
1	Checks coordinating registered and drawn primitives.
2	Registered and drawn primitives are dumped.

## **Return value**

The previously set debug level.

### See also

GetGraphDebug()

## SetLineF2, SetLineF3, SetLineF4; setLineF2, setLineF3, setLineF4; SetLineG2, SetLineG3, SetLineG4; setLineG2, setLineG3, setLineG4

Initialize a line primitive.

Library He	ader File	Introduced	Documentation Date
libgpu.lib libg	gpu.h	2.x	12/14/98
Syntax void SetLineF2(LINE_F2 *p) void SetLineF3(LINE_F3 *p)	Flat connecte	sted straight line dr d 2-straight line dra	awing primitive.
void SetLineF4(LINE_F4 *p)		d 3-straight line dra	
<pre>void SetLineG2 (LINE_G2 *p) void SetLineG3 (LINE_G3 *p) void SetLineG4 (LINE_G4 *p)</pre>	Gouraud con	Gouraud unconnected straight line drawing primitive. Gouraud connected 2-straight line drawing primitive. Gouraud connected 3-straight line drawing primitive.	
setLineF2( <i>p</i> ) setLineF3( <i>p</i> ) setLineF4( <i>p</i> ) setLineG2( <i>p</i> ) setLineG3( <i>p</i> ) setLineG4( <i>p</i> )	Macro versior Macro versior Macro versior Macro versior	n of SetLineF2() n of SetLineF3() n of SetLineF4(). n of SetLineG2() n of SetLineG3() n of SetLineG4()	
Explanation			
These functions initialize the p	rimitives specified by	р.	

## SetPolyF3, SetPolyF4; setPolyF3, setPolyF4; SetPolyG3, SetPolyG4; setPolyG3, setPolyG4; SetPolyGT3, SetPolyGT4; setPolyGT3, setPolyGT4

Initialize a polygon primitive.

Library	Header File	Introduced	Documentation Date
libgpu.lib	libgpu.h	2.x	12/14/98

#### Syntax

void SetPolyF3(POLY_F3 *p) void SetPolyF4(POLY_F4 *p)	Flat shaded triangle primitive. Flat shaded quadrangle primitive. Flat textured triangle primitive.
void SetPolyFT3(POLY_FT3 *p) void SetPolyFT4(POLY_FT4 *p) void SetPolyG3(POLY_G3 *p) void SetPolyG4(POLY_G4 *p) void SetPolyGT3(POLY_GT3 *p) void SetPolyGT4(POLY_GT4 *p)	Flat textured quadrangle primitive. Gouraud shaded triangle primitive. Gouraud shaded quadrangle primitive. Gouraud textured triangle primitive. Gouraud textured quadrangle primitive.
setPolyF3(p) setPolyF4(p) setPolyFT3(p) setPolyFT4(p) setPolyG3(p) setPolyG4(p) setPolyGT3(p) setPolyGT4(p)	Macro version of SetPolyF3() Macro version of SetPolyF4() Macro version of SetPolyFT3() Macro version of SetPolyFT4() Macro version of SetPolyG3() Macro version of SetPolyG4() Macro version of SetPolyGT3() Macro version of SetPolyGT4()

### Explanation

These functions initialize the primitive specified by p.

## SetSemiTrans, setSemiTrans

Set the semitransparent attribute of a primitive.

Library	Header File	Introduced	Documentation Date
libgpu.lib	libgpu.h	2.x	12/14/98

Syntax	
void SetSemiTrans(	
void *p,	Pointer to primitive
int abe)	Semitransparent flag
	0: semitransparent OFF
	1: semitransparent ON
setSemiTrans(p, abe)	Macro version of SetSemiTrans()

#### Explanation

Sets the semitransparent attribute of the primitive specified by *p* to the value specified by *abe*. If semitransparent mode is enabled, then semitransparent pixels are drawn as specified by the table below.

#### Table 7-7

Primitive	Pixels subjected to semitransparent processing
POLY_FT3/POLY_FT4	Pixels for which the topmost bit of the corresponding texture pixel is 1
POLY_GT3/POLY_GT4	Pixels for which the topmost bit of the corresponding texture pixel is 1
SPRT/SPRT_8/SPRT_16	Pixels for which the topmost bit of the corresponding texture pixel is 1
Other drawing primitives	All Pixels

Semitransparent pixels are calculated from the foreground pixels Pf and background pixels Pb as follows:

P = F x Pf + B x Pb

The rate (F, B) of semitransparency is designated by the member *tpage* in the primitive. Drawing speed is reduced because semitransparency requires reading of background brightness values. Therefore, do not draw primitives with semitransparent mode turned on unless they are to be displayed that way.

## SetShadeTex, setShadeTex

Inhibit shading function.

Library	Header File	Introduced	Documentation Date
libgpu.lib	libgpu.h	2.x	12/14/98

Syntax	Pointer to primitive
void SetShadeTex(	Unshaded flag
void *p,	0: Shading is performed
int tge)	1: Shading is not performed
setShadeTex(p, tge)	Macro version of SetShadeTex()

### Explanation

Sets the shading attribute of the primitive pointed to by *p* to the value specified by *tge*.

When texture and shading are both ON, each pixel in the polygon is calculated as shown below from the pixel value T of the corresponding texture pattern, and the brightness value L corresponding to the pixel value T.

When L = 128, the brightness value of the texture pattern is drawn as it is. If the value results in an overflow, the pixel value is clipped to 255.

When tge = 1, the brightness value is not divided, and the texture pattern value is used, as it is, as the pixel value.

T, L are only effective for the upper 5 bits. The lower 3 bits are discarded.

This function cannot be used for primitives other than POLY\_FT3, POLY\_FT4, SPRT, SPRT\_8, and SPRT\_16.

Although the texture number of colors is saved at intensity level of 32 when using ShadeTex, the shading brightness value is decreased from an intensity level of 256 to 32.

## SetSprt, SetSprt8, SetSprt16; setSprt, setSprt8, setSprt16

Initialize a sprite primitive.

Library	Header File	Introduced	Documentation Date
libgpu.lib	libgpu.h	2.x	12/14/98

#### **Syntax**

void SetSprt(SPRT *p)	Initialize a SPRT primitive.
void SetSprt8(SPRT_8 *p)	Initialize a SPRT8 primitive.
void SetSprt16(SPRT_16 *p)	Initialize a SPRT16 primitive.
setSprt(p)	Macro version of SetSprt()
setSprt8(p)	Macro version of SetSprt8()
setSprt16(p)	Macro version of SetSprt16()

### Explanation

These functions initialize the primitives specified by *p*. Details are given below.

### Table 7-8

Function name	Sprite size	Primitive
SetSprt8	8 x 8	SPRT_8
SetSprt16	16 x 16	SPRT_16
SetSprt	Can be set using values of members h, w. $(0 < h < 255, 0 < w < 255)$	SPRT

The SPRT... primitives are faster than POLY\_FT4. TILE is also faster than POLY\_F4.

## **SetTexWindow**

Initialize the content of a texture window primitive.

Library	Header File	Introduced	Documentation Date
libgpu.lib	libgpu.h	2.x	12/14/98

#### Syntax

void SetTexWindow( DR_TWIN *p, RECT *tw)	Pointer to texture window primitive Pointer to texture window
setTexWindow(p, tw)	Macro version of SetTexWindow()

#### Explanation

Initializes a DR\_TWIN primitive using the specified values. By using AddPrim() to insert a DR\_TWIN primitive into your primitive list, it is possible to change the current texture window in the middle of drawing.

#### See also

AddPrim(), GetTexWindow()

## SetTile, SetTile1, SetTile8, SetTile16; setTile, setTile1, setTile8, setTile16

Initialize a tile primitive.

Library	Header File	Introduced	Documentation Date
libgpu.lib	libgpu.h	2.x	12/14/98

### Syntax

Cyntax	
void SetTile(TILE *p)	Initialize a TILE primitive.
void SetTile1(TILE_1 *p)	Initialize a TILE1 primitive.
void SetTile8(TILE_8 *p)	Initialize a TILE8 primitive.
void SetTile16(TILE_16 *p)	Initialize a TILE16 primitive.
setTile(p)	Macro version of SetTile()
setTile1(p)	Macro version of SetTile1()
setTile8(p)	Macro version of SetTile8()
setTile16(p)	Macro version of SetTile16()

### Explanation

These functions initialize the primitives specified by *p*. Details are given below.

#### Table 7-9

Function name	Tile size	Primitive size
SetTile1	1 x 1	TILE_1
SetTile8	8 x 8	TILE_8
SetTile16	16 x 16	TILE_16
SetTile	Can be set using values of members h, w. (0 < h < 255, 0 < w < 255)	TILE

The SPRT primitives are faster than POLY\_FT4. TILE is also faster than POLY\_F4.

## StoreImage

Transfer image data from the frame buffer to main memory.

Library	Header File	Introduced	Documentation Date
libgpu.lib	libgpu.h	2.x	12/14/98

#### Syntax

int StoreImage(	
RECT *recp,	Pointer to destination rectangular area
u_long *p)	Pointer to main memory address of destination of transmission

### Explanation

Transfers the rectangular area of the frame buffer specified by *recp* to the main memory storage location starting at the address specified by *p*.

Because StoreImage() is a non-blocking function, use DrawSync() to determine when the operation has completed.

The source and destination areas are not affected by the drawing environment (clip, offset). The source area must be located within a drawable area (0, 0) - (1023, 511).

#### **Return value**

Position of this command in the libgpu command queue.

#### See also

StoreImage2(), DrawSync(), LoadImage()

## StoreImage2

Transfer data from a frame buffer (immediate execution).

Library	Header File	Introduced	Documentation Date
libgpu.lib	libgpu.h	4.1	12/14/98

#### Syntax

int StoreImage2(	
RECT *rect,	Pointer to source rectangular area
u_long *p)	Pointer to destination main memory address

### Explanation

Immediately transfers the contents of the rectangular area in the frame buffer pointed to by *rect* to the main memory location starting with the address pointed to by *p*, without queueing. *p* must be on a word boundary.

When drawing is suspended with BreakDraw(), and you want to transfer data from the frame buffer using StoreImage(), immediate execution is not possible because of the need for queueing. If immediate execution is desired, you must use StoreImage2().

The drawing area (clip offset) does not affect the transfer area.

The transfer area must be located within a drawable area (0, 0) - (1023, 511).

When drawing is suspended with BreakDraw() after StoreImage2() is called, before restarting the drawing with ContinueDraw(), it is necessary to confirm the completion of data transfer using IsIdleGPU(). This is because StoreImage2() is a non-blocking function.

### **Return value**

0: Normal completion. -1: Abnormal completion.

#### See also

BreakDraw(), ContinueDraw(), IsIdleGPU(), StoreImage(), LoadImage()

# TermPrim, termPrim

Terminate a primitive list

Library	Header File	Introduced	Documentation Date
libgpu.lib	libgpu.h	2.x	12/14/98

Syntax	
void TermPrim( void *p)	Pointer to start address of a primitive list
termPrim(p)	Macro version of TermPrim()

#### Explanation

Sets the tag pointer of the primitive specified by p to point at a special terminator value that signals the end of the list when it is executed. Any primitives already pointed to by p are removed from the list.

#### See also

CatPrim(), MargePrim()

# VSync

Wait for the next vertical blank, or return the vertical blank counter value.

Library	Header File	Introduced	Documentation Date
libetc.lib	libetc.h	2.x	12/14/98

#### Syntax

int VSync( int *mode*)

Mode

### Explanation

Waits for vertical blank using the method specified by *mode*, as defined below.

#### Table 7-10

Mode	Operation	
0	Blocks until vertical sync is generated	
1	Returns time elapsed from the point VSync() processing is last completed when mode=1or n in horizontal sync units	
n (n>1)	Blocks from the point VSync() processing is last completed when mode=1 or n until n number of vertical syncs are generated.	
-n (n>0)	Returns absolute time after program boot in vertical sync interval units.	

Vsync() may generate a timeout if long blocking periods are specified. To prevent deadlocks, rather than using Vsync() to block for an especially long time (say more than 4 vertical blank periods), have your program poll VSync(-1) in a loop instead.

### **Return value**

Mode value is as listed below.

Table 7-11

Mode	Return value
mode>=0	Time elapsed from the point that Vsync() processing is last completed when mode=1 or n (horizontal blanking units)
mode<0	Time elapsed after program boot (vertical blanking units)

#### See also

DrawSync(), VSyncCallback()

## VSyncCallback

Define a function to be executed during each vertical blank period.

Library	Header File	Introduced	Documentation Date
libetc.lib	libetc.h	2.x	12/14/98

#### **Syntax**

## void VSyncCallback(

void (\*func)())

Pointer to callback function

#### Explanation

Specifies that the routine at address *func* should be executed at the start of the vertical blank interrupt. If *func* is 0, then any previous callback routine is disabled.

Subsequent interrupts are masked inside *func*. Therefore, it is necessary to return quickly after performing necessary processes using *func*.

Although the specified function is called during an interrupt, it is not the actual interrupt handler. It should be written as a normal subroutine that are called by the main interrupt handler.

#### See also

VSync(), DrawSyncCallback()

## addVector

Add vectors.

Library	Header File	Introduced	Documentation Date
libgpu.lib	libgpu.h	2.x	12/14/98

### Syntax

addVector(v0, v1)

### Arguments

*v0*, *v1* Pointers to vectors

### Explanation

Adds v1 to the vector v0, and stores the result in v0.

Since it is a macro, there is no dependence on the vector type.

### See also

applyVector(), copyVector()

## applyVector

Apply arithmetic operation to a vector.

Library	Header File	Introduced	Documentation Date
libgpu.lib	libgpu.h	3.4	12/14/98

### Syntax

applyVector(\*v, x, y, z, op)

### Arguments

V	Pointer to vector
Х,У,Z	Coordinate value
ор	Operator

### Explanation

Performing the operation specified on vector v, x, y, z and op

applyVector (v, 2, 4, 8, +=)

is equivalent to:

V->VX += 2, V-> VX+= 4, V-> VX += 8

applyVector is a macro, so there is no dependence on the vector model.

#### See also

addVector(), copyVector()

## copyVector

Copy vectors.

Library	Header File	Introduced	Documentation Date
libgpu.lib	libgpu.h	2.x	12/14/98

## Syntax

copyVector(v0, v1)

### Arguments

v0, v1

Vector pointer

#### Explanation

Copies vector v1 to v0.

copyVector is a macro, so there is no dependence on the vector type.

#### See also

addVector(), applyVector()

## dumpMatrix

Display matrix contents.

Library	Header File	Introduced	Documentation Date
libgpu.lib	libgpu.h	4.3	12/14/98

#### Syntax

dumpMatrix(x)

## Arguments

Х

pointer to matrix

#### Explanation

Displays the contents of the matrix pointed to by x. If SetDumpFnt() is called, the output is displayed to the screen. Otherwise, the output is sent to stdout.

#### See also

SetDumpFnt(), dumpRECT(), dumpVector(), dump...()

## dumpRECT

Display contents of a rectangle.

Library	Header File	Introduced	Documentation Date
libgpu.lib	libgpu.h	4.3	12/14/98

#### **Syntax**

dumpRECT(r)

### Arguments

r

pointer to RECT

#### Explanation

Displays the contents of the RECT structure pointed to by *r*. If SetDumpFnt() is called, the output is displayed to the screen. Otherwise, the output is sent to stdout.

Since this is a macro, it does not depend on the vector type.

### See also

SetDumpFnt(), dumpMatrix(), dumpVector(), dump...()

## dumpVector

Display contents of vector

Library	Header File	Introduced	Documentation Date
libgpu.lib	libgpu.h	4.3	12/14/98

#### Syntax

dumpVector(str, v)

## Arguments

str	string to be displayed
V	pointer to vector

## Explanation

This macro displays the contents of the vector pointed to by v. If SetDumpFnt() is called, the output is displayed to the screen. Otherwise, the output is sent to stdout.

## See also

SetDumpFnt(), dumpRECT(), dumpVector(), dump...()

## dump...

Display contents of a primitive.

Library	Header File	Introduced	Documentation Date
libgpu.lib	libgpu.h	4.3	12/14/98

### Syntax

dumpWH(p)	Displays w, h of primitive.
dumpXY0(p)	Displays x0, y0 of primitive.
dumpXY2(p)	Displays x0, x1, y0, y1 of primitive.
dumpXY3(p)	Displays x0-x2, y0-y2 of primitive.
dumpXY4(p)	Displays x0-x3, y0-y3 of primitive.
dumpUV0(p)	Displays u0, v0 of primitive.
dumpUV3(p)	Displays u0-u2, v0-v2 of primitive.
dumpUV3(p)	Displays u0-u3, v0-v3 of primitive.
dumpRGB0(p)	Displays r0, g0, b0 of primitive.
dumpRGB1(p)	Displays r0, r1, g0, g1, b0, b1 of primitive.
dumpRGB2(p)	Displays r0-r2, g0-g2, b0-b2 of primitive.
dumpRGB3(p)	Displays r0-r3, g0-g3, b0-b3 of primitive.

#### Explanation

Displays the contents of the primitive pointed to by p. If SetDumpFnt() is called, the output is displayed to the screen. Otherwise, the output is sent to stdout.

Since these are macros, they do not depend on the primitive type.

### See also

SetDumpFnt()

## setClut

Set CLUT for primitive.

Library	Header File	Introduced	Documentation Date
libgpu.lib	libgpu.h	4.3	12/14/98

### Syntax

setClut(p, x, y)

## Arguments

р	pointer to primitive
х, у	CLUT frame buffer address

## Explanation

The texture CLUT ID specified by the parameters is set in the clut member of primitive p.

Since this is a macro, it does not depend on the primitive type. For the CLUT address, the x component must be a multiple of 16.

#### See also

DumpClut(), GetClut(), LoadClut()

## setRECT

Set rectangular area.

Library	Header File	Introduced	Documentation Date
libgpu.lib	libgpu.h	2.x	12/14/98

## Syntax

setRECT(r, x, y, w, h)

## Arguments

r	Pointer to RECT structure
х, у	Upper left point of rectangular area
w, h	Size of rectangular area

### Explanation

This macro sets the *x*, *y*, *w*, and *h* values of the RECT structure *r*.

## See also

dumpRECT()

# setRGB0, setRGB1, setRGB2, setRGB3

Initialize RGB fields of a primitive.

Library	Header File	Introduced	Documentation Date
libgpu.lib	libgpu.h	2.x	12/14/98
Syntax			
setRGB0(p, r0, g0, b0) setRGB1(p, r1, g1, b1)	Initialize <i>r0</i> , <i>g0</i> , and <i>b0</i> f Initialize <i>r1</i> , <i>g1</i> , and <i>b1</i> f		
setRGB2(p, r2, g2, b2)	Initialize $r^2$ , $g^2$ , and $b^2$ f		
setRGB3(p, r3, g3, b3)	Initialize <i>r</i> 3, <i>g</i> 3, and <i>b</i> 3 f	ields	
Arguments			
p	Pointer to primitive		
r, g, b	RGB members of primit	ve	
Explanation			
These macros set the values for the RGB members of the primitive <i>p</i> .			

These are macros, so there is no dependence on the primitive type.

## setTPage

Set texture page for primitive.

Library	Header File	Introduced	Documentation Date
libgpu.lib	libgpu.h	4.3	12/14/98

## Syntax

setTPage(p, tp, abr, x, y)

### Arguments

р	pointer to primitive
tp	texture mode
	0: 4bitCLUT
	1: 8bitCLUT
	2:16bitDlrect
abr	semi-transparency rate
	0: 0.5 x Back + 0.5 x Forward
	1: 1.0 x Back + 1.0 x Forward
	2: 1.0 x Back - 1.0 x Forward
	3: 1.0 x Back + 0.25 x Forward
х, у	texture page address

### Explanation

The texture page specified by the parameters is set in the *tpage* member of primitive p.

Since this is a macro, it does not depend on the primitive type.

### See also

GetTPage(), SetDrawTPage(), LoadTPage()

# setUV0, setUV3, setUV4

Set the *u* and *v* members of a primitive.

Library	Header File	Introduced	Documentation Date
libgpu.lib	libgpu.h	2.x	12/14/98

### Syntax

setUV0(*p, u0, v0)	Set u0 and v0
setUV3(*p, u0, v0, u1, v1, u2, v2)	Set <i>u0-u2</i> and <i>v0-v2</i>
setUV4(*p, u0, v0, u1, v1, u2, v2, u3, v3)	Set <i>u0-u3</i> and <i>v0-v3</i>
Arguments	

p	Pointer to primitive	
U, V	UV members of primitive	

#### Explanation

These macros set the values of the appropriate UV fields of the primitive *p*.

These are C preprocessor macros and can be used with any primitive or structure with the appropriate fields.

#### See also

setUVWH()

## setUVWH

Set the *u*, *v* members of a primitive.

Library	Header File	Introduced	Documentation Date
libgpu.lib	libgpu.h	2.x	12/14/98

#### Syntax

setUVWH(\*p, u0, v0, w, h)

#### Arguments

р	Pointer to primitive
u0, v0	Upper left corner of primitive texture
w, h	Width and height of primitive texture

#### Explanation

This macro sets the *u*0, *v*0, *u*1, *v*1, *u*2, *v*2, *u*3, and *v*3 fields of a primitive structure to represent the corners of the rectangle specified by the input parameters.

It can be used with any primitive or structure with the appropriate fields; it cannot be used with sprite primitives.

#### See also

setUV0()

## setVector

Set the values of a vector.

Library	Header File	Introduced	Documentation Date
libgpu.lib	libgpu.h	2.x	12/14/98

### Syntax

setVector(\*v, x, y, z)

### Arguments

V	Pointer to a vector
X, Y, Z	Coordinate values

### Explanation

Sets the (x, y, z) values of a VECTOR or SVECTOR (defined in libgte).

#### See also

# setWH

Set the *w*,*h* members of a primitive.

Library	Header File	Introduced	Documentation Date
libgpu.lib	libgpu.h	2.x	12/14/98

### Syntax

setWH(\*p, w, h)

### Arguments

p	Pointer to primitive.
w, h	Width and height of primitive texture

### Explanation

Specifies the *w*,*h* members of a primitive (cannot be used with primitives which do not have *w*,*h* members).

### See also

setXYWH()

# setXY0, setXY2, setXY3, setXY4

Set the *x* and *y* parameters of a primitive.

Library	Header File	Introduced	Documentation Date
libgpu.lib	libgpu.h	2.x	12/14/98

### Syntax

setXY0(\*p, x0, y0) setXY2(\*p, x0, y0, x1, y1) setXY3(\*p, x0, y0, x1, y1, x2, y2) setXY4(\*p, x0, y0, x1, y1, x2, y2, x3, y3)

### Arguments

р	Pointer to primitive
х, у	x, y members of primitive

### Explanation

These macros set the values for the *x*, *y* members of the primitive. Because they are macros, there is no dependence on the primitive type.

#### See also

setXYWH()

## setXYWH

Set *x*, *y* members of a rectangular primitive.

Library	Header File	Introduced	Documentation Date
libgpu.lib	libgpu.h	4.3	12/14/98

### Syntax

setXYWH(p, x0, y0, w, h)

### Arguments

p	pointer to primitive
х0, у0	upper left point of primitive
w, h	width and height of primitive

#### Explanation

The coordinates of the rectangle defined by (x0, y0)-(x0 + w, y0 + h) are set in members (x0, y0).(x3, y3) of the primitive. This macro works with any primitive having (x0, y0).(x3, y3) members.

#### See also

setXY0(), setWH()

## Chapter 8: Basic Geometry Library Table of Contents

Structu	res	
	CRVECTOR3	8-5
	CRVECTOR4	8-6
	CVECTOR	8-7
	DIVPOLYGON3	8-8
	DIVPOLYGON4	8-9
	DVECTOR	8-10
	EVECTOR	8-11
	MATRIX	8-12
	POL3	8-13
	POL4	8-14
	QMESH	8-15
	RVECTOR	8-16
	SPOL	
		8-17
	SVECTOR	8-18
	TMESH	8-19
	VECTOR	8-20
Functio		
	ApplyMatrix	8-21
	ApplyMatrixLV	8-22
	ApplyMatrixSV	8-23
	ApplyRotMatrix	8-24
	ApplyRotMatrixLV	8-25
	ApplyTransposeMatrixLV	8-26
	AverageZ3	8-27
	AverageZ4	8-28
	catan	8-29
	CCOS	8-30
	Clip3F, Clip3FP, Clip3FT, Clip3FTP, Clip3G, Clip3GT, Clip3GTP	8-31
	Clip4F, Clip4FP, Clip4FT, Clip4FTP, Clip4G, Clip4GT, Clip4GTP	8-33
	cln	8-35
	ColorCol	8-36
	ColorDpg	8-37
	ColorMatCol	8-38
	ColorMatDpg	8-39
		8-40
	CompMatrix	
	CompMatrixLV	8-41
	csin	8-42
	csqrt	8-43
	DivideF3, DivideF4, DivideFT3, DivideFT4, DivideG3, DivideG4, DivideGT3, DivideGT4	
	DpqColor	8-46
	DpqColor3	8-47
	DpqColorLight	8-48
	EigenMatrix	8-49
	gteMIMefunc	8-50
	InitClip	8-51
	InitGeom	8-52
	Intpl	8-53
	InvSquareRoot	8-54
	IsldMatrix	8-55
	LightColor	8-56
	LoadAverage0	8-57
	LoadAverage12	8-58
	LoadAverageByte	8-59
		5 00

LoadAverageCol	8-60
LoadAverageShort0	8-61
LoadAverageShort12	8-62
LocalLight	8-63
Lzc	8-64
MatrixNormal	8-65
MatrixNormal_0	8-66
MatrixNormal_1	8-67
MatrixNormal_2	8-68
MulMatrix	8-69
MulMatrixO	8-70
MulMatrix2	8-71
MulRotMatrix	8-72
MulRotMatrixO	8-73
NormalClip	8-74
NormalColor, NormalColor_nom	8-75
NormalColor3, NormalColor3_nom	8-76
NormalColorCol, NormalColorCol_nom	8-77
NormalColorCol3, NormalColorCol3_nom	8-78
NormalColorDpq, NormalColorDpq_nom	8-79
NormalColorDpq3, NormalColorDpq3_nom	8-80
otz2p	8-81
OuterProduct0	8-82
OuterProduct12	8-83
p2otz	8-84
pers_map Decord inc	8-85
PhongLine RepMatrix	8-86
PopMatrix PushMatrix	8-87 8-88
ratan2	8-89
rcos	8-90
RCpolyF3, RCpolyFT3, RCpolyG3, RCpolyGT3	8-90
RCpolyF4, RCpolyFT4, RCpolyG4, RCpolyGT4	8-92
ReadColorMatrix	8-93
ReadGeomOffset	8-94
ReadGeomScreen	8-95
ReadLightMatrix	8-96
ReadRGBfifo	8-97
ReadRotMatrix	8-98
ReadSXSYfifo	8-99
ReadSZfifo3	8-100
ReadSZfifo4	8-101
RotAverage3, RotAverage3_nom	8-102
RotAverage4	8-103
RotAverageNclip3	8-104
RotAverageNclip3_nom	8-105
RotAverageNclip4	8-106
RotAverageNclipColorCol3	8-107
RotAverageNclipColorCol3_nom	8-108
RotAverageNclipColorDpq3	8-109
RotAverageNclipColorDpq3_nom	8-110
RotColorDpq	8-111
RotColorDpq_nom	8-112
RotColorDpq3	8-113
RotColorDpq3_nom	8-114
RotColorMatDpq	8-115
RotMatrix	8-116

RotMatrix_gte	8-118
RotMatrixC	8-119
RotMatrixX	8-120
RotMatrixY	8-121
RotMatrixYXZ_gte	8-122
RotMatrixZ	8-123
RotMatrixZYX_gte	8-124
RotMeshH	8-125
RotMeshPrimQ_T	8-126
RotMeshPrimR	8-127
RotMeshPrimS	8-128
RotNclip3	8-129
RotNclip3_nom	8-130
RotNclip4	8-131
RotPMD	8-132
RotPMD_SV	8-133
RotRMD	8-134
RotRMD_SV	8-135
RotSMD	8-136
RotSMD_SV	8-137
RotTrans	8-138
RotTrans_nom	8-139
RotTransPers	8-140
RotTransPers_nom	8-141
RotTransPers3	8-142
RotTransPers3_nom	8-143
RotTransPers3N	8-144
RotTransPers4	8-145
RotTransPers4_nom	8-146
RotTransPersN	8-147
RotTransSV	8-148
rsin	8-149
ScaleMatrix	8-150
ScaleMatrixL	8-151
SetBackColor	8-152
SetColorMatrix	8-153
SetFarColor	8-154
SetFogFar SetFogNoor	8-155
SetFogNear	8-156
SetFogNearFar SetGeomOffset	8-157 8-158
SetGeomScreen	8-159
SetLightMatrix	8-160
SetMulMatrix	8-161
SetMulRotMatrix	8-162
SetRGBcd	8-163
SetRotMatrix	8-164
SetTransMatrix	8-165
SquareO	8-166
Square12	8-167
SquareRoot0	8-168
SquareRoot12	8-169
SquareSLO	8-170
SquareSL12	8-171
SquareSS0	8-172
SquareSS12	8-173
SubPol3	8-174

SubPol4	8-175
TransMatrix	8-176
TransposeMatrix	8-177
TransRotPers	8-178
TransRotPers3	8-179
TransRot_32	8-180
VectorNormal	8-181
VectorNormalS	8-182
VectorNormalSS	8-183

# **CRVECTOR3**

Triangular recursive vector data.

Library	Header File	Introduced	Documentation Date
libgte.lib	libgte.h	3.0	12/14/98

### Structure

typedef struct {	
<b>RVECTOR</b> r01, r12, r20;	Division vertex vector data
<b>RVECTOR</b> *r0, *r1, *r2;	Pointer to division vector data
u_long *rtn;	Pointer to return address for assembler
} CRVECTOR3;	

### See also

RCpolyF3()

# **CRVECTOR4**

Quadrilateral recursive vector data.

Library	Header File	Introduced	Documentation Date
libgte.lib	libgte.h	3.0	12/14/98

### Structure

typedef struct {
 RVECTOR r01, r02, r31, r32, rc;
 RVECTOR \*r0, \*r1, \*r2, \*r3;
 u\_long \*rtn;
} CRVECTOR4;

Division vertex vector data Pointer to division vertex vector data Pointer to return address for assembler

### See also

RCpolyF4()

# **CVECTOR**

Character vector.

Library	Header File	Introduced	Documentation Date
libgte.lib	libgte.h	2.x	12/14/98

### Structure

typedef struct {	
<b>u_char</b> r, g, b;	Color palette
u_char cd;	GPU code
};	

See also

# **DIVPOLYGON3**

Triangular division buffer.

Library	Header File	Introduced	Documentation Date
libgte.lib	libgte.h	3.0	12/14/98

### Structure

typedef struct {	
u_long ndiv;	Number of divisions
u_long pih, piv;	Clip area specification (display screen resolution)
u_short clut;	CLUT
u_short <i>tpage;</i>	Texture page
CVECTOR rgbc;	Code + RGB color
u_long *ot;	Pointer to OT
<b>RVECTOR</b> <i>r</i> 0, <i>r</i> 1, <i>r</i> 2;	Division vertex vector data
CRVECTOR3 cr[5];	Triangular recursive vector data
} DIVPOLYGON3;	

### See also

DivideF3(), RCpolyF3()

# **DIVPOLYGON4**

Quadrilateral recursive vector data.

Library	Header File	Introduced	Documentation Date
libgte.lib	libgte.h	3.0	12/14/98

### Structure

typedef struct {	
u_long ndiv;	Number of divisions
u_long pih, piv;	Clip area specification (display screen's resolution)
u_short clut;	CLUT
u_short <i>tpage;</i>	Texture page
CVECTOR rgbc;	Code + RGB color
u_long *ot;	Pointer to OT
<b>RVECTOR</b> <i>r0, r1, r2, r3;</i>	Division vertex vector data
CRVECTOR4 cr[5];	Quadrilateral recursive vector data
} DIVPOLYGON4;	

### See also

DivideF4(), RCpolyF4()

# **DVECTOR**

2D vector.

Library	Header File	Introduced	Documentation Date
libgte.lib	libgte.h	3.0	12/14/98

### Structure

typedef struct {
 short vx, vy;

Vector coordinates

### See also

} DVECTOR;

RotMeshH(), RotTransPers3N(), RotTransPersN()

# **EVECTOR**

Clip vector data.

Library	Header File	Introduced	Documentation Date
libgte.lib	libgte.h	3.0	12/14/98

### Structure

typedef struct {	
SVECTOR v;	Local object 3D vertex
VECTOR sxyz;	Screen 3D vertex
<b>DVECTOR</b> sxy;	Screen 2D vertex
CVECTOR rgb;	Color palette
short txuv, pad;	Texture mapping data
long chx, chy;	Clip area data
} EVECTOR;	

### See also

Clip3F(), Clip4F(), InitClip()

# MATRIX

Matrix.

Library	Header File	Introduced	Documentation Date
libgte.lib	libgte.h	2.x	12/14/98

Structure
-----------

```
struct MATRIX {
```

```
short m[3][3];3 x 3 matrix coefficient valuelong t[3];Parallel transfer volume
```

};

### Explanation

Specifies each component on the MATRIX m[i][j]. Specifies the transfer volume after conversion on the MATRIX t [I]. Pay attention to the differing word lengths on m and t.

The GTE essentially performs the following multiply and accumulate calculations from the MATRIX structure.

a) RotTrans system function (function group which does not perform coordinate conversion). Performs only basic matrix calculations and vector addition.

MATRIX	m	
SVECTOR	xi	
SVECTOR	ХО	
[xo.vx] [m	n.m[0][0] m.m[0][1] m.m[0][2] ] [ xi.vx ] [m.t[0]	٦
xo.vy   =   m	n.m[1][0] m.m[1][1] m.m[1][2]     xi.vy  + m.t[1]	
[xo.vz ] [m	n.m[2][0] m.m[2][1] m.m[2][2]	

b) RotTransPers system function (function group which performs coordinate conversion). In addition to the (a) calculation, perspective conversion (division by *z*) is performed at the same time.

MATRIX	m	
SVECTOR	xi	
SVECTOR	ХО	
SVECTOR	x2	
long	h	
[xo.vx	Гт.т[0][0] т.т[0][1] т.т[0][2] ] Г хі.vх ]	[m.t[0] ]
xo.vy  =	m.m[1][0] m.m[1][1] m.m[1][2]     xi.vy  +	m.t[1]
[xo.vz]	Lm.m[2][0] m.m[2][1] m.m[2][2] 」 L xi.vz 」	Lm.t[2]

x2.vx = (h\*x0.vx) / x0.vzx2.vy = (h\*y0.vy) / x0.vz

#### See also

# POL3

Triangle polygon.

Library	Header File	Introduced	Documentation Date
libgte.lib	libgte.h	2.x	12/14/98

### Structure

struct POL3 {	
<b>short</b> s <i>xy[3][2];</i>	Screen coordinates
<b>short</b> s <i>z</i> [3][2];	Screen coordinates
short uv[3][2];	Texture coordinates
<b>short</b> <i>rgb[3][3];</i>	RGB value
short code;	Code (F3 = 1, FT3 = 2, G3 = 3, GT3 = 4)
};	

# See also

SubPol3()

# POL4

Four-sided polygon.

Library	Header File	Introduced	Documentation Date
libgte.lib	libgte.h	2.x	12/14/98

### Structure

struct POL4 {	
<b>short</b> sxy[4][2];	Screen coordinates
<b>short</b> sz[4][2];	Screen coordinates
<b>short</b> <i>uv[4][2];</i>	Texture coordinates
<b>short</b> <i>rgb[4][3];</i>	RGB value
short code;	Code ( $F4 = 5$ , $FT4 = 6$ , $G4 = 7$ , $GT4 = 8$ )
۱.	

# };

## See also

SubPol4()

# QMESH

Quadrilateral mesh

Library	Header File	Introduced	Documentation Date
libgte.lib	libgte.h	4.3	12/14/98

### Structure

typedef struct {	
SVECTOR *v;	pointer to shared vertex coordinates array
SVECTOR *n;	pointer to shared normal array
SVECTOR *u;	pointer to shared texture coordinates array
CVECTOR *c;	pointer to shared color data array
u_long <i>lenv</i> ;	vertex length (horizontal)
u_long <i>lenh;</i>	vertex length (vertical)
}QMESH;	
See also	

#### See also

RotMeshPrimQ\_T()

# **RVECTOR**

Division vertex vector data.

Library	Header File	Introduced	Documentation Date
libgte.lib	libgte.h	3.0	12/14/98

Structure	
typedef struct {	
SVECTOR <i>v</i> ;	Local object 3D vertex
<b>u_char</b> <i>uv[2];</i>	Texture mapping data
u_short pad;	
<b>CVECTOR</b> c;	Vertex color palette
<b>DVECTOR</b> sxy;	Screen 2D vertex
u_long sz;	Clip Z-data
} RVECTOR;	

### See also

RCpolyF3(), RCpolyF4()

# SPOL

Vertex information.

Library	Header File	Introduced	Documentation Date
libgte.lib	libgte.h	2.x	12/14/98

### Structure

struct SPOL {	
short xy[3];	XY coordinates
short uv[2];	UV coordinates
short rgb[3];	RGB value
};	

### See also

SubPol3(), SubPol4()

# **SVECTOR**

Short vector.

Library	Header File	Introduced	Documentation Date
libgte.lib	libgte.h	2.x	12/14/98

### Structure

```
struct SVECTOR {
    short vx, vy, vz;
    short pad;
};
```

Vector coordinates System reserved

See also

# TMESH

Triangle mesh.

Library	Header File	Introduced	Documentation Date
libgte.lib	libgte.h	2.x	12/14/98

### Structure

struct TMESH {		
SVECTOR *v;	Pointer to vertex string	
SVECTOR *n;	Pointer to normal string	
SVECTOR *u;	Pointer to texture string	
CVECTOR *c;	Pointer to RGB string	
u_long len;	Mesh length	
};	Ū.	
<b>a</b> 1		

#### See also

RotMeshPrimR...(), RotMeshPrimS...()

# VECTOR

Vector.

Library	Header File	Introduced	Documentation Date
libgte.lib	libgte.h	2.x	12/14/98

### Structure

### struct VECTOR {

	long vx, vy, vz; long pad;	Vector coordinates System reserved
};	iong pau,	Oystern reserved

See also

## **ApplyMatrix**

Multiply a vector by a matrix.

Library	Header File	Introduced	Documentation Date
libgte.lib	libgte.h	3.0	12/14/98

#### **Syntax**

#### VECTOR \*ApplyMatrix( MATRIX \*m, SVECTOR \*v0, VECTOR \*v1)

Pointer to matrix to be multiplied (input) Pointer to short vector (input) Pointer to vector (output)

#### Explanation

Multiplies the matrix m by the short vector v0 beginning with the rightmost end. The vector is in effect rotated and then translated.

The result is saved in the vector v1. The function destroys the constant rotation matrix.

m -> m [i] [j]	: (1, 3, 12)
v0 -> vx, vy, vz	: (1, 15, 0)
v1 -> vx, vy, vz	: (1, 31, 0)

### **Return value**

v1.

### See also

ApplyMatrixLV(), ApplyMatrixSV(), ApplyRotMatrix(), ApplyRotMatrixLV(), ApplyTransposeMatrixLV()

# **ApplyMatrixLV**

Multiply a vector by a matrix.

Library	Header File	Introduced	Documentation Date
libgte.lib	libgte.h	3.0	12/14/98

#### **Syntax**

VECTOR *ApplyMatrixLV(	
MATRIX *m,	Pointer to matrix to be multiplied (input)
VECTOR *v0,	Pointer to vector (input)
VECTOR *v1)	Pointer to vector (output)

### Explanation

Multiplies matrix m by vector v0 beginning from the rightmost end. The result is saved in vector v1. It is a 16 x 32 bit multiplier which uses the GTE. It destroys the constant rotation matrix.

m -> m [i] [j]	: (1, 3, 12)
v0 -> vx, vy, vz	: (1, 31, 0)
v1 -> vx, vy, vz	: (1, 31, 0)

### **Return value**

v1

### See also

ApplyMatrix(), ApplyMatrixSV(), ApplyRotMatrix(), ApplyRotMatrixLV(), ApplyTransposeMatrixLV()

# **ApplyMatrixSV**

Multiply a vector by a matrix.

Library	Header File	Introduced	Documentation Date
libgte.lib	libgte.h	3.0	12/14/98

### Syntax

SVECTOR *ApplyMatrixSV(	
MATRIX *m,	Pointer to matrix to be multiplied (input)
SVECTOR *v0,	Pointer to short vector (input)
SVECTOR *v1)	Pointer to short vector (output)

### Explanation

Multiplies matrix m by short vector v0 beginning at the rightmost end. The result is saved in the short vector v1. This function destroys the rotation matrix.

m -> m [i] [j]	: (1, 3, 12)
v0 -> vx, vy, vz	: (1, 15, 0)
v1 -> vx, vy, vz	: (1, 15, 0)

### **Return value**

v1

### See also

ApplyMatrix(), ApplyMatrixLV(), ApplyRotMatrix(), ApplyRotMatrixLV(), ApplyTransposeMatrixLV()

# **ApplyRotMatrix**

Multiply a vector by a constant rotation matrix.

Library	Header File	Introduced	Documentation Date
libgte.lib	libgte.h	3.0	12/14/98

### Syntax

VECTOR *ApplyRotMatrix(		
SVECTOR *v0,		
VECTOR *v1)		

Pointer to short vector (input) Pointer to vector (output)

### Explanation

Multiplies a constant rotation matrix by short vector v0 beginning at the rightmost end. The result is saved in vector v1.

v0 -> vx, vy, vz	: (1, 15, 0)
v1 -> vx, vy, vz	: (1, 31, 0)

### **Return value**

v1

### See also

ApplyMatrix(), ApplyMatrixLV(), ApplyMatrixSV(), ApplyRotMatrixLV(), ApplyTransposeMatrixLV()

# ApplyRotMatrixLV

Multiply a vector by a constant rotation matrix.

Library	Header File	Introduced	Documentation Date
libgte.lib	libgte.h	3.0	12/14/98

### Syntax

VECTOR *ApplyRotMatrixLV(
VECTOR *v0,
VECTOR *v1)

Pointer to long vector (input) Pointer to vector (output)

### Explanation

Multiplies a constant rotation matrix by long vector v0 beginning at the rightmost end. The result is saved in vector v1.

v0 -> vx, vy, vz	: (1, 31, 0)	
v1 -> vx, vy, vz	: (1, 31, 0)	

### **Return value**

v1

### See also

ApplyMatrix(), ApplyMatrixLV(), ApplyMatrixSV(), ApplyRotMatrix(), ApplyTransposeMatrixLV()

# **ApplyTransposeMatrixLV**

Multiply a vector by a matrix.

Library	Header File	Introduced	Documentation Date
libgte.lib	libgte.h	3.2	12/14/98

### Syntax

MATRIX *m,	Pointer to matrix to be multiplied
VECTOR *v0,	Pointer to vector (input)
VECTOR *v1)	Pointer to vector (output)

### Explanation

Multiplies a transposed matrix by vector v0 beginning at the rightmost end. The result is saved in vector v1.

m -> m [i] [j]	: (1, 3, 12)
v0 -> vx, vy, vz	: (1, 31, 0)
v1 -> vx, vy, vz	: (1, 31, 0)

#### **Return value**

v1

### See also

ApplyMatrix(), ApplyMatrixLV(), ApplyMatrixSV(), ApplyRotMatrix(), ApplyRotMatrixLV()

# AverageZ3

Average three values.

Library	Header File	Introduced	Documentation Date
libgte.lib	libgte.h	3.0	12/14/98

### Syntax

### long AverageZ3(

long sz0, long sz1, long sz2) Input values

### Explanation

Calculates an average of three values *sz0*, *sz1*, and *sz2*.

sz0, sz1, sz2	: (0, 16, 0)
Return value	: (0, 16, 0)

### Return value

Average of 1/4 of three values sz0, sz1, and sz2.

### See also

AverageZ4()

# AverageZ4

Average four values.

Library	Header File	Introduced	Documentation Date
libgte.lib	libgte.h	3.0	12/14/98

### Syntax

#### long AverageZ4(

long sz0, long sz1, long sz2, long sz3) Input values

### Explanation

Calculates an average of four values sz0, sz1, sz2, and sz3.

sz0, sz1, sz2, sz3	: (0, 16, 0)
Return value	: (0, 16, 0)

### Return value

1/4 of the average of four values sz0, sz1, sz2, and sz3.

#### See also

AverageZ3()

## catan

Compute arctangent of an angle within 180 degrees.

Value

Library	Header File	Introduced	Documentation Date
libgte.lib	libgte.h	3.0	12/14/98

#### **Syntax**

int catan( int a)

### Explanation

Uses PlayStation format (where 4096 = 360 degrees = 2pai) to find the arctan (between -90 and +90 degrees, -pai/2...pai/2) of *a*.

a : (1, 19, 12)

#### **Return value**

atan (a) : (1, 19, 12)

### See also

ratan2(), ccos(), csin()

### ccos

Compute cosine of an angle.

Library	Header File	Introduced	Documentation Date
libgte.lib	libgte.h	3.0	12/14/98

#### Syntax

int ccos( int a)

Angle (in PlayStation format)

### Explanation

Finds the cosine function of the angle (in PlayStation format) (4096 = 360 degrees = 2 pai) using fixed point math (where 4096 = 1.0).

Compared to rcos(), ccos() is slower and takes up less space

a : PlayStation format (4096 = 360 degrees = 2pai)

#### **Return value**

cos (a) : (1, 19, 12)

### See also

rcos(), csin(), catan()

# Clip3F, Clip3FP, Clip3FT, Clip3FTP, Clip3G, Clip3GT, Clip3GTP

Three-vertex clipping functions.

#### Syntax

Flat-shaded, no perspective transformation. long Clip3F(SVECTOR \*v0, SVECTOR \*v1, SVECTOR \*v2, EVECTOR \*\*evmx)

Flat-shaded, with perspective transformation long Clip3FP(SVECTOR \*v0, SVECTOR \*v1, SVECTOR \*v2, EVECTOR \*\*evmx)

Flat-shaded, textured, no perspective transformation long Clip3FT(SVECTOR \*v0, SVECTOR \*v1, SVECTOR \*v2, short \*uv0, short \*uv1, short \*uv2, EVECTOR \*\*evmx)

Flat-shaded, textured, with perspective transformation **long Clip3FTP(SVECTOR** \*v0, **SVECTOR** \*v1, **SVECTOR** \*v2, **short** \*uv0, **short** \*uv1, **short** \*uv2, **EVECTOR** \*\*evmx) Gouraud-shaded, no perspective transformation **long Clip3G(SVECTOR** \*v0, **SVECTOR** \*v1, **SVECTOR** \*v2, **CVECTOR** \*rgb0, **CVECTOR** \*rgb1, **CVECTOR** \*rgb2, **EVECTOR** \*\*evmx)

Gouraud-shaded, with perspective transformation long Clip3GP(SVECTOR \*v0, SVECTOR \*v1, SVECTOR \*v2, CVECTOR \*rgb0, CVECTOR \*rgb1, CVECTOR \*rgb2, EVECTOR \*\*evmx)

Gouraud-shaded, textured, no perspective transformation long Clip3GT(SVECTOR \*v0, SVECTOR \*v1, SVECTOR \*v2, short \*uv0, short \*uv1, short \*uv2, CVECTOR \*rgb0, CVECTOR \*rgb1, CVECTOR \*rgb2, EVECTOR \*\*evmx;

Gouraud-shaded, textured, with perspective transformation long Clip3GTP(SVECTOR \*v0, SVECTOR \*v1, SVECTOR \*v2, short \*uv0, short \*uv1, short \*uv2, CVECTOR \*rgb0, CVECTOR \*rgb1, CVECTOR \*rgb2, EVECTOR \*\*evmx;

# Explanation

These functions clip a triangle having vertices *v0*, *v1*, and *v2* to six surfaces defined by InitClip(). Other input parameters are:

uv0, uv1, uv2:	Pointers to texture coordinate vectors
rgb0, rgb1, rgb2:	Pointers to vertex color data

Effective output clip vector data is stored in *evmx*. The following members of *evmx* are returned depending on the particular function:

evmx[i] -> v	Local Object 3D Vertex (all functions)
evmx[i] -> sxyz	Screen 3D Vertex (all functions)
evmx[i] -> sxyz.pad	Fog effect interpolation value (P functions)
evmx[i] -> sxy	Screen 2D Vertex (P functions)
evmx[i] -> rgb	Vertex Color Data (G functions)
evmx[i] -> txuv	Texture Mapping Data (T functions)
evmx[i] -> chx	$chx = vz \times (hw/2)/h$ (all functions)
evmx[i] -> chy	$chy = vz \times (vw/2)/h$ (all functions)

These functions reserve the pointer arrays (20 pointer arrays = 80 bytes), including the work area.

# **Return value**

Output number of vertices.

### See also

Clip4F(), InitClip()

# Clip4F, Clip4FP, Clip4FT, Clip4FTP, Clip4G, Clip4GT, Clip4GTP

Four-vertex clipping functions.

#### Syntax

Flat-shaded, no perspective transformation. long Clip4F(SVECTOR \*v0, SVECTOR \*v1, SVECTOR \*v2, SVECTOR \*v3, EVECTOR\*\*evmx)

Flat-shaded, with perspective transformation long Clip4FP(SVECTOR \*v0, SVECTOR \*v1, SVECTOR \*v2, SVECTOR \*v3, EVECTOR \*\*evmx)

Flat-shaded, textured, no perspective transformation long Clip4FT(SVECTOR \*v0, SVECTOR \*v1, SVECTOR \*v2, SVECTOR \*v3, short \*uv0, short \*uv1, short \*uv2, short \*uv3, EVECTOR \*\*evmx)

Flat-shaded, textured, with perspective transformation **long Clip4FTP(SVECTOR** \*v0, **SVECTOR** \*v1, **SVECTOR** \*v2, **SVECTOR** \*v3, **short** \*uv0, **short** \*uv1, **short** \*uv2, **short** \*uv3, **EVECTOR** \*evmx) Gouraud-shaded, no perspective transformation **long Clip4G(SVECTOR** \*v0, **SVECTOR** \*v1, **SVECTOR** \*v2, **SVECTOR** \*v3, **CVECTOR** \*rgb0, **CVECTOR** \*rgb1, **CVECTOR** \*rgb2, **EVECTOR** \*evmx)

Gouraud-shaded, with perspective transformation long Clip4GP(SVECTOR \*v0, SVECTOR \*v1, SVECTOR \*v2, SVECTOR \*v3, CVECTOR \*rgb0, CVECTOR \*rgb1, CVECTOR \*rgb3, CVECTOR \*rgb2, EVECTOR \*\*evmx)

Gouraud-shaded, textured, no perspective transformation long Clip4GT(SVECTOR \*v0, SVECTOR \*v1, SVECTOR \*v2, SVECTOR \*v3, short \*uv0, short \*uv1, short \*uv2, short \*uv3, CVECTOR \*rgb0, CVECTOR \*rgb1, CVECTOR \*rgb2, CVECTOR \*rgb3, EVECTOR \*revmx;

Gouraud-shaded, textured, with perspective transformation long Clip4GTP(SVECTOR \*v0, SVECTOR \*v1, SVECTOR \*v2, SVECTOR \*v3, short \*uv0, short \*uv1, short \*uv2, short \*uv3, CVECTOR \*rgb0, CVECTOR \*rgb1, CVECTOR \*rgb2, CVECTOR \*rgb3, EVECTOR \*revmx;

### Explanation

These functions clip a quadrilateral (linked triangle) having vertices *v0, v1, v2,* and *v3* to six surfaces defined by InitClip(). Other input parameters are:

uv0, uv1, uv2, uv3:	Pointers to texture coordinate vectors
rgb0, rgb1, rgb2, rgb3:	Pointers to vertex color data

Effective output clip vector data is stored in *evmx*. The following members of *evmx* are returned depending on the particular function:

evmx[i] -> v	Local Object 3D Vertex (all functions)
evmx[i] -> sxyz	Screen 3D Vertex (all functions)
evmx[i] -> sxyz.pad	Fog effect interpolation value (P functions)
evmx[i] -> sxy	Screen 2D Vertex (P functions)
evmx[i] -> rgb	Vertex Color Data (G functions)
evmx[i] -> txuv	Texture Mapping Data (T functions)

evmx[i] -> chx	$chx = vz \times (hw/2)/h$ (all functions)
evmx[i] -> chy	$chy = vz \times (vw/2)/h$ (all functions)

These functions reserve the pointer arrays (20 pointer arrays = 80 bytes), including the work area.

# **Return value**

Output number of vertices.

# See also

Clip3F(), InitClip()

# cln

C logarithm function.

Library	Header File	Introduced	Documentation Date
libgte.lib	libgte.h	3.0	12/14/98

# Syntax

int cln( int a) Value

# Explanation

Uses fixed point math (where 4096 = 1.0) to find the fixed point natural logarithm.

a : (1, 19, 12)

# **Return value**

ln *(a)* : (1, 19, 12)

# See also

# ColorCol

Find a local color from a local light vector.

Library	Header File	Introduced	Documentation Date
libgte.lib	libgte.h	2.x	12/14/98

# Syntax

void ColorCol(	
VECTOR *v0,	Pointer to local light vector (input)
CVECTOR *v1,	Pointer to primary color vector (input)
CVECTOR *v2)	Pointer to color vector (output)

# Explanation

Calculates the following:

 $LC = BK + LCM \times v0$ 

 $v2 = v1 \times LC$  (product of multiplication)

<i>v0 -&gt;</i> vx, vy, vz	: (1, 19, 12)
<i>v1 -&gt;</i> r, g, b	:(0, 8, 0)
<i>v2 -&gt;</i> r, g, b	:(0, 8, 0)

### See also

ColorDpq(), ColorMatCol(), ColorMatDpq()

# ColorDpq

Find a local color from a local light vector, and perform depth cueing.

Library	Header File	Introduced	Documentation Date
libgte.lib	libgte.h	2.x	12/14/98

# Syntax

void ColorDpq(	
VECTOR *v0,	Pointer to local light vector (input)
CVECTOR *v1,	Pointer to primary color vector (input)
long p,	Interpolation value for depth cueing (input)
CVECTOR *v2)	Pointer to color vector (output)

### Explanation

Calculates the following:

 $LC = BK + LCM \times vO$ 

 $v2 = (1-p) \times v1 \times LC + p \times FC$ 

where  $v1 \times LC$  is the product of separate multiplication.

<i>v0</i> -> vx, vy, vz	: (1, 19, 12)
<i>vl</i> -> r, g, b	: (0, 8, 0)
p	: (0, 20, 12)
<i>v2</i> -> r, g, b	: (0, 8, 0)

# See also

ColorCol(), ColorMatCol(), ColorMatDpq()

# ColorMatCol

Find a color.

Library	Header File	Introduced	Documentation Date
libgte.lib	libgte.h	2.x	12/14/98

### Syntax

void ColorMatCol(	
SVECTOR *v0,	Pointer to normal vector (input)
CVECTOR *v1,	Pointer to primary color vector (input)
CVECTOR *v2,	Pointer to color vector (output)
long matc)	Material (output)

# Explanation

Performs the following calculations:

 $LLV = LLM \times v0$ 

LLV = LLV^ (2^matc)

 $LC = BK + LCM \times LLV$ 

 $v2 = v1 \times LC$  (separate multiplications)

<i>v0 -&gt;</i> vx, vy, vz	: (1, 3, 12)
<i>v1 -&gt;</i> r, g, b	: (0, 8, 0)
<i>v2 -&gt;</i> r, g, b	: (0, 8, 0)
matc	: (0, 32, 0)

### See also

ColorCol(), ColorDpq(), ColorMatDpq()

# ColorMatDpq

Find a color and perform depth cueing.

Library	Header File	Introduced	Documentation Date
libgte.lib	libgte.h	2.x	12/14/98

# Syntax

void ColorMatDpq(	
SVECTOR *v0,	Pointer to normal vector (input)
CVECTOR *v1,	Pointer to color vector (input)
long p,	Interpolation value for depth cueing (output)
CVECTOR *v2,	Pointer to color vector (output)
long matc)	Material (output)

# Explanation

Performs the following calculations:

$LLV = LLM \times v0$ $LLV = LLV^{(2^matc)}$ $LC = BK + LCM \times LLV$ $v2 = (1-p) \times v1 \times LC + p$	
v0 -> vx, vy, vz	: (1, 3, 12)
v1 -> r, g, b	: (0, 8, 0)
p	: (0, 20, 12)
v2 -> r, g, b	: (0, 8, 0)
matc	: (0, 32, 0)

# See also

ColorCol(), ColorDpq(), ColorMatCol()

# **CompMatrix**

Make a composite coordinate transformation matrix.

Library	Header File	Introduced	Documentation Date
libgte.lib	libgte.h	2.x	12/14/98

### Syntax

MATRIX *CompMatrix(	
MATRIX *m0, MATRIX *m1,	Pointer to matrix (input)
MATRIX *m2)	Pointer to matrix (output)

### Explanation

Makes a composite coordinate transformation matrix that includes parallel translation.

 $[m2 \rightarrow m] = [m0 \rightarrow m] \times [m1 \rightarrow m]$ 

 $(m2 \rightarrow t) = [m0 \rightarrow m] \times (m1 \rightarrow t) + (m0 \rightarrow t)$ 

However, the values of the elements of m1 -> t should be in the range (- $2^{15}$ ,  $2^{15}$ ).

<i>m0 -&gt;</i> m [i] [j]	: (1, 3, 12)
<i>m0 -&gt;</i> t [i]	: (1, 31, 0)
<i>m1 -&gt;</i> m [i] [j]	: (1, 3, 12)
<i>m1 -&gt;</i> t [i]	: (1, 15, 0)
<i>m2 -&gt;</i> m [i] [j]	: (1, 3, 12)
<i>m2 -&gt;</i> t [i]	: (1, 31, 0)

This function destroys a constant rotation matrix.

#### **Return value**

m2

#### See also

CompMatrixLV()

# CompMatrixLV

Make a composite coordinate transformation matrix.

Library	Header File	Introduced	Documentation Date
libgte.lib	libgte.h	3.6	12/14/98

# Syntax

MATRIX *CompMatrix(	
MATRIX *m0, MATRIX *m1,	Pointer to matrix (input)
MATRIX *m2)	Pointer to matrix (output)

# Explanation

Makes a composite coordinate transformation matrix that includes parallel translation.

[m2->m] = [m0->m] * [m1->m]	
(m2 - t) = [m0 - m] * (m1 - t) + (m0 - t)	
<i>m0</i> -> m [i] [j]	: (1, 3, 12)
<i>m0</i> -> t [i]	: (1, 31, 0)
<i>m1 -&gt;</i> m [i] [j]	: (1, 3, 12)
<i>m1 -&gt;</i> t [i]	: (1, 31, 0)
<i>m2</i> -> m [i] [j]	: (1, 3, 12)
<i>m2</i> -> t [i]	: (1, 31, 0)

This function destroys a rotation matrix.

### **Return value**

*m*2

# See also

CompMatrix()

# csin

C sine function.

Library	Header File	Introduced	Documentation Date
libgte.lib	libgte.h	3.0	12/14/98

#### Syntax

int csin( int a)

Angle (in PlayStation format)

### Explanation

Find the sine function of the angle (in PlayStation format) (4096 = 360 degrees = 2pai) using fixed point math (where 4096 = 1.0).

Compared to rsin(), csin() is slower and takes up less space.

a : PlayStation format (4096 = 360 degrees = 2pai)

#### Return value

sin *(a)* : (1, 19, 12)

# See also

rsin(), ccos(), catan()

# csqrt

C square root function.

Library	Header File	Introduced	Documentation Date
libgte.lib	libgte.h	3.0	12/14/98

#### **Syntax**

int csqrt(

int a)

Value

# Explanation

Uses fixed point math (where 4096 = 1.0) to find the fixed point square root.

This function is the same as SquareRoot12() except that it requires a smaller table memory area.

a : (1, 19, 12)

# **Return value**

sqrt (a) : (1, 19, 12)

# See also

SquareRoot0(), SquareRoot12(), InvSquareRoot()

# DivideF3, DivideF4, DivideFT3, DivideFT4, DivideG3, DivideG4, DivideGT3, DivideGT4

Polygon division functions.

Library	Header File	Introduced	Documentation Date
libgte.lib	libgte.h	3.0	12/14/98

#### Syntax

Flat triangle.

u\_long \*DivideF3(SVECTOR \*v0, SVECTOR \*v1, SVECTOR \*v2, CVECTOR \*rgbc, POLY\_F3 \*s, u\_long \*ot, DIVPOLYGON3 \*divp)

Flat quadrilateral.

u\_long \*DivideF4( SVECTOR \*v0, SVECTOR \*v1, SVECTOR \*v2, SVECTOR \*v3, CVECTOR \*rgbc, POLY\_F4 \*s, u\_long \*ot, DIVPOLYGON4 \*divp)

#### Flat textured triangle.

u\_long \*DivideFT3( SVECTOR \*v0, SVECTOR \*v1, SVECTOR \*v2, u\_long \*uv0, u\_long \*uv1, u\_long \*uv2, CVECTOR \*rgbc, POLY\_FT3 \*s, u\_long \*ot, DIVPOLYGON3 \*divp)

#### Flat textured quadrilateral.

u\_long \*DivideFT4( SVECTOR \*v0, SVECTOR \*v1, SVECTOR \*v2, SVECTOR \*v3, u\_long \*uv0, u\_long \*uv1, u\_long \*uv2, u\_long \*uv3, CVECTOR \*rgbc, POLY\_FT4 \*s, u\_long \*ot, DIVPOLYGON4 \*divp)

#### Gouraud-shaded triangle.

u\_long \*DivideG3( SVECTOR \*v0, SVECTOR \*v1, SVECTOR \*v2, CVECTOR \*rgb0, CVECTOR \*rgb1, CVECTOR \*rgb2, POLY\_G3 \*s, u\_long \*ot, DIVPOLYGON3 \*divp)

Gouraud-shaded quadrilateral.

u\_long \*DivideG4( SVECTOR \*v0, SVECTOR \*v1, SVECTOR \*v2, SVECTOR \*v3, CVECTOR \*rgb0, CVECTOR \*rgb1, CVECTOR \*rgb2, CVECTOR \*rgb3, POLY\_G4 \*s, u\_long \*ot, DIVPOLYGON4 \*divp)

Gouraud-shaded, textured triangle.

u\_long \*DivideGT3( SVECTOR \*v0, SVECTOR \*v1, SVECTOR \*v2, u\_long \*uv0, u\_long \*uv1, u\_long \*uv2, CVECTOR \*rgb0, CVECTOR \*rgb1, CVECTOR \*rgb2, POLY\_GT3 \*s, u\_long \*ot, DIVPOLYGON3 \*divp)

Gouraud-shaded textured quadrilateral.

u\_long \*DivideGT4( SVECTOR \*v0, SVECTOR \*v1, SVECTOR \*v2, SVECTOR \*v3, u\_long \*uv0, u\_long \*uv1, u\_long \*uv2, u\_long \*uv3, CVECTOR \*rgb0, CVECTOR \*rgb1, CVECTOR \*rgb2, CVECTOR \*rgb3, POLY\_GT4 \*s, u\_long \*ot, DIVPOLYGON4 \*divp)

### Explanation

Divides a polygon and registers the result to the OT.

v0 - v3 are pointers to the vertex coordinate vectors.

*uv0 – uv3*, for textured polygons, are pointers to the texture coordinate vectors.

*rgbc* is a pointer to a color vector + code.

s is a pointer to the GPU packet buffer address. It depends on the polygon type.

ot is a pointer to the OT entry

*divp* is a pointer to the division work area. You must set *divp->ndiv* to the desired number of divisions, and *divp->pih, divp->piv* to the display screen (clipping) resolution.

The *divp* -> *ndiv* values and division format are shown below:

Run-Time Library Reference

### Table 8-1: Division types

divp->ndiv	Number of divisions
1	2x2
2	4x4
3	8x8
4	16 x 16
5	32 x 32

rgb0 - rgb3, for Gouraud-sh

aded polygons, are pointers to color vectors. *rgb0:rgb0*+code

# **Return value**

Updated GPU packet buffer address.

# DpqColor

Interpolate a primary color vector and far color.

Library	Header File	Introduced	Documentation Date
libgte.lib	libgte.h	2.x	12/14/98

Syntax void DpqColor(	
CVECTOR *v0, long p, CVECTOR *v1)	Pointer to primary color vector (input) Interpolation value (input) Pointer to primary color vector (output)
Explanation	
Calculates $v1 = (1-p) x$	v0 + p x FC.
v0 -> r, g, b p v1 -> r, g, b	: (0, 8, 0) : (0, 20, 12) : (0, 8, 0)

# See also

DpqColor3(), DpqColorLight()

# DpqColor3

Interpolate three primary color vectors and far color.

Library	Header File	Introduced	Documentation Date
libgte.lib	libgte.h	2.x	12/14/98
			,

# Syntax

long p,	TOR *v1, CVECTOR *v2, TOR *v4, CVECTOR *v5)	Pointer to primary color vectors (input) Interpolation value (input) Pointer to color vectors (output)
Explanation		
Calculates:		
v3 = (1-p) x v0 + p x F	C	
v4 = (1-p) x v1 + p x Fe	C	
v5 = (1-p) x v2 + p x Fe	С.	
v0, v1, v2 -> r, g, b p v3, v4, v5 -> r, g, b		
See also		

DpqColor(), DpqColorLight()

# **DpqColorLight**

Interpolate the product from multiplication of a local color vector by primary color vector, and far color.

Library	Header File	Introduced	Documentation Date
libgte.lib	libgte.h	2.x	12/14/98

# Syntax

void DpqColorLight(	
SVECTOR *v0,	Pointer to local color vector (input)
CVECTOR *v1,	Pointer to primary color vector (input)
long p,	Interpolation value (input)
CVECTOR *v2)	Pointer to color vector (output)

### Explanation

Calculates v2 = (1-p) x (v1 x v0) + p x FC.

where  $v1 \times v0$  is a separate multiplication product.

<i>v0 -&gt;</i> vx, vy, vz	: (1, 3, 12)
v1 -> r, g, b	: (0, 8, 0)
p	: (0, 20, 12)
<i>v2 -&gt;</i> r, g, b	: (0, 8, 0)

# See also

DpqColor(), DpqColor3()

# **EigenMatrix**

Obtain the eigen matrix.

Library	Header File	Introduced	Documentation Date
libgte.lib	libgte.h	4.1	12/14/98

# Syntax

void EigenMatrix(	
MATRIX *m,	Input: rotation matrix
MATRIX *t)	Output: eigen matrix

# Explanation

The eigen matrix (ordered eigen vectors) corresponding to the input rotation matrix, m, is output to the matrix t.

The operation performed is shown below.

$$\begin{bmatrix} t \end{bmatrix}^{-1} \mathbf{x} \begin{bmatrix} m \end{bmatrix} \mathbf{x} \begin{bmatrix} t \end{bmatrix}^{-1} = \begin{bmatrix} 1 & 0 & 0 \\ 0 & \cos(\theta) & \sin(\theta) \\ 0 & -\sin(\theta) & \cos(\theta) \end{bmatrix}$$
  
$$\begin{array}{l} m \rightarrow m \begin{bmatrix} 1 \end{bmatrix} \begin{bmatrix} j \end{bmatrix} & \vdots \begin{pmatrix} 1, 3, 12 \\ \vdots & 1, 3, 12 \end{pmatrix}$$
  
$$t \rightarrow m \begin{bmatrix} 1 \end{bmatrix} \begin{bmatrix} j \end{bmatrix} & \vdots \begin{pmatrix} 1, 3, 12 \\ \vdots & 1, 3, 12 \end{pmatrix}$$

See also

*m* ->

# gteMIMefunc

Add a vertex data array to a differential data array multiplied by a coefficient.

Library	Header File	Introduced	Documentation Date
libgte.lib	libgte.h	2.x	12/14/98

#### Syntax

void gteMIMefunc(	
SVECTOR *otp,	Pointer to a vertex array
SVECTOR *dfp,	Pointer to a differential array
long n,	Number of vertex (differential) data
long p)	Weight (control) coefficient: (1, 19, 12)

### Explanation

Executes calculation of multiple interpolations using vertex data array and difference data array. The argument format is as follows:

*p* : (1, 19, 12)

otp, dfp optional

It operates at high speed in a similar way to the program given in the example below.

```
void gteMIMefunc (otp, dfp, n, p)
SVECTOR *otp, *dfp;
long n, p;
{
    int i;
    for (i = 0; i<n; i++) {
        (otp+i)->x+=((int)((dfp+i)->x) x p)>>12;
        (otp+i)->z+=((int)((dfp+i)->z) x p)>>12;
        }
}
```

See also

# InitClip

Initialize clipping parameter.

Library	Header File	Introduced	Documentation Date
libgte.lib	libgte.h	3.0	12/14/98

# Syntax

void InitClip(	
EVECTOR *evbfad,	Pointer to 16 clip vector data arrays
long hw,	Window width
long vw,	Window height
long h,	Projection distance from view point to screen
long near,	NearClip position
long far)	FarClip position

### Explanation

Sets parameters used for clipping.

The clip vector data array evbfad reserves 16 data arrays (176 words or 704 bytes).

# See also

Clip3F(), Clip4F()

# InitGeom

Initialize the geometry transform engine.

Library	Header File	Introduced	Documentation Date
libgte.lib	libgte.h	2.x	12/14/98

### **Syntax**

void InitGeom(void)

# Explanation

Initializes the GTE. It must be called whenever the basic geometry library is used.

### See also

# Intpl

Interpolate a vector and far color.

Library	Header File	Introduced	Documentation Date
libgte.lib	libgte.h	2.x	12/14/98
Syntax			
void Intpl( SVECTOR *v0, long p, CVECTOR *v1)	Pointer to vector (input) Interpolation value (input Pointer to vector (output		
Explanation			
Calculates $v1 = (1-p) x v$	0 + p x FC.		
<i>v0 -&gt;</i> vx, vy, vz p v1 -> r, g, b	: (1, 3, 12) : (0, 20, 12) : (0, 8, 0)		
See also			

# **InvSquareRoot**

Inverse square root.

Library	Header File	Introduced	Documentation Date
libgte.lib	libgte.h	2.x	12/14/98

### Syntax

void InvSquareRoot(	
long a,	Value
long *b,	Pointer to mantissa
long *c)	Pointer to exponent

### Explanation

Calculates 1/square root of a.

а	: (0, 32, 0)
b	: (0, 20, 12)
С	: (0, 32, 0)

If a > 0x7FFFFFF, a processor exception will occur.

### See also

csqrt(), SquareRoot12()

# **IsIdMatrix**

Judge distance from unit matrix.

Library	Header File	Introduced	Documentation Date
libgte.lib	libgte.h	4.1	12/14/98

#### **Syntax**

void IsIdMatrix(	
MATRIX *m)	Input matrix

# Explanation

Compares the input matrix m with the unit matrix. If the elements of matrix m are less than 20 away from the unit matrix, the function returns the value 1.

*m* -> m [i] [j] : (1, 3, 12)

# **Return value**

1 if the matrix is the unit matrix, else 0.

#### See also

# LightColor

Coordinate transformation using the local color matrix.

Library	Header File	Introduced	Documentation Date
libgte.lib	libgte.h	2.x	12/14/98

# Syntax

void LightColor( SVECTOR *v0, VECTOR *v1)	Pointer to vector (input) Pointer to vector (output)
Explanation	
Calculates v1=LCM x v0	. A limiter works on negative components of $v1$ when 0 is reached.
v0 -> vx, vy, vz v1 -> vx, vy, vz	: (1, 3, 12) : (0, 20, 12)

# See also

# LoadAverage0

Weighted average of two vectors.

Library	Header File	Introduced	Documentation Date
libgte.lib	libgte.h	3.0	12/14/98

# Syntax

void LoadAverage0(		
VECTOR *v0, VECTOR *v1,	Pointer to vectors (input)	
long $p0$ , long $p1$ ,	Weights (input)	
VECTOR *v2)	Pointer to vector (output)	

### Explanation

Returns the weighted average of two vectors v0 and v1 in v2 using weights of p0 and p1.

<i>v0</i> , <i>v1</i> -> vx, vy, vz	: (1, 31, 0)
p0, p1	: (1, 15, 0)
<i>v2 -&gt;</i> vx, vy, vz	: (1, 31, 0)

# See also

LoadAverage12(), LoadAverageByte(), LoadAverageCol(), LoadAverageShort0(), LoadAverageShort12()

# LoadAverage12

Weighted average of two vectors.

Library	Header File	Introduced	Documentation Date
libgte.lib	libgte.h	2.x	12/14/98

### Syntax

void LoadAverage12(	
<b>VECTOR</b> *v0, <b>VECTOR</b> *v1,	Pointer to vectors (input)
long $p0$ , long $p1$ ,	Weights (input)
VECTOR *v2)	Pointer to vector (output)

### Explanation

Finds the weighted average of two vectors v0 and v1 using weights of p0 and p1 after division by 4096 (1 in fixed point format) the results are returned in v2.

<i>v</i> 0, <i>v</i> 1 -> vx, vy, vz	: (1, 31, 0)
p0, p1	: (1, 3, 12)
<i>v2 -&gt;</i> vx, vy, vz	: (1, 31, 0)

### See also

LoadAverageO(), LoadAverageByte(), LoadAverageCol(), LoadAverageShortO(), LoadAverageShort12()

# LoadAverageByte

Find weighted average of two vectors.

Library	Header File	Introduced	Documentation Date
libgte.lib	libgte.h	3.0	12/14/98

# Syntax

void LoadAverageByte(		
u_char v0[2], u_char v1[2],	Vector (input)	
<b>long</b> <i>p</i> 0, <i>p</i> 1,	Weights (input)	
u_char v2[2])	Vector (output)	

### Explanation

Finds the weighted average of two vectors v0 and v1 using weights p0 and p1. The result is returned in v2 after division by 4096.

<i>vO</i> [i], <i>v1</i> [i]	: (0, 8, 0)
p0, p1	: (1, 3, 12)
<i>v2</i> [i]	: (0, 8, 0)

### See also

LoadAverage0(), LoadAverage12(), LoadAverageCol(), LoadAverageShort0(), LoadAverageShort12()

# LoadAverageCol

Find weighted average of two vectors.

Library	Header File	Introduced	Documentation Date
libgte.lib	libgte.h	3.0	12/14/98

# Syntax

void LoadAverageCol(	
u_char v0[3], u_char v1[3],	Vectors (input)
long $p0$ , long $p1$ ,	Weights (input)
u_char v2[3])	Vector (output)

### Explanation

Finds the weighted average of two vectors v0 and v1 using weights p0 and p1. The result is returned in v2 after division by 4096.

<i>v0</i> [i], <i>v1</i> [i]	: (0, 8, 0)
p0, p1	: (1, 3, 12)
<i>v2</i> [i]	: (0, 8, 0)

### See also

LoadAverage0(), LoadAverage12(), LoadAverageByte(), LoadAverageShort0(), LoadAverageShort12()

# LoadAverageShort0

Weighted average of two vectors.

Library	Header File	Introduced	Documentation Date
libgte.lib	libgte.h	2.x	12/14/98

### Syntax

void LoadAverageShort0(	
SVECTOR *v0, SVECTOR *v1,	Pointer to vectors (input)
long $p0$ , long $p1$ ,	Weights (input)
SVECTOR *v2)	Pointer to vector (output)

# Explanation

Returns the weighted average of two vectors v0 and v1 in v2 using weights of p0 and p1.

<i>v0</i> , <i>v1</i> -> vx, vy, vz	: (1, 15, 0)
p0, p1	: (1, 15, 0)
<i>v2</i> -> vx, vy, vz	: (1, 30, 0)

# See also

LoadAverageO(), LoadAverage12(), LoadAverageByte(), LoadAverageCol(), LoadAverageShort12()

# LoadAverageShort12

Weighted average of two vectors.

Library	Header File	Introduced	Documentation Date
libgte.lib	libgte.h	2.x	12/14/98

### Syntax

void LoadAverageShort12(	
SVECTOR *v0, SVECTOR *v1,	Pointer to vectors (input)
long $p0$ , long $p1$ ,	Weights (input)
SVECTOR *v2)	Pointer to vector (output)

#### Explanation

Finds the weighted average of two vectors v0 and v1 using weights of p0 and p1 after division by 4096 (1 in fixed point format) the results are returned to v2.

<i>v0, v1 -&gt;</i> vx, vy, vz	: (1, 15, 0)
p0, p1	: (1, 3, 12)
<i>v2 -&gt;</i> vx, vy, vz	: (1, 15, 0)

#### See also

LoadAverageO(), LoadAverage12(), LoadAverageByte(), LoadAverageCol(), LoadAverageShortO()

# LocalLight

Coordinate transformation using the local light matrix.

Library	Header File	Introduced	Documentation Date
libgte.lib	libgte.h	2.x	12/14/98

Syntax void LocalLight( SVECTOR *v0, VECTOR *v1)	Pointer to vector (input) Pointer to vector (output)
Explanation	
Calculates v1=LLM*v0.	A limiter works on negative components of $v1$ when 0 is reached.
<i>v0 -&gt;</i> vx, vy, vz: <i>v1 -&gt;</i> vx, vy, vz:	:(1, 3, 12) :(0, 20, 12)
See also	

# Lzc

Calculate leading zero count.

Library	Header File	Introduced	Documentation Date
libgte.lib	libgte.h	2.x	12/14/98
Syntax			
long Lzc( long data)	Value		
Explanation			
Calculates the Leading	Zero Count (LZC) given	by data.	
data	: (1, 31, 0)		
Return value			
The value of LZC.			
See also			

# MatrixNormal

Normalize a matrix.

Library	Header File	Introduced	Documentation Date
libgte.lib	libgte.h	3.2	12/14/98

# Syntax

Oymax		
void MatrixNormal( MATRIX *m, MATRIX *n)	Pointer to matrix (input) Pointer to matrix (output)	
Explanation		
Orthonormalizes a distorted rotation matrix.		
(Do not use m[2][0], m[2][1], m[2][2].)		
	(1, 3, 12) 1, 3, 12)	

# See also

MatrixNormal\_0(), MatrixNormal\_1(), MatrixNormal\_2()

# MatrixNormal\_0

Orthonormalize a matrix.

Library	Header File	Introduced	Documentation Date
libgte.lib	libgte.h	3.6	12/14/98

### Syntax

void MatrixNormal_0(	
MATRIX *m,	Pointer to matrix (input)
MATRIX *n)	Pointer to matrix (output)
Explanation	

Orthonormalizes a distorted rotation matrix.

(Do not use m[2][0], m[2][1], m[2][2].)

m -> m [i] [j] :	(1, 3, 12)
n -> m [i] [j] :	(1, 3, 12)

### See also

MatrixNormal\_1(), MatrixNormal\_2()

## MatrixNormal\_1

Normalize a matrix.

Library	Header File	Introduced	Documentation Date
libgte.lib	libgte.h	3.2	12/14/98

#### Syntax

void MatrixNormal_1(		
MATRIX *m,	Pointer to matrix (input)	
MATRIX *n)	Pointer to matrix (output)	
Explanation		
Orthonormalizes a distorted rotation matrix.		

(Do not use m[0][0], m[0][1], m[0][2].)

(Be not dee m[e][e	],[0][.],[0][=].
m -> m [i] [j]	(1, 3, 12)
n -> m [i] [j]	(1, 3, 12)

#### See also

MatrixNormal\_0(), MatrixNormal\_2()

## MatrixNormal\_2

Normalize a matrix.

Library	Header File	Introduced	Documentation Date
libgte.lib	libgte.h	3.2	12/14/98

#### Syntax

void MatrixNormal_2(	
MATRIX *m,	Pointer to matrix (input)
MATRIX *n)	Pointer to matrix (output)
Explanation	

Orthonormalizes a distorted rotation matrix.

(Do not use m[1][0], m[1][1], m[1][2].)

m -> m [i] [j]	: (1, 3, 12)
n -> m [i] [j]	: (1, 3, 12)

#### See also

MatrixNormal\_0(), MatrixNormal\_1()

### **MulMatrix**

Multiply two matrices.

Library	Header File	Introduced	Documentation Date
libgte.lib	libgte.h	2.x	12/14/98

#### Syntax

#### MATRIX \*MulMatrix( MATRIX \*m0, MATRIX \*m1)

*\*m1*) Pointer to input/output matrices

#### Explanation

Multiplies two matrices. The result is saved in *m*0.

 $m0, m1 \rightarrow m$  [i] [j] : (1, 3, 12) The function destroys the constant rotation matrix.

#### Return value

*m*0.

#### See also

MulMatrix0(), MulMatrix2(), MulRotMatrix(), MulRotMatrix0()

### MulMatrix0

Multiply two matrices.

Library	Header File	Introduced	Documentation Date
libgte.lib	libgte.h	2.x	12/14/98

#### Syntax

MATRIX *MulMatrix0(	
MATRIX *m0, MATRIX *m1,	Pointer to input matrices
MATRIX *m2)	Pointer to output matrix

#### Explanation

Multiplies two matrices m0 and m1.

 $m0, m1, m2 \rightarrow m$  [i] [j] : (1, 3, 12) The function destroys the constant rotation matrix.

#### **Return value**

*m*2.

#### See also

MulMatrix(), MulMatrix2(), MulRotMatrix(), MulRotMatrix0()

### MulMatrix2

Multiply two matrices.

Library	Header File	Introduced	Documentation Date
libgte.lib	libgte.h	2.x	12/14/98

#### Syntax

MATRIX \*MulMatrix2(MATRIX \*m0, MATRIX \*m1)Pointer to input/output matrices

#### Explanation

Multiplies two matrices. The result is saved in m1.

*m*0, *m*1 -> m [i] [j] : (1, 3, 12)

The function destroys the constant rotation matrix.

#### **Return value**

m1.

#### See also

MulMatrix(), MulMatrixO(), MulRotMatrix(), MulRotMatrixO()

### **MulRotMatrix**

Multiply a constant rotation matrix by a matrix.

Library	Header File	Introduced	Documentation Date
libgte.lib	libgte.h	3.0	12/14/98

#### Syntax

MATRIX \*MulRotMatrix( MATRIX \*m0)

Pointer to input/output matrix

#### Explanation

Multiplies a constant rotation matrix by a matrix. It stores the value in m0.

*m0*, *m1* -> m [i] [j] : (1, 3, 12)

#### **Return value**

Returns m0.

#### See also

MulMatrix(), MulMatrixO(), MulMatrix2(), MulRotMatrixO()

### MulRotMatrix0

Multiply a constant rotation matrix by a matrix.

Library	Header File	Introduced	Documentation Date
libgte.lib	libgte.h	3.0	12/14/98

#### Syntax

MATRIX	*MulRotMatrix0(
MATRIX	*m0,
MATRIX	*m1 <b>)</b>

Pointer to input matrix Pointer to output matrix

#### Explanation

Multiplies a constant rotation matrix by matrix m0. The result is saved in m1.

*m*0, *m*1 -> m [i] [j] : (1, 3, 12)

#### **Return value**

Returns m1.

#### See also

MulMatrix(), MulMatrixO(), MulMatrix2(), MulRotMatrix()

### NormalClip

Outer product of three points.

Library	Header File	Introduced	Documentation Date
libgte.lib	libgte.h	2.x	12/14/98

#### Syntax

```
long NormalClip(
```

```
long sxy0, long sxy1, long sxy2)
```

Input values (upper 16 bits are screen x coordinates (sx); lower 16 bits are screen y coordinates (sy)

#### Explanation

Returns the outer product for a triangle formed by three points (sx0, sy0), (sx1, sy1), and (sx2, sy2).

When viewed from the direction of the viewpoint (Z axis negative) the value is positive when the triangle is righthanded.

(However, the X axis positive faces right and the Y axis positive faces down.)

*sxy0*, *sxy1*, *sxy2* : (1, 15, 0), (1, 15, 0)

#### **Return value**

```
| sx1-sx0, sy1-sy0|
| sx2-sx0, sy2-sy0|
```

#### See also

OuterProduct0(), OuterProduct12()

### NormalColor, NormalColor\_nom

Find a local color from a normal vector.

Library	Header File	Introduced	Documentation Date
libgte.lib	libgte.h	2.x	12/14/98

#### Syntax

void NormalColor( SVECTOR *v0, CVECTOR *v1)	Pointer to normal vector (input) Pointer to color vector (output)
void NormalColor_nom( SVECTOR *v0)	Pointer to normal vector (input)
Explanation	
$LLV = LLM \times vO$	

 $v0 \rightarrow vx, vy, vz$  : (1, 3, 12) NormalColor():  $v1 \rightarrow r, g, b$  : (0, 8, 0)

 $v1 = BK + LCM \times LLV$ 

NormalColor\_nom():The operation result(s) must be retrieved from the GTE. (For further information see the Inline Reference documentation.)

• For (v1->r,v1->g, v1->b) use the read\_rgb2 macro.

#### See also

NormalColor3(), NormalColorCol(), NormalColorCol3(), NormalColorDpq(), NormalColorDpq3()

### NormalColor3, NormalColor3\_nom

Find three local colors from three normal vectors.

Library	Header File	Introduced	Documentation Date
libgte.lib	libgte.h	2.x	12/14/98
Syntax			
void NormalColor	3(		
SVECTOR *v0, SV	ECTOR *v1, SVECTOR *v2,	Pointer to normal	vectors (input)
CVECTOR *v3, CV	'ECTOR *v4, CVECTOR *v5)	Pointer to color ve	ectors (output)
void NormalColor			vestere (iservit)
<b>SVECTOR</b> <i>V0,</i> <b>SV</b>	ECTOR *v1, SVECTOR *v2)	Pointer to normal	vectors (input)
Explanation			
(LLV0, LLV1, LLV2)	) = LLM × (v0, v1, v2)		
(v3, v4, v5) = BK +	LCM × (LLV0, LLV1, LLV2)		
v0, v1, v2 -> vx, vy	, vz : (1, 3, 12)		
NormalColor3(): v3,	, <i>v4</i> , <i>v</i> 5 -> r, g, b : (0, 8, 0)		

NormalColor3\_nom():The operation result(s) must be retrieved from the GTE (For further information, refer to the Inline Reference documentation):

• For (v3,v4 and v5) use the read\_rgb\_fifo macro.

#### See also

NormalColor(), NormalColorCol(), NormalColorCol3(), NormalColorDpq(), NormalColorDpq3()

## NormalColorCol, NormalColorCol\_nom

Find a local color from a normal vector.

Library	Header File	Introduced	Documentation Date
libgte.lib	libgte.h	2.x	12/14/98

#### Syntax

void NormalColorCol( SVECTOR *v0, CVECTOR *v1, CVECTOR *v2)	Pointer to normal vector (input) Pointer to primary color vector (input) Pointer to color vector (output)	
void NormalColorCol_no SVECTOR *v0, CVECTOR *v1)	m( Pointer to normal vector (input) Pointer to primary color vector (input)	
Explanation		
$LLV = LLM \times v0$		
$LC = BK + LCM \times LLV$		
$v2 = v1 \times LC$		
<i>v0 -&gt;</i> vx, vy, vz <i>v1 -&gt;</i> r, g, b NormalColorCol(): <i>v2 -&gt;</i> r,	: (1, 3, 12) : (0, 8, 0) g, b : (0, 8, 0)	

NormalColorCol\_nom(): The operation result(s) must be retrieved from the GTE (For further information, refer to the Inline Reference documentation):

• For (v2->r,v2->g,v2->b) use the read\_rgb2 macro.

#### See also

NormalColor(), NormalColor3(), NormalColorCol3(), NormalColorDpq(), NormalColorDpq3()

### NormalColorCol3, NormalColorCol3\_nom

Find a local color from three normal vectors.

Library	Header File		Introduced	Documentation Date
libgte.lib	libgte.h		2.x	12/14/98
Syntax				
void NormalColorC	•			
	CTOR *v1, SVECTOF	<b>R</b> *v2,		al vectors (input)
CVECTOR *v3,	CTOR *v5, CVECTO	<b>P</b> *v6)	•	ary color vector (input) vectors (output)
		11 10		
void NormalColorC				
void NormalColorCo	CTOR *v1, SVECTOR	<b>R</b> *v2	Pointer to normal	vectors (input)
CVECTOR *v3)		,		v color vector (input)
Explanation				
(LLV0, LLV1, VVL2) =	= LLM x (v0, v1, v2)			
$(LC0, LC1, LC2) = BK + LCM \times (LLV0, LLV1, LLV2)$				
(v4, v5, v6) = v3 × (L0	CO, LC1, LC2)			
v0, v1, v2 -> vx, vy, v	ΙZ	: (1, 3,	12)	
$v3 \rightarrow r, g, b$		: (0, 8, 0		
NormalColorCol3(): v	4, vɔ, vb -> r, g, b	: (0, 8, 0	J	

NormalColorCol3\_nom(): The operation result(s) must be retrieved from the GTE (For further information, refer to the Inline Reference documentation):

• For (v4,v5,v6) use the read\_rgb\_fifo macro.

#### See also

NormalColor(), NormalColor3(), NormalColorCol(), NormalColorDpq(), NormalColorDpq3()

## NormalColorDpq, NormalColorDpq\_nom

Find a local color from a normal vector and perform depth cueing.

Library	Header File	Introduced	Documentation Date
libgte.lib	libgte.h	2.x	12/14/98

#### Syntax

Oymax	
void NormalColorDpq( SVECTOR *v0, CVECTOR *v1, long p, CVECTOR *v2)	Pointer to normal vector (input) Pointer to primary color vector (input) Interpolation value (input) Pointer to color vector (output)
void NormalColorDpq_no SVECTOR *v0,	om( Pointer to normal vector (input)
<b>CVECTOR</b> *v1, long p)	Pointer to primary color vector (input) Interpolation value (input)
Explanation	
$LLV = LLM \times vO$	
$LC = BK + LCM \times LLV$	
$v2 = (1 - p) \times v1 \times LC + p \times v2$	FC
<i>v</i> 0 -> vx, vy, vz <i>v</i> / -> r, g, b <i>p</i> NormalColorDpq(): <i>v</i> 2 -> r	: (1, 3, 12) : (0, 8, 0) : (0, 20, 12) r, g, b : (0, 8, 0)

NormalColorDpq\_nom(): The operation result(s) must be retrieved from the GTE. (For further information see the Inline Reference documentation.):

• For (v2->r,v2->g,v2->b) use the read\_rgb2 macro.

#### See also

NormalColor(), NormalColor3(), NormalColorCol(), NormalColorCol3(), NormalColorDpq3()

### NormalColorDpq3, NormalColorDpq3\_nom

Find local color from three normal vectors and perform depth cueing.

Library	Header File	Introduced	Documentation Date
libgte.lib	libgte.h	2.x	12/14/98
Syntax			
<b>CVECTOR</b> * <i>v</i> 3, <b>long</b> <i>p</i> ,	pq3( CTOR *v1, SVECTOR * CTOR *v5, CVECTOR	Pointer to prima Interpolation valu	ry color vector (input) ue (input)
void NormalColorD SVECTOR *v0, SVE CVECTOR *v3, long p)	pq3_nom( CTOR *v1, SVECTOR *		y color vector (input)
Explanation			
(LLV0, LLV1, LLV2) =	= LLM × (v0, v1, v2)		
(LC0, LC1, LC2) = B	K + LCM × (LLV0, LLV1	, LLV2)	
(v4, v5, v6) = (1 -p) x	v3 x (LC0, LC1, LC2) +	p x FC	
$v0, v1, v2 \rightarrow vx, vy, vz$ : (1, 3, 12) $v3 \rightarrow r, g, b$ : (0, 8, 0) $p$ : (0, 20, 12)NormalColorDpq3(): $v4, v5, v6 \rightarrow r, g, b$ : (0, 8, 0)			

NormalColorDpq3\_nom():The operation result(s) must be retrieved from the GTE (For further information, refer to the Inline Reference documentation):

• For (v4,v5,v6) use the read\_rgb\_fifo macro.

#### See also

NormalColor(), NormalColor3(), NormalColorCol(), NormalColorCol3(), NormalColorDpq()

## otz2p

Get depth cueing interpolation value p from OTZ value.

Library	Header File	Introduced	Documentation Date
libgte.lib	libgte.h	2.x	12/14/98

#### Syntax

long otz2p(	
long otz,	OTZ
long projection)	Distance between visual point and screen

#### Explanation

Get the approximate depth cueing interpolation value p from *otz*, which is 1/4 of sz, the z element of the screen coordinates.

Depending on the fog setting, errors can increase and the results are not necessarily the same as with RotTransPers() functions.

#### **Return value**

Depth cueing interpolation value p (0: 0%, 4096 : 100%).

#### See also

p2otz()

## OuterProduct0

Outer product of two vectors.

Library	Header File	Introduced	Documentation Date
libgte.lib	libgte.h	2.x	12/14/98

#### Syntax

void OuterProduct0(	
<b>VECTOR</b> *v0, <b>VECTOR</b> *v1,	Pointer to vectors (input)
VECTOR *v2)	Pointer to vector (output)

#### Explanation

Returns the outer product vector of two vectors v0 and v1 to v2.

*v*0, *v*1 -> vx, vy, vz : (1, 31, 0) *v*2 -> vx, vy, vz : (1, 31, 0)

#### See also

NormalClip(), OuterProduct12()

### OuterProduct12

Outer product of two vectors.

Library	Header File	Introduced	Documentation Date
libgte.lib	libgte.h	2.x	12/14/98

#### **Syntax**

void OuterProduct12(	
VECTOR *v0, VECTOR *v1,	Pointer to
VECTOR *v2)	Pointer to

pinter to vectors (input) pinter to vector (output)

#### Explanation

Returns the outer product vector of two vectors, *v0* and *v1*, to *v2*.

*v0*, *v1*, *v2* -> vx, vy, vz : (1, 19, 12)

#### See also

NormalClip(), OuterProduct0()

## p2otz

Get otz from depth cueing interpolation value.

Library	Header File	Introduced	Documentation Date
libgte.lib	libgte.h	2.x	12/14/98

Syntax	
long p2otz(	
long p,	Interpolation value (0 to 4096)
long projection)	Distance between visual point and screen

#### Explanation

Gets the *otz* value, which is 1/4 of sz (screen coordinate z element) from the depth cueing interpolation value p.

Depending on the fog setting, errors can increase and the results are not necessarily the same as with RotTransPers() functions.

*otz* when P=0 or p=4096 is not theoretically decided as identification, but with this function a convenient value is returned.

#### **Return value**

OTZ value.

#### See also

otz2p()

#### pers\_map

Perspective conversion texture mapping.

Library	Header File	Introduced	Documentation Date
libgte.lib	libgte.h	3.2	12/14/98

#### Syntax

void pers_map(	
int abuf,	ID of displayed buffer
SVECTOR **vertex,	3 dimensional coordinates of 4 vertices
int tex[4][2],	Texture address of 4 vertices
u_short *dtext)	Pointer to texture storage location converted to direct color

#### Explanation

Performs texture mapping with no distortion.

Flat texture, with no light source calculations only.

The 4 vertices are only square, rectangle and parallelogram locations.

Z sort by OT is not possible.

## PhongLine

Phong shading.

Library	Header File	Introduced	Documentation Date
libgte.lib	libgte.h	3.2	12/14/98

#### Syntax

X coordinate of starting point
X coordinate of finishing point
Differential X coordinate of fs value
Differential caused by X coordinate of ft value
Pixel pointer
Interpolation coefficient at start point
Interpolation coefficient at start point
(Line number) %4 due to dithering
Queue method of edge queue

#### Explanation

Performs one line Phong shading. For more information, refer to sample program (sample/graphics/phong)

## **PopMatrix**

Reset a constant rotation matrix from a stack.

Library	Header File	Introduced	Documentation Date
libgte.lib	libgte.h	2.x	12/14/98

#### Syntax

void PopMatrix(void)

#### Explanation

Resets a constant rotation matrix from a stack.

#### See also

PushMatrix()

## **PushMatrix**

Save a constant rotation matrix in a stack.

Library	Header File	Introduced	Documentation Date
libgte.lib	libgte.h	2.x	12/14/98

#### Syntax

void PushMatrix(void)

#### Explanation

Saves a constant rotation matrix on a stack. The stack has 20 slots.

#### See also

PopMatrix()

### ratan2

Arctan.

Library	Header File	Introduced	Documentation Date
libgte.lib	libgte.h	3.0	12/14/98

#### Syntax

long ratan2( long x, long y)

Value

#### Explanation

Uses PlayStation format (4096 = 360 degrees = 2pai) to finish the x/y arctan function (-180 degrees and +180 degrees, -pai...pai).

#### **Return value**

atan2 (x, y) : (1, 19, 12)

The return value is incorrect if either x or y is -2147483648 (0x80000000 = long negative maximum value).

#### See also

catan(), rcos(), rsin()

#### rcos

Library	Header File	Introduced	Documentation Date
libgte.lib	libgte.h	3.0	12/14/98

#### **Syntax**

int rcos( int *a*)

Angle (in PlayStation format)

#### Explanation

Finds the cosine function of the angle (in PlayStation format) (4096 = 360 degrees = 2pai) using fixed-point math (where 4096=1.0).

Compared to ccos(),rcos() is faster and takes up more space.

*a* : PlayStation format (4096 = 360 degrees = 2pai)

#### **Return value**

cos (a) : (1, 19, 12)

#### See also

ccos(), ratan2(), rsin()

## RCpolyF3, RCpolyFT3, RCpolyG3, RCpolyGT3

Triangle division functions.

Library	Header File	Introduced	Documentation Date
libgte.lib	libgte.h	3.0	12/14/98

#### Syntax

u\_long \*RcpolyF3(POLY\_F3 \*s, DIVPOLYGON3 \*divp) u\_long \*RcpolyFT3(POLY\_FT3 \*s, DIVPOLYGON3 \*divp) u\_long \*RcpolyG3(POLY\_G3 \*s, DIVPOLYGON3 \*divp) u\_long \*RcpolyGT3(POLY\_GT3 \*s, DIVPOLYGON3 \*divp) Flat triangle. Flat, textured triangle. Gouraud-shaded triangle Gouraud-shaded, textured triangle

#### Explanation

These are recursive functions for division of triangles. *s* is a pointer to the GPU packet buffer address. *divp* is a pointer to a division work area. You must set the data below in the *divp* work area:

u_long <i>ndiv</i>	Number of divisions
u_long <i>pih, piv</i>	Display screen resolution (for clipping)
u_short <i>clut, tpage</i>	CBA & TSB
CVECTOR rgbc	Color vector (+code)
u_long * <i>ot</i>	OT entry
RVECTOR <i>r0</i> , <i>r1</i> , <i>r2</i>	Division vertex vector data
CRVECTOR3 cr[5]	2D and 3D texture coordinates and color for each vertex

Assign the vertex vector data of CRVECTOR3 (*cr*[5]) to the value of the vertex vector data of RVECTORs *r0*, *r1*, and *r2*.

**Note:** See DIVPOLYGON3 for a full description of *divp*.

#### **Return value**

Updated GPU packet buffer address

#### See also

RCpolyF4()

## RCpolyF4, RCpolyFT4, RCpolyG4, RCpolyGT4

Quadrilateral division functions.

Library	Header File	Introduced	Documentation Date
libgte.lib	libgte.h	3.0	12/14/98

#### Syntax

u\_long \*RcpolyF4(POLY\_F4 \*s, DIVPOLYGON4 \*divp) u\_long \*RcpolyFT4(POLY\_FT4 \*s, DIVPOLYGON4 \*divp) u\_long \*RcpolyG4(POLY\_G4 \*s, DIVPOLYGON4 \*divp) u\_long \*RcpolyGT4(POLY\_GT4 \*s, DIVPOLYGON4 \*divp) Flat quadrilateral. Flat, textured quadrilateral. Gouraud-shaded quadrilateral Gouraud-shaded, textured quadrilateral

#### Explanation

These are recursive functions for division of quadrilaterals. *s* is a pointer to the GPU packet buffer address. *divp* is a pointer to a division work area. You must set the data below in the *divp* work area:

u_long <i>ndiv</i>	Number of divisions
u_long <i>pih, piv</i>	Display screen resolution (for clipping)
u_short <i>clut, tpage</i>	CBA & TSB
CVECTOR rgbc	Color vector (+code)
u_long * <i>ot</i>	OT entry
RVECTOR <i>r0</i> , <i>r1</i> , <i>r2</i>	Division vertex vector data
CRVECTOR4 cr[5]	2D and 3D texture coordinates and color for each vertex

Assign the vertex vector data of CRVECTOR4 (*cr*[5]) to the value of the vertex vector data of RVECTORs *r0*, *r1*, *r2* and *r3*.

**Note:** See DIVPOLYGON4 for a full description of *divp*.

#### **Return value**

Updated GPU packet buffer address

#### See also

RCpolyF3()

## **ReadColorMatrix**

Read a local color matrix.

Library	Header File	Introduced	Documentation Date
libgte.lib	libgte.h	2.x	12/14/98

#### Syntax

# void ReadColorMatrix( MATRIX \*m)

Pointer to matrix (input)

#### Explanation

Reads the current local color matrix, and saves it in *m*.

*m* -> m [i] [j] : (1, 3, 12)

## ReadGeomOffset

Read GTE offset value.

Library	Header File	Introduced	Documentation Date
libgte.lib	libgte.h	3.0	12/14/98

#### Syntax

void ReadGeomOffset(	
long *ofx,	Pointer to offset X coordinate
long *ofy)	Pointer to offset Y coordinate
Explanation	

Reads the GTE offset value.

ofx, ofy : (0, 32, 0)

### ReadGeomScreen

Read distance from viewpoint to screen.

Library	Header File	Introduced	Documentation Date
libgte.lib	libgte.h	3.0	12/14/98

#### Syntax

long ReadGeomScreen(void)

#### Explanation

Reads the distance h from the viewpoint (eye) to the screen.

#### **Return value**

h value

## **ReadLightMatrix**

Read a local light matrix.

Library	Header File	Introduced	Documentation Date
libgte.lib	libgte.h	2.x	12/14/98

#### **Syntax**

# void ReadLightMatrix( MATRIX \*m)

Pointer to matrix (input)

#### Explanation

Reads the current local light matrix, and saves it in *m*.

*m* -> m [i] [j] : (1, 3, 12)

## ReadRGBfifo

Read RGBcd values.

Library	Header File	Introduced	Documentation Date
libgte.lib	libgte.h	2.x	12/14/98

#### Syntax

### void ReadRGBfifo(

CVECTOR \*v0, CVECTOR \*v1, CVECTOR \*v2) Pointer to vectors (output)

#### Explanation

Stores the RGBcd0, RGBcd1, and RGBcd2 values in v0, v1, and v2.

*v0*, *v1*, *v2* -> r, g, b, cd: (0, 8, 0)

#### See also

ReadSXSYfifo(), ReadSZfifo3(), ReadSZfifo4()

## **ReadRotMatrix**

Read a constant rotation matrix.

Library	Header File	Introduced	Documentation Date
libgte.lib	libgte.h	2.x	12/14/98

#### Syntax

#### void ReadRotMatrix(

MATRIX \*m) Pointer to matrix (output)

#### Explanation

Reads the current rotation matrix, and saves it in *m*.

<i>m -&gt;</i> m [i] [j]	:(1, 3, 12)
<i>m</i> -> t [i]	: (1, 31, 0)

### **ReadSXSY**fifo

Read SXSY values.

Library	Header File	Introduced	Documentation Date
libgte.lib	libgte.h	2.x	12/14/98

#### **Syntax**

#### void ReadSXSYfifo(

long \*sxy0, long\*sxy1, long \*sxy2) Pointers to screen x,y values

#### Explanation

Stores the sx0, sy0, sx1, sy1, sx2, and sy2 values in *sxy0*, *sxy1*, and *sxy2*.

(*sxy0*, *sxy1*, *sxy2*) : (1, 15, 0)

#### See also

ReadRGBfifo(), ReadSZfifo3(), ReadSZfifo4()

## ReadSZfifo3

Read SZ values.

Library	Header File	Introduced	Documentation Date
libgte.lib	libgte.h	2.x	12/14/98

#### **Syntax**

#### void ReadSZfifo3(

long \*sz0, \*sz1, \*sz2) Pointers to SZ values

#### Explanation

Stores the sz0, sz1, and sz2 values in sz0, sz1, and sz2.

(sz0, sz1, sz2) : (0, 16, 0)

#### See also

ReadRGBfifo(), ReadSXSYfifo(), ReadSZfifo4()

## ReadSZfifo4

Read SZ values.

Library	Header File	Introduced	Documentation Date
libgte.lib	libgte.h	2.x	12/14/98

#### Syntax

#### void ReadSZfifo4(

long \*szx, long \*sz0, long \*sz1, long \*sz2) Pointers to SZ values

#### Explanation

Stores the szx, sz0, sz1, and sz2 values in szx, sz0, sz1, and sz2.

(szx, sz0, sz1, sz2) : (0, 16, 0)

#### See also

ReadRGBfifo(), ReadSXSYfifo(), ReadSZfifo3()

## RotAverage3, RotAverage3\_nom

Perform coordinate and perspective transformation for 3 points, and get interpolation value and average of Z values for depth cueing.

Library	Header File	Introduced	Documentation Date
libgte.lib	libgte.h	2.x	12/14/98

#### Syntax

long RotAverage3( SVECTOR *v0, SVECTOR *v1, SVECTOR *v2, long *sxy0, long *sxy1, long *sxy2, long *p, long *flag)	Pointers to vectors (input) Pointers to coordinates (output) Pointers to interpolation values (output) Pointer to flag (output)	
long RotAverage3_nom (SVECTOR *v0, SVECTOR *v1, SVECTOR *v2)	Pointer to vectors (input)	

#### Explanation

A coordinate transformation of three points v0, v1, v2 is performed using a rotation matrix. Next a perspective transformation is performed and three screen coordinates sxy0, sxy1, and sxy2 are returned. An interpolation value for depth cueing on v2 to p is also returned. The return value becomes the average of three screen coordinate Z values.

<i>v0</i> , <i>v1</i> , <i>v2</i> -> vx, vy, vz	: (1, 15, 0)
sxy0, sxy1, sxy2	: (1, 15, 0), (1, 15, 0)
p	: (0, 20, 12)
flag	: (0, 32, 0)

RotAverage3\_nom():The operation result(s) must be retrieved from the GTE. (For further information, refer to the Inline Reference documentation.)

- For (sz0,sz1,sz2) use macro read\_sz\_fifo3
- For ((sx0,sy0),(sx1,sy1),(sx2,sy2)) use macro read\_sxsy\_fifo3
- For p use macro read\_p
- For otz use macro read\_otz.
- flag is returned in register v0.

#### **Return value**

OTZ value

(RogAverage3\_nom() returns no value)

#### See also

RotAverage4(), RotAverageNclip3(), RotAverageNclipColorCol3(), RotAverageNclipColorDpq3(), RotColorDpq3()

# RotAverage4

Perform coordinate transformation for 3 points and perspective transformation, and find an interpolation value and an average of Z values for depth cueing.

Library	Header File	Introduced	Documentation Date
libgte.lib	libgte.h	2.x	12/14/98

## Syntax

## long RotAverage4(

SVECTOR *v0, SVECTOR *v1, SVECTOR *v2, SVECTOR *v3,
long *sxy0, long *sxy1, long *sxy2, long *sxy3,
long *p,
long *flag)

Pointer to vectors (input) Pointer to coordinates (output) Pointer to interpolation (output) Pointer to flag (output)

## Explanation

A coordinate transformation of four points v0, v1, v2 and v3 is performed using a rotation matrix. Next a perspective transformation is performed and four screen coordinates sxy0, sxy1, sxy2, and sxy3 are returned. An interpolation value for depth cueing on v2 to p is also returned.

<i>v0</i> , <i>v1</i> , <i>v2</i> , <i>v3</i> -> vx, vy, vz	: (1, 15, 0)
sxy0, sxy1, sxy2, sxy3	: (1, 15, 0), (1, 15, 0)
p	: (0, 20, 12)
flag	: (0, 32, 0)

## **Return value**

1/4 (OTZ value) average of four screen coordinate Z values.

### See also

RotAverage3(),RotAverageNclip4()

# RotAverageNclip3

Perform coordinate transformation and perspective transformation for three points, and find an interpolation value, average of Z values, and outer product.

Library	Header File	Introduced	Documentation Date
libgte.lib	libgte.h	2.x	12/14/98

## Syntax

long RotAverageNclip3(	
SVECTOR *v0, SVECTOR *v1, SVECTOR *v2,	Pointer to vectors (input)
long *sxy0, long *sxy1, long *sxy2,	Pointer coordinates (output)
long *p,	Pointer to interpolation (output)
long *otz,	Pointer to OTZ value (output)
long *flag)	Pointer to flag (output)

## Explanation

A coordinate transformation of three points v0, v1, v2 is performed using a rotation matrix. Next a perspective transformation is performed and three screen coordinates sxy0, sxy1, and sxy2 are returned. An interpolation value for depth cueing on v2 to p is also returned. Finally, we also receive 1/4 of the Z value of the screen coordinates for v2 to otz.

<i>v0</i> , <i>v1</i> , <i>v2</i> -> vx, vy, vz	: (1, 15, 0)
sxy0, sxy1, sxy2	: (1, 15, 0), (1, 15, 0)
p	: (0, 20, 12)
otz	: (0, 32, 0)
flag	: (0, 32, 0)

When the return value is negative, SX, SY, etc. are incorrect. When SX and SY are required, use RotAverage3().

### **Return value**

Outer product of (sx0, sy0), (sx1, sy1), (sx2, sy2).

### See also

RotAverage3(), RotAverageNclip4(), RotAverageNclip3\_nom(), RotAverageNclipColorCol3(), RotAverageNclipColorDpq3(), RotColorDpq3()

# RotAverageNclip3\_nom

Perform coordinate transformation and perspective transformation for three points, and find an interpolation value, average of Z values, and outer product. Results obtained through GTE.

Library	Header File	Introduced	Documentation Date
libgte.lib	libgte.h	2.x	12/14/98

### Syntax

long RotAverageNclip3\_nom (SVECTOR \*v0, SVECTOR \*v1, SVECTOR \*v2) Pointer to vectors (input)

### Explanation

After performing coordinate transformation for local coordinate vectors v0, v1, and v2 using a rotation matrix, this function performs perspective transformation and stores three screen coordinates sx0, sy0, sz0, sx1, sy1, sz1, sx2, sy2, and sz2, the interpolation value p for depth cueing corresponding to v2, an average of Z values (otz) for the three screen coordinates, and an outer product value (opz) for (sx0,sy0), (sx1,sy1), and (sx2,sy2) in GTE's internal register.

The argument format and data format are as follows:

<i>v0</i> , <i>v1</i> , <i>v2</i> -> vx, vy, vz	: (1, 15, 0)
sy0, sx0, sz0	: (1, 15, 0), (1, 15, 0), (0, 16, 0)
sx1, sx1, sz1	: (1, 15, 0), (1, 15, 0) (0, 16, 0)
sx2, sy2, sz2	: (1, 15, 0), (1, 15, 0) (0, 16, 0)
p	: (0, 20, 12)
otz	: (0, 32, 0)
flag	: (0, 32, 0)

The operation result(s) must be retrieved from the GTE. (For further information, refer to the Inline Reference documentation.)

- (sz0,sz1,sz2) is read by macro read\_sz\_fifo3
- ((sx0,sy0),(sx1,sy1),(sx2,sy2)) is read by macro read\_sxsy\_fifo3
- p is read by macro read\_p
- otz is read by macro read\_otz
- opz is read by macro read\_opz

### Return value

None

### See also

RotAverage3(),RotAverageNclip3(), RotAverageNclip4(), RotAverageNclipColorCol3(), RotAverageNclipColorDpq3(), RotColorDpq3()

# RotAverageNclip4

Perform a coordinate transformation and perspective transformation for four points; find an interpolation value, average of Z values, and outer product.

Library	Header File	Introduced	Documentation Date
libgte.lib	libgte.h	2.x	12/14/98

## Syntax

## long RotAverageNclip4(

SVECTOR *v0, SVECTOR *v1, SVECTOR *v2, SVECTOR *v3,	Pointer to vectors (input)
<b>long</b> *s <i>xy0,</i> *s <i>xy1,</i> *s <i>xy2,</i> *s <i>xy3,</i>	Pointer to coordinates (output)
long *p,	Pointer to interpolation value
	(output)
long *otz,	Pointer to OTZ value (output)
long *flag)	Pointer to flag (output)

### Explanation

A coordinate transformation of four points v0, v1, v2, and v3 is performed using a rotation matrix. Next a perspective transformation is performed and four screen coordinates sxy0, sxy1, sxy2 and sxy3 are returned. An interpolation value for depth cueing on v2 to p is also returned. Finally, we also receive 1/4 of the Z value of the screen coordinates for v2 to otz.

<i>v</i> 0, <i>v</i> 1, <i>v</i> 2, <i>v</i> 3 -> vx, vy, vz	: (1, 15, 0)
sxy0, sxy1, sxy2, sxy3	: (1, 15, 0), (1, 15, 0)
p	: (0, 20, 12)
otz	: (0, 32, 0)
flag	: (0, 32, 0)

When the return value is negative, SX, SY, etc., are incorrect. When SX and SY are required, use RotAverage4().

### **Return value**

Outer product of (sx0, sy0), (sx1, sy1), (sx2, sy2).

### See also

RotAverage4(), RotAverageNclip3()

## RotAverageNclipColorCol3

Perform a coordinate transformation for three points, perspective transformation, and find a color.

Library	Header File	Introduced	Documentation Date
libgte.lib	libgte.h	2.x	12/14/98

### Syntax

long RotAverageNclipColorCol3(	
<b>SVECTOR</b> *v0, SVECTOR *v1, SVECTOR *v2,	Pointer to vectors (input)
<b>SVECTOR</b> *v3, *v4, *v5,	Pointer to normal vectors (input)
CVECTOR *v6,	Pointer to primary color vector (input)
<b>long</b> *sxy0, *sxy1, *sxy2,	Pointer to coordinate values (output)
<b>CVECTOR</b> *v7, *v8, *v9,	Pointer to color vectors (output)
long *otz,	Pointer to OTZ value (output)
long *flag)	Pointer to flag (output)

## Explanation

A coordinate transformation of three points *v0*, *v1*, *v2* is performed using a rotation matrix. Next a perspective transformation is performed and four screen coordinates *sxy0*, *sxy1*, *sxy2* are returned. The remaining values are calculated as follows:

(LLV0, LLV1, LLV2) = LLM x (v3, v4, v5)

 $(LC0, LC1, LC2) = BK + LCM \times (LLV0, LLV1, LLV2)$ 

 $(v7, v8, v9) = v6 \times (LC0, LC1, LC2)$ (separate multiplications)

The function also returns an average of Z values of three screen coordinates to otz.

<i>v0, v1, v2 -&gt; vx, vy, vz</i>	: (1, 15, 0)
<i>v3, v4, v</i> 5 -> vx, vy, vz	: (1, 3, 12)
<i>v</i> 6 -> r, g, b	: (0, 8, 0)
sxy0, sxy1, sxy2	: (1, 15, 0), (1, 15, 0)
<i>v7, v8, v9 -&gt;</i> r, g, b	: (0, 8, 0)
otz	: (0, 32, 0)
flag	: (0, 32, 0)

When the return value is negative, SX, SY, etc., are incorrect.

### **Return value**

Outer product of (sx0, sy0), (sx1, sy1), (sx2, sy2)

### See also

RotAverage3(),RotAverageNclip3(), RotAverageNclipColorCol3\_nom(), RotAverageNclipColorDpq3(), RotColorDpq3()

## RotAverageNclipColorCol3\_nom

Perform a coordinate transformation for three points, perspective transformation, and find a color. Results obtained through GTE.

Library	Header File	Introduced	Documentation Date
libgte.lib	libgte.h	2.x	12/14/98

### Syntax

long RotAverageNclipColorCol3\_nom( SVECTOR \*v0, SVECTOR \*v1, SVECTOR \*v2, SVECTOR \*v3, SVECTOR \*v4, SVECTOR \*v5, CVECTOR \*v6)

Pointer to vectors (input) Pointer to normal vectors (input) Pointer to primary color vector (input)

## Explanation

After performing coordinate transformation for local coordinate vectors v0, v1, and v2 using a rotation matrix, this function performs perspective transformation and stores three screen coordinates sx0, sy0, sz0, sx1, sy1, sz1, sx2, sy2, and sz2, an average of Z values (otz) for the three screen coordinates, and an outer product value (opz) for (sx0,sy0), (sx1,sy1), and (sx2,sy2) in GTE's internal register.

 $(LLV0, LLV1, LLV2) = LLM \times (v3, v4, v5)$ 

 $(LC0, LC1, LC2) = BK + LCM \times (LLV0, LLV1, LLV2)$ 

 $(v7, v8, v9) = v6 \times (LC0, LC1, LC2)$ 

<i>v0</i> , <i>v1</i> , <i>v2</i> -> vx, vy, vz	: (1, 15, 0)
v3, v4, v5 -> vx, vy, vz	: (1, 3, 12)
sx0, sy0,sz0	: (1,15,0), (1,15,0), (0,16,0)
sx1, sy1,sz1	: (1,15,0), (1,15,0), (0,16,0)
sx2, sy2,sz2	: (1,15,0), (1,15,0), (0,16,0)
<i>v</i> 6 -> r, g, b	: (0, 8, 0)
<i>v7, v8, v</i> 9 -> r,g,b	: (0,8,0)
otz	: (0,32,0)
flag	: (0,32,0)

The operation result(s) must be retrieved from the GTE (For further information, refer to the Inline Reference documentation):

- (sz0,sz1,sz2) is read by macro read\_sz\_fifo3
- ((sx0,sy0),(sx1,sy1),(sx2,sy2)) is read by macro read\_sxsy\_fifo3
- ((r0,g0,b0), (r1,g1,b1), (r2,g2,b2)) is read by macro read\_rgb\_fifo
- p is read by macro read\_p
- otz is read by macro read\_otz
- opz is read by macro read\_opz
- flag is returned in register v0.

### **Return value**

None.

### See also

RotAverage3(), RotAverageNclip3(), RotAverageNclipColorCol3(), RotAverageNclipColorDpq3(), RotColorDpq3()

# RotAverageNclipColorDpq3

Perform coordinate transformation for three points, perspective transformation, and depth cueing.

Library	Header File	Introduced	Documentation Date
libgte.lib	libgte.h	2.x	12/14/98

## Syntax

long RotAverageNclipColorDpq3(	
SVECTOR *v0, SVECTOR *v1, SVECTOR *v2,	Pointer to vectors (input)
SVECTOR *v3, SVECTOR *v4, SVECTOR *v5,	Pointer to normal vectors (input)
CVECTOR *v6,	Pointer to primary color vector (input)
long *sxy0, long *sxy1, long *sxy2,	Pointer to coordinate values (output)
CVECTOR *v7, CVECTOR *v8, CVECTOR *v9,	Pointer to color vectors (output)
long *otz,	Pointer to OTZ value output)
long *flag)	Pointer to flag (output)

## Explanation

A coordinate transformation of three points v0, v1, v2 is performed using a rotation matrix. Next a perspective transformation is performed and three screen coordinates sxy0, sxy1, and sxy2 are returned. The function uses the interpolation value p for depth cueing; p is found by the following calculations:

(LLV0, LLV1, LLV2) = LLM x (v3, v4, v5)

 $(LC0, LC1, LC2) = BK + LCM \times (LLV0, LLV1, LLV2)$ 

 $(v7, v8, v9) = (1-p) \times v6 \times (LC0, LC1, LC2) + p \times FC$ 

where v6 x (LC0, LC1, LC2) indicates a separate multiplication.

The function also returns an average of the Z values of the three screen coordinates to otz.

<i>v0, v1, v2 -&gt; v</i> x, vy, vz	: (1, 15, 0)
<i>v</i> 3, <i>v</i> 4, <i>v</i> 5 -> vx, vy, vz	: (1, 3, 12)
<i>v</i> 6 -> r, g, b	: (0, 8, 0)
sxy0, sxy1, sxy2	: (1, 15, 0), (1, 15, 0)
<i>v7</i> , <i>v</i> 8, <i>v</i> 9 -> r, g, b	: (0, 8, 0)
otz	: (0, 32, 0)
flag	: (0, 32, 0)

When the return value is negative, SX, SY, etc. are incorrect.

### **Return value**

Outer product of (sx0, sy0), (sx1, sy1), (sx2, sy2)

### See also

RotAverage3(), RotAverageNclip3(), RotAverageNclipColorCol3(), RotAverageNclipColorDpq3\_nom(), RotColorDpq3()

## RotAverageNclipColorDpq3\_nom

Perform coordinate transformation for three points, perspective transformation, and depth cueing. Results obtained through GTE.

Library	Header File	Introduced	Documentation Date
libgte.lib	libgte.h	2.x	12/14/98

### Syntax

long RotAverageNclipColorDpq3\_nom( SVECTOR \*v0, SVECTOR \*v1, SVECTOR \*v2, SVECTOR \*v3, SVECTOR \*v4, SVECTOR \*v5, CVECTOR \*v6)

Pointer to vectors (input) Pointer to normal vectors (input) Pointer to primary color vector (input)

## Explanation

After performing coordinate transformation for local coordinate vectors v0, v1, and v2 using a rotation matrix, this function performs perspective transformation and stores three screen coordinates sx0, sy0, sz0, sx1, sy1, sz1, sx2, sy2, and sz2, an average of Z values (otz) for the three screen coordinates, and an outer product value (opz) for (sx0,sy0), (sx1,sy1), and (sx2,sy2) in GTE's internal register. The interpolation value p is used in the calculation below for the desired depth cueing.

(LLV0, LLV1, LLV2) = LLM x (v3, v4, v5)

 $(LC0, LC1, LC2) = BK + LCM \times (LLV0, LLV1, LLV2)$ 

 $(v7, v8, v9) = (1-p) \times v6 \times (LC0, LC1, LC2) + p \times FC$ 

The argument and internal data format is as follows:

<i>v0, v1, v2 -&gt;</i> vx, vy, vz	: (1, 15, 0)
<i>v</i> 3, <i>v</i> 4, <i>v</i> 5 -> vx, vy, vz	: (1, 3, 12)
<i>v</i> 6 -> r, g, b	: (0, 8, 0)
s <i>x0, sy0</i> , sz0	: (1,15,0), (1,15,0), (0,16,0)
sx1, sy1, sz1	: (1,15,0), (1,15,0), (0,16,0)
sx2, sy2, sz2	: (1,15,0), (1,15,0), (0,16,0)
v7,v8,v9 -> r,g,b	: (0,8,0)
otz	: (0,32,0)
flag	: (0,32,0)

The operation result(s) must be retrieved from the GTE (For further information, refer to the Inline Reference documentation):

- (sz0,sz1,sz2) is read by macro read\_sz\_fifo3
- ((sx0,sy0),(sx1,sy1),(sx2,sy2)) is read by macro read\_sxsy\_fifo3
- ((r0,g0,b0), (r1,g1,b1), (r2,g2,b2)) is read by macro read\_rgb\_fifo
- p is read by macro read\_p
- otz is read by macro read\_otz
- opz is read by macro read\_opz
- flag is returned in register v0.

#### **Return value**

None.

### See also

RotAverage3(), RotAverageNclip3(), RotAverageNclipColorCol3(), RotAverageNclipColorDpq3(), RotColorDpq3()

# RotColorDpq

Perform coordinate transformation for one point, perspective transformation, and depth cueing.

Library	Header File	Introduced	Documentation Date
libgte.lib	libgte.h	2.x	12/14/98

### Syntax

long RotColorDpq(	
SVECTOR *v0,	Pointer to vector (input)
SVECTOR *v1,	Pointer to normal vector (input)
CVECTOR *v2,	Pointer to primary color vector (input)
long *sxy,	Pointer to coordinate values (output)
CVECTOR *v3,	Pointer to color vector (output)
long *flag)	Pointer to flag (output)

## Explanation

A coordinate transformation for the point v0 is performed using a rotation matrix. Next a perspective transformation is performed and the screen coordinate sxy is returned. The function uses the interpolation value p for depth cueing, which is found by the following calculations:

 $LLV = LLM \times v1$ 

 $LC = BK + LCM \times LLV$ 

v3 = (1-p) x v2 x LC + p x FC

where  $v2 \times LC$  indicates a separate multiplication.

$vO \rightarrow vx, vy, vz$	: (1, 15, 0)
v1 -> vx, vy, vz	: (1, 3, 12)
<i>v</i> 2 -> r, g, b	: (0, 8, 0)
SXY	: (1, 15, 0), (1, 15, 0)
<i>v</i> 3 -> r, g, b	: (0, 8, 0)
flag	: (0, 32, 0)

## **Return value**

1/4 of the Z component sz of the screen coordinates.

### See also

RotColorDpq\_nom(), RotColorDpq3()

# RotColorDpq\_nom

Perform coordinate transformation for one point, perspective transformation, and depth cueing. Results obtained through GTE.

Library	Header File	Introduced	Documentation Date
libgte.lib	libgte.h	2.x	12/14/98

## Syntax

long	
RotColorDpq_nom(	
SVECTOR *v0,	Pointer to vector (input)
SVECTOR *v1,	Pointer to normal vector (input)
CVECTOR *v2)	Pointer to primary color vector (input)

## Explanation

A coordinate transformation for the point v0 is performed using a rotation matrix. Next a perspective transformation is performed and the screen coordinates (sx,sy,sz) are stored in the GTE internal register. The function uses the interpolation value p for depth cueing and stores the obtained color vector v3 in the internal register which is found by the following calculations:

 $LLV = LLM \times v1$ 

 $LC = BK + LCM \times LLV$ 

v3 = (1-p) x v2 x LC + p x FC

where v2 x LC indicates a separate multiplication.

<i>v0</i> -> vx, vy, vz	: (1, 15, 0)
v1 -> vx, vy, vz	: (1, 3, 12)
SX,SY,SZ	: (1,15,0), (1,15,0), (0,16,0)
<i>v2</i> -> r, g, b	: (0, 8, 0)
<i>v</i> 3 -> r, g, b	: (0, 8, 0)
flag	: (0, 32, 0)

The operation result(s) must be retrieved from the GTE (For further information, refer to the Inline Reference documentation):

- sz is read by macro read\_sz2
- (sx,sy) is read by macro read\_sxsy2
- p is read by macro read\_p
- v3 is read by macro read\_rgb2
- flag is returned in register v0.

## **Return value**

None.

## See also RotColorDpq(), RotColorDpq3()

# RotColorDpq3

Perform coordinate transformation for three points, perspective transformation, and depth cueing.

Library	Header File	Introduced	Documentation Date
libgte.lib	libgte.h	2.x	12/14/98

### Syntax

long RotColorDpq3(	
SVECTOR *v0, SVECTOR *v1, SVECTOR *v2,	Pointer to vectors (input)
SVECTOR *v3, SVECTOR *v4, SVECTOR *v5,	Pointer to normal vectors (input)
CVECTOR *v6,	Pointer to primary color vector (input)
long *sxy0, long *sxy1, long *sxy2,	Pointer to coordinates (output)
CVECTOR *v7, CVECTOR *v8, CVECTOR *v9,	Pointer to color vectors (output)
long *flag)	Pointer to flag (output)

## Explanation

A coordinate transformation of three points v0, v1, v2 is performed using a rotation matrix. Next a perspective transformation is performed and three screen coordinates sxy0, sxy1, and sxy2 are returned. The function uses the interpolation value p for depth cueing, which is found by the following calculations:

LLV0, LLV1, LLV2) = LLM x (v3, v4, v5)

 $(LC0, LC1, LC2) = BK + LCM \times (LLV0, LLV1, LLV2)$ 

(v7, v8, v9) = (1-p) x v6 x (LC0, LC1, LC2) + p x FC

where v6 x (LC0, LC1, LC2) indicates a separate multiplication.

<i>v0, v1, v2 -&gt; vx, vy, vz</i>	: (1, 15, 0)
<i>v3, v4, v5 -&gt;</i> vx, vy, vz	: (1, 3, 12)
<i>v</i> 6 -> r, g, b	: (0, 8, 0)
sxy0, sxy1, sxy2	: (1, 15, 0), (1, 15, 0)
<i>v7, v8, v9 -&gt;</i> r, g, b	: (0, 8, 0)
flag	: (0, 32, 0)

## **Return value**

1/4 of the Z component sz of the screen coordinates.

### See also

RotColorDpq(), RotColorDpq3\_nom()

# RotColorDpq3\_nom

Perform coordinate transformation for three points, perspective transformation, and depth cueing. Results obtained through GTE.

Library	Header File	Introduced	Documentation Date
libgte.lib	libgte.h	2.x	12/14/98

## Syntax

long RotColorDpq3\_nom SVECTOR \*v0, SVECTOR \*v1, SVECTOR \*v2, SVECTOR \*v3, SVECTOR \*v4, SVECTOR \*v5, CVECTOR \*v6)

Pointer to vectors (input) Pointer to normal vectors (input) Pointer to primary color vector (input)

## Explanation

A coordinate transformation of three points v0, v1, v2 is performed using a rotation matrix. Next a perspective transformation is performed and three screen coordinates sx0, sy0, sz0, sx1, sy1, sz1, sx2, sy2 and sz2 are stored in the GTE internal register. The function uses the interpolation value p for depth cueing and stores the obtained color vector in the internal register which is found by the following calculations:

LLV0, LLV1, LLV2) = LLM x (v3, v4, v5)

 $(LC0, LC1, LC2) = BK + LCM \times (LLV0, LLV1, LLV2)$ 

 $(v7, v8, v9) = (1-p) \times v6 \times (LC0, LC1, LC2) + p \times FC$ 

<i>v0</i> , <i>v1</i> , <i>v2</i> -> vx, vy, vz	: (1, 15, 0)
<i>v</i> 3, <i>v</i> 4, <i>v</i> 5 -> vx, vy, vz	: (1, 3, 12)
<i>v</i> 6 -> r, g, b	: (0, 8, 0)
sxy0, sxy1, sxy2	: (1, 15, 0), (1, 15, 0)
<i>v7, v8, v9 -&gt;</i> r, g, b	: (0, 8, 0)
flag	: (0, 32, 0)

The operation result(s) must be retrieved from the GTE (For further information, refer to the Inline Reference documentation):

- sz0,sz1,sz2) is read by macro read\_sz\_fifo3
- ((sx0,sy0),(sx2,sy2), (sx2,sy2)) is read by macro read\_sxsy\_fifo3
- p is read by macro read\_p and v7,v8,v9 is read by macro read\_rgb\_fifo. flag is returned in register v0.

## See also

RotColorDpq(), RotColorDpq3()

# RotColorMatDpq

Perform oordinate transformation, perspective transformation, and depth cueing.

Library	Header File	Introduced	Documentation Date
libgte.lib	libgte.h	2.x	12/14/98

### Syntax

long RotColorMatDpq(	
SVECTOR *v0,	Pointer to vector (input)
SVECTOR *v1,	Pointer to normal vector (input)
SVECTOR *v2,	Pointer to primary color vector (input)
long *sxy,	Pointer to coordinate values (output)
CVECTOR *v3,	Pointer to color vector (output)
long matc,	Material (input)
long flag)	Address where a flag will be stored

## Explanation

A coordinate transformation for the point v0 is performed using a rotation matrix. Next a perspective transformation is performed and the coordinate sxy is returned. The function uses the interpolation value p, found by the following calculations, for depth cueing.

 $LLV = LLM \times v1$ 

 $LLV = LLV^{(2^matc)}$ 

 $LC = BK + LCM \times LLV$ 

v3 = (1-p) x v2 x LC + p x FC

where v2 x LC indicates a separate multiplication.

<i>vO</i> -> vx, vy, vz	: (1, 15, 0)
v1 -> vx, vy, vz	: (1, 3, 12)
<i>v2</i> -> r, g, b	: (0, 8, 0)
SXY	: (1, 15, 0), (1, 15, 0)
<i>v</i> 3 -> r, g, b	: (0, 8, 0)
matc	: (0, 32, 0)
flag	: (0, 32, 0)

## **Return value**

1/4 of the Z component sz of screen coordinates.

### See also

RotColorDpq()

## RotMatrix...

Find rotation matrix from a rotation angle.

Library	Header File	Introduced	Documentation Date
libgte.lib	libgte.h	4.3	12/14/98

#### Syntax

MATRIX *RotMatrix(	
SVECTOR *r,	Input: rotation angle
MATRIX *m)	Output: rotation matrix

MATRIX \*RotMatrixXZY(SVECTOR \*r, MATRIX \*m)

MATRIX \*RotMatrixYXZ(SVECTOR \*r, MATRIX \*m)

MATRIX \*RotMatrixYZX(SVECTOR \*r, MATRIX \*m)

MATRIX \*RotMatrixZXY(SVECTOR \*r, MATRIX \*m)

## MATRIX \*RotMatrixZYX(SVECTOR \*r, MATRIX \*m)

### Explanation

Matrix *m* is set to a rotation matrix according to the rotation angle (r[0], r[1], r[2]).

A rotation angle value of 4096 is equivalent to 360 degrees. A matrix element value of 4096 is equivalent to 1.0.

When matrix is:

c0 = cos(r[0]),	s0 = sin(r[0])
c1 = cos(r[1]),	s1=sin(r[1])
c2 = cos(r[2]),	s2 = sin(r[2])

	[1	0	0		[ c1	0	s1		c2	– s2	0	l
mX =	0	c0	- s0	mY =	0	1	0	mZ =	s2	c2	0	
	0	s0	c0		– s1	0	c1		0	0	1	

it is the result of the following product:

### Table 8-2

Function name	Matrix calculation formula	Rotation sequence
RotMatrix	$mX \times mY \times mZ$	Z axis -> Y axis -> X axis
RotMatrixXZY	$mX \times mZ \times mY$	Y axis -> Z axis -> X axis
RotMatrixYXZ	$mY \times mX \times mZ$	Z axis -> X axis -> Y axis
RotMatrixYZX	$mY \times mZ \times mX$	X axis -> Z axis -> Y axis
RotMatrixZXY	$mZ \times mX \times mY$	Y axis -> X axis -> Z axis
RotMatrixZYX	$mZ \times mY \times mX$	X axis -> Y axis -> Z axis

In GTE coordinate conversion functions such as RotTransPers(), the vector is applied from the right side. For example, with RotMatrix(), the rotation is performed in the following sequence: Z axis, Y axis, X axis.

Parameter format:

m->m[i][j] : (1,3,12) r->vx,vy,vz : (1,3,12) (where 360 degrees is 1.0)

### **Return value**

т

## See also

RotMatrix\_gte(), RotMatrixC(), RotMatrixX(), RotMatrixY(), RotMatrixYXZ\_gte(), RotMatrixZ(), RotMatrixZYX\_gte()

## RotMatrix\_gte

Find a rotation matrix from a rotation angle. Approximately 2 X faster than RotMatrix().

Library	Header File	Introduced	Documentation Date
libgte.lib	libgte.h	4.1	12/14/98

### **Syntax**

MATRIX *RotMatrix_gte(	
SVECTOR *r,	Pointer to rotation angle (input)
MATRIX *m)	Pointer to rotation matrix (output)

### Explanation

Generates a rotation queue from the rotation angle (r[0], r[1], r[2]) in matrix m. A value of 4096 represents 360 degrees; and in matrices, 4096 represents 1.0.

The matrix is obtained by doing the following multiplication. In a coordinate conversion function such as RotTransPers() for GTE, a vector is multiplied beginning with the rightmost end. So, it is rotated around the Z-, Y-, and X-axes.

1	0	0		C1	0	s1		C2	-s2	0]	
0	c0	- s0	х	0	1	0	х	s2	c2	0	
0	s0	c0		s1	0	c1		0	- s2 c2 0	1	

However,

c0=cos (r[0])	,s0=sin (r[0])
c1=cos (r[1])	,s1=sin (r[1])
c2=cos (r[2])	,s2=sin (r[2])
<i>m</i> -> m [i] [j]	: (1, 3, 12)
$r \rightarrow VX, VY, VZ$	: (1, 3, 12) (where 1.0 stands for 360
	degrees)

RotMatrix\_gte() is approximately 2 X faster than RotMatrix() but the result can be different by up to 2/4096.

RotMatrix() uses the same sincos table.

### **Return value**

т

### See also

RotMatrix:...(), RotMatrixC(), RotMatrixX(), RotMatrixY(), RotMatrixYXZ\_gte(), RotMatrixZ(), RotMatrixZYX\_gte()

## **RotMatrixC**

Find a rotation matrix from a rotation angle.

Library	Header File	Introduced	Documentation Date
libgte.lib	libgte.h	3.0	12/14/98

## Syntax

MATRIX *RotMatrixC(	
SVECTOR *r,	Pointer to rotation angle (input)
MATRIX *m)	Pointer to rotation matrix (output)

## Explanation

Same as RotMatrix(), but results in a small table and slower speed.

### **Return value**

m.

### See also

RotMatrix...(), RotMatrix\_gte(), RotMatrixX(), RotMatrixY(), RotMatrixYXZ\_gte(), RotMatrixZ(), RotMatrixZYX\_gte()

## **RotMatrixX**

Find a rotation matrix around the X axis.

Library	Header File	Introduced	Documentation Date
libgte.lib	libgte.h	3.0	12/14/98

### Syntax

MATRIX *RotMatrixX(	
long r,	Rotation angle (input)
MATRIX *m)	Pointer to rotation matrix (output)

## Explanation

Generates a rotation queue in matrix *m* as the product of a rotation matrix around the X axis at rotation angle *r*. A value of 4096 represents a rotation angle of 360 degrees and as a matrix element, 4096 represents 1.0.

 $\begin{bmatrix} 1 & 0 & 0 \\ 0 & c & -s \\ 0 & s & c \end{bmatrix} \times m$ 

However,

 $\begin{array}{l} \mathrm{C} = \mathrm{cos} \; (\mathrm{r}) \\ m \; -\!\!> \mathrm{m} \; [\mathrm{i}] \; [\mathrm{j}] \\ r \end{array}$ 

, s = sin (r) : (1, 3, 12) : (1, 3, 12) (where 1.0 stands for 360 degrees)

### **Return value**

m.

## See also

RotMatrix...(), RotMatrix\_gte(), RotMatrixC(), RotMatrixY(), RotMatrixYXZ\_gte(), RotMatrixZ(), RotMatrixZYX\_gte()

## **RotMatrixY**

Find a rotation matrix around the Y axis.

Library	Header File	Introduced	Documentation Date
libgte.lib	libgte.h	3.0	12/14/98

### Syntax

MATRIX *RotMatrixY(	
long r,	Rotation angle (input)
MATRIX *m)	Pointer to rotation matrix (input/output)

### Explanation

Generates a rotation queue in matrix *m* as the product of a rotation matrix around the Y axis at rotation angle *r*. A value of 4096 represents a rotation angle of 360 degrees and as a matrix element, 4096 represents 1.0.

 $\begin{bmatrix} c & 0 & -s \\ 0 & 1 & 0 \\ s & 0 & c \end{bmatrix} \times m$ 

### However,

c = cos (r) m -> m [i] [j] r , s = sin (r) : (1, 3, 12) : (1, 3, 12) (where 1.0 stands for 360 degrees)

#### **Return value**

т

### See also

RotMatrix...()), RotMatrix\_gte(), RotMatrixC(), RotMatrixX(), RotMatrixYXZ\_gte(), RotMatrixZ(), RotMatrixZYX\_gte()

## RotMatrixYXZ\_gte

Find a rotation matrix from a rotation angle. Approximately 2 X faster than RotMatrixYXZ().

Library	Header File	Introduced	Documentation Date
libgte.lib	libgte.h	4.1	12/14/98

#### Syntax

MATRIX *RotMatrixYXZ_gte(	
SVECTOR *r,	Pointer to rotation angle (input)
MATRIX *m)	Pointer to rotation matrix (output)

#### Explanation

Generates a rotation queue in matrix m from the rotation angle (r[0], r[1], r[2]). A value of 4096 represents a rotation angle of 360 degrees, and as a matrix element, 4096 represents 1.0.

The matrix is found by performing the following multiplication. In GTE's coordinate transformation functions (such as RotTransPers()) a vector is multiplied beginning with the rightmost end. This produces rotation around the Z axis, Y axis, and X axis.

c1	0	s1		[1	0	0		C2	-s2	0	
0	1	0	х	0	c0	- s0	х	s2	c2 0	0	
– s1	0	c1		0	s0	c0 _		O	0	1	

However,

cO = cos (r[O]),	s0 = sin (r[0])
c1 = cos (r[1]),	s1 = sin (r[1])
c2 = cos (r[2]),	s2 = sin (r[2])
<i>m</i> -> m [i] [j]	: (1, 3, 12)
$r \rightarrow VX, VY, VZ$	: (1, 3, 12) (where 1.0 stands for 360
	degrees)

RotMatrixYXZ\_gte() is approximately 2 X faster than RotMatrixYXZ() but the result can be different (by 2/4096 or less).

RotMatrixYXZ() uses the same lookup table.

#### **Return value**

т

## See also

RotMatrix...(), RotMatrix\_gte(), RotMatrixC(), RotMatrixX(), RotMatrixY(), RotMatrixZ(), RotMatrixZYX\_gte()

## **RotMatrixZ**

Find a rotation matrix around the Z axis.

Library	Header File	Introduced	Documentation Date
libgte.lib	libgte.h	3.0	12/14/98

### Syntax

MATRIX *RotMatrixZ(	
long r,	Rotation angle input
MATRIX *m)	Pointer to rotation matrix output

## Explanation

Generates a rotation queue in matrix m as the product of a rotation matrix around the Z axis at rotation angle *r*. A value of 4096 represents a rotation angle of 360 degrees and as a matrix element, 4096 represents 1.0.

 $\begin{bmatrix} c & -s & 0 \\ s & c & 0 \\ 0 & 0 & 1 \end{bmatrix} \times m$ 

However,

 $\begin{array}{l} \mathrm{C} = \mathrm{cos} \ (\mathrm{r}), \\ m \ -> m \ [\mathrm{i}] \ [\mathrm{j}] \\ r \end{array}$ 

s = sin (r) : (1, 3, 12) : (1, 3, 12) (where 1.0 stands for 360 degrees)

### **Return value**

m.

### See also

RotMatrix...(), RotMatrix\_gte(), RotMatrixC(), RotMatrixX(), RotMatrixY(), RotMatrixYXZ\_gte(), RotMatrixZYX\_gte()

## RotMatrixZYX\_gte

Find a rotation matrix around the z, y, and x axis. Approximately 2 X faster than RotMatrixZYX.

Library	Header File	Introduced	Documentation Date
libgte.lib	libgte.h	4.1	12/14/98

#### Syntax

MATRIX *RotMatrixZYX_gte(	
SVECTOR *r,	Rotation angle (input)
MATRIX *m)	Pointer to rotation matrix (output)

#### Explanation

Generates a rotation queue from the rotation angle (r[0], r[1], r[2]) in matrix m. A value of 4096 represents 360 degrees; and in matrices, 4096 represents 1.0.

The matrix is obtained by doing the following multiplication. In a coordinate conversion function (such as RotTransPers) for GTE, a vector is multiplied beginning with the rightmost end. So, it is rotated around the X axis, Y axis, and Z axis.

C2	-s2	0		c1	0	s1		[1	0	0]
s2	c2	0	х	0	1	0	х	0	c0	- s0
0	0	1		-s1	0	c1		0	s0	0 - s0 c0

However,

cO = cos(r[O]),	s0 = sin (r[0])
c1 = cos (r[1]),	s1 = sin (r[1])
$c2 = \cos(r[2]),$	s2 = sin (r[2])
<i>m</i> -> m [i] [j]	: (1, 3, 12)
$r \rightarrow vx, vy, vz$	: (1, 3, 12) (where 1.0 stands for 360
	degrees)

RotMatrixZYX\_gte() is approximately 2 X faster than RotMatrixZYX() but the results can be different by up to 2/4096.

RotMatrixZYX() uses the same lookup table.

#### **Return value**

т

### See also

RotMatrix...(), RotMatrix\_gte(), RotMatrixC(), RotMatrixX(), RotMatrixY(), RotMatrixYXZ\_gte(), RotMatrixZ()

## RotMeshH

Perform coordinate transformation and perspective transformation.

Library	Header File	Introduced	Documentation Date
libgte.lib	libgte.h	3.0	12/14/98

### Syntax

void RotMeshH(	
short *Yheight,	Pointer to vertex Y coordinate (input)
DVECTOR *Vo,	Pointer to screen coordinate (output)
u_short *sz,	Pointer to SZ value (output)
u_short *flag,	Pointer to flag (output)
short Xoffset, short Zoffset,	Offsets for X and Z (input)
short m, short n,	Number of vertices (input)
<b>DVECTOR</b> *base)	Pointer to base address

### Explanation

Performs coordinate transformation and perspective transformation for the number of quadrilateral mesh vertices indicated by m x n.

Vo, sz and flag are not scalar quantities but represent m x n meshes. In other words, this function returns various vertex parameters such as DVECTOR vo[n][m], u\_short sz[n][m] and u\_short flag[n][m].

Arguments and internal data format are as follows:

Yheight	: (1, 15, 0)
Vo -> vx, vy	: (1, 15, 0)
SZ	: (0, 16, 0)
flag	: (0, 16, 0)
Xoffset, Zoffset	: (1, 15, 0)
<i>m</i> , <i>n</i>	: (1, 15, 0)
base	: (1, 15, 0)

The flag must normally be set between bit 27 and bit 12 of the 32-bit flag.

### See also

RotMeshPrimQ\_T(), RotMeshPrimR\_...(), RotMeshPrimS\_...()

## RotMeshPrimQ\_T

Two-dimensional mesh.

Library	Header File	Introduced	Documentation Date
libgte.lib	libgte.h	3.2	12/14/98

### Syntax

void RotMeshPrimQ_T(	
QMESH *msh,	Pointer to mesh model data
POLY_FT4 *prim,	Pointer to GPU packet that should be created
u_long *ot,	Pointer to ordering table
u_long otlen,	Ordering table length
long dpq,	Specifies whether depth cueing will be done $(1 = yes, 0 = no)$
long backc,	Specifies whether back clip will be done $(1 = yes, 0 = no)$
SCLIP *sclip,	Pointer to screen clip area
LINE_BUF *line_sxy)	Pointer to one line buffer for internal processing

### Explanation

Perform coordinate conversion, perspective conversion, normal line clip, clipping by screen coordinates (x, y, z) and linking to OT of the following two-dimensional mesh (QMESH) data.

The H direction vertex number must be a multiple of 3 ( $msh \rightarrow lenh = 3 \times n$ ).

1----2----3 | | | 4----5----6 | | | 7----8----9

Write texture as is (fog gathers, but do not calculate light source). Set the texture coordinates.

Use the following structures. (The line buffer is secured above 1H + 3 vertices). If scratch pad is used as a line buffer, it is faster.

```
typedef struct {
  long sminX;
  long smaxS;
  long sminY;
  long sminZ;
  long sminZ;
  long smaxZ;
  } SCLIP;
  typedef struct {
  long sxy;
  long code;
  } LINE_BUF;
```

### See also

RotMeshH(), RotMeshPrimR\_...(), RotMeshPrimS\_...()

# RotMeshPrimR\_...

The round mesh series of functions.

Library	Header File	Introduced	Documentation Date
libgte.lib	libgte.h	4.1	12/14/98

## Syntax

void RotMeshPrimR(	
TMESH *msh,	Pointer to mesh model data
POLY *prim,	Pointer to GPU packet that should be created
u_long *ot,	Pointer to ordering table
<b>u_long</b> otlen,	Ordering table length
long dpq,	Specifies whether depth cueing will be done $(1 = yes; 0 = no)$
u_long backc)	Specifies whether back clip will be done $(1 = yes; 0 = no)$

## Explanation

Perform coordinate conversion, perspective conversion, and linking to *ot* of the following round model mesh (rmesh) data.

23
$\Lambda$ $\Lambda$
f(x) = x
104

The following round mesh functions are supported in libgte:

### Table 8-3: Libgte Round Mesh Functions

Function name	Type of <i>prim</i> (2 <sup>nd</sup> arg)	Description
RotMeshPrimR_F3	POLY_F3	Perform flat shading with one vertex color (light source calculation).
RotMeshPrimR_FC3	POLY_F3	Perform complete painting with one vertex color (no light source calculation).
RotMeshPrimR_FCT3	POLY_FT3	Multiply texture with one vertex color (no light source calculation).
RotMeshPrimR_FT3	POLY_FT3	Multiply the flat-shaded items and the texture with one vertex color (light source calculation).
RotMeshPrimR_G3	POLY_G3	Perform Gouraud shading with vertex color (light source calculation).
RotMeshPrimR_GC3	POLY_G3	Perform complete Gouraud painting with vertex color (no light source calculation).
RotMeshPrimR_GCT3	POLY_GT3	Multiply the Gouraud completely painted items and the texture with vertex color (no light source calculation).
RotMeshPrimR_GT3	POLY_GT3	Multiply the Gouraud-shaded items and the texture with vertex color (light source calculation).
RotMeshPrimR_T3	POLY_FT3	Write out texture as-is.

## See also

RotMeshH(), RotMeshPrimQ\_T(), RotMeshPrimS\_...()

## RotMeshPrimS\_...

The strip mesh series of functions.

Library	Header File	Introduced	Documentation Date
libgte.lib	libgte.h	4.1	12/14/98

### Syntax

void RotMeshPrimS(	
TMESH *msh,	Pointer to mesh model data
POLY *prim,	Pointer to GPU packet that should be created
u_long *ot,	Pointer to ordering table
<b>u_long</b> otlen,	Ordering table length
long dpq,	Specifies depth cueing $(1 = yes; 0 = no)$
u_long backc)	Specifies back clip $(1 = yes; 0 = no)$

## Explanation

Perform coordinate conversion, perspective conversion, and linking to *ot* of the following strip model mesh (rmesh) data.

The following strip mesh functions are supported in libgte:

#### Table 8-4: Libgte Strip Mesh Functions

Function name	Type of <i>prim</i> (2 <sup>nd</sup> arg)	Description
RotMeshPrimS_F3	POLY_F3	Perform flat shading with one vertex color (light source calc.).
RotMeshPrimS_FC3	POLY_F3	Perform complete painting with one vertex color (no light source calculation).
RotMeshPrimS_FCT3	POLY_FT3	Multiply texture with one vertex color (no light source calc).
RotMeshPrimS_FT3	POLY_FT3	Multiply the flat-shaded items and the texture with 1 vertex color (light source calculation).
RotMeshPrimS_G3	POLY_G3	Perform Gouraud shading with vertex color (light source calc)
RotMeshPrimS_GC3	POLY_G3	Perform complete Gouraud painting with vertex color (no light source calculation).
RotMeshPrimS_GCT3	POLY_GT3	Multiply the Gouraud completely painted items and the textur with vertex color (no light source calculation).
RotMeshPrimS_GT3	POLY_GT3	Multiply the Gouraud-shaded items and the texture with verte color (light source calculation).
RotMeshPrimS_T3	POLY_FT3	Write out texture as-is.

## See also

RotMeshH(), RotMeshPrimQ\_T(), RotMeshPrimR\_...()

# RotNclip3

Perform coordinate transformation and perspective transformation for three points, and find an interpolation value and outer product for depth cueing.

Library	Header File	Introduced	Documentation Date
libgte.lib	libgte.h	2.x	12/14/98

## Syntax

rs (input)
inates (output)
olation value (output)
alue (output)
utput)

## Explanation

A coordinate transformation of three points v0, v1, v2 is performed using a rotation matrix. Next a perspective transformation is performed and three screen coordinates sx0, sx1, and sx2 are returned. An interpolation value for depth cueing on v2 to p is also returned. Finally, we also receive 1/4 of the Z value of the screen coordinates for v2 to otz.

<i>v0, v1, v2 -&gt;</i> vx, vy, vz	: (1, 15, 0)
sxy0, sxy1, sxy2	: (1, 15, 0), (1, 15, 0)
ρ	: (0, 20, 12)
otz	: (0, 32, 0)
flag	: (0, 32, 0)

When the return value is negative, SX, SY, etc. are incorrect. When SX and SY are needed, use RotTransPer3().

## **Return value**

Outer product of (sx0, sy0), (sx1, sy1), (sx2, sy2)

### See also

RotNclip3\_nom(), RotNclip4()

# RotNclip3\_nom

Perform coordinate and perspective transformation for three points; get interpolation value and outer product for depth cueing. Results obtained through GTE.

Library	Header File	Introduced	Documentation Date
libgte.lib	libgte.h	2.x	12/14/98

### Syntax

long RotNclip3\_nom (SVECTOR \*v0, SVECTOR \*v1, SVECTOR \*v2) Pointer to vectors (input)

## Explanation

After performing coordinate transformation for local coordinate vectors v0, v1, and v2 using a rotation matrix, this function performs perspective transformation and stores three screen coordinates sx0, sy0, sz0, sx1, sy1, sz1, sx2, sy2, and sz2, the interpolation value p for depth cueing corresponding to v2, and an outer product value (opz) for (sx0,sy0), (sx1,sy1), and (sx2,sy2) in GTE's internal register.

<i>v0, v1, v2 -&gt;</i> vx, vy, vz	: (1, 15, 0)
sx0, sy0, sz0	: (1, 15, 0), (1, 15, 0), (0,16,0)
sx1, sy1, sz1	: (1, 15, 0), (1, 15, 0), (0,16,0)
sx2,sy2, sz2	: (1, 15, 0), (1, 15, 0), (0,16,0)
p	: (0, 20, 12)
otz	: (0, 32, 0)
flag	: (0, 32, 0)

The operation result(s) must be retrieved from the GTE (for further information, refer to the Inline Reference documentation):

- (sz0,sz1,sz2) is read by macro read\_sz\_fifo3
- ((sx0,sy0), (sx1,sy1), (sx2,sy2)) is read by macro read\_sxsy\_fifo3
- p is read by macro read\_p
- opz is read by macro read\_opz
- flag is returned in register v0.

### **Return value**

None.

See also RotNclip3(), RotNclip4()

# RotNclip4

Perform coordinate transformation and perspective transformation for four points, and find an interpolation value and outer product for depth cueing.

Library	Header File	Introduced	Documentation Date
libgte.lib	libgte.h	2.x	12/14/98

## Syntax

long RotNclip4(	Pointer to vectors (input)
SVECTOR *v0, SVECTOR *v1, SVECTOR *v2, SVECTOR *v3,	Pointer to coordinates (output)
long *sxy0, long *sxy1, long *sxy2, long *sxy3,	Pointer to interpolation value
long *p,	(output)
long *otz,	Pointer to OTZ value (output)
long *flag)	Pointer to flag (output)

## Explanation

A coordinate transformation of four points v0, v1, v2, v3 is performed using a rotation matrix. Next a perspective transformation is performed and three screen coordinates sx0, sx1, sx2, and sx3 are returned. An interpolation value for depth cueing on v2 to p is also returned. Finally, we also receive 1/4 of the Z value of the screen coordinates for v2 to otz.

<i>v0, v1, v2, v3 -&gt;</i> vx, vy, vz	: (1, 15, 0)
sxy0, sxy1, sxy2, sxy3	: (1, 15, 0), (1, 15, 0)
p	: (0, 20, 12)
otz	: (0, 32, 0)
flag	: (0, 32, 0)

When the return value is negative, SX, SY, etc. are incorrect. When SX and SY are required, use RotTransPers4().

## **Return Value**

Outer product of (sx0, sy0), (sx1, sy1), (sx2, sy2)

### See also

RotNclip3()

## RotPMD\_...

The independent vertex PMD data series of functions.

Library	Header File	Introduced	Documentation Date
libgte.lib	libgte.h	4.1	12/14/98

### Syntax

void RotPMD(	
long *pa,	Pointer to starting address of PRIMITIVE Gp
u_long *ot,	Pointer to starting address of OT
int otlen,	Length of OT (number of bits)
int id,	Double buffer ID
int backc)	Normal line clipping ON/OFF (0: ON)

### Explanation

These functions perform coordinate transformations and perspective transformations on all three and fourside polygons included in the independent vertex PRIMITIVE Gp, then complete the GPU packet and link it to OT.

Only polygons with an SZ value within the range [h/2, 2^16] may be linked.

The following independent vertex PMD functions are supported in libgte:

### Table 8-5: Libgte Independent Vertex PMD Functions

Function Name	Description
RotPMD_F3	Flat triangle
RotPMD_F4	Flat quadrilateral
RotPMD_FT3	Flat textured triangle
RotPMD_FT4	Flat textured quadrilateral
RotPMD_G3	Gouraud triangle
RotPMD_G4	Gouraud quadrilateral
RotPMD_GT3	Gouraud textured triangle
RotPMD_GT4	Gouraud textured quadrilateral

An error may occur when placing model data (PRIMITIVEGp) on the scratch pad.

#### See also

RotPMD\_SV\_...(), RotRMD\_...(), RotRMD\_SV\_...(), RotSMD\_...(), RotSMD\_SV\_...()

# RotPMD\_SV\_...

The shared vertex PMD data series of functions.

Library	Header File	Introduced	Documentation Date
libgte.lib	libgte.h	4.1	12/14/98

## Syntax

void RotPMD_SV(	
long *pa,	Pointer to starting address of PRIMITIVE Gp
long *va,	Pointer to starting address of VERTEX Gp
u_long *ot,	Pointer to starting address of OT
int otlen,	Length of OT (number of bits)
int id,	Double buffer ID
int backc)	Normal line clipping ON/OFF (0: ON)

### Explanation

These functions perform coordinate and perspective transformations on all three- and four-sided polygons included in the shared vertex PRIMITIVE Gp, then complete the GPU packet and link it to OT.

Only polygons with an SZ value within the range [h/2, 2^16] may be linked.

The following shared vertex PMD functions are supported:

### Table 8-6: Libgte Independent Vertex PMD Functions

Function Name	Description
RotPMD_SV_F3	Flat triangle
RotPMD_SV_F4	Flat quadrilateral
RotPMD_SV_FT3	Flat textured triangle
RotPMD_SV_FT4	Flat textured quadrilateral
RotPMD_SV_G3	Gouraud triangle
RotPMD_SV_G4	Gouraud quadrilateral
RotPMD_SV_GT3	Gouraud textured triangle
RotPMD_SV_GT4	Gouraud textured quadrilateral

## See also

RotPMD\_...(), RotRMD\_...(), RotRMD\_SV\_...(), RotSMD\_...(), RotSMD\_SV\_...()

## RotRMD\_...

The independent vertex RMD data series of functions.

Library	Header File	Introduced	Documentation Date
libgte.lib	libgte.h	4.1	12/14/98

### Svntax

void RotRMD(	
long *pa,	Pointer to starting address of PRIMITIVE Gp
u_long *ot,	Pointer to starting address of OT
int otlen,	Length of OT (number of bits)
int id,	Double buffer ID
int sclip,	Screen clip ON/OFF (ON=1)
int hclip,	H direction clip ([0,hclip]=display)
int vclip,	V direction clip ([0,vclip]=display)
int nclipmode)	Near Z clip mode (0=0,SCRZ/2=1)

## Explanation

These functions perform coordinate transformations and perspective transformations on all three and foursided polygons included in independent vertex type PRIMITIVE Gp, then create GPU packets and link them to OT.

If sclip = 0, all polygons are displayed.

If sclip = 1, only polygons having at least one vertex that is included in the square ([0,hclip],[0,vclip]) are displayed.

If *nclipmode* = 0, polygons are far and near clipped by  $sz=[0,2^{16}]$ .

If nclipmode = 1, polygons are far and near clipped by  $sz=[h, 2^{16}]$  (h=distance of eye to screen).

No polygons are backface clipped.

The following independent vertex RMD functions are supported:

### Table 8-7: Libgte Independent Vertex RMD Functions

Function Name	Description	
RotRMD_F3	Flat triangle	
RotRMD_F4	Flat quadrilateral	
RotRMD_FT3	Flat textured triangle	
RotRMD_FT4	Flat textured quadrilateral	
RotRMD_G3	Gouraud triangle	
RotRMD_G4	Gouraud quadrilateral	
RotRMD_GT3	Gouraud textured triangle	
RotRMD_GT4	Gouraud textured quadrilateral	

An error may occur when placing model data (PRIMITIVEGp) on the scratch pad.

See also

RotPMD\_...(), RotPMD\_SV\_...(), RotRMD\_SV\_...(), RotSMD\_...(), RotSMD\_SV\_...()

# RotRMD\_SV\_...

The shared vertex RMD data series of functions.

Library	Header File	Introduced	Documentation Date
libgte.lib	libgte.h	4.1	12/14/98

### Syntax

void RotRMD_SV(	
long *pa,	Pointer to starting address of PRIMITIVE Gp
u_long *ot,	Pointer to starting address of OT
int otlen,	Length of OT (number of bits)
int id,	Double buffer ID
int sclip,	Screen clip ON/OFF (ON=1)
int hclip,	H direction clip ([0,hclip]=display)
int vclip,	V direction clip ([0,vclip]=display)
int nclipmode)	Near Z clip mode (0=0,SCRZ/2=1)

## Explanation

These functions perform coordinate and perspective transformations on all three and four-sided polygons included in shared vertex type PRIMITIVE Gp, then create GPU packets and link them to OT.

If sclip = 0, all polygons are displayed.

If *sclip* = 1, only polygons having at least one vertex that is included in the square ([0,*hclip*],[0,*vclip*]) are displayed.

If *nclipmode* = 0, polygons are far&near clipped by  $sz=[0,2^{16}]$ .

If nclipmode = 1, polygons are far&near clipped by sz=[h,2^16] (h=distance of eye to screen).

No polygons are backface clipped.

The following shared vertex RMD functions are supported:

#### Table 8-8: Libgte Shared Vertex RMD Functions

Function Name	Description
RotRMD_SV_F3	Flat triangle
RotRMD_SV_F4	Flat quadrilateral
RotRMD_SV_FT3	Flat textured triangle
RotRMD_SV_FT4	Flat textured quadrilateral
RotRMD_SV_G3	Gouraud triangle
RotRMD_SV_G4	Gouraud quadrilateral
RotRMD_SV_GT3	Gouraud textured triangle
RotRMD_SV_GT4	Gouraud textured quadrilateral

### See also

RotPMD\_...(), RotPMD\_SV\_...(), RotRMD\_...(), RotSMD\_...(), RotSMD\_SV\_...()

## RotSMD\_...

The independent vertex SMD data series of functions.

Library	Header File	Introduced	Documentation Date
libgte.lib	libgte.h	4.1	12/14/98

### Svntax

void RotSMD(	
long *pa,	Pointer to starting address of PRIMITIVE Gp
u_long *ot,	Pointer to starting address of OT
int otlen,	Length of OT (number of bits)
int id,	Double buffer ID
int sclip,	Screen clip ON/OFF (ON=1)
int hclip,	H direction clip ([0,hclip]=display)
int vclip,	V direction clip ([0,vclip]=display)
int nclipmode)	Near Z clip mode (0=0,SCRZ/2=1)

## Explanation

These functions perform coordinate transformations and perspective transformations on all three and foursided polygons included in independent vertex type PRIMITIVE Gp, then create GPU packets, and link them to OT.

If sclip = 0, all polygons are displayed.

If sclip = 1, only polygons with at least one vertex that is included in the square ([0,hclip],[0,vclip]) are displayed.

If *nclipmode* = 0, polygons are far&near clipped by  $sz=[0,2^{16}]$ .

If nclipmode = 1, polygons are far&near clipped by sz=[h,2^16] (h=distance of eye to screeen).

All polygons are backface clipped.

The following independent vertex SMD functions are supported in libgte:

### Table 8-9: Libgte Independent Vertex SMD Functions

Function Name	Description	
RotSMD_F3	Flat triangle	
RotSMD_F4	Flat quadrilateral	
RotSMD_FT3	Flat textured triangle	
RotSMD_FT4	Flat textured quadrilateral	
RotSMD_G3	Gouraud triangle	
RotSMD_G4	Gouraud quadrilateral	
RotSMD_GT3	Gouraud textured triangle	
RotSMD_GT4	Gouraud textured quadrilateral	

An error may occur when placing model data (PRIMITIVEGp) on the scratch pad.

See also

RotPMD\_...(), RotPMD\_SV\_...(), RotRMD\_...(), RotRMD\_SV\_...(), RotSMD\_SV\_...()

# RotSMD\_SV\_...

The shared vertex SMD data series of functions.

Library	Header File	Introduced	Documentation Date
libgte.lib	libgte.h	4.1	12/14/98

## Syntax

void RotSMD_SV(	
long *pa,	Pointer to starting address of PRIMITIVE Gp
u_long *ot,	Pointer to starting address of OT
int otlen,	Length of OT (number of bits)
int id,	Double buffer ID
int sclip,	Screen clip ON/OFF (ON=1)
int hclip,	H direction clip ([0,hclip]=display)
int vclip,	V direction clip ([0,vclip]=display)
int nclipmode)	Near Z clip mode (0=0,SCRZ/2=1)

## Explanation

These functions perform coordinate transformations and perspective transformations on all three and foursided polygons included in shared vertex type PRIMITIVE Gp, then create GPU packets, and link them to OT.

If sclip = 0, all polygons are displayed.

If sclip = 1, only polygons with at least one vertex that is included in the square ([0, hclip], [0, vclip]) are displayed.

If *nclipmode* = 0, polygons are far&near clipped by  $sz=[0,2^{16}]$ .

If *nclipmode* = 1, polygons are far&near clipped by sz=[h,2^16] (h=distance of eye to screeen).

All polygons are backface clipped.

The following shared vertex SMD functions are supported in libgte:

### Table 8-10: Libgte Shared Vertex SMD Functions

Function Name	Description
RotSMD_SV_F3	Flat triangle
RotSMD_SV_F4	Flat quadrilateral
RotSMD_SV_FT3	Flat textured triangle
RotSMD_SV_FT4	Flat textured quadrilateral
RotSMD_SV_G3	Gouraud triangle
RotSMD_SV_G4	Gouraud quadrilateral
RotSMD_SV_GT3	Gouraud textured triangle
RotSMD_SV_GT4	Gouraud textured quadrilateral

See also

RotPMD\_...(), RotPMD\_SV\_...(), RotRMD\_...(), RotRMD\_SV\_...(), RotSMD\_...()

# **RotTrans**

Perform coordinate transformation using a rotation matrix.

Library	Header File	Introduced	Documentation Date
libgte.lib	libgte.h	2.x	12/14/98

### Syntax

void RotTrans(	
SVECTOR *v0,	Pointer to vector (input)
VECTOR *v1,	Pointer to vector (output)
long *flag)	Pointer to flag

## Explanation

Calculates  $v1 = RTM \times v0$ .

<i>v0 -&gt;</i> vx, vy, vz	: (1, 15, 0)
v1 -> vx, vy, vz	: (1, 31, 0)
flag	: (0, 32, 0)

## See also

RotTrans\_nom(), RotTransPers(), RotTransPers3(), RotTransPers3N(), RotTransPers4(), RotTransPersN(), RotTransSV(), TransRot\_32()

# RotTrans\_nom

Perform coordinate transformation using a rotation matrix. Results obtained through GTE.

Library	Header File	Introduced	Documentation Date
libgte.lib	libgte.h	2.x	12/14/98

#### Syntax

#### void RotTrans\_nom ( SVECTOR \*v0)

Pointer to vector (input)

### Explanation

Calculates  $v1 = RTM \times v0$ .

<i>v0</i> -> vx, vy, vz	: (1, 15, 0)
$v1 \rightarrow vx, vy, vz$	: (1, 31, 0)
flag	: (0, 32, 0)

The operation result(s) must be retrieved from the GTE. (For further information, refer to the Inline Reference documentation.)

- (v1->vx,v1->vy,v1->vz) is read by macro read\_mt
- flag is read by macro read\_flag.

#### See also

RotTrans(), RotTransPers(), RotTransPers3(), RotTransPers3N(), RotTransPers4(), RotTransPersN(), RotTransSV()

# **RotTransPers**

Perform coordinate and perspective transformation for one vertex.

Library	Header File	Introduced	Documentation Date
libgte.lib	libgte.h	2.x	12/14/98

#### Syntax

long RotTransPers(	
SVECTOR *v0,	Pointer to vertex coordinate vector (input)
long *sxy,	Pointer to screen coordinates
long *p,	Pointer to interpolated value
long *flag)	Pointer to flag

### Explanation

After converting the coordinate vector v0 with a rotation matrix, the function performs perspective transformation, and returns screen coordinates sx, sy. It also returns an interpolated value for depth cueing in p.

<i>vO</i> -> vx, vy, vz	: (1, 15, 0)
SXY	: (1, 15, 0), (1, 15, 0)
p	: (0, 20, 12)
flag	: (0, 32, 0)

### **Return value**

1/4 of the screen coordinate Z component sz.

#### See also

RotTrans(), RotTransPers\_nom(), RotTransPers3(), RotTransPers3N(), RotTransPers4(), RotTransPersN(), RotTransSV(), TransRotPers()

# RotTransPers\_nom

Perform coordinate and perspective transformation for one vertex. Results obtained through GTE.

Library	Header File	Introduced	Documentation Date
libgte.lib	libgte.h	2.x	12/14/98

### Syntax

long RotTransPers_nom(	
SVECTOR *v0)	

Pointer to vertex coordinate vector (input)

### Explanation

After converting the coordinate vector v0 with a rotation matrix, the function performs perspective transformation, and stores screen coordinates sx, sy, sz and the interpolated value p for depth cueing in the GTE internal register.

The argument and internal data format is as follows:

<i>v0 -&gt;</i> vx, vy, vz	: (1, 15, 0)
SX	: (1, 15, 0)
sy	: (1, 15, 0)
SZ	: (0, 16, 0)
p	: (0, 20, 12)
flag	: (0, 32, 0)

sz is read by macro read\_sz2, (sx,sy) is read by macro read\_sxsy2, p is read by macro read\_p and flag is read by macro read\_flag.

The operation result(s) must be retrieved from the GTE.

For further information, refer to the Inline Reference documentation.

#### **Return value**

None.

#### See also

RotTrans(), RotTransPers\_nom(), RotTransPers3(), RotTransPers3N(), RotTransPers4(), RotTransPersN(), RotTransSV()

# **RotTransPers3**

Perform coordinate and perspective transformation of three vertices.

Library	Header File	Introduced	Documentation Date
libgte.lib	libgte.h	2.x	12/14/98

### Syntax

Pointer to vertex coordinate vectors
Pointer to screen coordinates
Pointer to depth cueing interpolated value
Pointer to flag

#### Explanation

Transforms the three coordinate vectors v0, v1, and v2 using a rotation matrix, performs perspective transformation, and returns three screen coordinates sxy0, sxy1, and sxy2. It also returns to p an interpolated value for depth cueing corresponding to v2.

<i>v0, v1, v2 -&gt;</i> vx, vy, vz	: (1, 15, 0)
sxy0, sxy1, sxy2	: (1, 15, 0), (1, 15, 0)
ρ	: (0, 20, 12)
flag	: (0, 32, 0)

### **Return value**

1/4 of the screen coordinate Z component sz corresponding to v2.

#### See also

RotTrans(), RotTransPers(), RotTransPers3\_nom(), RotTransPers3N(), RotTransPers4(), RotTransPersN(), RotTransSV(), TransRotPers3()

# RotTransPers3\_nom

Perform coordinate and perspective transformation of three vertices. Results obtained through GTE.

Library	Header File	Introduced	Documentation Date
libgte.lib	libgte.h	2.x	12/14/98

### Syntax

long RotTransPers3\_nom( SVECTOR \*v0, SVECTOR \*v1, SVECTOR \*v2)

Pointers to vertex coordinate vectors

### Explanation

After performing coordinate transformation for local coordinate vectors v0, v1, and v2 using a rotation matrix, this function performs perspective transformation and stores three screen coordinates sx0, sy0, sz0, sx1, sy1, sz1, sx2, sy2, sz2 and the interpolation value p for depth cueing corresponding to v2 in GTE's internal register.

The argument and internal data format is as follows:

<i>v0</i> , <i>v1</i> , <i>v2</i> -> vx, vy, vz	: (1, 15, 0)
sx0, sy0, sz0	: (1, 15, 0), (0, 16, 0)
sx1, sy1, sz1	: (1, 15, 0), (0, 16, 0)
sx2, sy2, sz2	: (1, 15, 0), (0, 16, 0)
p	: (0, 20, 12)
flag	: (0, 32, 0)

(sz0,sz1,sz2) is read by macro read\_sz\_fifo3, ((sx0,sy0), (sx1,sy1),(sx2,sy2) is read by macro read\_sxsy\_fifo3, p is read by macro read\_p and flag is read by macro read\_flag.

The operation result(s) must be retrieved from the GTE.

For further information, refer to the Inline Reference documentation.

#### **Return value**

None.

#### See also

RotTrans(), RotTransPers(), RotTransPers3(), RotTransPers3N(), RotTransPers4(), RotTransPersN(), RotTransSV()

# RotTransPers3N

Perform coordinate and perspective transformation for multiple triangles

Library	Header File	Introduced	Documentation Date
libgte.lib	libgte.h	3.0	12/14/98

#### Syntax

void RotTransPers3N(	
SVECTOR *v0,	Pointer to vertex coordinate vector (input)
<b>DVECTOR</b> *v1,	Pointer to vertex coordinate vector (output)
u_short *sz,	Pointer to SZ value (output)
u_short *flag,	Pointer to flag (output)
long n)	Number of triangles to process (number of input vertices/3)

### Explanation

Executes RotTransPers3() for the number of triangles specified by *n*. It transforms 3 vertices at a time and stores 3 screen coordinates, an *sz* value and a *flag* value.

v0 points to an array of SVECTOR that must be 3 times *n* in length. v1 points to an array of DVECTOR (screen coordinates) that must be 3 times *n* in length. *sz* and *flag* point to arrays of shorts that must each be *n* in length.

Arguments and internal data formats are as follows:

<i>v0</i> -> vx, vy, vz	: (1, 15, 0)
v1 -> vx, vy	: (1, 15, 0)
SZ	: (0, 16, 0)
flag	: (0, 16, 0)

Since the flag is a short, it has been right-shifted 12 places, so the information returned is that normally found between bits 27 and 12 in the 32-bit flag.

#### See also

RotTrans(), RotTransPers(), RotTransPers3(), RotTransPers4(), RotTransPersN(), RotTransSV()

# **RotTransPers4**

Perform coordinate and perspective transformation for 4 vertices.

Library	Header File	Introduced	Documentation Date
libgte.lib	libgte.h	2.x	12/14/98

### Syntax

long RotTransPers4( SVECTOR *v0, SVECTOR *v1, SVECTOR *v2, SVECTOR *v3,	Pointer to vectors (input)
long *sxy0, long *sxy1, long *sxy2, long *sxy3,	Pointer to screen coordinates
long *p,	Pointer to interpolated value for depth cueing
long *flag)	Pointer to flag

### Explanation

After transforming the four coordinate vectors v0, v1, v2, and v3 using a rotation matrix, the function performs perspective transformation, and returns four screen coordinates sxy0, sxy1, sxy2, and sxy3. It also returns an interpolation value for depth cueing to p corresponding to v3. The argument format is as follows:

<i>v0, v1, v2, v3 -&gt;</i> vx, vy, vz	: (1, 15, 0)
sxy0, sxy1, sxy2, sxy3	: (1, 15, 0), (1,15,0)
p	: (0, 20, 12)
flag	: (0, 16, 0)

### **Return value**

1/4 of the Z component sz of the screen coordinates corresponding to v3.

#### See also

RotTrans(), RotTransPers(), RotTransPers3(), RotTransPers3N(), RotTransPers4\_nom(), RotTransPersN(), RotTransSV()

# RotTransPers4\_nom

Perform coordinate and perspective transformation for 4 vertices. Results obtained through GTE.

Library	Header File	Introduced	Documentation Date
libgte.lib	libgte.h	2.x	12/14/98

#### Syntax

long RotTransPers4\_nom( SVECTOR \*v0, SVECTOR \*v1, SVECTOR \*v2, SVECTOR \*v3)

Pointer to vectors (input)

#### Explanation

After performing coordinate transformation for local coordinate vectors v0, v1, v2 and v3 using a rotation matrix, this function performs perspective transformation and stores three screen coordinates (sz0), (sx1,sy1,sz1), (sx2,sy2,sz2),(sx3,sy3,sz3), and the interpolation value p for depth cueing corresponding to v3 in GTE's internal register.

The argument and internal data format is as follows:

<i>v0,v1,v2-&gt;</i> vx, vy, v	: (1, 15, 0)
sx0,sy0,sz0	: (1,15,0), (1,15,0), (0,16,0)
sx1,sy1,sz1	: (1,15,0), (1,15,0), (0,16,0)
sx2,sy2,sz2	: (1,15,0), (1,15,0), (0,16,0)
sx3,sy3,sz3	: (1,15,0), (1,15,0), (0,16,0)
р	: (0,20,12)
flag	: (0,32,0)

(sz0,sz1,sz2,sz3) is read by macro read\_sz\_fifo4, ((sx1,sy1),(sx2,sy2),(sx3,sy3) is read by macro read\_sxsy\_fifo3 and p is read by macro read\_p. (sx0,sy0) is returned in register v1. flag is returned in register v0.

The operation result(s) must be retrieved from the GTE.

For further information, refer to the Inline Reference documentation.

#### **Return value**

flag

#### See also

RotTrans(), RotTransPers(), RotTransPers3(), RotTransPers3N(), RotTransPers4(), RotTransPersN(), RotTransSV()

# **RotTransPersN**

Perform coordinate and perspective transformation.

Library	Header File	Introduced	Documentation Date
libgte.lib	libgte.h	3.0	12/14/98

### Syntax

void RotTransPersN(	
SVECTOR *v0,	Pointer to vertex coordinate vector (input)
<b>DVECTOR</b> *v1,	Pointer to vertex coordinate vector (output)
u_short *sz,	Pointer to SZ value (output)
u_short *p,	Pointer to intepolation value (output)
u_short *flag,	Pointer to flag (output)
long n)	Number of vertices (output)

### Explanation

Executes RotTransPers() for the number of vertices specified by *n*.

The arguments and internal data formats are as follows:

<i>v0</i> -> vx, vy, vz	: (1, 15, 0)
v1 -> vx, vy	: (1, 15, 0)
SZ	: (0, 16, 0)
flag	: (0, 16, 0)

The flag must normally be set between bits 27 and 12 of the 32-bit flag.

### See also

RotTrans(), RotTransPers(), RotTransPers3(), RotTransPers3N(), RotTransPers4(), RotTransSV()

# **RotTransSV**

Perform coordinate translation with rotation matrix.

Library	Header File	Introduced	Documentation Date
libgte.lib	libgte.h	3.2	12/14/98

## Syntax

void RotTransSV(	
SVECTOR *v0,	Pointer to input: vector
SVECTOR *v1,	Pointer to output: vector
long *flag)	Pointer to output: flag

### Explanation

RotTrans output short vector edition

 $v1 = RTM \times v0$ 

<i>v0</i> >vx,vy,vy	: (1,15,0)
v1->vx,vy,vz	: (1,15,0)
flag	: (0,32,0)

### See also

RotTrans(), RotTransPers(), RotTransPers3(), RotTransPers3N(), RotTransPers4(), RotTransPersN()

# rsin

Sine.

Library	Header File	Introduced	Documentation Date
libgte.lib	libgte.h	3.0	12/14/98

#### Syntax

int rsin( int a)

Angle (in PlayStation format)

### Explanation

Finds the sine function of the angle (in PlayStation format) (4096 = 360 degrees = 2pai) using fixed-point math (where 4096=1.0).

a : PlayStation format (4096 = 360 degrees = 2pai)

Compared to csin(), rsin() is faster and takes up more space.

#### **Return value**

sin (a) : (1, 19, 12)

### See also

csin(), rcos(), ratan2()

# **ScaleMatrix**

Scale a matrix.

Library	Header File	Introduced	Documentation Date
libgte.lib	libgte.h	2.x	12/14/98

#### Syntax

MATRIX *ScaleMatrix(	
MATRIX *m,	Pointer to matrix (output)
VECTOR *v)	Pointer to scale vector (input)

#### Explanation

Scales m by v. The components of v are fixed point decimals in which 1.0 represents 4096.

: (1, 19, 12) : (1, 19, 12)

lf:

 $m = \begin{bmatrix} a00 & a01 & a02 \\ a10 & a11 & a12 \\ a20 & a21 & a22 \end{bmatrix}, \quad v = [sx, sy sz]$ 

Then:

 $m = \begin{bmatrix} a00 \text{ x sx} & a01 \text{ x sy} & a02 \text{ x sz} \\ a10 \text{ x sx} & a11 \text{ x sy} & a12 \text{ x sz} \\ a20 \text{ x sx} & a21 \text{ x sy} & a22 \text{ x sz} \end{bmatrix}$ 

*m* -> m [i] [j] *v* -> vx, vy, vz

#### **Return value**

т

### See also

ScaleMatrixL()

# **ScaleMatrixL**

Scale a matrix.

Library	Header File	Introduced	Documentation Date
libgte.lib	libgte.h	3.0	12/14/98

#### Syntax

MATRIX *ScaleMatrixL(	
MATRIX *m,	Pointer to matrix (output)
VECTOR *v)	Pointer to scale vector (input)

#### Explanation

Scales matrix *m* by *v*. The elements of *v* are fixed point numbers in which 4096 represents a value of 1.0.

lf:

 $m = \begin{bmatrix} a00 & a01 & a02 \\ a10 & a11 & a12 \\ a20 & a21 & a22 \end{bmatrix}, \quad v = [sx sy sz]$ 

### Then:

 $m = \begin{bmatrix} a00 \times sx & a01 \times sx & a02 \times sx \\ a10 \times sy & a11 \times sy & a12 \times sy \\ a20 \times sz & a21 \times sz & a22 \times sz \end{bmatrix}$ 

*m* -> m [i] [j] *v* -> vx, vy, vz

### : (1, 19, 12) : (1, 19, 12)

### **Return value**

т

### See also

ScaleMatrix()

# SetBackColor

Set back color vector.

Library	Header File	Introduced	Documentation Date
libgte.lib	libgte.h	2.x	12/14/98

### Syntax

void SetBackColor( long *rbk*, long *gbk*, long *bbk*)

Colors (input)

### Explanation

Sets the back color vector to (*rbk*, *gbk*, *bbk*). Color values are in the range 0 to 255.

(rbk, gbk, bbk) : (0, 32, 0)

### See also

SetFarColor()

# **SetColorMatrix**

Set a local color matrix.

Library	Header File	Introduced	Documentation Date
libgte.lib	libgte.h	2.x	12/14/98

### Syntax

void SetColorMatrix(
MATRIX \*m)

### Arguments

*m* Pointer to matrix (input)

### Explanation

Sets a local color matrix specified by m.

*m* -> m [i] [j] : (1, 3, 12)

#### See also

# SetFarColor

Set far color vectors.

Library	Header File	Introduced	Documentation Date
libgte.lib	libgte.h	2.x	12/14/98

### Syntax

void SetFarColor(

long rfc, long gfc, long bfc) Color values (input)

### Explanation

Sets the far color vector to (rfc, gfc, bfc). Color values are in the range 0 to 255.

(rfc, gfc, bfc) : (0, 32, 0)

### See also

SetBackColor()

# SetFogFar

Set a fog parameter.

Library	Header File	Introduced	Documentation Date
libgte.lib	libgte.h	2.x	12/14/98

# Syntax

void SetFogFar(	
long a,	Z value (0 – 65536)
long h)	Distance between visual point and screen

# Explanation

*a* defines the Z value at which fog is 100%. A Z value of 0.2 × *a* will automatically make fog 0%.

a : (0, 32, 0) h : (0, 32, 0)

### See also

SetFogNear(), SetFogNearFar()

# SetFogNear

Set a fog parameter.

Library	Header File	Introduced	Documentation Date
libgte.lib	libgte.h	2.x	12/14/98

# Syntax

void SetFogNear(	
long a,	Z value (0 – 65536 x .2)
long h)	Distance between visual point and screen
Explanation	
a defines the Z value at wh	hich fog is 0%. A Z value of 5 x $a$ will automatically make fog 100%.
3	(0, 32, 0)

a h : (0, 32, 0) : (0, 32, 0)

### See also

SetFogFar(), SetFogNearFar()

# SetFogNearFar

Set the fog parameters.

Library	Header File	Introduced	Documentation Date
libgte.lib	libgte.h	3.2	12/14/98

### Syntax

void SetFogNearFar(	
long a,	Z value with fog at 0% (0 – 65536)
long b,	Z value with fog at 100% (0 – 65536)
long h)	Distance between visual point and screen

### Explanation

*a* defines the Z value with fog at 0%. *b* defines the Z value with fog at 100%.

(b-a ) > = 100.

The actual value set to the DQA and DQB GTE register is calculated using the method below:

c = (b << 12) / (b - a)

DQA = (K / h) << 8

DQB = c << 12

However, since the DQA register is 16 bit, a limit of 16 bits is set.

а	: (0, 32, 0)
b	: (0, 32, 0)
h	: (0, 32, 0)

### See also

SetFogFar(), SetFogNear()

# SetGeomOffset

Set offset values.

Library	Header File	Introduced	Documentation Date
libgte.lib	libgte.h	2.x	12/14/98

### **Syntax**

void SetGeomOffset( long ofx, long ofy) Offs

Offset input values

### Explanation

Sets the offset values (ofx, ofy).

*ofx*, *ofy* : (1, 31, 0)

### See also

SetGeomScreen()

# SetGeomScreen

Set the projection.

Library	Header File	Introduced	Documentation Date
libgte.lib	libgte.h	2.x	12/14/98

### Syntax

void SetGeomScreen(
long h) Distance

### Explanation

Sets the distance h (projection) from a visual point (the eye) to the screen.

h : (0, 32, 0)

### See also

SetGeomOffset()

# **SetLightMatrix**

Set a local light matrix.

Library	Header File	Introduced	Documentation Date
libgte.lib	libgte.h	2.x	12/14/98

#### **Syntax**

# void SetLightMatrix( MATRIX \*m)

Pointer to matrix (input)

### Explanation

Sets a local light matrix specified by *m*.

*m* -> m [i] [j] : (1, 3, 12)

### See also

# **SetMulMatrix**

Multiply two matrices and set one rotation matrix.

Library	Header File	Introduced	Documentation Date
libgte.lib	libgte.h	3.0	12/14/98

### Syntax

# MATRIX \*SetMulMatrix(

MATRIX \*m0, MATRIX \*m1) Pointer to input matrices

### Explanation

Multiplies two matrices and stores that value in one constant rotation matrix.

*m*0, *m*1 -> m [i] [j] : (1, 3, 12)

### **Return value**

Returns m0.

#### See also

SetMulRotMatrix()

# **SetMulRotMatrix**

Multiply constant rotation matrix by a matrix and set one constant rotation matrix.

Library	Header File	Introduced	Documentation Date
libgte.lib	libgte.h	3.6	12/14/98

### Syntax

MATRIX \*SetMulRotMatrix( MATRIX \*m0) Pointer to input matrix

### Explanation

Multiplies constant rotation matrix and a matrix and stores that value in one constant rotation matrix.

*m0* -> m [i] [j] : (1, 3, 12)

### **Return value**

т0

### See also

SetMulMatrix()

# SetRGBcd

Set primary color vector and GPU code.

Library	Header File	Introduced	Documentation Date
libgte.lib	libgte.h	2.x	12/14/98

### Syntax

void SetRGBcd( CVECTOR \*v)

Pointer to color vector and GPU code input.

### Explanation

Sets the primary color vector and GPU code *v*.

*v* -> r, g, b, cd : (0, 8, 0)

### See also

# **SetRotMatrix**

Set a constant rotation matrix.

Library	Header File	Introduced	Documentation Date
libgte.lib	libgte.h	2.x	12/14/98

### **Syntax**

# void SetRotMatrix( MATRIX \*m)

Pointer to matrix (input)

### Explanation

Sets a 3x3 matrix m as a constant rotation matrix.

*m* -> m [i] [j] : (1, 3, 12)

### See also

SetTransMatrix()

# **SetTransMatrix**

Set a constant parallel transfer vector.

Library	Header File	Introduced	Documentation Date
libgte.lib	libgte.h	2.x	12/14/98

#### Syntax

void SetTransMatrix(
MATRIX \*m)

Pointer to matrix (input)

### Explanation

Sets a constant parallel transfer vector specified by m.

*m* -> t [i] : (1, 31, 0)

### See also

SetRotMatrix()

# Square0

Square a vector.

Library	Header File	Introduced	Documentation Date
libgte.lib	libgte.h	2.x	12/14/98

### Syntax

void Square0(	
VECTOR *v0,	Pointer to vector (L1, L2, L3) (input)
VECTOR *v1)	Pointer to vector (L1^2, L2^2, L3^2) (output)

### Explanation

Returns a vector, obtained by squaring each term of the vector v0, to v1.

*v0 ->* vx, vy, vz *v1 ->* vx, vy, vz : (1, 31, 0) : (1, 31, 0)

### **Return value**

Returns v1

### See also

Square12(), SquareSL0(), SquareSL12(), SquareSS0(), SquareSS12()

# Square12

Square a vector.

Library	Header File	Introduced	Documentation Date
libgte.lib	libgte.h	2.x	12/14/98

# Syntax

void Square12(	
VECTOR *v0,	Pointer to vector (L1, L2, L3) (input)
VECTOR *v1)	Pointer to vector (L1^2, L2^2, L3^2) (output)

### Explanation

Returns a vector, obtained by dividing the square of each term of the vector v0 by 4096, to v1.

<i>v0 -&gt;</i> vx, vy, vz	: (1, 19, 12)
v1 -> vx, vy, vz	: (1, 19, 12)

### **Return value**

Returns v1

### See also

SquareO(), SquareSLO(), SquareSL12(), SquareSSO(), SquareSS12()

# SquareRoot0

Square root.

Library	Header File	Introduced	Documentation Date
libgte.lib	libgte.h	2.x	12/14/98

### Syntax

long SquareRoot0( long a) Value

## Explanation

Returns the square root of a value *a*.

a : (0, 32, 0)

# Return value

Returns the square root of a

### See also

csqrt(), InvSquareRoot(), SquareRoot12()

# SquareRoot12

Square root.

Library	Header File	Introduced	Documentation Date
libgte.lib	libgte.h	2.x	12/14/98

### Syntax

long SquareRoot12( long a) Value

### Explanation

Returns the square root of a value a, which has (0, 20, 12) format, in (0, 20, 12) format.

a : (0, 20, 12)

## **Return value**

Square root of a.

### See also

csqrt(), InvSquareRoot()

# SquareSL0

Square a short vector.

Library	Header File	Introduced	Documentation Date
libgte.lib	libgte.h	4.0	12/14/98

### Syntax

VECTOR *SquareSL0(	
SVECTOR *v0,	Input: short vector (L1, L2, L3)
VECTOR *v1)	Output: vector (L1^2, L2^2, L3^2)
Explanation	

Returns a vector, obtained by squaring each term of the short vector v0, to v1.

<i>vO</i> -> vx, vy, vz	: (1, 15, 0)
$v1 \rightarrow vx, vy, vz$	: (1, 31, 0)

### **Return value**

v1

### See also

SquareO(), Square12(), SquareSL12(), SquareSSO(), SquareSS12()

# SquareSL12

Square a short vector.

Library	Header File	Introduced	Documentation Date
libgte.lib	libgte.h	4.0	12/14/98

### **Syntax**

VECTOR *SquareSL12(	
SVECTOR *v0,	Input: shor
VECTOR *v1)	Output: ve

Input: short vector (L1, L2, L3) Output: vector (L1^2, L2^2, L3^2)

### Explanation

Returns a vector divided by 4096, obtained by squaring each term of the short vector v0, to v1.

*v0 ->* vx, vy, vz *v1 ->* vx, vy, vz : (1, 3,12) : (1,19,12)

### **Return value**

v1

### See also

SquareO(), Square12(), SquareSLO(), SquareSSO(), SquareSS12()

# SquareSS0

Square a short vector.

Library	Header File	Introduced	Documentation Date
libgte.lib	libgte.h	4.0	12/14/98

### Syntax

SVECTOR *SquareSS0(	
SVECTOR *v0,	Input: short vector (L1, L2, L3)
SVECTOR *v1)	Output: vector (L1^2, L2^2, L3^2)

### Explanation

Returns a short vector, obtained by squaring each term of the short vector v0, to v1.

v0 -> vx,vy,vz v1 -> vx, vy, vz : (1,15, 0) : (1,15, 0)

### **Return value**

v1

### See also

SquareO(), Square12(), SquareSLO(), SquareSL12(), SquareSS12()

# SquareSS12

Square a short vector.

Library	Header File	Introduced	Documentation Date
libgte.lib	libgte.h	4.0	12/14/98

### Syntax

SVECTOR *SquareSS1	2(
SVECTOR *v0,	
SVECTOR *v1)	

Input: short vector (L1, L2, L3) Output: vector (L1^2, L2^2, L3^2)

### Explanation

Returns a short vector divided by 4096, obtained by squaring each term of the short vector v0, to v1.

 $v0 \rightarrow vx, vy, vz$  $v1 \rightarrow vx, vy, vz$  : (1, 3, 12) : (1, 3, 12)

### **Return value**

v1.

### See also

SquareO(), Square12(), SquareSLO(), SquareSL12(), SquareSSO()

# SubPol3

Subdivide a triangle.

Library	Header File	Introduced	Documentation Date
libgte.lib	libgte.h	2.x	12/14/98

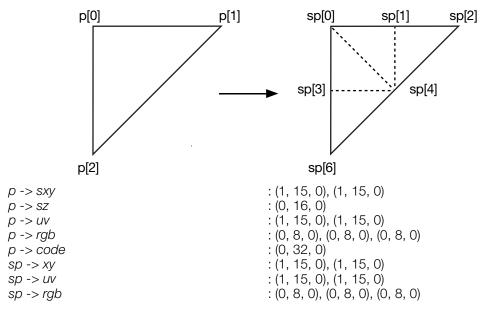
### Syntax

void SubPol3(	
POL3 *p,	Pointer to a 3-vertex polygon
SPOL *sp,	Pointer to subdivision vertex array
int ndiv)	Number after subdivision
	0: None
	1: 2x2
	2: 4x4

#### Explanation

Subdivides a three-sided polygon p by the number  $2^{**}ndiv$ , and returns the subdivision vertex coordinates, texture coordinates, and RGB to a triangle in an array indicated by sp.

#### Figure 8-1 Triangle subdivision



# See also

SubPol4()

# SubPol4

Subdivide a quadrilateral.

Library	Header File	Introduced	Documentation Date
libgte.lib	libgte.h	2.x	12/14/98

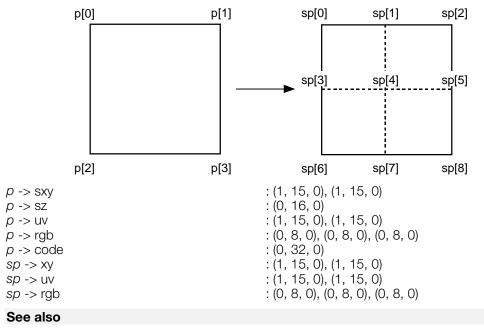
## Syntax

void SubPol4(	
<b>POL4</b> *p,	Pointer to a 4-vertex polygon
SPOL *sp,	Pointer to subdivision vertex array
int ndiv)	Number after subdivision
	0: None, 1: 2x2, 2: 4x4

#### Explanation

Subdivides a four-sided polygon *p* by the number 2\*\**ndiv*, and returns the subdivision vertex coordinates, texture coordinates, and RGB to an array indicated by *sp*.

#### Figure 8-2 Quadrilateral subdivision



SubPol3()

# **TransMatrix**

Set the amount of parallel transfer.

Library	Header File	Introduced	Documentation Date
libgte.lib	libgte.h	2.x	12/14/98

## Syntax

MATRIX *TransMatrix(		
MATRIX *m,	Pointer to matrix (output)	
VECTOR */)	Pointer to transfer vector (input)	
Explanation		
Gives an amount of parallel transfer expressed by $v$ to the matrix $m$ .		

<i>m</i> -> m [i] [j]	: (1, 3, 12)
<i>m</i> -> t [i]	: (1, 31, 0)
$V \rightarrow VX, VY, VZ$	: (1, 31, 0)

## **Return value**

m.

## See also

TransposeMatrix()

# TransposeMatrix

Transpose a matrix.

Library	Header File	Introduced	Documentation Date
libgte.lib	libgte.h	2.x	12/14/98

## **Syntax**

MATRIX *TransposeMatrix(		
MATRIX *m0,	Pointer to matrix (input)	
MATRIX *m1)	Pointer to matrix (output)	
Explanation		
Transposes matrix <i>m0</i> into <i>m1</i> .		
<i>m</i> 0 -> m [i] [j]	: (1, 3, 12)	

# *m1 ->* m [i] [j]

: (1, 3, 12)

## **Return value**

Returns m1.

## See also

TransMatrix()

# **TransRotPers**

Inversely perform rotation parallel move of RotTransPers().

Library	Header File	Introduced	Documentation Date
libgte.lib	libgte.h	3.2	12/14/98

#### Syntax

Pointer to vertex coordinate vector (input)
Pointer to screen coordinate value (output)
Pointer to interpolation value for depth cueing(output)
Pointer to flag (output)

## Explanation

Rotates after performing a parallel move of the coordinate vector v0 with the rotation matrix.

Performs a perspective conversion and then a coordinate conversion and returns screen coordinates *sx*, *sy*.

Also, returns the interpolation value for depth cueing to *p*.

<i>VO</i> -> vx, vy, vz	: (1, 15, 0)
SXY	: (1, 15, 0), (1, 15, 0)
ρ	: (0, 20, 12)
flag	: (0, 32, 0)

## **Return value**

1/4 of the screen coordinate Z component sz corresponding to v2.

#### See also

RotTransPers(), TransRotPers3(), TransRot\_32()

# TransRotPers3

Inversely perform rotation parallel move of RotTransPers3().

Library	Header File	Introduced	Documentation Date
libgte.lib	libgte.h	3.2	12/14/98

#### Syntax

long TransRotPers3(	
SVECTOR *v0, SVECTOR *v1, SVECTOR *v2,	Pointer to vertex coordinate vector (input)
long *sxy0, long *sxy1, long *sxy2,	Pointer to screen coordinate value (output)
long *p,	Pointer to interpolation value for depth cueing
	(output)
long *flag)	Pointer to flag (output)

## **Explanation**

Rotates after performing a parallel move of the three coordinate vectors v0,v1,v2 with the rotation matrix. Performs a perspective conversion and then a coordinate conversion and returns the three screen coordinates *sxy0*, *sxy1*, and *sxy2*.

Also, returns the interpolation value for depth cueing compatible with v2 to p.

Also, returns the screen coordinate Z item sz 1/4 compatible with v2 as the return value.

v0, v1, v2n -> vx, vy, vz	: (1, 15, 0)
sxy0, sxy1, sxy2	: (1, 15, 0), (1, 15, 0)
p	: (0, 20, 12)
flag	: (0, 32, 0)

## **Return value**

1/4 of the screen coordinate Z component sz corresponding to v2.

#### See also

TransRotPers(), RotTransPers3(), TransRot\_32()

# TransRot\_32

Inversely perform rotation parallel move of RotTrans().

Library	Header File	Introduced	Documentation Date
libgte.lib	libgte.h	3.2	12/14/98

## Syntax

## void TransRot(

VECTOR *v0,	Pointer to vector (input)
VECTOR *v1,	Pointer to vector (output)
long *flag)	Pointer to flag (output)

## Explanation

After adding the 32 bit parallel move volume to v0, performs rotation with constant rotation matrix.

<i>v0</i> -> vx, vy, vz	: (1, 31, 0)
v1 -> vx, vy, vz	: (1, 31, 0)
flag	: (0, 32, 0)

## See also

TransRotPers(), TransRotPers3(), RotTrans()

# **VectorNormal**

Normalize a vector.

Library	Header File	Introduced	Documentation Date
libgte.lib	libgte.h	2.x	12/14/98

## **Syntax**

void VectorNormal(	
VECTOR *v0.	

Pointer to vector (input)
Pointer to vector (output)

## VECTOR \*v1) Explanation

Normalizes a vector v0 and returns the result in v1.

<i>v0</i> -> vx, vy, vz	: (1, 31, 0)
v1 -> vx, vy, vz	: (1, 19, 12)
Warning: if ((v0->vx)^2 + (v1->vx)^2 + (v2->	$(vx)^2$ > 0x7FFFFFF, a processor exception will occur.

#### **Return value**

Sum of squared *v0* elements.

#### See also

VectorNormalS(), VectorNormalSS()

# **VectorNormalS**

Normalize a vector.

Library	Header File	Introduced	Documentation Date
libgte.lib	libgte.h	3.0	12/14/98

#### Syntax

long VectorNormalS(	
VECTOR *v0,	Pointer to vector (input)
SVECTOR *v1)	Pointer to vector (output)

## Explanation

Normalizes a vector v0 and returns the result in v1.

 $v0 \rightarrow vx, vy, vz$  : (1, 31, 0)  $v1 \rightarrow vx, vy, vz$  : (1, 3, 12) **Warning:** if (( $v0 \rightarrow vx$ )^2 + ( $v1 \rightarrow vx$ )^2 +( $v2 \rightarrow vx$ )^2) > 0x7FFFFF, a processor exception will occur.

#### **Return value**

Sum of squared v0 elements

#### See also

VectorNormal(), VectorNormalSS()

# **VectorNormalSS**

Normalize a vector.

Library	Header File	Introduced	Documentation Date
libgte.lib	libgte.h	2.x	12/14/98

## **Syntax**

# long VectorNormalSS(

SVECTOR *v0,	Pointer to vector (input)
SVECTOR *v1)	Pointer to vector (output)

## Explanation

Normalizes a vector v0 and returns the result in v1.

<i>v0 -&gt;</i> vx, vy, vz	: (1, 16, 0)
v1 -> vx, vy, vz	: (1, 3, 12)
Warning: if ((v0->vx)/	$x^2 + (v_1 - v_x)^2 + (v_2 - v_x)^2) > 0x_7FFFFFF, a processor exception will occur.$

## **Return value**

Sum of squared v0 elements

#### See also

VectorNormal(), VectorNormalS()

# Chapter 9: Extended Graphics Library Table of Contents

Structu	ures	
	GsBG	9-3
	GsBOXF	9-4
	GsCELL	9-5
	GsCOORD2PARAM	9-6
	GsCOORDINATE2	9-7
	GsDOBJ2	9-8
	GsDOBJ3	9-10
	GsDOBJ5	9-11
	GsFOGPARAM	9-13
	GsF_LIGHT	9-14
	GsGLINE	9-15
	GsIMAGE	9-16
	GsLINE	9-17
	GsMAP	9-18
	GsOBJTABLE2	9-19
	GsOT	9-20
	GsOT_TAG	9-21
	GsRVIEW2	9-22
	GsSPRITE	9-23
	GsVIEW2	9-25
	TMD_STRUCT	9-26
	GsFCALL	9-27
	GsPOSITION	9-30
Functio	—	0.00
	dmyGsPrst	9-31
	dmyGsTMD	9-32
	GsA4div	9-33
	GsClearOt	9-36
	GsClearVcount	9-37
	GsCutOt	9-38
	GsDefDispBuff	9-39
	GsDefDispBuff2	9-40
	GsDrawOt	9-41
	GsDrawOtlO	9-42
	GsGetActiveBuffer	9-43
	GsGetLs	9-43
	GsGetLw	9-44 9-45
	GsGetLws	9-46
	GsGetTimInfo	9-40
	GsGetVcount	9-47 9-48
	GsGetWorkBase	9-40
	GsInit3D	9-49 9-50
	GsInitCoordinate2	9-50
		9-51
	GsInitFixBg16, GsInitFixBg32	9-52
	GsInitGraph	9-53
	GsInitGraph2 GsInitVcount	
		9-55
	GsLinkObject3	9-56
	GsLinkObject4	9-57
	GsLinkObject5	9-58
	GsMapModelingData	9-59
	GsMulCoord0	9-60

GsMulCoord2	9-61
GsMulCoord3	9-62
GsPresetObject	9-63
GsPrst	9-64
GsScaleScreen	9-67
GsSetAmbient	9-68
GsSetClip	9-69
GsSetClip2	9-70
GsSetClip2D	9-71
GsSetDrawBuffClip	9-72
GsSetDrawBuffOffset	9-73
GsSetFlatLight	9-74
GsSetFogParam	9-75
GsSetLightMatrix	9-76
GsSetLightMatrix2	9-77
GsSetLightMode	9-78
GsSetLsMatrix	9-79
GsSetOffset	9-80
GsSetOrign	9-81
GsSetProjection	9-82
GsSetRefView2	9-83
GsSetRefView2L	9-84
GsSetView2	9-85
GsSetWorkBase	9-86
GsSortBg, GsSortFastBg	9-87
GsSortBoxFill	9-88
GsSortClear	9-89
GsSortFixBg16, GsSortFixBg32	9-90
GsSortGLine, GsSortLine	9-91
GsSortObject3	9-92
GsSortObject4	9-93
GsSortObject4J	9-94 9-95
GsSortObject5 GsSortObject5J	9-96
GsSortOt	9-90
GsSortPoly	9-98
GsSortSprite, GsSortFastSprite, GsSortFlipSprite	9-99
GsSwapDispBuffer	9-100
GsTMDdiv	9-100
GsTMDfast, GsTMDfastN	9-105
Macros	5 100
GsClearDispArea	9-110
GsIncFrame	9-111
GsSetAzwh	9-112
External Variables	

# GsBG

BG (background surface) handler.

Library	Header File	Introduced	Documentation Date
libgs.lib	libgs.h	2.x	12/14/98

## Structure

struct GsBG {	
<pre>u_long attribute;</pre>	Attribute
short x, y;	Top left point display position
short w, h;	BG display size
short scrollx, scrolly;	x and y scroll values
<b>u_char</b> r, g, b;	Display brightness is set in r, g, b. (Normal brightness is 128.)
GsMAP *map;	Pointer to map data
short mx, my;	Rotation and enlargement central point coordinates
short scalex, scaley;	Scale values in x and y directions
long rotate;	Rotation angle (4096 = 1 degree)
};	

## Explanation

};

For attribute, see the description in GsSPRITE.

A BG (background) is drawn as a large rectangle based on GsMAP data on a combination of small rectangles defined by GsCELL data. There is a GsBG for each BG. The BG may be manipulated via the GsBG structure.

To register a GsBG object in the ordering table, use GsSortBg().

*x*, *y* specifies the screen display position.

w, h specifies BG display size in pixels, and is not dependent on cell size or map size.

If the display area is larger than the map, the content of the map is repeatedly displayed. (Tiling function)

scrollx, scrolly specifies offset from the map display position in dots.

r, g, b specifies brightness values for red, green, and blue. The range is 0 to 255. 128 is the brightness of the original pattern; 255 doubles the brightness.

map specifies the starting address of map data with a pointer to GsMAP format map data.

mx, my specify the center of rotation and scaling as relative coordinates. The top left point of the BG is the point of origin. For example, if rotation is around the center of the BG, specify w/2 and h/2.

scalex, scaley specifies enlargement/reduction values in the x and y directions. These values are expressed in units of 4096, which stands for 1.0 (i.e. is the same size as 1.0). You can set these values up to 8 times the original size.

rotate specifies a rotation angle around the z-axis (4096 = 1 degree).

#### See also

GsInitFixBg16(), GsSortBg(), GsSortFixBg16()

# GsBOXF

Rectangle handler.

Library	Header File	Introduced	Documentation Date
libgs.lib	libgs.h	2.x	12/14/98

## Structure

#### struct GsBOXF {

u_long attribute;	Attribute (see GsLINE attributes)
short x, y;	Display position (top left point)
u_short w, h;	Size of rectangle (width, height)
<b>u_char</b>	Drawing color

## };

## Explanation

GsBOXF is a structure used to draw a rectangle in a single color. To register GsBOXF in the ordering table, use GsSortBoxFill().

## See also

GsSortBoxFill()

# GsCELL

Cells constituting BG.

Library	Header File	Introduced	Documentation Date
libgs.lib	libgs.h	2.x	12/14/98

## Structure

struct GsCELL {

u_short u	Offset (X-direction) within the page
<b>u_</b> short <i>v;</i>	Offset (Y-direction) within the page
u_short cba;	CLUT ID
u_short flag;	An option at the time of drawing
u_short tpage;	Texture page number

};

## Explanation

A rectangular array of GsCELL structures is used to describe individual cells that fit together to create a BG. Each individual GsCELL structure defines a rectangular portion of the overall BG.

*cba* specifies the position within the frame buffer of a CLUT corresponding to the cell. Bits 0-5 are the X position of the CLUT divided by 16. Bits 6-15 are the Y position of the CLUT.

tpage is a page number that indicates the position of a Sprite pattern within a frame buffer.

The *u* and *v* parameters specify the offset position for the sprite pattern within the texture page defined by *tpage*.

flag specifies drawing options. Bit 0 is Vertical flip (0: no flip; 1: flip). Bit 1 is Horizontal flip (0: no flip; 1: flip).

#### See also

# GsCOORD2PARAM

GsCOORDINATE2 parameter format.

Library	Header File	Introduced	Documentation Date
libgs.lib	libgs.h	4.0	12/14/98

## Structure

struct {

<b>VECTOR</b> scale;	Retains coordinate scaling information
SVECTOR rotate;	Retains coordinate rotation information
VECTOR trans;	Retains coordinate parallel shift information
} GsCOORD2PARAM;	

## Explanation

This structure is used in order to retain information for GSCOORDINATE2 when TOD animation is used.

#### See also

# GsCOORDINATE2

Matrix type coordinate system.

Library	Header File	Introduced	Documentation Date
libgs.lib	libgs.h	2.x	12/14/98

#### Structure

struct GsCOORDINATE	2 {	
u_long flg;	Flag indicating	whether coord was rewritten
MATRIX coord;	Matrix	
MATRIX workm;	Result of multip	blication from this coordinate system to the
	WORLD coord	nate system
GsCOORD2PARAM	* <i>param;</i> Pointer for scal	e, rotation, and transfer parameters
GsCOORDINATE2 <sup>*</sup>	super; Pointer to supe	erior coordinates
GsCOORDINATE2 <sup>°</sup>	sub; Not in current u	JSE
١.		

## };

## Explanation

GsCOORDINATE2 has superior coordinates and is defined by the matrix type coord.

*workm* retains the result of multiplication of matrices performed by GsGetLw() and GsGetLs() in each node of GsCOORDINATE2 using the WORLD coordinates.

*flg* is referenced to omit calculations for a node for which calculations were already made, during GsGetLw() calculations. 1 means the flag is set; 0 clears the flag. The programmer must clear this flag when he has changed coord. If you neglect to clear it, GsGetLw() and GsGetLs() will fail to execute normally.

param is used for setting coord values with layout tools. It may be freely used if TOD animation is not used.

## See also

GsGetLs(), GsGetLw(), GsGetLws(), GsInitCoordinate2()

## GsDOBJ2

Three-dimensional object handler

Library	Header File	Introduced	Documentation Date
libgs.lib	libgs.h	3.0	12/14/98

#### Structure

```
struct GsDOBJ2 {
```

u_long attribute;	Object attribute (32-bit)
GsCOORDINATE2 *coord2;	Pointer to a local coordinate system
u_long *tmd;	Pointer to model data
u_long id;	Reserved by the layout tool

## };

## Explanation

Used to manipulate objects in a three-dimensional model. There is a GsDOBJ2 for each object in a model.

Use GsLinkObject4() to link a GsDOBJ2 to TMD-format model data. It sets *tmd* to the starting address of the TMD model object in memory.

Use GsSortObject4() to register GsDOBJ2 in the ordering table.

*coord2* is a pointer to a GsCOORDINATE2 structure defining the object's coordinate system. The location, inclination, and size of the object is defined in *coord2->coord*.

attribute is a 32-bit value containing various display attributes:

Bits 0-2: material attenuation. (Note: currently not supported)

Sets the relationship between the normal gradient and brightness attenuation for light source calculations. Values range from 0 (no attenuation) to 3 (steepest attenuation). This value affects an object's material quality: for example, a steep attenuation generally produces a metallic quality. Also note that the higher the value, the longer the processing time.

Note: This parameter is invalid unless the lighting mode sets material attenuation on.

Bits 3-5: lighting mode

Sets the light source calculation formula. Bit 5 is a switch to validate the default lighting mode set by GsSetLightMode(). The values of bits 3-4 can be:

Table 9-1: Lighting modes

Value	Operation
0	Normal (fastest) mode.
1	Fog only mode. Use GsSetFogParam() to set the fog parameter GsFOGPARAM.
2	Material attenuation only mode.
3	Applies both fog and material attenuation. Not currently supported.

Bit 6: Light source calculation ON/OFF switch (1 = off)

Improves processing speed by eliminatin light source calculation. A texture-mapped polygon is displayed in the original texture color; an unmapped polygon is displayed in the model data color.

Bit 7: Near clipping

If this bit is set, in cases where the polygon end point is very close to the viewpoint (distance between viewpoint and polygon < (distance between viewpoint and screen) /2), a polygon that has overflowed

during perspective transformation will not be simply clipped, but can be forcibly displayed, even if its shape is distorted.

#### Bit 8: Back clipping

A polygon has a front and back determined by the order of its vertices. In the case of a convex object, it is not necessary to display the back face, so a back-facing polygon will be clipped. However, if this bit is set, a back-facing polygon can be displayed.

The current version does not support back clipping.

#### Bits 9-11: Automatic division

This operation subdivides an object's component polygons at the time of execution. The number of divisions possible are: 2x2 (1), 4x4 (2), 8x8 (3), 16x16 (4), or 32x32 (5).

You can use this operation to eliminate the problems accompanying a perspective transformation, such as texture distortion and Near clipping. You must take care that memory use and processing speed are not adversely impacted as the number of divisions increase.

GsSortObject4() and GsSortObject5() are functions that create packets capable of automatic division. When using automatic division, you must pass the scratch pad address, used as a working argument, in the last argument of the packet creation function.

Bits 28-29: Semi-transparency rate (Note: currently not supported)

Sets the pixel-blending formula when semi-transparency is set to ON in bit 30.

Value	Background	Primitive	Processing
0	0.5	0.5	Normal semi- transparency processing
1	1.0	1.0	Pixel addition
2	1.0	-1.0	50% addition
3	1.0	0.25	Pixel subtraction

#### Table 9-2: Semi-transparency Rate

#### Bit 30: Semi-transparency ON/OFF

Used with the high (STP) bit of the texture color field (direct texture pattern or CLUT color field when indexed) to set semi-transparency. The semi-transparency and non-transparency of each pixel unit may be controlled using this STP bit.

#### Bit 31: Display ON/OFF

When the object is not displayed, speed is improved.

#### See also

GsLinkObject4(), GsSortObject4(), GsSortObject4J(), GsSetLightMode()

## GsDOBJ3

Three-dimensional object handler for use with PMD format.

Library	Header File	Introduced	Documentation Date
libgs.lib	libgs.h	3.0	12/14/98

#### Structure

Object attribute (32-bit)
Pointer to a local coordinate system
Pointer to model data (PMD FORMAT)
Pointer to object base address
Pointer to shared vertex base address
Reserved by the layout tool

};

## Explanation

There is a GsDOBJ3 for each object of a 3-dimensional model; GsDOBJ3 structures may be used to manipulate the 3-dimensional model.

Use GsLinkObject3() to link GsDOBJ3 to PMD file model data.

You can use GsDOBJ3 to access PMD data linked by GsLinkObject3(). Use GsSortObject3() to register GsDOBJ3 in the ordering table.

*coord2* is a pointer to a coordinate system unique to an object. The location, inclination, and size of the object is reflected in a matrix set in the coordinate system to point to coord2.

*pmd* retains the starting address of PMD model data stored in memory. *pmd* is calculated and set using GsLinkObject3().

attribute is 32-bit; various display attributes are set here.

Only the attribute shown below is currently available.

- (a) Bits 0-30: Reserved, set to zero
- (b) Bit 31: Display ON/OFF

This turns display ON and OFF.

id is not used unless the layout function is used.

#### See also

GsLinkObject3(), GsSortObject3()

## GsDOBJ5

Three-dimensional object handler for use with GsSortObject5().

Library	Header File	Introduced	Documentation Date
libgs.lib	libgs.h	3.0	12/14/98

#### Structure

struct GsDOBJ5 {	
u_long attribute;	Object attribute (32-bit)
GsCOORDINATE2 *coord2;	Pointer to local coordinate system
u_long *tmd;	Pointer to model data
u_long *packet;	Pointer to preset packet area
u_long <i>id;</i>	Reserved by the layout tool

};

## Explanation

There is a GsDOBJ5 for each object of a 3-dimensional model; GsDOBJ5 structures may be used to manipulate the 3-dimensional model.

Use GsLinkObject5() to link GsDOBJ5 to TMD file model data.

You can use GsDOBJ5 to access TMD data linked by GsLinkObject5(). Use GsSortObject5() to register GsDOBJ5 in the ordering table.

*coord2* is a pointer to a coordinate system unique to an object. The location, inclination, and size of the object is reflected in a matrix set in the coordinate system to point to coord2.

*tmd* retains the starting address of TMD model data stored in memory. *tmd* is calculated and set using GsLinkObject5().

*packet* retains the starting address of a preset packet copied into memory. A preset packet is copied by GsPresetObject(), and is set in a GsDOBJ5 packet.

attribute is 32-bit; various display attributes are set here. An explanation of each bit follows.

• Bits 0-2: Material attenuation (not currently supported)

This sets the relationship between the normal gradient and brightness attenuation when light source calculation is performed. This takes a value of 0-3. With 0 there is no attenuation; the steepest attenuation is with 3. This parameter can be used to display an object's material quality. In general, making the attenuation steep produces a metallic quality.

Note the following points:

(1) If the material attenuation value is high, calculation takes longer and the processing requires a lot of resources.

- (2) This parameter is invalid In lighting mode unless material ON is set.
- Bits 3-5: Lighting mode

This sets the light source calculation formula. It takes a value of 0-3. The values are as listed below.

Bit 5, the highest ranking bit, is a switch to validate the lighting mode set by GsSetLightMode().

0		
-	Value	Operation
-	0	Normal mode without fog or material attenuation. This is the fastest mode and calculation takes least time.
	1	Fog only mode. The fog parameter is GsFOGPARAM; set the parameter with GsSetFogParam().

#### Table 9-3: Lighting Modes

#### 9-12 Extended Graphics Library Structures

Value	Operation
2	Material attenuation only mode. The amount of attenuation is set by the material attenuation bit. Not currently supported.
3	Applies both fog and material attenuation. Not currently supported.

• Bit 6: Light source calculation ON/OFF switch

This bit is used when light source calculation is not performed. When light source calculation is removed, a texture-mapped polygon is displayed in the original texture color. An unmapped polygon is displayed in the model data color.

- Bits 7-30: Reserved, set to zero.
- Bits 31: Display ON/OFF

This turns display ON and OFF.

id is not used unless the layout functon is used.

## See also

GsLinkObject5(), GsSortObject5(), GsSortObject5J()

# GsFOGPARAM

Fog (depth cueing) information.

Library	Header File	Introduced	Documentation Date
libgs.lib	libgs.h	2.x	12/14/98

#### Structure

struct GsFOGPARAM {	
short dqa;	Parameter for the degree of merging due to depth
long dqb;	Parameter for the degree of merging due to depth.
<b>u_char</b> rfc, gfc, bfc;	Background colors
1.	-

};

## Explanation

*dqa* and *dqb* are background color attenuation coefficients. They can be calculated using the following formulas:

DQA = -df \* 4096/64/h

DQB = 1.25 \* 4096 \* 4096

df is the distance where the attenuation coefficient is 1; that is, the distance from the viewpoint to where the background colors are completely blended. h indicates a projection, or a distance from the visual point to the screen.

## See also

GsSetFogParam()

# **GsF\_LIGHT**

Parallel light source.

Library	Header File	Introduced	Documentation Date
libgs.lib	libgs.h	2.x	12/14/98

## Structure

struct GsF_LIGHT {	
int vx, vy, vz;	Directional vectors for light source
<b>u_char</b> r, g, b;	Light source colors
};	

## Explanation

Holds information about a parallel light source. Use GsSetFlatLight() to assign the values to one of three light sources..

The light source directional vectors are specified by *vx, vy, vz*. It is unnecessary for the programmer to perform normalization, because the system does it. A polygon whose normal vectors are opposite to these directional vectors is exposed to the strongest light.

#### See also

GsSetFlatLight()

## GsGLINE

Straight line handler with gradation.

Library	Header File	Introduced	Documentation Date
libgs.lib	libgs.h	3.5	12/14/98

## Structure

## struct GsLINE {

u_long attribute;	Attribute (see GsLINE attributes)
<b>short</b> <i>x0, y0;</i>	Drawing start point position
<b>short</b> <i>x</i> 1, <i>y</i> 1;	Drawing end point position
<b>u_char</b> r0, g0, b0;	Drawing colors of start point
<b>u_char</b> r1, g1, b1;	Drawing colors of end point

## };

## Explanation

GsGLINE is a structure used to draw straight lines with gradation. It is the same as GsLINE except that drawing colors for the starting point and end point may be specified separately.

#### See also

GsSortGLine()

# GsIMAGE

Information on image data composition.

Library	Header File	Introduced	Documentation Date
libgs.lib	libgs.h	2.x	12/14/98

Structure	
struct GsIMAGE {	
u_long pmode;	Pixel mode.
	0: 4-bit CLUT
	1: 8-bit CLUT
	2: 16-bit DIRECT
	3: 24-bit DIRECT
	4: Coexistence of multiple modes
short px, py;	Pixel data storage location within the frame buffer
u_short <i>pw, ph;</i>	Pixel data width and height
u_long *pixel;	Pointer to pixel data
short cx, cy;	CLUT data storage location within the frame buffer
u_short cw, ch;	CLUT data width and height
u_long *clut;	Pointer to CLUT data
}:	

## };

## Explanation

A structure in which TIM format data information is stored by GsGetTimInfo().

## See also

GsGetTimInfo()

# GsLINE

Straight line handler.

Library	Header File	Introduced	Documentation Date
libgs.lib	libgs.h	2.x	12/14/98

## Structure

struct GsLINE {

Attribute (see Explanation)
Drawing start point position
Drawing end point position
Drawing color

## };

## Explanation

GsLINE is a structure for drawing straight lines. Use GsSortLine() to register a GsLINE in the ordering table.

attribute is 32 bits, and sets various attributes for display:

Bits 0-27: Reserved, set to 0.

Bits 28-29: Semi-transparency rate

If semi-transparency is turned on using bit 30, bits 28 and 29 are used to set the pixel blending method.

0	50% x Back + 50% x Line
1	100% x Back + 100% x Line
2	100% x Back + 50% x Line
3	100% x Back - 100% x Line

Bit 30: Semi-transparency ON/OFF: 1 = ON; 0 = OFF

Bit 31: Display ON/OFF: 0 = displayed; 1 = not displayed

See also

GsSortLine()

# GsMAP

Map comprising BG.

Library	Header File	Introduced	Documentation Date
libgs.lib	libgs.h	2.x	12/14/98

## Structure

struct (	SMAP	{
----------	------	---

Cell size (0 is treated as 256.)
Size of BG (in cells) (Not displayed if w or h is 0.)
Pointer to GsCELL structure array
Pointer to cell information

};

## Explanation

GsMAP is map data used to compose BG from GsCELL. Map data are managed by cell index array information.

cellw, cellh specify the size of one cell in pixels. Note that one BG is made up of cells of the same size.

ncellw and ncellh set the size of the BG map in cells.

base sets the starting address of the GsCELL array.

*index* sets the starting address of the cell data table. Cell data is a list of index values whose size is equivalent to (*ncellw\*ncellh*) for the array specified by *base*. If a cell value is 0xFFFF it indicates a NULL (transparent) cell.

#### See also

# **GsOBJTABLE2**

Object table information.

Library	Header File	Introduced	Documentation Date
libgs.lib	libgs.h	2.x	12/14/98

#### Structure

struct GsOBJTABLE2 {	
GsDOBJ2 *top;	Pointer to object an
int nobj;	Number of valid obj

rray jects in array int maxobj; Size of object array

};

## Explanation

When the three-dimensional animation function group is used, a three-dimensional object must be in the array in order to give effect to the object ID number specification. This array is called an object table. GsOBJTABLE2 contains information relating to the object table.

top is a pointer to the GsDOBJ2 array, within which the three-dimensional object managed by ID is created. The GsDOBJ2 array must be allocated prior to object table initialization.

maxobj is the size of array indicated by top; its value must be greater than the maximum value of the object handled.

nobj is the number of valid objects within the array.

GsOBJTABLE2 is initialized by GsInitObjTable2().

#### See also

# GsOT

Ordering table header.

Library	Header File	Introduced	Documentation Date
libgs.lib	libgs.h	2.x	12/14/98

#### Structure

struct GsOT {

u_long length;	Bit length of OT
GsOT_TAG *org;	Pointer to start address of GsOT_TAG table
u_long offset;	OT screen coordinate system Z-axis offset
<pre>u_long point;</pre>	OT screen coordinate system Z-axis typical value
GsOT_TAG *tag;	Pointer to current GsOT_TAG element

};

## Explanation

The GsOT structure describes the header of the ordering table format supported by libgs. This header has pointers to the actual ordering table array, specified by the *org* and *tag* members. These members are initialized using GsClearOT().

org always points to the start of the ordering table. *tag* points to the element within the ordering table at which drawing takes place.

*length* sets the size of the ordering table, in values from 1-14. The actual ordering table size is 2\*\**length* (i.e. a value of 14 indicates an array of 16384 GsOT\_TAG items, while a value of 8 indicates an array of 256 GsOT\_TAG items).

length and org values should be set first. The other members are set by GsClearOt().

GsClearOt() initializes memory from *org* through to the size indicated by *length*. Note that memory will be destroyed if the size of the GsOT\_TAG array pointed to by *org* is greater than that specified by *length*.

point is used by GsSortOt() in the sorting of ordering tables.

The ordering table Z-axis offset is set by *offset*. For example, if *offset* = 256, the start of the ordering table is Z = 256. (Not yet supported.)

#### See also

GsClearOt(), GsDrawOt(), GsSortOt(), GsCutOt().

# GsOT\_TAG

Ordering table unit.

Library	Header File	Introduced	Documentation Date
libgs.lib	libgs.h	2.x	12/14/98

## Structure

struct GsOT_TAG {	
<b>unsigned</b> <i>p</i> : 24;	Pointer to next item in ordering table list
<b>u_char</b> <i>num : 8;</i>	Number of words in current GPU packet (i.e. primitive)
ι.	

#### };

## Explanation

A libgs ordering table is a linked list of GsOT\_TAG structures and various types of GPU primitive structures. The *p* field of a GsOT\_TAG structure indicates the least significant 24-bits of a pointer to the next item in the list. A value of 0xFFFFF indicates the end of the list.

The GsOT structure is used by libgs to manage an array of GsOT\_TAG items. Allocate an array of GsOT\_TAG structures after initializing your GsOT structure.

#### See also

# **GsRVIEW2**

View handler (Reference type).

Library	Header File	Introduced	Documentation Date
libgs.lib	libgs.h	2.x	12/14/98

## Structure

struct GsRVIEW2 {	
long vpx, vpy, vpz;	Viewpoint coordinates
long vrx, vry, vrz;	Reference point coordinates
long rz;	Viewpoint twist
GsCOORDINATE2 *super;	Pointer to the coordinate system that sets the viewpoint
۱.	

};

## Explanation

GsRVIEW2 holds viewpoint information, and is set in libgs by GsSetRefView2(). *vpx, vpy, vpz* are the viewpoint coordinates in the coordinate system displayed by *super*.

vrx, vry, vrz are the reference point coordinates in the coordinate system displayed by super.

When the z axis is a vector from the viewpoint to the reference point, *rz* specifies the screen inclination against the z axis in fixed decimal format, with 4096 equivalent to one degree.

Viewpoint and reference point coordinate systems are set in *super*. As an example of using this function, an airplane cockpit view can be realized simply by setting *super* to the airplane coordinate system.

## See also

GsSetRefView2(), GsSetRefView2L()

# GsSPRITE

Sprite handler.

Library	Header File	Introduced	Documentation Date
libgs.lib	libgs.h	2.x	12/14/98

Structure	
struct GsSPRIT	Ε{
u_long attrib	oute; 32 bits (see Explanation)
short x, y;	Screen display position of the top left point
u_short w, h	y; Width and height of Sprite in pixels (Not displayed if w or h is 0.)
u_short tpag	ge; Sprite pattern texture page number (0-31)
u_char u, v;	Sprite pattern offset within the page from top left point. Range is ((0, 0) - (255, 255).
short cx, cy;	Starting position of CLUT in VRAM. (Valid for 4-bit/8-bit mode only)
<b>u_char</b> <i>r</i> , <i>g</i> ,	<i>b;</i> Red, green, blue brightness values (0-255; original brightness is 128.)
short mx, m	y; Rotation and enlargement central point coordinates
short scalex	, <i>scaley;</i> Scaling values in x and y directions (4096 = 1.0); can be up to 8 times original size
long rotate;	Sets rotation around the z-axis in fixed-decimal format $(4096 = 1 \text{ degree})$
};	

## Explanation

A structure used to handle a Sprite. Makes it possible to manipulate each Sprite via its parameters.

To register a GsSPRITE in the ordering table, use GsSortFlipSprite(), GsSortSprite(), or GsSortFastSprite().

mx, my specify the coordinates used as the center of rotation and scaling. For example, if rotation is desired around the center of the Sprite, specify w/2 and h/2 as mx and my.

attribute is 32 bits, and sets various attributes for display. An explanation of each bit follows.

- Bits 0-5: Reserved, set to zero.
- Bit 6: Brightness adjustment ON/OFF switch

This bit sets Sprite pattern pixel colors according to (r, g, b) values. If this bit is set to 1, brightness is not adjusted, and (r, g, b) values are ignored.

- Bits 7-21: Reserved, set to zero.
- Bits 22-23: Vertical flipping, horizontal flipping
  - 0 = not flipped; 1 = flipped
- Bits 24-25: Color mode

A Sprite pattern has 4-bit mode and 8-bit mode, both of which use the color table, and 15-bit mode, which directly displays colors. These bits are used to select any of these modes.

0 = 4-bit CLUT; 1 = 8-bit CLUT; 2 = 15-bit direct.

- Bit 26: Reserved, set to zero.
- Bit 27: Rotation enlargement/reduction function

This bit turns on or off the Sprite enlargement function (0 = on, 1 = off). If rotation or enlargement of the Sprite is not needed, this bit should be set to OFF for high speed processing.

GsSortFastSprite() and GsSortFlipSprite() ignore this bit and always set the enlargement function to off.

• Bits 28-29: Semi-transparency rate When semi-transparency is set to ON with bit 30, the semi-transparency rate sets the pixel-blending formula:

#### 9-24 Extended Graphics Library Structures

#### Table 9-4: Semi-transparency Rate

0	Normal semi-transparency processing	50% x Back + 50% x Sprite
1	Pixel addition	100% x Back + 100% x Sprite
2	50% addition	100% x Back + 50% x Sprite
3	Pixel subtraction	100% x Back - 100% x Sprite

- Bit 30: Semi-transparency ON/OFF (1 = on, 0 = off)
   This bit must be used with the uppermost bit (STP bit) of the texture color field (texture pattern when direct and CLUT color field when indexed) to set semi-transparency. Also, the semi-transparency and non-transparency of each pixel unit may be controlled using this STP bit.
- Bit 31: Display ON/OFF (0 = displayed, 1 = not displayed) This turns display ON and OFF.

SPRT primitives are used when neither rotation, enlargement, nor reduction are performed by GsSortSprite(). Consequently, it is necessary to keep track of whether the uv, wh of a texture is odd or even.

GsSortFlipSprite() uses POLY\_FT4 unconditionally.

With GsSortSprite(), *w*, *h* are set to 1 less than the desired dimensions, to handle the lower-right texture page problem. Consequently, the texture is displayed slightly enlarged. (When programming, the lower-right line can be included, since reduction takes place within the function.)

Since GsSortFlipSprite() displays POLY\_FT4 at the original scale, the rendering rules dictate that the lower right corner cannot be used. When flipping, to ensure proper display, the lower left line should not be used either.

#### See also

GsSortFlipSprite(), GsSortSprite(), GsSortFastSprite()

# **GsVIEW2**

View handler (matrix type).

Library	Header File	Introduced	Documentation Date
libgs.lib	libgs.h	2.x	12/14/98

## Structure

str	uct GsVIEW2 {	
	MATRIX view;	Matrix used to change from superior coordinates to viewpoint coordinates
};	GsCOORDINATE *super;	Pointer to the coordinate system that sets viewpoint

## Explanation

Sets the viewpoint coordinate system, and specifies the matrix used by view to change from superior coordinates to viewpoint coordinates.

The function that sets GsVIEW2 is GsSetView2().

## See also

GsSetView2()

# TMD\_STRUCT

TMD data object header.

Library	Header File	Introduced	Documentation Date
libgs.lib	libgs.h	4.0	12/14/98

## Structure

typedef struct {	
u_long *vertop;	VERTEX start address
u_long vern;	VERTEX coefficient
u_long *nortop;	NORMAL start address
u_long norn;	NORMAL coefficient
u_long *primtop;	PRIMITIVE start address
u_long primn;	PRIMITIVE coefficient
u_long scale;	Scaling factor
} TMD_STRUCT;	

## Explanation

A structure in the OBJ TABLE section within the TMD data. It contains information regarding the pointer which displays where each object is stored.

#### See also

## \_GsFCALL

The function table for GsSortObject4J() and GsSortObject5J().

Library	Header File	Introduced	Documentation Date
libgs.lib	libgs.h	3.2	12/14/98

#### Structure

struct \_GsFCALL {

PACKET \*(\*f3[2][3])(), \*(\*nf3[2])(), \*(\*g3[2][3])(), \*(\*ng3[2])(); PACKET \*(\*tf3[2][3])(), \*(\*ntf3[2])(), \*(\*tg3[2][3])(), \*(\*ntg3[2])(); PACKET \*(\*f4[2][3])(), \*(\*nf4[2])(), \*(\*g4[2][3])(), \*(\*ng4[2])(); PACKET \*(\*tf4[2][3])(), \*(\*ntf4[2])(), \*(\*tg4[2][3])(), \*(\*ntg4[2])(); PACKET \*(\*f3g[3])(), \*(\*g3g[3])(); PACKET \*(\*f4g[3])() \*(\*g4g[3])();

## };

#### Members

Each member is a pointer to a low-level function.

f3, g3, tf3, tg3, f4, g4, tf4, tg4	Pointer to polygon types
First matrix:	Division/no division
GsDivMODE_DIV/GsDivMode_NDIV	
Second matrix:	Light source calculation mode
GsLMODE_NORMAL/GsLMODE_FOG/Gs	
LMODE_LOFF	
nf3, ng3, ntf3, ntg3, nf4, ng4, ntf4, ntg4	Pointer to polygon types
First matrix:	Division/no division
GsDivMODE_DIV/GsDivMode_NDIV	
f3g, g3g, f4g, g4g	Gradation polygon type
First array:	Light source calculation mode
GsLMODE_NORMAL/GsLMODE_FOG/Gs	
LMODE_LOFF	

#### Explanation

GsSortObject4() and GsSortObject5() dispatch attributes, pre-set data, etc. and call low-level functions. There are 64 low-level functions, and a single application is unlikely to use all of them.

With GsSortObject4J() and GsSortObject5J(), you don't need to link with unnecessary low-level functions, thereby making the code more compact. These functions are compatible with GsSortObject4() and GsSortObject5(), which organize low-level functions as tables.

\_GsFCALL is the structure in which the function table is defined. The function table is organized according to polygon type, whether or not division is performed, and light-source calculation mode.

The relevant functions are linked by entering the pointers of the appropriate low-level functions in each of the elements. It is possible to avoid linking by not including the pointers and not making extern declarations. However, if a function that does not have a pointer is called, a BUS ERROR is generated.

The example below shows the use of GsSortObject5() with appropriate functions in all the elements. In this example, GsSortObject5J() functions the same as GsSortObject5(). This example is included in comments in the file libgs.h.

```
/* extern and fook only using functions */
extern _GsFCALL GsFCALL5; /* GsSortObject5J Func Table */
jt_init() /* Gs SortObject5J Fook Func */
{
PACKET *GsPrstF3NL(),*GsPrstF3LFG(),*GsPrstF3L(),*GsPrstNF3();
PACKET *GsTMDdivF3NL(),*GsTMDdivF3LFG(),*GsTMDdivF3L(),*GsTMDdivNF3();
PACKET *GsPrstG3NL(),*GsPrstG3LFG(),*GsPrstG3L(),*GsPrstNG3();
```

```
PACKET *GsTMDdivG3NL(),*GsTMDdivG3LFG(),*GsTMDdivG3L(),*GsTMDdivNG3();
PACKET *GsPrstTF3NL(),*GsPrstTF3LFG(),*GsPrstTF3L(),*GsPrstTNF3();
PACKET *GsTMDdivTF3NL(),*GsTMDdivTF3LFG(),*GsTMDdivTF3L(),*GsTMDdivTNF3();
PACKET *GsPrstTG3NL(),*GsPrstTG3LFG(),*GsPrstTG3L(),*GsPrstTNG3();
PACKET *GsTMDdivTG3NL(),*GsTMDdivTG3LFG(),*GsTMDdivTG3L(),*GsTMDdivTNG3();
PACKET *GsPrstF4NL(),*GsPrstF4LFG(),*GsPrstF4L(),*GsPrstNF4();
PACKET *GsTMDdivF4NL(),*GsTMDdivF4LFG(),*GsTMDdivF4L(),*GsTMDdivNF4();
PACKET *GsPrstG4NL(),*GsPrstG4LFG(),*GsPrstG4L(),*GsPrstNG4();
PACKET *GsTMDdivG4NL(),*GsTMDdivG4LFG(),*GsTMDdivG4L(),*GsTMDdivNG4();
PACKET *GsPrstTF4NL(),*GsPrstTF4LFG(),*GsPrstTF4L(),*GsPrstTNF4();
PACKET *GsTMDdivTF4NL(),*GsTMDdivTF4LFG(),*GsTMDdivTF4L(),*GsTMDdivTNF4();
PACKET *GsPrstTG4NL(),*GsPrstTG4LFG(),*GsPrstTG4L(),*GsPrstTNG4();
PACKET *GsTMDdivTG4NL(),*GsTMDdivTG4LFG(),*GsTMDdivTG4L(),*GsTMDdivTNG4();
PACKET *GsPrstF3GNL(),*GsPrstF3GLFG(),*GsPrstF3GL();
PACKET *GsPrstG3GNL(),*GsPrstG3GLFG(),*GsPrstG3GL();
  /* flat triangle */
  GsFCALL5.f3[GsDivMODE_NDIV][GsLMODE_NORMAL] = GsPrstF3L;
 GsFCALL5.f3[GsDivMODE_NDIV][GsLMODE_FOG] = GsPrstF3LFG;
GsFCALL5.f3[GsDivMODE_NDIV][GsLMODE_LOFF] = GsPrstF3NL;
  GsFCALL5.f3[GsDivMODE_DIV][GsLMODE_NORMAL] = GsTMDdivF3L;
 GsFCALL5.f3[GsDivMODE_DIV][GsLMODE_FOG] = GsTMDdivF3LFG
GsFCALL5.f3[GsDivMODE_DIV][GsLMODE_LOFF] = GsTMDdivF3NL;
                                                  = GsTMDdivF3LFG;
  GsFCALL5.nf3[GsDivMODE_NDIV]
                                                = GsPrstNF3;
  GsFCALL5.nf3[GsDivMODE_DIV]
                                                 = GsTMDdivNF3;
  /* gour triangle */
  GsFCALL5.g3[GsDivMODE_NDIV][GsLMODE_NORMAL] = GsPrstG3L;
  GsFCALL5.g3[GsDivMODE_NDIV][GsLMODE_FOG] = GsPrstG3LFG;
  GsFCALL5.g3[GsDivMODE_NDIV][GsLMODE_LOFF]
                                                  = GsPrstG3NL;
  GsFCALL5.g3[GsDivMODE_DIV][GsLMODE_NORMAL] = GsTMDdivG3L;
 GsFCALL5.g3[GsDivMODE_DIV][GsLMODE_FOG]
GsFCALL5.g3[GsDivMODE_DIV][GsLMODE_LOFF]
                                                  = GsTMDdivG3LFG;
                                                  = GsTMDdivG3NL;
  GsFCALL5.ng3[GsDivMODE_NDIV]
                                                = GsPrstNG3;
  GsFCALL5.ng3[GsDivMODE_DIV]
                                                  = GsTMDdivNG3;
  /* texture flat triangle */
  GsFCALL5.tf3[GsDivMODE_NDIV][GsLMODE_NORMAL] = GsPrstTF3L;
  GsFCALL5.tf3[GsDivMODE_NDIV][GsLMODE_FOG] = GsPrstTF3LFG;
  GsFCALL5.tf3[GsDivMODE_NDIV][GsLMODE_LOFF]
                                                   = GsPrstTF3NL;
  GsFCALL5.tf3[GsDivMODE_DIV][GsLMODE_NORMAL] = GsTMDdivTF3L;
 GsFCALL5.tf3[GsDivMODE_DIV][GsLMODE_FOG] = GsTMDdivTF3LFG;
GsFCALL5.tf3[GsDivMODE_DIV][GsLMODE_LOFF] = GsTMDdivTF3NL;
                                                  = GsPrstTNF3;
  GsFCALL5.ntf3[GsDivMODE_NDIV]
  GsFCALL5.ntf3[GsDivMODE_DIV]
                                                  = GsTMDdivTNF3;
  /* texture gour triangle */
  GsFCALL5.tq3[GsDivMODE_NDIV][GsLMODE_NORMAL] = GsPrstTG3L;
  GsFCALL5.tg3[GsDivMODE_NDIV][GsLMODE_FOG] = GsPrstTG3LFG;
                                                  = GsPrstTG3NL;
  GsFCALL5.tg3[GsDivMODE_NDIV][GsLMODE_LOFF]
  GsFCALL5.tg3[GsDivMODE_DIV][GsLMODE_NORMAL] = GsTMDdivTG3L;
 GsFCALL5.tg3[GsDivMODE_DIV][GsLMODE_FOG] = GsTMDdivTG3LFG;
GsFCALL5.tg3[GsDivMODE_DIV][GsLMODE_LOFF] = GsTMDdivTG3NL;
                                                 = GsPrstTNG3;
  GsFCALL5.ntg3[GsDivMODE_NDIV]
  GsFCALL5.ntg3[GsDivMODE_DIV]
                                                   = GsTMDdivTNG3;
  /* flat quad */
  GsFCALL5.f4[GsDivMODE_NDIV][GsLMODE_NORMAL] = GsPrstF4L;
  GsFCALL5.f4[GsDivMODE_NDIV][GsLMODE_FOG] = GsPrstF4LFG;
  GsFCALL5.f4[GsDivMODE_NDIV][GsLMODE_LOFF]
                                                = GsPrstF4NL;
  GsFCALL5.f4[GsDivMODE_DIV][GsLMODE_NORMAL] = GsTMDdivF4L;
 GsFCALL5.f4[GsDivMODE_DIV][GsLMODE_FOG] = GsTMDdivF4LFG;
GGECALL5.f4[GsDivMODE_DIV][GGLMODE_LOFE] = GsTMDdivE4NL;
  GsFCALL5.f4[GsDivMODE_DIV][GsLMODE_LOFF]
                                                  = GsTMDdivF4NL;
                                                  = GsPrstNF4;
  GsFCALL5.nf4[GsDivMODE_NDIV]
  GsFCALL5.nf4[GsDivMODE_DIV]
                                                  = GsTMDdivNF4;
  /* gour guad */
  GsFCALL5.q4[GsDivMODE_NDIV][GsLMODE_NORMAL] = GsPrstG4L;
  GsFCALL5.g4[GsDivMODE_NDIV][GsLMODE_FOG] = GsPrstG4LFG;
  GsFCALL5.g4[GsDivMODE_NDIV][GsLMODE_LOFF] = GsPrstG4NL;
  GsFCALL5.g4[GsDivMODE_DIV][GsLMODE_NORMAL] = GsTMDdivG4L;
  GsFCALL5.g4[GsDivMODE_DIV][GsLMODE_FOG]
GsFCALL5.g4[GsDivMODE_DIV][GsLMODE_LOFF]
                                                  = GsTMDdivG4LFG;
                                                  = GsTMDdivG4NL;
```

```
GsFCALL5.ng4[GsDivMODE_NDIV]
                                                     = GsPrstNG4;
GsFCALL5.ng4[GsDivMODE_DIV]
                                                     = GsTMDdivNG4;
/* texture flat quad */
GsFCALL5.tf4[GsDivMODE_NDIV][GsLMODE_NORMAL] = GsPrstTF4L;
GsFCALL5.tf4[GsDivMODE_NDIV][GsLMODE_FOG] = GsPrstTF4LFG;
GsFCALL5.tf4[GsDivMODE_NDIV][GsLMODE_LOFF] = GsPrstTF4NL;
GsFCALL5.tf4[GsDivMODE_DIV][GsLMODE_NORMAL] = GsTMDdivTF4L;
GsFCALL5.tf4[GsDivMODE_DIV][GsLMODE_FOG] = GsTMDdivTF4LFG;
GsFCALL5.tf4[GsDivMODE_DIV][GsLMODE_LOFF] = GsTMDdivTF4NL;
GsFCALL5.ntf4[GsDivMODE_NDIV] = GsPrstTNF4;
                                             = GSTIBULL
= GSTMDdivTNF4;
GsFCALL5.ntf4[GsDivMODE_DIV]
/* texture gour guad */
GsFCALL5.tg4[GsDivMODE_NDIV][GsLMODE_NORMAL] = GsPrstTG4L;
GsFCALL5.tg4[GsDivMODE_NDIV][GsLMODE_FOG] = GsPrstTG4LFG;
GsFCALL5.tg4[GsDivMODE_NDIV][GsLMODE_LOFF] = GsPrstTG4NL;
GsFCALL5.tg4[GsDivMODE_DIV][GsLMODE_NORMAL] = GsTMDdivTG4L;
GsFCALL5.tg4[GsDivMODE_DIV][GsLMODE_FOG]= GsTMDdivTG4LFG;GsFCALL5.tg4[GsDivMODE_DIV][GsLMODE_LOFF]= GsTMDdivTG4NL;GsFCALL5.ntg4[GsDivMODE_NDIV]= GsPrstTNG4;GsFCALL5.ntg4[GsDivMODE_DIV]= GsTMDdivTNG4;
/* gradation triangle */
GsFCALL5.f3q[GsLMODE NORMAL]
                                                     = GsPrstF3GL;
GsFCALL5.f3q[GsLMODE_FOG]
                                                    = GsPrstF3GLFG;
GsFCALL5.f3g[GsLMODE_LOFF]
                                                    = GsPrstF3GNL;
GsFCALL5.g3g[GsLMODE_NORMAL]
                                                    = GsPrstG3GL;
GsFCALL5.g3g[GsLMODE_FOG]
                                                    = GsPrstG3GLFG;
GsFCALL5.g3g[GsLMODE_LOFF]
                                                     = GsPrstG3GNL;
```

#### See also

GsSortObject4J(), GsSortObject5J().

# \_GsPOSITION

Two-dimensional offset.

Library	Header File	Introduced	Documentation Date
libgs.lib	libgs.h	4.0	12/14/98

## Structure

struct _GsPOSITION {	
short offx;	Rendering offset (x direction)
short offy;	Rendering offset (y direction)
};	

# Explanation

Two-dimensional rendering offset.

## dmyGsPrst...

Jump Table dummy function group (PMD)

Library	Header File	Introduced	Documentation Date
libgs.lib	libgs.h	3.2	12/14/98

#### Syntax

#### PACKET \*dmyGsPrst... (void)

#### Explanation

When this function is called for the first time, the jump table entry name is printed to standard output. It is used as a low-level dummy function and is used when distinguishing which entry is being called.

For debugging use.

#### **Return value**

Pointer to the packet.

## dmyGsTMD...

Jump Table dummy function group (TMD).

Library	Header File	Introduced	Documentation Date
libgs.lib	libgs.h	3.2	12/14/98

#### Syntax

PACKET \*dmyGsTMD... (void)

#### Explanation

When this function is called for the first time, the jump table entry name is printed in standard output. It is used as a low-level function dummy and is utilized when distinguishing which entry is being called.

For debugging use.

#### **Return value**

Pointer to the packet.

## GsA4div...

Low-level functions for GsSortObject4J() (performs automatic division).

Library	Header File	Introduced	Documentation Date
libgs.lib	libgs.h	4.1	12/14/98

Syntax	
PACKET *GsA4div(	
TMD_P *op,	Pointer to starting address of TMD data primitives
VERT *vp,	Pointer to starting address of TMD data vertices TMD
VERT *np,	Pointer to starting address of TMD data normals
PACKET *pk,	Pointer to top address of GPU packet buffer
int n,	Number of primitives
int shift,	OT shift bit
GsOT *ot,	Pointer to GsOT
u_long *scratch)	Pointer to starting address of unused scratch pad
PACKET *GsA4divN(	
TMD_P *op,	Pointer to starting address of TMD data primitives
VERT *vp,	Pointer to starting address of TMD data vertices TMD
PACKET *pk,	Pointer to top address of GPU packet buffer
int n,	Number of primitives
int shift,	OT shift bit
GsOT *ot,	Pointer to GsOT
u_long *scratch)	Pointer to starting address of unused scratch pad

#### Explanation

Performs active automatic division based on Z-values, polygon size, etc.

To use these functions, they must be registered in GsFCALL4 as low-order functions, and the number of divisions must be specified in the attributes of GsDOBJ4.

Because each of these functions uses a relatively large amount of code, it would be more efficient to use only the code needed for the polygon types used.

Parameters for division include Z-values, polygon size, and GTE calculation overflow flags. These are set using the GsSetAzwh (az, aw, ah) macro.

The active division algorithm is as follows:

- 1. Do not divide polygons that are further away than az and that do not cause overflow in GTE calculations.
- 2. If cases other than 1, perform divisions (go to step 3).
- 3. If polygon size does not exceed aw, ah, and there is no overflow in GTE calculations, then halt division there.

Otherwise, reduce by 1/2 in the x and y directions, and divide into four sections. Call step 3 recursively. If the maximum value for divisions (the number of divisions in attribute) is reached, then halt division.

For function types which do not operate on normals within the data (e.g. GsA4divN...), light source calculations are not performed so fewer parameters are passed compared to those function types which operate on normals (e.g. GsA4div...),

Low-level functions in libgs that support automatic division are shown below.

#### 9-34 Extended Graphics Library Functions

#### Table 9-5: GsA4div...() [have normals]

_ow-level function name	First arg (op) type	Description
GsA4divF3L	TMD_P_F3	Flat triangle (light source calculation)
àsA4divF3LFG	TMD_P_F3	Flat triangle (light source calculation +FOG)
GsA4divF3NL	TMD_P_F3	Flat triangle
GsA4divF4L	TMD_P_F4	Flat quadrilateral (light source calculation)
GsA4divF4LFG	TMD_P_F4	Flat quadrilateral (light source calculation +FOG)
GsA4divF4NL	TMD_P_F4	Flag quadrilateral
GsA4divG3L	TMD_P_G3	Gouraud triangle (light source calculation)
GsA4divG3LFG	TMD_P_G3	Gouraud triangle (light source calculation +FOG)
GsA4divG3NL	TMD_P_G3	Gouraud triangle
GsA4divG4L	TMD_P_G4	Gouraud quadrilateral (light source calculation)
GsA4divG4LFG	TMD_P_G4	Gouraud quadrilateral (light source calculation +FOG)
GsA4divG4NL	TMD_P_G4	Gouraud quadrilateral
GsA4divTF3L	TMD_P_TF3	Textured flat triangle (light source calculation)
GsA4divTF3LFG	TMD_P_TF3	Textured flat triangle (light source calculation +FOG)
GsA4divTF3NL	TMD_P_TF3	Textured flat triangle
GsA4divTF4L	TMD_P_TF4	Textured flat quadrilateral (light source calculation)
GsA4divTF4LFG	TMD_P_TF4	Flat quadrilateral (light source calculation +FOG)
GsA4divTF4NL	TMD_P_TF4	Textured flat quadrilateral
GsA4divTF4LM	TMD_P_TF4	Textured flat quadrilateral (light source calculation +mip-map)
GsA4divTF4LFGM	TMD_P_TF4	Textured flat quadrilateral (light source calculation +FOG+mip- map)
GsA4divTF4NLM	TMD_P_TF4	Textured flat quadrilateral (mip-map)
GsA4divTG3L	TMD_P_TG3	Textured Gouraud triangle (light source calculation)
GsA4divTG3LFG	TMD_P_TG3	Textured Gouraud triangle (light source calculation +FOG)
GsA4divTG3NL	TMD_P_TG3	Textured Gouraud triangle
GsA4divTG4L	TMD_P_TG4	Textured Gouraud quadrilateral (light source calculation)
GsA4divTG4LFG	TMD_P_TG4	Textured Gouraud quadrilateral (light source calculation +FOG)
GsA4divTG4NL	TMD_P_TG4	Textured Gouraud quadrilateral
		Textured Gouraud quadrilateral

Low-level function name	First arg (op) type	Description
GsA4divTG4LFGM	TMD_P_TG4	Textured Gouraud quadrilateral (light source calculation+FOG+mip- map)
GsA4divTG4NLM	TMD_P_TG4	Textured Gouraud quadrilateral (mip-map)

#### Table 9-6: GsA4divN...() [no normals]

_		=	
	Low-level function name	First arg (op) type	Description
_	GsA4divNF3	TMD_P_NF3	Flat triangle
	GsA4divNF4	TMD_P_NF4	Flat quadrilateral
	GsA4divNG3	TMD_P_NG3	Gouraud triangle
	GsA4divNG4	TMD_P_NG4	Gouraud quadrilateral
	GsA4divTNF3	TMD_P_TNF3	Textured flat triangle
	GsA4divTNF4	TMD_P_TNF4	Textured flat quadrilateral
	GsA4divTNF4M	TMD_P_TNF4	Textured flat quadrilateral (mip-map)
	GsA4divTNG3	TMD_P_TNG3	Textured Gouraud triangle
	GsA4divTNG4	TMD_P_TNG4	Textured Gouraud quadrilateral
	GsA4divTNG4M	TMD_P_TNG4	Textured Gouraud quadrilateral (mip-map)

GsTMDdiv functions must be registered in GsFCALL4 when using the conventional fixed division method.

## **Return value**

Starting address of unused packet area.

#### See also

GsTMDdiv...(), GsSetAzwh(), GsSortObject4J().

## GsClearOt

Initialize a libgs ordering table structure.

Library	Header File	Introduced	Documentation Date
libgs.lib	libgs.h	2.x	12/14/98

#### Syntax

void GsClearOt(	
u_short offset,	Ordering table offset value
u_short point,	Ordering table average Z value
GsOT *otp)	Pointer to ordering table

#### Explanation

Initializes the libgs-style ordering table specified by the *otp* parameter. The *length* field of the GsOT structure must be properly set before this function is called. *offset* specifies the Z-depth value used for the start of the ordering table. *point* represents the average Z-depth of the entire ordering table and is used to determine depth priority when linking multiple ordering tables together.

#### See also

GsDrawOt(), GsCutOt(), GsSortOt()

# GsClearVcount

Clear vertical retrace counter.

Library	Header File	Introduced	Documentation Date
libgs.lib	libgs.h	3.2	12/14/98

## Syntax

void GsClearVcount(void)

## Explanation

Clears the vertical retrace counter.

## See also

GsGetVcount(), GsInitVcount()

# GsCutOt

OT separation.

Library	Header File	Introduced	Documentation Date
libgs.lib	libgs.h	2.x	12/14/98

#### Syntax

GsOT *GsCutOt(	
<b>GsOT</b> *ot_src,	Pointer to old OT
GsOT *ot_dest)	Pointer to new OT

#### Explanation

Moves the drawing commands registered in the *ot\_src* ordering table to the *ot\_dest* ordering table. The *length* and *tag* fields of *ot\_src* are reset to zero. The *tag* field of *ot\_dest* is updated to point at the drawing command which was at the start of *ot\_src*. Afterwards, *ot\_dest* can be used to access the ordering table.

#### **Return value**

ot\_dest starting address.

#### See also

GsClearOt(), GsDrawOt(), GsSortOt()

# GsDefDispBuff

Define double buffers.

Library	Header File	Introduced	Documentation Date
libgs.lib	libgs.h	2.x	12/14/98

#### Syntax

void GsDefDispBuff (	
u_short x0, u_short y0,	Buffer 0 origin point coordinates (top left point)
u_short x1, u_short y1)	Buffer 1 origin point coordinates (top left point)

#### Explanation

Defines the display areas used for double-buffering.

*x0* and *y0* specify the frame buffer coordinates for buffer #0. *x1* and *y1* specify the frame buffer coordinates for buffer #0. Normally, buffer #0 is located at (0,0) and buffer #1 is located at (0, *yres*), where *yres* is the vertical resolution specified using GsInitGraph().

If x0, y0 and x1, y1 are specified as the same coordinates, the double buffers are released. However, double-buffer swapping of even-numbered and odd-numbered fields is performed automatically when x0, y0 and x1, y1 are specified as the same coordinates in interlace mode.

GsSwapDispBuffer() is used to swap double buffers. The double buffer is implemented by the GPU or GTE offset. Set the libgpu or libgte offset with GsInitGraph(). When using the libgpu offset, coordinate values based on the coordinate system using the upper left point in the double buffer as the origin are created in the packet (add the offset at the time of drawing, not at the time of packet preparation).

#### See also

GsInitGraph(), GsDefDispBuff2(), GsSwapDispBuffer(), GsGetActiveBuffer()

# GsDefDispBuff2

Define double buffers.

Library	Header File	Introduced	Documentation Date
libgs.lib	libgs.h	3.0	12/14/98

#### Syntax

void GsDefDispBuff2(	
u_short x0, u_short y0,	Buffer 0 origin point coordinates (top left point)
u_short <i>x1,</i> u_short <i>y1</i> )	Buffer 1 origin point coordinates (top left point)

#### Explanation

Defines the double buffer. Differs from GsDefDispBuff() only in the modification of internal variables. These modifications are not updated in libgpu and libgte until GsSwapDispBuff() is called; for immediate update, call GsDefDispBuff() instead.

Settings can be changed in the middle of the program without affecting the screen.

#### See also

GsDefDispBuff(), GsSwapDispBuffer(), GsGetActiveBuffer()

## GsDrawOt

Process GPU commands registered to OT.

Library	Header File	Introduced	Documentation Date
libgs.lib	libgs.h	2.x	12/14/98

#### **Syntax**

void GsDrawOt(	
GsOT *ot)	Pointer to OT

### Explanation

Starts execution of commands registered in OT, specified by *ot*. Because processing is performed in the background, GsDrawOt() returns immediately.

#### See also

GsClearOt(), GsCutOt(), GsSortOt(), GsDrawOtIO

## GsDrawOtlO

Process GPU commands (I/O version) allocated to OT.

Library	Header File	Introduced	Documentation Date
libgs.lib	libgs.h	3.5	12/14/98

#### **Syntax**

void GsDrawOtIO(	
GsOT *ot)	Pointer to OT

## Explanation

Starts the execution of commands registered in OT, indicated by *ot*. Unlike GsDrawOt(), the processing is performed in the foreground; thus this function does not return until drawing is completed.

Mainly used for debugging.

#### See also

GsDrawOt()

# GsGetActiveBuffer

Get a buffer number during drawing.

Library	Header File	Introduced	Documentation Date
libgs.lib	libgs.h	2.x	12/14/98

#### Syntax

int GsGetActiveBuffer(void)

#### Explanation

Gets a double buffer index. Index values are either 0 or 1.

By entering indexes in the external variables, PSDBASEX[] and PSDBASEY[], it is possible to determine the two-dimensional address of the double buffer origin point (top left coordinates) in the frame buffer.

#### **Return value**

Index of a double buffer (0 for buffer 0, and 1 for buffer 1)

#### See also

GsDefDispBuff(), GsSwapDispBuffer()

# GsGetLs

Calculate a local screen matrix.

Library	Header File	Introduced	Documentation Date
libgs.lib	libgs.h	2.x	12/14/98

#### Syntax

void GsGetLs(	
GsCOORDINATE2 *coord,	Pointer to local coordinates
MATRIX *m)	Pointer to matrix

#### Explanation

Calculates a local screen perspective transformation matrix from the GsCOORDINATE2 structure pointed to by the *coord* argument and stores the result in the MATRIX structure pointed to by the *m* argument.

For high speed operation, the function retains the result of calculation at each node of the hierarchical coordinate system. When the next GsGetLs() function is called, calculation up to the node to which no changes have been made is omitted. This is controlled by a GsCOORDINATE2 member flag (libgs replaces 1 in flags already calculated by GsCOORDINATE2).

If the contents of a superior node are changed, the effect on a subordinate node is handled by libgs, so it is not necessary to clear the flags of all subordinate nodes of the changed superior node.

#### See also

GsGetLw(), GsGetLws()

## GsGetLw

Calculate a local world matrix.

Library	Header File	Introduced	Documentation Date
libgs.lib	libgs.h	2.x	12/14/98

#### Syntax

void GsGetLw(	
GsCOORDINATE2 *coord,	Pointer to local coordinate system
MATRIX *m)	Pointer to matrix

#### Explanation

Calculates a local world perspective transformation matrix from the GsCOORDINATE2 structure pointed to by the *coord* argument and stores the result in the MATRIX structure pointed to by the *m* argument.

For high speed operation, the function retains the result of calculation at each node of the hierarchical coordinate system. When the next GsGetLw() function is called, calculation up to the node to which no changes have been made is omitted. This is controlled by a GsCOORDINATE2 member flag (libgs replaces 1 in flags already calculated by GsCOORDINATE2).

If the contents of a superior node are changed, the effect on a subordinate node is handled by libgs, so it is not necessary to clear the flags of all subordinate nodes of the changed superior node.

#### See also

GsGetLs(), GsGetLws()

## GsGetLws

Calculate local world and local screen matrices.

Library	Header File	Introduced	Documentation Date
libgs.lib	libgs.h	3.0	12/14/98

#### Syntax

void GsGetLws(	
GsCOORDINATE2 *coord2,	Pointer to local coordinates
MATRIX */w,	Pointer to matrix that stores the local world coordinates
MATRIX */s)	Pointer to matrix that stores the local screen coordinates

#### Explanation

GsGetLws() calculates local world and local screen coordinates. It is faster than calling GsGetLw() followed by calling GsGetLs(). When you use GsSetLightMatrix(), you pass it the *lw* matrix.

#### See also

GsGetLw(), GsGetLs(), GsSetLightMatrix()

# GsGetTimInfo

Find TIM format header.

Library	Header File	Introduced	Documentation Date
libgs.lib	libgs.h	2.x	12/14/98

## Syntax

void GsGetTimInfo(	
u_long *tim,	Pointer to TIM data
GsIMAGE *im)	Pointer to an image Structure

#### Explanation

Fills in the GsIMAGE structure pointed to by the *im* parameter with the appropriate information obtained from the TIM data located at the address specified by the *tim* parameter.

# **GsGetVcount**

Get the value of the vertical retrace counter.

Library	Header File	Introduced	Documentation Date
libgs.lib	libgs.h	2.x	12/14/98

#### Syntax

long GsGetVcount(void)

#### Explanation

Gets the value of the vertical retrace counter.

#### **Return value**

Value of the vertical retrace counter.

#### See also

GsClearVcount(), GsInitVcount()

## **GsGetWorkBase**

Get address for storing current drawing commands.

Library	Header File	Introduced	Documentation Date
libgs.lib	libgs.h	2.x	12/14/98

#### Syntax

PACKET \*GsGetWorkBase(void)

#### Explanation

Allocates and returns a pointer to a buffer used for generating a drawing primitive GPU packet.

#### **Return value**

Address to prepare the next drawing primitive packet.

## GsInit3D

Initialize the graphics system.

Library	Header File	Introduced	Documentation Date
libgs.lib	libgs.h	2.x	12/14/98

#### Syntax

void GsInit3D(void)

#### Explanation

Initializes the libgs three-dimensional graphics system. It must be called before using other 3D functions such as GsSetRefView2(), GsInitCoordinate2(), and GsSortObject3(). It does the following:

- Brings the screen point of origin to the center of the screen.
- Sets the light source to the LIGHT\_NORMAL default.

## GsInitCoordinate2

Initialize a local coordinate system

Library	Header File	Introduced	Documentation Date
libgs.lib	libgs.h	2.x	12/14/98

#### Syntax

void GsInitCoordinate2(	
GsCOORDINATE2 *super,	Pointer to a superior coordinate system
GsCOORDINATE2 *base)	Pointer to a coordinate system (to be initialized)

### Explanation

Initializes the coordinate system *base. base->coord* is set to an identity matrix (GsIDMATRIX). *super->sub* is set to *base.* 

## GsInitFixBg16, GsInitFixBg32

Initialize BG work area (high-speed)

Library	Header File	Introduced	Documentation Date
libgs.lib	libgs.h	3.0	12/14/98

# Syntax void GsInitFixBg16( GsBG \*bg, Pointer to GsBG u\_long \*work) Pointer to work area (primitive area) void GsInitFixBg32( GsBG \*bg, Pointer to GsBG u\_long \*work) Pointer to GsBG Explanation

These functions initialize the work area used by the functions GsSortFixBg16() and GsSortFixBg32(), respectively. The size of the array differs with the screen mode as follows:

size (in long units)=(((ScreenW/CellW+1)•(ScreenH/CellH+1+1)•6+4)•2+2) ScreenH: screen height in pixels (240/480) ScreenW: screen width in pixels (256/320/384/512/640) CellH: cell height (in pixels) CellW: cell width (in pixels)

Executing GsInitFixBg16()/GsInitFixBg32() once is sufficient; you need not execute it for every frame.

#### See also

GsSortFixBg16()

## GsInitGraph

Initialize the graphics system.

Library	Header File	Introduced	Documentation Date
libgs.lib	libgs.h	2.x	12/14/98

#### Syntax

void GsInitGraph(	
u_short x_res,	Horizontal resolution (256/320/384/512/640)
u_short y_res,	Vertical resolution (240/480 NTSC or 256/512 PAL)
u_short int1,	see Explanation
u_short dither,	Dithering processing flag. 0: OFF, 1: ON
u_short vram)	VRAM mode. 0: 16-bit, 1: 24-bit

#### Explanation

Resets libgpu and initializes the libgs graphic system. libgpu settings are maintained by the global variables GsDISPENV and GsDRAWENV. The programmer can verify and/or modify libgpu by referencing the settings.

The bits of the *int1* argument are as follows:

Interlace display flag (bit 0) 0: Non-interlace GSNONINTER 1: Interlace GSINTER Double buffer offset mode (bit 2) 0: GTE offset GsOFSGTE 1: GPU offset GsOFSGPU GPU Initialize Parameter (bits 4-5) 0: ResetGraph(0) GsRESET0 3: ResetGraph(3) GsRESET3

Vertical 480 line non-interlace mode is effective only when a VGA monitor is connected. In 240-line mode, the top and bottom 8 lines are almost invisible on home-use TV monitors. For PAL mode, the display position should be shifted down by 24 lines.

The double buffer offset mode is either GTE or GPU offset; when it is GPU, the packet does not include the offset value and therefore be handled easily.

For 24-bit mode, only the memory image display is available and polygon drawing cannot be done.

Since initialization of the graphic system involves initialization of GsIDMATRIX and GsIDMATRIX2 as well, GsInitGraph() must be called prior to all other libgs functions for correct operation.

## See also

GsInitGraph2()

## GsInitGraph2

Initialize the graphics system.

Library	Header File	Introduced	Documentation Date
libgs.lib	libgs.h	3.0	12/14/98

#### Syntax

void GsInitGraph2(	
u_short x_res,	Horizontal resolution (256/320/384/512/640)
u_short y_res,	Vertical resolution (240/480)
u_short int1,	Interlace display flag (bit 0) 0: Non-interlace, 1: Interlace
	Double buffer offset mode (bit 2) 0: GTE offset, 1: GPU offset
u_short dither,	Dithering. 0: OFF, 1: ON
u_short vram)	VRAM mode. 0: 16-bit, 1: 24-bit

## Explanation

GsInitGraph2() is different from GsInitGraph() in that the GPU is not initialized COLD. This function is useful for changing libgs resolution without affecting screen synchronization.

Always use GsInitGraph() for the first initialization.

#### See also

GsInitGraph()

## **GsInitVcount**

Initialize vertical retrace counter.

Library	Header File	Introduced	Documentation Date
libgs.lib	libgs.h	2.x	12/14/98

## Syntax

void GsInitVcount(void)

#### Explanation

Initializes the vertical retrace counter, and starts it.

#### See also

GsClearVcount(), GsGetVcount()

# GsLinkObject3

Link an object with PMD data; for GsSortObject3().

Library	Header File	Introduced	Documentation Date
libgs.lib	libgs.h	3.0	12/14/98

#### Syntax

void GsLinkObject3(	
u_long *pmd, GsDOBJ3 *obj_base)	Pointer to the PMD data to be linked Pointer to the object structure to be linked
	-

#### Explanation

Links all objects contained in PMD data to a GsDOBJ3 object structure.

**Note:** Unlike GsLinkObject4(), it is not possible to select and link a single object in the PMD data.

#### See also

GsSortObject3(), GsLinkObject4()

# GsLinkObject4

Link an object to TMD data; for GsSortObject4().

Library	Header File	Introduced	Documentation Date
libgs.lib	libgs.h	3.0	12/14/98

#### Syntax

void GsLinkObject4(	
u_long tmd,	Starting address of the TMD data to be linked
GsDOBJ2 *obj_base,	Array of the object structure to be linked
int n)	Index of the object to be linked

### Explanation

Links the *n*-th object of TMD-format three-dimensional data to a GSDOBJ2 object structure.

An object linked using this function uses GsSortObject4() to create a packet.

#### See also

GsSortObject4()

# GsLinkObject5

Link an object to TMD data; or GsSortObject5().

Library	Header File	Introduced	Documentation Date
libgs.lib	libgs.h	3.0	12/14/98

#### Syntax

void GsLinkObject5(	
u_long tmd,	Starting address of the TMD data to be linked
GsDOBJ5 *obj_base,	Array of the object structure to be linked
int n)	Index of the object to be linked

#### Explanation

Links the *n*-th object of TMD-format three-dimensional data to a GSDOBJ5 object structure.

An object linked using this function uses GsSortObject5() to create a packet.

#### See also

GsSortObject5()

# GsMapModelingData

Map TMD data to real addresses.

Library	Header File	Introduced	Documentation Date
libgs.lib	libgs.h	2.x	12/14/98

#### Syntax

void GsMapModelingData( u\_long \*p)

Pointer to starting address of TMD data

#### Explanation

TMD data includes several fields containing addresses of data. During the preparation of TMD data, the load addresses of the data are not yet known; therefore, the address fields are stored as offsets from the start of the data. GsMapModelingData() changes these offsets into actual addresses after the TMD data has been loaded into memory, so that the TMD data may be used.

A flag is set in the TMD data to indicate when offset addresses have been converted into real addresses. Therefore, no side effect occurs even if GsMapModelingData() is called again.

## GsMulCoord0

MATRIX multiplication.

Library	Header File	Introduced	Documentation Date
libgs.lib	libgs.h	3.0	12/14/98

#### **Syntax**

void GsMulCoord2(
MATRIX \*m1, MATRIX \*m2)

Pointers to starting addresses of TMD data

## Explanation

Multiplies MATRIX m2 by the translation matrix. The results are stored in m3.

*m*3 = *m*1 x *m*2

#### See also

GsMulCoord2(), GsMulCoord3()

## GsMulCoord2

MATRIX multiplication.

Library	Header File	Introduced	Documentation Date
libgs.lib	libgs.h	2.x	12/14/98

#### **Syntax**

void GsMulCoord2(
MATRIX \*m1, MATRIX \*m2) Pointers to matrices

## Explanation

GsMulCoord2 multiplies the MATRIX m2 by the translation matrix m1 and stores the result in m2.

*m*2 = *m*1 x *m*2

## See also

GsMulCoord0(), GsMulCoord3()

# GsMulCoord3

MATRIX multiplication.

Library	Header File	Introduced	Documentation Date
libgs.lib	libgs.h	2.x	12/14/98

#### Syntax

void GsMulCoord3(
MATRIX \*m1, MATRIX \*m2) Pointers to matrices

## Explanation

GsMulCoord3 multiplies the MATRIX m2 by the translation matrix m1 and stores the result in m2.

 $m1 = m1 \ge m2$ 

## See also

GsMulCoord0(), GsMulCoord2()

# **GsPresetObject**

Create a preset packet for a GsDOBJ5-type object.

Library	Header File	Introduced	Documentation Date
libgs.lib	libgs.h	3.0	12/14/98

### Syntax

u_long *GsPresetObject(	
GsDOBJ5 *objp,	Pointer to the object to be preset
u_long *addr)	Pointer to starting address of the area in which the preset packet is to be prepared.

# Explanation

Presetting refers to the advance preparation of polygons of all objects as packets. The areas that need not be rewritten (e.g., U and V of texture) for each frame are not rewritten, thus ensuring high speed.

The return value points to the address next to the last preset address, so when presetting the next object, preserve the return value and pass it as an argument of the next GsPresetObject(). The return value indicates how large an area must be allocated for the preset area.

A GsDOBJ5 type object pointer is exclusively used for presetting.

### **Return value**

Pointer that indicates the next to last preset address.

### See also

GsPrst...()

# GsPrst...

Low-level functions for GsSortObject5J().

Library	Header File	Introduced	Documentation Date
libgs.lib	libgs.h	4.1	12/14/98

Syntax	
PACKET *GsPrst(	
<b>TMD_P</b> *op,	Pointer to starting address of TMD data primitives
VERT *vp,	Pointer to starting address of TMD data vertices TMD
VERT *np,	Pointer to starting address of TMD data normals
PACKET *pk,	Pointer to top address of GPU packet buffer
int n,	Number of primitives
int shift,	OT shift bit
GsOT *ot,	Pointer to GsOT
u_long *scratch)	Pointer to starting address of unused scratch pad
PACKET *GsPrstN(	
TMD_P *op,	Pointer to starting address of TMD data primitives
<b>VERT</b> * <i>vp</i> ,	Pointer to starting address of TMD data primitives
PACKET *pk,	Pointer to top address of GPU packet buffer
int n,	Number of primitives
int shift.	OT shift bit
GsOT *ot.	Pointer to GsOT
u_long *scratch)	Pointer to starting address of unused scratch pad
_ 3,	

# Explanation

These are low-level functions for GsSortObject5J().

To use these functions, they must be registered in GsFCALL5 as low-level functions.

These functions perform coordinate and perspective transformation, backface clipping, and light source calculation for *n* primitives, create the GPU packet in the buffer, and link it into the OT. There must be two preset packets in the buffer per polygon.

For function types which do not operate on normals within the data (e.g. GsPrstN...), light source calculations are not performed, so fewer parameters are passed compared to those function types which operate on normals (e.g. GsPrst...),

Low-level functions in libgs that are supported are shown below.

# Table 9-7: GsPrst...() [have normals]

Low-level function name	First arg (op) type	Description
GsPrstF3L	TMD_P_F3	Flat triangle (light source calculation)
GsPrstF3LFG	TMD_P_F3	Flat triangle (light source calculation +FOG)
GsPrstF3NL	TMD_P_F3	Flat triangle
GsPrstF4L	TMD_P_F4	Flat quadrilateral (light source calculation)
GsPrstF4LFG	TMD_P_F4	Flat quadrilateral (light source calculation +FOG)
GsPrstF4NL	TMD_P_F4	Flag quadrilateral
GsPrstG3L	TMD_P_G3	Gouraud triangle (light source calculation)
GsPrstG3LFG	TMD_P_G3	Gouraud triangle (light source calculation +FOG)
GsPrstG3NL	TMD_P_G3	Gouraud triangle
GsPrstG4L	TMD_P_G4	Gouraud quadrilateral (light source calculation)
GsPrstG4LFG	TMD_P_G4	Gouraud quadrilateral (light source calculation +FOG)
GsPrstG4NL	TMD_P_G4	Gouraud quadrilateral
GsPrstTF3L	TMD_P_TF3	Textured flat triangle (light source calculation)
GsPrstTF3LFG	TMD_P_TF3	Textured flat triangle (light source calculation +FOG)
GsPrstTF3NL	TMD_P_TF3	Textured flat triangle
GsPrstTF4L	TMD_P_TF4	Textured flat quadrilateral (light source calculation)
GsPrstTF4LFG	TMD_P_TF4	Flat quadrilateral (light source calculation +FOG)
GsPrstTF4NL	TMD_P_TF4	Textured flat quadrilateral
GsPrstTG3L	TMD_P_TG3	Textured Gouraud triangle (light source calculation)
GsPrstTG3LFG	TMD_P_TG3	Textured Gouraud triangle (light source calculation +FOG)
GsPrstTG3NL	TMD_P_TG3	Textured Gouraud triangle
GsPrstTG4L	TMD_P_TG4	Textured Gouraud quadrilateral (light source calculation)
GsPrstTG4LFG	TMD_P_TG4	Textured Gouraud quadrilateral (light source calculation +FOG)
GsPrstTG4NL	TMD_P_TG4	Textured Gouraud quadrilateral
GsPrstF3GL	TMD_P_F3G	Flat gradation triangle (light source calculation)
GsPrstF3GLFG	TMD_P_F3G	Flat gradation triangle (light source calculation +FOG)
GsPrstF3GNL	TMD_P_F3G	Flat gradation triangle
GsPrstG3GL	TMD_P_G3G	Gouraud gradation triangle (light source calculation)
GsPrstG3GLFG	TMD_P_G3G	Gouraud gradation triangle (light source calculation +FOG)
GsPrstG3GNL	TMD_P_G3G	Gouraud gradation triangle

### Table 9-8: GsPrstN...() [no normals]

•	-	
Low-level function	First arg (op)	Description
name	type	
GsPrstNF3	TMD_P_NF3	Flat triangle
GsPrstNF4	TMD_P_NF4	Flat quadrilateral
GsPrstNG3	TMD_P_NG3	Gouraud triangle
GsPrstNG4	TMD_P_NG4	Gouraud quadrilateral
GsPrstTNF3	TMD_P_TNF3	Textured flat triangle
GsPrstTNF4	TMD_P_TNF4	Textured flat quadrilateral
GsPrstTNG3	TMD_P_TNG3	Textured Gouraud triangle
GsPrstTNG4	TMD_P_TNG4	Textured Gouraud quadrilateral

# **Return value**

Starting address of unused packet area.

With gradation, each vertex of the TMD polygon has a different RGB value.

For high speed operation, libgte contains tuned assembly-level low-level functions.

# See also

GsPresetObject(), GsSortObject5J()

# GsScaleScreen

Scale the screen coordinate system.

Library	Header File	Introduced	Documentation Date
libgs.lib	libgs.h	3.2	12/14/98

### Syntax

void GsScaleScreen( SVECTOR *scale)	Pointer to the scale factor (12 bit fixed radix point format). Always set the
	factor in relation to the original screen coordinate systems set on
	GsSetView2() and GsSetRefView2(). When ONE (4096) is inserted into
	scale->vx, vy or vz, it returns to the original scale.
<b>—</b>	

### Explanation

Scales the screen coordinate system against the world coordinates.

World coordinates are 32-bit values and screen coordinates are 16-bit values. This difference brings about problems such as FarClip being close.

To solve these problems, this function scales the screen coordinates to cover a larger area than world.

For example, when specifying ONE/2 to vx, vy or vz, the screen coordinate system is expanded to the equivalent of 17 bits. However, since the precision is 16 bits, the lower 1 bit is invalid.

**Note:** Make sure that the screen coordinate system which has a different scale is not registered to the OT with the same scale. For example, before registering an object calculated with the normal scaling screen coordinate system to the OT which has already registered an object with a 1/2 screen coordinate system scale, it is necessary to shift the excess 1 bit.

When the scaling matrix set by this function to the external variable GsWSMATRIX, and the screen coordinates set by GsSetView2() and GsSetRevView2() to the external variable GsWSMATRIX\_ORG are defined, the WSMATRIX is held.

# GsSetAmbient

Set color and brightness of ambient lighting.

Library	Header File	Introduced	Documentation Date
libgs.lib	libgs.h	2.x	12/14/98

### Syntax

# void GsSetAmbient( u\_long r, g, b)

Ambient color RGB values (0-4095)

### Explanation

Sets the color and brightness of the ambient lighting in the 3D world. Values for red, green, and blue are set independently. A value of 4096 corresponds to normal ambient brightness, 0 to minimum brightness. Values greater than 4096 strengthen that color. For example, 1/1 is 4096 and 1/8 is 4096/8.

# GsSetClip

Set drawing clipping area.

Library	Header File	Introduced	Documentation Date
libgs.lib	libgs.h	3.0	12/14/98

### **Syntax**

void GsSetClip(
RECT \*clip)

Beginning address of a RECT structure for setting a clipping area

### Explanation

Sets clipping for drawing. This function is different from GsSetDrawBuffClip() in that its argument can be used to specify a clip area. Note that this clipping value is a relative one within the double buffer, and thus the clip position doesn't change if the double buffer is swapped.

Clipping is done by libgpu.

### See also

GsSetDrawBuffClip(), GsSetClip2()

# GsSetClip2

Set a drawing clipping area.

Library	Header File	Introduced	Documentation Date
libgs.lib	libgs.h	3.0	12/14/98

### Syntax

DRAWENV \*GsSetClip2( RECT \*clip)

Beginning address of a RECT structure for setting a clipping area

### Explanation

Sets the clipping rectangle for drawing to the rectangle specified by *clip*. This function is different from GsSetClip() in that the DRAWENV and DISPENV structures are not updated. The return value of GsSetClip2() is a pointer to a DRAWENV structure that can be used if necessary to set the system DRAWENV structure using PutDrawEnv(). The global DRAWENV must have been previously specified in order for the information in this structure to be valid.

Note: This clipping rectangle is relative to whichever is the current buffer, even if double-buffering is used.

# **Return value**

A pointer to an updated DRAWENV structure (which can be used to update the system DRAWENV structure if desired).

Clipping is done by libgpu.

# See also

PutDrawEnv(), GsSetClip()

# GsSetClip2D

Set two-dimensional clipping.

Library	Header File	Introduced	Documentation Date
libgs.lib	libgs.h	2.x	12/14/98

Syntax
GeSotClin

GsSetClip2D( RECT \*rectp)

Pointer to the area to be clipped

### Explanation

Sets the area given by *rectp* as the area to be clipped.

When swapping double buffers, clipping occurs in the same relative position in both buffers.

GsSetDrawBuffClip() must be called in order to validate this setting immediately afterwards. If it is not called, the setting is valid from the next frame.

### See also

GsSetDrawBuffClip()

# GsSetDrawBuffClip

Set drawing clipping area.

Library	Header File	Introduced	Documentation Date
libgs.lib	libgs.h	2.x	12/14/98

# Syntax

void GsSetDrawBuffClip(void)

### Explanation

Sets clipping for drawing. The clipping value set by GsSetClip2D() is set in libgs.

This value is a relative one within the double buffers, so the clipping position does not change when buffers are swapped.

This function does not execute correctly if GPU drawing is in progress. Use ResetGraph(1) to terminate any current drawing process or DrawSync() to wait until the process is completed.

### See also

GsSetClip2D(), ResetGraph(), DrawSync()

# GsSetDrawBuffOffset

Set the drawing offset.

Library	Header File	Introduced	Documentation Date
libgs.lib	libgs.h	2.x	12/14/98

### **Syntax**

void GsSetDrawBuffOffset(void)

### Explanation

Sets the drawing offset stored in the global variable POSITION. This offset is relative within the double buffer, so it is preserved if the buffers are swapped.

It sets the libgte or libgpu offset, depending on the value of the third argument of GsInitGraph(), either GsOFSGPU or GsOFSGTE.

This function does not execute correctly if GPU drawing is in progress. Use ResetGraph(1) to terminate any current drawing process or DrawSync() to wait until the process is completed.

### See also

ResetGraph(), DrawSync(), GsSetOffset()

# GsSetFlatLight

Set a parallel light source.

Library	Header File	Introduced	Documentation Date
libgs.lib	libgs.h	2.x	12/14/98

# Syntax

void GsSetFlatLight( u_int <i>id,</i> GsF_LIGHT */t)	Light source number (0, 1, 2) Pointer to light source data
Explanation	

Sets the values for one of up to three parallel light sources. Light source data is specified in the GsF\_LIGHT structure.

# GsSetFogParam

Set the fog parameter.

Library	Header File	Introduced	Documentation Date
libgs.lib	libgs.h	2.x	12/14/98

# **Syntax**

# void GsSetFogParam( GsFOGPARAM \*fogparam)

Pointer to a fog parameter structure

# Explanation

Sets the fog parameter. Fog is valid only in lighting modes 1 and 3. (However, lighting mode 3 is currently not supported.)

# GsSetLightMatrix

Set a light matrix.

Library	Header File	Introduced	Documentation Date
libgs.lib	libgs.h	2.x	12/14/98

### **Syntax**

void GsSetLightMatrix(<br/>MATRIX \*mp)Pointer to matrix

# Explanation

The three light source vectors and the local screen light matrix *mp* are multiplied and placed in the GTE. When using libgte to do light source calculations, call GsSetLightMatrix() first.

Depending on the type of model data, some of the GsSortObject...() routines do light source calculations (there are no preset light calculations). In this case, also, you must use GsSetLightMatrix() to set a light matrix in advance.

Generally, *mp* is a local-world matrix.

See also

GsSetLightMatrix2()

# GsSetLightMatrix2

Set a light matrix.

Library	Header File	Introduced	Documentation Date
libgs.lib	libgs.h	3.0	12/14/98

### Syntax

void GsSetLightMatrix2(	
MATRIX *mp)	Pointer to matrix

### Explanation

The three light source vectors and the local screen light matrix *mp* are multiplied and placed in the GTE. When using libgte to do light source calculations, call GsSetLightMatrix() first.

Depending on the type of model data, some of the GsSortObject...() routines do light source calculations (there are no preset light calculations). In this case, also, you must use GsSetLightMatrix2() to set a light matrix in advance.

Generally, *mp* is a local-world matrix.

The difference between GsSetLightMatrix() and this function is whether the GTE rotation matrix and the parameter *mp* are destroyed or not. GsSetLightMatrix2() destroys these values, however, GsSetLightMatrix2() is faster than GsSetLightMatrix().

You must call GsSetLightMatrix() before GsSetLsMatrix().

#### See also

GsSetLightMatrix(), GsSetLsMatrix()

# GsSetLightMode

Set light source mode.

Library	Header File	Introduced	Documentation Date
libgs.lib	libgs.h	2.x	12/14/98

### Syntax

void GsSetLightMode(	
i <b>nt</b> mode)	Light source mode value:
	0: Normal lighting
	1: Normal lighting with fog ON
	2: Material lighting (not currently supported)
	3: Material lighting with fog ON (not currently supported)

# Explanation

Sets the default light source mode. The method of light source calculation can be also set using status bits for each object. The setting of the status bit overrides the default setting.

# GsSetLsMatrix

Set a local screen matrix.

Library	Header File	Introduced	Documentation Date
libgs.lib	libgs.h	2.x	12/14/98

### **Syntax**

#### void GsSetLsMatrix( MATRIX \*mp) Point

Pointer to local screen matrix to be set

# Explanation

Sets a GTE local screen matrix. When you use this function for libgte perspective transform processing, you must first set a local screen matrix in libgte.

For GsSortObject...() calls to perform perspective transformations and use them in libgte, you must first call this function.

# See also

GsSetLightMatrix2()

# GsSetOffset

Set an offset.

Library	Header File	Introduced	Documentation Date
libgs.lib	libgs.h	3.0	12/14/98

# Syntax

void GsSetOffset(	
long offx,	Drawing offset X
long offy)	Drawing offset Y

# Explanation

Specifies a drawing offset. This function is different from GsSetDrawBuffOffset() in that it sets an offset provided as an argument while GsSetDrawBuffOffset() sets a value for the global variable, POSITION. The offset to be provided as an argument is a relative offset inside the double buffer. In other words, the double buffer base offset is added to the offset provided by the argument.

Using the GsOFSGPU or GsOFSGTE macro for the third argument of GsInitGraph() determines whether the libgte or libgpu offset should be set.

This function does not execute correctly if GPU drawing is in progress. Use ResetGraph(1) to terminate any current drawing process of DrawSync() to wait until the process is completed.

# See also

GsSetDrawBuffOffset()

# GsSetOrign

Set offset that is valid if the screen is switched.

Library	Header File	Introduced	Documentation Date
libgs.lib	libgs.h	3.2	12/14/98

### Syntax

void GsSetOrign(	
long x ,	Drawing offset X
long y)	Drawing offset Y

### Explanation

Specifies a drawing offset. This offset value is valid until the GsSetOrign() is called again, unlike GsSetOffset(), where the offset value is temporary and becomes invalid when GsSwapDispBuff() and GsSetDrawBuffOffset() are called.

The *x*, *y* offset provided is relative inside the double buffer; that is, the double buffer base offset is added to the offset provided.

**Note:** The third argument of GsInitGraph() determines whether the libgte or libgpu offset should be set (either GsOFSGPU or GsOFSGTE)

This function does not execute correctly when GPU drawing is in progress.

# See also

GsInitGraph(), GsSetClip2D()

# **GsSetProjection**

Set the projection plane position.

Library	Header File	Introduced	Documentation Date
libgs.lib	libgs.h	2.x	12/14/98

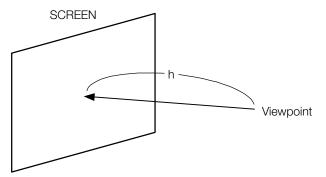
#### Syntax

void GsSetProjection(	
u_long h)	Distance (projection) between the viewpoint and projection plane Default: 1000

# Explanation

Sets the distance between the projection plane and the viewpoint. This results in a change in field of view.

#### Figure 9–1: Projection



The size of the projection plane is specified by ( $x_{res}$ ,  $y_{res}$ ) in GsInitGraph(). The size of the projection plane is constant with respect to the resolution, so the drawing angle is reduced as projection is increased, and the drawing angle is increased as projection is decreased.

### See also

GsInitGraph()

# GsSetRefView2

Set world-to-screen matrix.

Library	Header File	Introduced	Documentation Date
libgs.lib	libgs.h	2.x	12/14/98

### Syntax

int GsSetRefView2( GsRVIEW2 \*pv)

Pointer to view information

# Explanation

Calculates GsWSMATRIX using viewpoint information in *pv.* GsWSMATRIX doesn't change unless the viewpoint is moved, so this function should be called every frame only if the viewpoint is moved, in order for changes to be updated.

It should also be called every frame if the GsRVIEW2 member *super* is set to anything other than WORLD, because even if the other parameters are not changed, if the parameters of the superior coordinate system are changed, the viewpoint will have moved.

# **Return value**

0 on success; 2 on failure.

### See also

GsSetRefView2L()

# GsSetRefView2L

Set viewpoint (high-precision version).

Library	Header File	Introduced	Documentation Date
libgs.lib	libgs.h	3.5	12/14/98

### Syntax

#### int GsSetRefView2L( GsRVIEW2 \*pv)

Pointer to viewpoint location information (view/reference point type)

# Explanation

Calculates GsWSMATRIX using the viewpoint information in *pv*. GsWSMATRIX doesn't change unless the viewpoint is moved, so this function should be called every frame only if the viewpoint is moved, in order for changes to be updated.

It should also be called every frame if the GsRVIEW2 member *super* is set to anything other than WORLD, because even if the other parameters are not changed, if the parameters of the superior coordinate system are changed, the viewpoint will have moved.

Compared to GsSetRefView2(), GsSetRefView2L() has higher precision: viewpoint wobbling caused by insufficient precision is improved. However, its execution time is doubled.

#### **Return value**

0 for successful viewpoint set, 1 for error.

#### See also

GsSetRefView2()

# GsSetView2

Set viewpoint.

Library	Header File	Introduced	Documentation Date
libgs.lib	libgs.h	2.x	12/14/98

#### Syntax

int GsSetView2( GsVIEW2 \*pv)

Pointer to viewpoint position data (matrix form)

### Explanation

Sets GsWSMATRIX directly.

If you use GsSetRefView2() to determine the WS matrix from the viewpoint and the focal point, insufficient precision may cause errors when you move the viewpoint; it is more effective to use GsSetView2().

If the GsVIEW2 *super* member is anything besides WORLD, you must call this function in each frame in which the parent coordinate system parameters are changed.

If GsIDMATRIX2 is used as the base matrix, then the aspect ratio of the screen is adjusted automatically.

#### **Return value**

0 if successful; 1 if unsuccessful.

#### See also

GsSetRefView2()

# **GsSetWorkBase**

Set address for storing drawing commands.

Library	Header File	Introduced	Documentation Date
libgs.lib	libgs.h	2.x	12/14/98

#### Syntax

# void GsSetWorkBase( PACKET \*base\_addr)

Pointer to an address storing drawing commands

### Explanation

Sets the memory address for storing drawing primitives generated by functions like GsSortObject...(), GsSortSprite(), and GsSortBg().

Primitives must be stored at the starting address of a packet area reserved by the user at the beginning of processing for each frame.

### See also

GsSortSprite(), GsSortBg()

# GsSortBg, GsSortFastBg

Register BG in the OT.

Library	Header File	Introduced	Documentation Date
libgs.lib	libgs.h	3.0	12/14/98

### Syntax

void GsSortBg(	
GsBG *bg,	Pointer to BG
GsOT *otp,	Pointer to OT
u_short pri)	Position in OT

# void GsSortFastBg(

GsBG *bg,	Pointer to BG
GsOT *otp,	Pointer to OT
u_short pri)	Position in OT

### Explanation

Assigns BG indicated by *bg* to the ordering table indicated by *otp*. *pri* refers to the priority of the Sprite in the ordering table. The highest priority is zero, with the lowest priority depending on the size of the ordering table. Values beyond the ordering table size are clipped to the available maximum value.

Turning off extension and rotation functions in the bg attributes gives higher-speed processing.

In GsSortFastBg(), not using enlargement, rotation, and reduction functions results in higher-speed processing. The Sprite structure members values *mx*, *my*, *scalex*, *scaley*, and *rotate* are ignored.

### See also

GsSortFixBg16()

# GsSortBoxFill

Register a rectangle in the OT.

Library	Header File	Introduced	Documentation Date
libgs.lib	libgs.h	2.x	12/14/98

# Syntax

void GsSortBoxFill(	
GsBOXF *bp,	Pointer to GsBOXF
GsOT *ot,	Pointer to OT
u_short pri)	Position in OT

# Explanation

Assigns a rectangle indicated by *bp* to the ordering table indicated by *ot*.

# GsSortClear

Register a screen clear command in the OT.

Library	Header File	Introduced	Documentation Date
libgs.lib	libgs.h	2.x	12/14/98

# Syntax

#### void GsSortObject(

u_char r, u_char g, u_char b,	Background color RGB values
GsOT *otp)	Pointer to OT

#### Explanation

Sets a screen clear command at the start of the OT indicated by *otp*. Should be called after GsSwapDispBuff(). **Note:** Actual clearing isn't executed until GsDrawOt() is used to start drawing.

#### See also

GsSwapDispBuff(), GsDrawOt()

# GsSortFixBg16, GsSortFixBg32

Register BG in the OT (high-speed)

Library	Header File	Introduced	Documentation Date
libgs.lib	libgs.h	3.0	12/14/98

### Syntax

void GsSortFixBg16( GsBG *bg, u_long *work, GsOT *otp, u_short pri)	Pointer to GsBG Pointer to work area (primitive area) Pointer to OT Position in OT
void GsSortFixBg32(	
GsBG *bg,	Pointer to GsBG
u_long *work,	Pointer to work area (primitive area)
GsOT *otp,	Pointer to OT

# u\_short *pri*) Explanation

These functions perform high-speed BG registration. They are less CPU-intensive than GsSortFastBg(), with the following restrictions.

- BG rotation/enlargement/reduction is not possible
- Fixed cell size: 16 for GsSortFixBg16(), 32 for GsSortFixBg32()

Position in OT

- Texture pattern color mode is only 4-bit/8-bit
- Map size is optional
- Scroll is possible (in 1-pixel units)
- Only full-screen

These functions use the work area to store drawing primitives. The work area uses an unsigned long array; this must be initialized beforehand by GsInitFixBg16() or GsInitFixBg32(). These functions do not use the packet area (an area set by GsSetWorkBase()).

#### See also

GsSortBg(), GsSetWorkBase()

# GsSortGLine, GsSortLine

Register a straight line in the OT.

Library	Header File	Introduced	Documentation Date
libgs.lib	libgs.h	3.0	12/14/98

# Syntax

void GsSortGLine(	
GsLINE */p,	Pointer to GsLINE/GsGLINE
<b>GsOT</b> *ot,	Pointer to OT
u_short pri)	Position in OT

# void GsSortLine(

GsLINE */p,	Pointer to GsLINE/GsGLINE
GsOT *ot,	Pointer to OT
u_short pri)	Position in OT

### Explanation

Assigns the straight line indicated by *lp* to the ordering table indicated by *ot*.

GsSortLine() registers single-color straight lines in OT, and GsSortGLine() graded straight lines in OT.

# GsSortObject3

Register an object to the ordering table (for use with GsDOBJ3).

Library	Header File	Introduced	Documentation Date
libgs.lib	libgs.h	3.0	12/14/98

### Syntax

void GsSortObject3(	
GsDOBJ3 *objp,	Pointer to an object
GsOT *otp,	Pointer to OT
int shift)	Specifies how many bits the Z value must be shifted to the right when assigning an object to the OT

### Explanation

Performs perspective transformation and light source calculation for a three-dimensional object handled by GsDOBJ3, and creates a drawing command within the PMD format packet memory. Performs Z-sort of the drawing commands generated immediately afterwards and assigns them to the OT indicated by *otp*.

The accuracy of Z may be adjusted with the value of *shift*. The maximum size of the ordering table (resolution) is 14 bits, but if this value is set to 12 bits, for example, the shift value must be set at 2 (=14-12), so that it will not be larger than the ordering table area.

# GsSortObject4

Register an object to the ordering table (for use with GsDOBJ2).

Library	Header File	Introduced	Documentation Date
libgs.lib	libgs.h	3.0	12/14/98

### Syntax

void GsSortObject4(	
GsDOBJ2 *objp,	Pointer to an object
GsOT *otp,	Pointer to OT
int shift,	Specifies how many bits the Z value must be shifted to the right when assigning an object to the OT
u_long *scratch)	Pointer to address of scratch pad

#### Explanation

Performs perspective transformation and light source calculation for a three-dimensional object handled by GsDOBJ2, and creates a drawing command within the packet area specified by GsSetWorkBase(). Performs Z-sort of the drawing commands generated immediately afterwards and assigns them to the OT indicated by *otp*.

The accuracy of Z may be adjusted with the value of *shift*. The maximum size of the ordering table (resolution) is 14 bits. If this value is set to 12 bits, for example, the shift value must be set at 2 (=14-12), so that it will not be larger than the ordering table area.

*scratch* is the specified scratchpad address used as work when automatic division is being performed. The scratchpad runs for 256 words from 0x1f800000 in cache memory.

To use the GsOBJ2 member attribute to enable division, perform an OR operation on the macros GsDIV1 through GsDIV5 (defined in libgs.h). For GsDIV1, a single polygon is divided into four segments of 2 x 2. For GsDIV5, a single polygon is divided into 1,024 segments of 32 x 32.

For a triangle, the scratch area usage is  $96 + 88^{\circ}N$ , where N is the number of the macro used (GsDIV1 = 1, GsDIV2 = 5, etc.) For a quadrilateral, the scratch area used is  $120 + 140^{\circ}N$ .

### See also

GsSortObject4J()

# GsSortObject4J

Register an object to ordering table (jump table version).

Library	Header File	Introduced	Documentation Date
libgs.lib	libgs.h	3.2	12/14/98

### Syntax

void GsSortObject4J(	
GsDOBJ2 *objp,	Pointer to an object
GsOT *otp,	Pointer to OT
int shift,	Specifies how many bits the Z value must be shifted to the right when assigning an object to the OT
u_long *scratch)	Pointer to the address of the scratch pad

# Explanation

Same functionality as GsSortObject4(), when all the low-level functions have been registered. Allows programmer to increase code efficiency by not calling unnecessary low-level functions (up to 40 kbytes can be saved.)

To do this, test which low-level routines are being called by prepending 'dmy' to the function names in GsFCALL4, the reference function table. The names of all functions called are printed out; for those functions, delete 'dmy', and only those functions used will be llinked in.

# See also

GsSortObject4(), GsSortObject5J()

# GsSortObject5

Register an object to the ordering table (for use with GsDOBJ5).

Library	Header File	Introduced	Documentation Date
libgs.lib	libgs.h	3.0	12/14/98

#### Syntax

void GsSortObject5(	
GsDOBJ5 *objp,	Pointer to an object
GsOT *otp,	Pointer to OT
int shift,	Specifies how many bits the Z value must be shifted to the right when assigning an object to the OT
u_long *scratch)	Pointer to the address of the scratch pad

#### Explanation

Performs transparency transformation and light source calculation for a three-dimensional object to be handled by GsDOBJ5. It creates in the preset packet area drawing commands that do not divide, and in the packet area specified by GsSetWorkBase() those drawing commands that do divide. Performs Z-sort of the drawing commands generated immediately afterwards and assigns them to the OT indicated by *otp*.

The accuracy of Z may be adjusted using the *shift* value. The maximum size of the ordering table (resolution) is 14 bits. If this value is set to 12 bits, for example, the shift value must be set at 2 (=14-12), so that it will not be larger than the ordering table area.

scratch is the specified scratchpad address used as work when automatic division is being performed. (The scratchpad is 256 words starting from 0x1f800000 in cache memory.) To use GSdOBJ5.*attribute* to enable division, perform an OR operation on the macros GsDIV1-GsDIV5 of libgs.h. For GsDIV1, a single polygon is divided into four segments of 2 x 2. For GsDIV5, a single polygon is divided into 1, 024 segments of 32 x 32.

For a triangle, the scratch area usage is  $96 + 88^{\circ}N$ , where N is the number of the macro used (GsDIV1 = 1, GsDIV2 = 5, etc.) For a quadrilateral, the scratch area used is  $120 + 140^{\circ}N$ .

#### See also

GsSortObject5J()

# GsSortObject5J

Register an object to the ordering table (jump table version).

Library	Header File	Introduced	Documentation Date
libgs.lib	libgs.h	3.2	12/14/98

### Syntax

void GsSortObject5J(	
GsDOBJ5 *objp,	Pointer to an object
GsOT *otp,	Pointer to OT
int shift,	Specifies how many bits the Z value must be shifted to the right when assigning an object to the OT
u_long *scratch)	Pointer to the address of the scratch pad

# Explanation

Same functionality as GsSortObject5(), when all the low-level functions have been registered. Allows programmer to increase code efficiency by not calling unnecessary low-level functions (up to 40 kbytes can be saved.)

To do this, test which low-level routines are being called by prepending 'dmy' to the function names in GsFCALL5, the reference function table. The names of all functions called are printed out; for those functions, delete 'dmy', and only those functions used will be llinked in.

### See also

GsSortObject5(), GsSortObject4J()

# GsSortOt

Insert an OT into another OT.

Library	Header File	Introduced	Documentation Date
libgs.lib	libgs.h	3.3	12/14/98

# Syntax

GsOT *GsSortOt(	
<b>GsOT</b> *ot_src,	Pointer to source OT
GsOT *ot_dest)	Pointer to destination OT

#### Explanation

Inserts the OT given by *ot\_src* into the OTZ location within *ot\_dest*.

The OTZ value used at this time is calculated as follows:

OTZ = ot\_src->point - ot\_dest ->offset

# **Return value**

Pointer to the integrated OT.

### See also

GsClearOt(), GsDrawOt(), GsCutOt()

# GsSortPoly

Register a polygon drawing primitive in the OT.

Library	Header File	Introduced	Documentation Date
libgs.lib	libgs.h	2.x	12/14/98

### Syntax

void GsSortPoly(	
void *prim,	Pointer to drawing primitive
<b>GsOT</b> *ot,	Pointer to OT
u_short pri)	Location in OT

### Explanation

Assigns the drawing primitive *prim* to the ordering table *ot*. Corresponds to libgpu drawing primitives (POLY\_....).

libgs requires no double buffering, since the contents of the primitive structure are copied in the packet generation area. Drawing coordinate values match the drawing coordinate system handled by libgs.

# GsSortSprite, GsSortFastSprite, GsSortFlipSprite

Register a Sprite in the OT.

Library	Header File	Introduced	Documentation Date
libgs.lib	libgs.h	2.x	12/14/98

Syntax	
void GsSortSprite( GsSPRITE *sp, GsOT *otp, u_short pri)	Pointer to a Sprite Pointer to OT Position in OT
void GsSortFastSprite( GsSPRITE *sp, GsOT *otp, u_short pri)	Pointer to a Sprite Pointer to OT Position in OT
void GsSortFlipSprite( GsSPRITE *sp, GsOT *otp, u_short pri)	Pointer to a Sprite Pointer to OT Position in OT
Explanation	

Assigns the sprite *sp* to the ordering table *otp*.

*pri* refers to the priority of the Sprite in the ordering table. The highest priority value is zero, with the lowest value depending on the size of the ordering table. Values beyond the size of the ordering table are clipped to the maximum ordering table value.

GsSortFastSprite()provides high-speed processing, though enlargement, rotation, and reduction cannot be used. The Sprite structure members *nx*, *my*, *scalex*, *scaley*, and *rotate* are ignored.

GsSortFlipSprite() does not use the enlargement / rotation / reduction functions, and only supports flipping.

#### See also

# GsSwapDispBuffer

Swaps double buffers.

Library	Header File	Introduced	Documentation Date
libgs.lib	libgs.h	2.x	12/14/98

#### Syntax

void GsSwapDispBuffer(void)

#### Explanation

Exchanges the display buffer with the drawing buffer according to data set by GsDefDispBuff(). Normally, swapping is done immediately after beginning vertical blanking. This function

- Sets display starting address
- Cancels blanking
- Sets double buffer index
- Switches two-dimensional clipping
- Sets libgte or libgpu offset
- Sets libgs offset

**Note:** Using the GsOFSGPU or GsOFSGTE macro for the third argument of GsInitGraph() determines whether the libgte or libgpu offset should be set.

This function does not execute correctly when GPU drawing is in progress, so it is necessary to call this function after terminating drawing using ResetGraph (1).

#### See also

GsDefDispBuff()

# GsTMDdiv...

Low-level functions for GsSortObject4J() (performs fixed division).

Library	Header File	Introduced	Documentation Date
libgs.lib	libgs.h	4.1	12/14/98

#### Syntax

PACKET *GsTMDdiv(	
TMD_P *op,	Pointer to starting address of TMD data primitives
VERT *vp,	Pointer to starting address of TMD data vertices TMD
VERT *np,	Pointer to starting address of TMD data normals
PACKET *pk,	Pointer to top address of GPU packet buffer
int n,	Number of primitives
int shift,	OT shift bit
GsOT *ot,	Pointer to GsOT
DIVPOLYGON *divp)	Pointer to DIVPOLYGON3 or DIVPOLYGON4
PACKET *GsTMDdivN(	

<b>TMD_P</b> *op	Pointer to starting address of TMD data primitives
VERT *vp,	Pointer to starting address of TMD data vertices TMD
PACKET *pk,	Pointer to top address of GPU packet buffer
int n,	Number of primitives
int shift,	OT shift bit
GsOT *ot,	Pointer to GsOT
DIVPOLYGON *divp)	Pointer to DIVPOLYGON3 or DIVPOLYGON4

#### Explanation

These are low-level functions for GsSortObject4J(). To be used, they must be registered in GsFCALL4 as low-level functions.

These functions perform fixed division based on the number of divisions (GsNDIV).

These functions perform polygon division (based on the value of GsNDIV), coordinate and perspective transformation, backface clipping, and light source calculation for *n* primitives, complete the GPU packet in the buffer, and link it into the OT.

ndiv=1: 2x2 division

ndiv=2: 4x4 division

ndiv=3: 8x8 division

ndiv=4: 16x16 division

ndiv=5: 32x32 division

For function types which do not operate on normals within the data (e.g. GsTMDdivN...), light source calculations are not performed so fewer parameters are passed compared to those function types which operate on normals (e.g. GsTMDdiv...),

Low-level functions in libgs that support fixed division are shown below.

### Table 9-9: GsTMDdiv...() [have normals]

Low-level function name	First arg (op) type	Description
GsTMDdivF3L	TMD_P_F3	Flat triangle (light source calculation)
GsTMDdivF3LB	TMD_P_F3	Flat triangle (light source calculation + 2face)

Low-level function name	First arg (op) type	Description
GsTMDdivF3LFG	TMD_P_F3	Flat triangle (light source calculation +FOG)
GsTMDdivF3LFGB	TMD_P_F3	Flat triangle (light source calculation +FOG + 2face)
GsTMDdivF3NL	TMD_P_F3	Flat triangle
GsTMDdivF3NLB	TMD_P_F3	Flat triangle (2face)
GsTMDdivF4L	TMD_P_F4	Flat quadrilateral (light source calculation)
GsTMDdivF4LB	TMD_P_F4	Flat quadrilateral (light source calculation + 2face)
GsTMDdivF4LFG	TMD_P_F4	Flat quadrilateral (light source calculation +FOG)
GsTMDdivF4LFGB	TMD_P_F4	Flat quadrilateral (light source calculation +FOG + 2face)
GsTMDdivF4NL	TMD_P_F4	Flag quadrilateral
GsTMDdivF4NLB	TMD_P_F4	Flag quadrilateral (2face)
GsTMDdivG3L	TMD_P_G3	Gouraud triangle (light source calculation)
GsTMDdivG3LB	TMD_P_G3	Gouraud triangle (light source calculation + 2face)
GsTMDdivG3LFG	TMD_P_G3	Gouraud triangle (light source calculation +FOG)
GsTMDdivG3LFGB	TMD_P_G3	Gouraud triangle (light source calculation +FOG + 2face)
GsTMDdivG3NL	TMD_P_G3	Gouraud triangle
GsTMDdivG3NLB	TMD_P_G3	Gouraud triangle (2face)
GsTMDdivG4L	TMD_P_G4	Gouraud quadrilateral (light source calculation)
GsTMDdivG4LB	TMD_P_G4	Gouraud quadrilateral (light source calculation + 2face)
GsTMDdivG4LFG	TMD_P_G4	Gouraud quadrilateral (light source calculation +FOG)
GsTMDdivG4LFGB	TMD_P_G4	Gouraud quadrilateral (light source calculation +FOG + 2face)
GsTMDdivG4NL	TMD_P_G4	Gouraud quadrilateral
GsTMDdivG4NLB	TMD_P_G4	Gouraud quadrilateral (2face)
GsTMDdivTF3L	TMD_P_TF3	Textured flat triangle (light source calculation)
GsTMDdivTF3LB	TMD_P_TF3	Textured flat triangle (light source calculation + 2face)
GsTMDdivTF3LFG	TMD_P_TF3	Textured flat triangle (light source calculation +FOG)
GsTMDdivTF3LFGB	TMD_P_TF3	Textured flat triangle (light source calculation +FOG + 2face)
GsTMDdivTF3NL	TMD_P_TF3	Textured flat triangle
GsTMDdivTF3NLB	TMD_P_TF3	Textured flat triangle (2face)
GsTMDdivTF4L	TMD_P_TF4	Textured flat quadrilateral (light source calculation)
GsTMDdivTF4LB	TMD_P_TF4	Textured flat quadrilateral (light source calculation + 2face)

Low-level function name	First arg (op) type	Description
GsTMDdivTF4LM	TMD_P_TF4	Textured flat quadrilateral (light source calculation +mip-map)
GsTMDdivTF4LFG	TMD_P_TF4	Textured flat quadrilateral (light source calculation +FOG)
GsTMDdivTF4LFGB	TMD_P_TF4	Textured flat quadrilateral (light source calculation +FOG + 2face
GsTMDdivTF4LFGM	TMD_P_TF4	Textured flat quadrilateral (light source calculation +FOG+mip- map)
GsTMDdivTF4NL	TMD_P_TF4	Textured flat quadrilateral
GsTMDdivTF4NLB	TMD_P_TF4	Textured flat quadrilateral (2face)
GsTMDdivTF4NLM	TMD_P_TF4	Textured flat quadrilateral (mip-map)
GsTMDdivTG3L	TMD_P_TG3	Textured Gouraud triangle (light source calculation)
GsTMDdivTG3LB	TMD_P_TG3	Textured Gouraud triangle (light source calculation + 2face)
GsTMDdivTG3LFG	TMD_P_TG3	Textured Gouraud triangle (light source calculation +FOG)
GsTMDdivTG3LFGB	TMD_P_TG3	Textured Gouraud triangle (light source calculation +FOG + 2face
GsTMDdivTG3NL	TMD_P_TG3	Textured Gouraud triangle
GsTMDdivTG3NLB	TMD_P_TG3	Textured Gouraud triangle (2face)
GsTMDdivTG4L	TMD_P_TG4	Textured Gouraud quadrilateral (light source calculation)
GsTMDdivTG4LB	TMD_P_TG4	Textured Gouraud quadrilateral (light source calculation + 2face)
GsTMDdivTG4LM	TMD_P_TG4	Textured Gouraud quadrilateral (light source calculation +mip-map)
GsTMDdivTG4LFG	TMD_P_TG4	Textured Gouraud quadrilateral (light source calculation +FOG)
GsTMDdivTG4LFGB	TMD_P_TG4	Textured Gouraud quadrilateral (light source calculation +FOG + 2face
GsTMDdivTG4LFGM	TMD_P_TG4	Textured Gouraud quadrilateral (light source calculation +FOG + mip- map)
GsTMDdivTG4NL	TMD_P_TG4	Textured Gouraud quadrilateral
GsTMDdivTG4NLB	TMD_P_TG4	Textured Gouraud quadrilateral (2face)
GsTMDdivTG4NLM	TMD_P_TG4	Textured Gouraud quadrilateral (mip-map)

# Table 9-10: GsTMDdivN...() [no normals]

Low-level function name	First arg (op) type	Description		
hanne	typo			
GsTMDdivNF3	TMD_P_NF3	Flat triangle		
GsTMDdivNF3B	TMD_P_NF3	Flat triangle (2face)		
GsTMDdivNF4	TMD_P_NF4	Flat quadrilateral		
GsTMDdivNF4B	TMD_P_NF4	Flat quadrilateral (2face)		
GsTMDdivNG3	TMD_P_NG3	Gouraud triangle		
GsTMDdivNG3B	TMD_P_NG3	Gouraud triangle (2face)		

### 9-104 Extended Graphics Library Functions

Low-level function name	First arg (op) type	Description
GsTMDdivNG4	TMD_P_NG4	Gouraud quadrilateral
GsTMDdivNG4B	TMD_P_NG4	Gouraud quadrilateral (2face)
GsTMDdivTNF3	TMD_P_TNF3	Textured flat triangle
GsTMDdivTNF3B	TMD_P_TNF3	Textured flat triangle (2face)
GsTMDdivTNF4	TMD_P_TNF4	Textured flat quadrilateral
GsTMDdivTNF4B	TMD_P_TNF4	Textured flat quadrilateral (2face)
GsTMDdivTNF4M	TMD_P_TNF4	Textured flat quadrilateral (mip-map)
GsTMDdivTNG3	TMD_P_TNG3	Textured Gouraud triangle
GsTMDdivTNG3B	TMD_P_TNG3	Textured Gouraud triangle (2face)
GsTMDdivTNG4	TMD_P_TNG4	Textured Gouraud quadrilateral
GsTMDdivTNG4B	TMD_P_TNG4	Textured Gouraud quadrilateral (2face)
GsTMDdivTNG4M	TMD_P_TNG4	Textured Gouraud quadrilateral (mip-map)

Number of divisions is specified in the GsDOBJ2 attribute.

## **Return value**

Starting address of unused packet area.

### See also

GsSortObject4J()

# GsTMDfast..., GsTMDfastN...

Low-level functions for GsSortObject4J().

Library	Header File	Introduced	Documentation Date
libgte.lib	libgte.h	4.1	12/14/98

Pointer to starting address of TMD data primitives
Pointer to starting address of TMD data vertices TMD
Pointer to starting address of TMD data normals
Pointer to top address of GPU packet buffer
Number of primitives
OT shift bit
Pointer to GsOT
Pointer to starting address of unused scratch pad
Pointer to starting address of TMD data primitives
Pointer to starting address of TMD data vertices TMD
Pointer to top address of GPU packet buffer
Number of primitives
OT shift bit
Pointer to GsOT
Pointer to starting address of unused scratch pad

#### Explanation

These are low-level functions for GsSortObject4J(). They are tuned assembly-level functions for high speed operation in libgte.

To be used, they must be registered in GsFCALL4 as low-level functions.

These functions perform coordinate and perspective transformation, backface clipping, and light source calculation for *n* primitives, complete the GPU packet in the buffer, and link it into the OT.

For low-level functions that provide material attenuation, the lighting mode must be "material ON." This attenuates the brightness during light source calculation based on the parameter which is provided in the attribute of GsDOBJ2.

For low-level functions that FLIP, the direction of the normal clip is reversed.

For function types which do not operate on normals within the data (e.g. GsTMDfastN...), light source calculations are not performed so fewer parameters are passed compared to those function types which operate on normals (e.g. GsTMDfast...),

Low-level functions supported in libgs are shown below.

Low-level function name	First arg (op) type	Description
GsTMDfastF3L	TMD_P_F3	Flat triangle (light source calculation)
GsTMDfastF3LB	TMD_P_F3	Flat triangle (light source calculation + 2face)
GsTMDfastF3LFG	TMD_P_F3	Flat triangle (light source calculation +FOG)

Low-level function name	First arg (op) type	Description
GsTMDfastF3LFGB	TMD_P_F3	Flat triangle (light source calculation +FOG + 2face)
GsTMDfastF3NL	TMD_P_F3	Flat triangle
GsTMDfastF3NLB	TMD_P_F3	Flat triangle (2face)
GsTMDfastF4L	TMD_P_F4	Flat quadrilateral (light source calculation)
GsTMDfastF4LB	TMD_P_F4	Flat quadrilateral (light source calculation + 2face)
GsTMDfastF4LFG	TMD_P_F4	Flat quadrilateral (light source calculation +FOG)
GsTMDfastF4LFGB	TMD_P_F4	Flat quadrilateral (light source calculation +FOG + 2face)
GsTMDfastF4NL	TMD_P_F4	Flag quadrilateral
GsTMDfastF4NLB	TMD_P_F4	Flag quadrilateral (2face)
GsTMDfastG3L	TMD_P_G3	Gouraud triangle (light source calculation)
GsTMDfastG3LB	TMD_P_G3	Gouraud triangle (light source calculation + 2face)
GsTMDfastG3LFG	TMD_P_G3	Gouraud triangle (light source calculation +FOG)
GsTMDfastG3LFGB	TMD_P_G3	Gouraud triangle (light source calculation +FOG + 2face)
GsTMDfastG3NL	TMD_P_G3	Gouraud triangle
GsTMDfastG3NLB	TMD_P_G3	Gouraud triangle (2face)
GsTMDfastG4L	TMD_P_G4	Gouraud quadrilateral (light source calculation)
GsTMDfastG4LB	TMD_P_G4	Gouraud quadrilateral (light source calculation + 2face)
GsTMDfastG4LFG	TMD_P_G4	Gouraud quadrilateral (light source calculation +FOG)
GsTMDfastG4LFGB	TMD_P_G4	Gouraud quadrilateral (light source calculation +FOG + 2face)
GsTMDfastG4NL	TMD_P_G4	Gouraud quadrilateral
GsTMDfastG4NLB	TMD_P_G4	Gouraud quadrilateral (2face)
GsTMDfastTF3L	TMD_P_TF3	Textured flat triangle (light source calculation)
GsTMDfastTF3LB	TMD_P_TF3	Textured flat triangle (light source calculation + 2face)
GsTMDfastTF3LFG	TMD_P_TF3	Textured flat triangle (light source calculation +FOG)
GsTMDfastTF3LFGB	TMD_P_TF3	Textured flat triangle (light source calculation +FOG + 2face)
GsTMDfastTF3NL	TMD_P_TF3	Textured flat triangle
GsTMDfastTF3NLB	TMD_P_TF3	Textured flat triangle (2face)
GsTMDfastTF4L	TMD_P_TF4	Textured flat quadrilateral (light source calculation)
GsTMDfastTF4LB	TMD_P_TF4	Textured flat quadrilateral (light source calculation + 2face)
GsTMDfastTF4LM	TMD_P_TF4	Textured flat quadrilateral (light source calculation +mip-map)

Low-level function name	First arg (op) type	Description
GsTMDfastTF4LFG	TMD_P_TF4	Textured flat quadrilateral (light source calculation +FOG)
GsTMDfastTF4LFGB	TMD_P_TF4	Textured flat quadrilateral (light source calculation +FOG + 2face)
GsTMDfastTF4LFGM	TMD_P_TF4	Textured flat quadrilateral (light source calculation +FOG+mip-map)
GsTMDfastTF4NL	TMD_P_TF4	Textured flat quadrilateral
GsTMDfastTF4NLB	TMD_P_TF4	Textured flat quadrilateral (2face)
GsTMDfastTF4NLM	TMD_P_TF4	Textured flat quadrilateral (mip-map)
GsTMDfastTG3L	TMD_P_TG3	Textured Gouraud triangle (light source calculation)
GsTMDfastTG3L_FLIP	TMD_P_TG3	Textured Gouraud triangle (light source calculation + FLIP)
GsTMDfastTG3LB	TMD_P_TG3	Textured Gouraud triangle (light source calculation + 2face)
GsTMDfastTG3LFG	TMD_P_TG3	Textured Gouraud triangle (light source calculation +FOG)
GsTMDfastTG3LFG_FLIP	TMD_P_TG3	Textured Gouraud triangle (light source calculation +FOG + FLIP)
GsTMDfastTG3LFGB	TMD_P_TG3	Textured Gouraud triangle (light source calculation +FOG + 2face)
GsTMDfastTG3NL	TMD_P_TG3	Textured Gouraud triangle
GsTMDfastTG3NL_FLIP	TMD_P_TG3	Textured Gouraud triangle (FLIP)
GsTMDfastTG3NLB	TMD_P_TG3	Textured Gouraud triangle (2face)
GsTMDfastTG4L	TMD_P_TG4	Textured Gouraud quadrilateral (light source calculation)
GsTMDfastTG4LB	TMD_P_TG4	Textured Gouraud quadrilateral (light source calculation + 2face)
GsTMDfastTG4LM	TMD_P_TG4	Textured Gouraud quadrilateral (light source calculation +mip-map)
GsTMDfastTG4LFG	TMD_P_TG4	Textured Gouraud quadrilateral (light source calculation +FOG)
GsTMDfastTG4LFGB	TMD_P_TG4	Textured Gouraud quadrilateral (light source calculation +FOG + 2face)
GsTMDfastTG4LFGM	TMD_P_TG4	Textured Gouraud quadrilateral (light source calculation +FOG + mip-map)
GsTMDfastTG4NL	TMD_P_TG4	Textured Gouraud quadrilateral
GsTMDfastTG4NLB	TMD_P_TG4	Textured Gouraud quadrilateral (2face)
GsTMDfastTG4NLM	TMD_P_TG4	Textured Gouraud quadrilateral (mip-map)
GsTMDfastF3GL	TMD_P_F3G	Flat gradation triangle (light source calculation)
GsTMDfastF3GLFG	TMD_P_F3G	Flat gradation triangle (light source

Low-level function name	First arg (op) type	Description
GsTMDfastF3GNL	TMD_P_F3G	Flat gradation triangle
GsTMDfastG3GL	TMD_P_G3G	Gouraud gradation triangle (light source calculation)
GsTMDfastG3GLFG	TMD_P_G3G	Gouraud gradation triangle (light source calculation + FOG)
GsTMDfastG3GNL	TMD_P_G3G	Gouraud gradation triangle
GsTMDfastF4GL	TMD_P_F4G	Flat gradation quadrilateral (light source calculation)
GsTMDfastF4GLFG	TMD_P_F4G	Flat gradation quadrilateral (light source calculation + FOG)
GsTMDfastF4GNL	TMD_P_F4G	Flat gradation quadrilateral
GsTMDfastG4GL	TMD_P_G4G	Gouraud gradation quadrilateral (light source calculation)
GsTMDfastG4GLFG	TMD_P_G4G	Gouraud gradation quadrilateral (light source calculation + FOG)
GsTMDfastG4GNL	TMD_P_G4G	Gouraud gradation quadrilateral
GsTMDfastF3M	TMD_P_F3	Flat triangle (light source + material attenuation)
GsTMDfastF3MFG	TMD_P_F3	Flat triangle (light source + FOG + material attenuation)
GsTMDfastF4M	TMD_P_F4	Flat quadrilateral (light source + material attenuation)
GsTMDfastF4MFG	TMD_P_F4	Flat quadrilateral (light source + FOG + material attenuation)
GsTMDfastG3M	TMD_P_G3	Gouraud triangle (light source + material attenuation)
GsTMDfastG3MFG	TMD_P_G3	Gouraud triangle (light source + FOG + material attenuation)
GsTMDfastG4M	TMD_P_G4	Gouraud quadrilateral (light source + material attenuation)
GsTMDfastG4MFG	TMD_P_G4	Gouraud quadrilateral (light source + FOG + material attenuation)
GsTMDfastTF3M	TMD_P_TF3	Textured flat triangle (light source + material attenuation)
GsTMDfastTF3MFG	TMD_P_TF3	Textured flat triangle (light source + FOG + material attenuation)
GsTMDfastTF4M	TMD_P_TF4	Textured flat quadrilateral (light source + material attenuation)
GsTMDfastTF4MFG	TMD_P_TF4	Textured flat quadrilateral (light source + FOG + material attenuation)
GsTMDfastTG3M	TMD_P_TG3	Textured Gouraud triangle (light source + material attenuation)
GsTMDfastTG3MFG	TMD_P_TG3	Textured Gouraud triangle (light source + FOG + material attenuation)
GsTMDfastTG4M	TMD_P_TG4	Textured Gouraud quadrilateral (light source + material attenuation)
GsTMDfastTG4MFG	TMD_P_TG4	Textured Gouraud quadrilateral (light source + FOG + material attenuation)

## Table 9-12: GsTMDfastN...() [no normals]

Low-level function	First arg (op)	Description
name	type	
GsTMDfastNF3	TMD_P_NF3	Flat triangle
GsTMDfastNF3B	TMD_P_NF3	Flat triangle (2face)
GsTMDfastNF4	TMD_P_NF4	Flat quadrilateral
GsTMDfastNF4B	TMD_P_NF4	Flat quadrilateral (2face)
GsTMDfastNG3	TMD_P_NG3	Gouraud triangle
GsTMDfastNG3B	TMD_P_NG3	Gouraud triangle (2face)
GsTMDfastNG4	TMD_P_NG4	Gouraud quadrilateral
GsTMDfastNG4B	TMD_P_NG4	Gouraud quadrilateral (2face)
GsTMDfastTNF3	TMD_P_TNF3	Textured flat triangle
GsTMDfastTNF3B	TMD_P_TNF3	Textured flat triangle (2face)
GsTMDfastTNF4	TMD_P_TNF4	Textured flat quadrilateral
GsTMDfastTNF4B	TMD_P_TNF4	Textured flat quadrilateral (2face)
GsTMDfastTNF4M	TMD_P_TNF4	Textured flat quadrilateral
		(mip-map)
GsTMDfastTNG3	TMD_P_TNG3	Textured Gouraud triangle
GsTMDfastTNG3_FLIP	TMD_P_TNG3	Textured Gouraud triangle (FLIP)
GsTMDfastTNG3B	TMD_P_TNG3	Textured Gouraud triangle (2face)
GsTMDfastTNG4	TMD_P_TNG4	Textured Gouraud quadrilateral
GsTMDfastTNG4B	TMD_P_TNG4	Textured Gouraud quadrilateral (2face)
GsTMDfastTNG4M	TMD_P_TNG4	Textured Gouraud quadrilateral (mip-map)

With gradation, each vertex of the TMD polygon has a different RGB value.

## **Return value**

Starting address of unused packet area.

## See also

GsSortObject4J()

# GsClearDispArea

Clears screen.

Library	Header File	Introduced	Documentation Date
libgs.lib	libgs.h	3.0	12/14/98

### Syntax

GsClearDispArea(

u\_char r, u\_char g, u\_char b) Background color RGB values

### Explanation

The display area is cleared using IO.

Unlike GsSortClear(), a clear command is issued when GsClearDispArea() is called.

#### See also

GsSortClear()

# GsIncFrame

Updates the frame ID.

Library	Header File	Introduced	Documentation Date
libgs.lib	libgs.h	3.2	12/14/98

#### Syntax

GsIncFrame()

### Explanation

GsIncFrame() is a macro called from within GsSwapDispBuff(). It increments the global variable PSDCNT by 1. PSDCNT is 32 bits in length, and restarts at 1 rather than 0 when it overflows.

PSDCNT is used by GsGetLw(),GsGetLs(),GsGetLws() when determining the validity of the matrix cache.

If you are not using GsSwapDispBuff() to swap double buf you must call GsIncFrame to swap the buffers when you use GsGetLw(), GsGetLs(), and GsGetLws().

Use GsDefDispBuff() to establish settings the first time.

### See also

GsGetLw(), GsGetLs(), GsGetLws(), GsSwapDispBuff()

# GsSetAzwh

Sets conditions for active subdivision.

Library	Header File	Introduced	Documentation Date
libgs.lib	libgs.h	3.3	12/14/98

Syntax	
void GsSetAzwh(	
int z,	Critical near z value for activate subdivision
short w, short h)	Size of polygon within subdivision routine at which no more subdivision
	will be done

## Explanation

Sets the conditions for active subdivision.

z is the near z value for the start of the subdivision fragmentation and w, h is the polygon size for halting the subdivision.

### See also

GsA4Div...()

#### Table 9-13: List of External Variables

CLIP2RECTTwo-dimensional Can be set with GPSDBASEX[2]shortDouble buffer orig coordinate) Set with GsDefDiPSDBASEY[2]shortDouble buffer orig coordinate) Set with GsDefDiPSDIDXshortDouble buffer orig Set with GsDefDiPSDIDXshortDouble buffer ind switchPSDCNTu_longIncremented with switchPOSITION_GsPOSITIONTwo-dimensional GsDISPENVGsDISPENVDISPENVGs draw environ Set with GsSetLsGsWSMATRIXMATRIXGs world-to-scree	GsSetClip2D() gin (X gin (Ycoordinate) ispbuff() lex n each frame I offset ment onment
PSDBASEY[2]shortcoordinate) Set with GsDefDi Set with GsDefDi Set with GsDefDiPSDIDXshortDouble buffer orig Set with GsDefDiPSDIDXshortDouble buffer ind Incremented with switchPOSITION_GsPOSITIONIncremented with switchPOSITION_GsPOSITIONTwo-dimensional Gs draw environGsDISPENVDISPENVGs draw environ Set with GsSetLsGsLSMATRIXMATRIXGs local screen m Set with GsSetLs	ispbuff() gin (Ycoordinate) ispbuff() lex n each frame l offset ment onment
PSDIDXshortDouble buffer indPSDCNTu_longIncremented with switchPOSITION_GsPOSITIONTwo-dimensional GsDISPENVGsDISPENVDISPENVGs draw environ Set with GsSetLsGsLSMATRIXMATRIXGs local screen in Set with GsSetLs	ispbuff() lex n each frame l offset ment onment
PSDCNTu_longIncremented with switchPOSITION_GsPOSITIONTwo-dimensional GsDRAWENVGsDRAWENVDRAWENVGs draw environ Gs display enviroGsDISPENVDISPENVGs display enviro Set with GsSetLs	n each frame I offset ment nment
POSITION_GsPOSITIONswitchPOSITION_GsPOSITIONTwo-dimensionalGsDRAWENVDRAWENVGs draw environnGsDISPENVDISPENVGs display environGsLSMATRIXMATRIXGs local screen in Set with GsSetLs	l offset ment nment
GsDRAWENVDRAWENVGs draw environrGsDISPENVDISPENVGs display enviroGsLSMATRIXMATRIXGs local screen n Set with GsSetLs	ment onment
GsDISPENVDISPENVGs display enviroGsLSMATRIXMATRIXGs local screen n Set with GsSetLs	onment
GsLSMATRIX MATRIX Gs local screen n Set with GsSetLs	
Set with GsSetLs	natrix
GsWSMATRIX MATRIX Gs world-to-scre	
Set with GsSetRe	
GsLIGHT_MODE int Default light mod	е
HWD0 long Horizontal resolut	tion
VWD0 long Vertical resolution	ı
GsLIGHTWSMATRIX MATRIX Gs light matrix. Set with GsSetFla	atLight()
GsIDMATRIX MATRIX Unit matrix	
GsIDMATRIX2 MATRIX Unit matrix (includ conversion)	des aspect
GsLIGHT_FUNC Function pointer Pointer to default calculation routin GsDOBJ1, GsDC	es used by
GsOUT_PACKET_P u_long Pointer for saving area. Set with GsSetW	
GsMATE_C u_long Result of decodir (attenuation coeff	
GsLMODE u_long Result of decodir (Light mode)	ng attribute
GsLIGNR u_long Result of decodir (Ignore light)	ng attribute
GsLIOFF u_long Result of decodir (No shading)	ng attribute
GsZOVER u_long Result of decodir (nearZ)	0
GsBACKC u_long Result of decodir (Two-sided polyg	jons)
GsNDIV u_long Result of decodir (Number of division)	ons)
GsTRATE u_long Result of decodir (Semi-transparen	ncy rate)
GsTON u_long Result of decodir (Semi-transparen	

# 9-114 Extended Graphics Library External Variables

Name of external variable	Туре	Description
GsDISPON	u_long	Result of decoding attribute (Display ON/OFF)
GsADIVH	short	Condition for active automatic divisions: Vertical size Set with GsSetAzwh(z,w,h)
GsADIVW	short	Condition for active automatic divisions: Horizontal size Set with GsSetAzwh(z,w,h)
GsADIVZ	long	Condition for active automatic divisions: Z value Set with GsSetAzwh(z,w,h)
GsFCALL5	Structure	Function table for GsSortObject5J()
GsFCALL4	Structure	Function table for GsSortObject4J()

# Chapter 10: CD/Streaming Library Table of Contents

Structures	
CdIATV	10-3
CdIFILE	10-4
CdIFILTER	10-5
CdILOC	10-6
StHEADER	10-7
Functions	
CdComstr	10-8
CdControl	10-9
CdControlB	10-11
CdControlF	10-12
CdDataCallback	10-13
CdDataSync	10-14
CdDiskReady	10-15
CdFlush	10-16
CdGetDiskType	10-17
CdGetSector	10-18
CdGetSector2	10-19
CdGetToc	10-20
CdInit	10-21
CdIntstr	10-22
CdIntToPos	10-23
CdLastCom	10-24
CdLastPos	10-25
CdMix	10-26
CdMode	10-27
CdPlay	10-28
CdPosToInt	10-29
CdRead	10-30
CdRead2	10-31
CdReadBreak	10-32
CdReadCallback	10-33
CdReadExec	10-34
CdReadFile	10-35
CdReadSync	10-36
CdReady	10-37
CdReadyCallback	10-38
CdReset	10-39
CdSearchFile	10-40
CdSetDebug	10-41
CdStatus	10-42
CdSync	10-43
CdSyncCallback	10-44
StCdInterrupt	10-45
StClearRing	10-46
StFreeRing	10-47
StGetBackloc	10-48
StGetNext	10-49
StGetNextS	10-50
StNextStatus	10-51
StRingStatus	10-52
StSetChannel	10-53
StSetEmulate	10-54

StSetMask	10-55
StSetRing	10-56
StSetStream	10-57
StUnSetRing	10-58

# CdIATV

Audio attenuation structure.

Library	Header File	Introduced	Documentation Date
libcd.lib	libcd.h	2.x	12/14/98

## Structure

typedef struct {	
u_char val0;	CD (L)> SPU (L)
u_char val1;	CD (L)> SPU (R) (CD left sound transferred to right)
u_char val2;	CD (R)> SPU (R)
u_char val3;	CD (R)> SPU (L) (CD right sound transferred to left)
} CdIATV;	

### Explanation

Sets CD audio volume (consisting of CD-DA audio and CD-XA audio).

*Val0 - val3* can range from 0 (minimum volume) to 255 (maximum volume).

For adjusting normal stereo volume, set the L channel volume in *val*0 and the R channel volume in *val*2. *Val*1 and *val*3 should be set to 0.

#### See also

CdMix()

# CdIFILE

ISO-9660 file system file descriptor.

Library	Header File	Introduced	Documentation Date
libcd.lib	libcd.h	2.x	12/14/98

# Structure

# typedef struct {

CdILOC pos;	File position
u_long size;	File size
char name[16];	File name
} CdIFILE;	

# Explanation

Position and size of ISO-9660 CD-ROM file.

## See also

CdSearchFile()

# CdIFILTER

ADPCM channel.

Library	Header File	Introduced	Documentation Date
libcd.lib	libcd.h	3.0	12/14/98

# Structure

typedef struct {	
u_char file;	File ID
u_char chan;	Channel ID
u_short pad;	System reserved
} CdIFILTER;	

### Explanation

Defines a multi-channel ADPCM play channel. Use CdlSetfilter command of CdControl() to set.

## See also

CdControl()

# CdILOC

Time-code based CD-ROM disc position.

Library	Header File	Introduced	Documentation Date
libcd.lib	libcd.h	2.x	12/14/98

## Structure

### typedef struct {

<b>u_char</b> <i>minute;</i>	Minute
u_char second;	Second
<b>u_char</b> sector;	Sector
u_char track;	Track number
} CdILOC;	

### Explanation

Defines a time-code position on a CD-ROM, based on the time needed to reach that position when playing the disc from the beginning at normal speed.

The *track* member is not used at present.

Use CdlSetloc command of CdControl() to set.

### See also

CdControl()

# StHEADER

Sector header.

Library	Header File	Introduced	Documentation Date
libcd.lib	libcd.h	2.x	12/14/98

Structure	
typedef struct {	
u_short <i>id;</i>	Reserved by system
u_short type;	Data type (always 0x0160)
<pre>u_short secCount;</pre>	Sector offset within 1 frame
u_short nSectors;	Number of sectors comprising one frame
<pre>u_long frameCount;</pre>	Movie absolute frame number
u_long frameSize;	Movie data size (in long words)
u_short width;	Movie horizontal size
u_short height;	Movie vertical size
u_long dummy1;	Reserved by system
u_long dummy2;	Reserved by system
CdILOC loc;	File location
} StHEADER;	

#### Explanation

Movie sector header. If a header obtained with StGetNext() is written to this structure, the data can be accessed through the structure members.

For details of the structure, refer to "STR: Streaming (Movie) Data" in the File Formats document.

#### See also

# CdComstr

Get character string corresponding to command code (for debugging).

Library	Header File	Introduced	Documentation Date
libcd.lib	libcd.h	2.x	12/14/98

### Syntax

### char \*CdComstr(

u\_char com)

Command completion code

### Explanation

For debugging. Get corresponding character string from processing status code. Example: CdlNop returns "CdlNop", CdlSetloc returns "CdlSetloc", and so on.

### **Return value**

Pointer to start of character string.

#### See also

CdIntstr(), CdSetDebug()

# **CdControl**

Issue primitive command to CD-ROM system.

Library	Header File	Introduced	Documentation Date
libcd.lib	libcd.h	2.x	12/14/98

### Syntax

int CdControl(	
u_char com,	Command code
u_char *param,	Pointer to command arguments
u_char *result)	Pointer to return value storage buffer (requires 8 bytes)

### Explanation

Issues the primitive command *com* to the CD-ROM system. *param* points to the arguments of the command, if any; set *param* to 0 for commands that do not require arguments. *result* points to a buffer used to hold the return value; if *result* is 0, the return value is not stored.

The values of command (*com*), arguments (*param*), and return value (*result*) are listed below. For the functions that are non-blocking, the actual transmission completion must be detected by CdSync()

#### Table 10–1: Primitive commands

Symbol	Code	Type of Operation	Contents
CdlNop	0x01	Blocking	NOP (No Operation)
CdlSetloc	0x02	Blocking	Set the seek target position
CdlPlay	0x03	Blocking	Commence CD-DA play
CdlForward	0x04	Blocking	Forward
CdlBackward	0x05	Blocking	Rewind
CdlReadN	0x06	Blocking	Start data read (with retry)
CdlStandby	0x07	Nonblocking	Stand by with disk rotating
CdlStop	0x08	Nonblocking	Disk stopped
CdlPause	0x09	Nonblocking	Pause at current position
CdlMute	0x0b	Blocking	CD-DA mute
CdlDemute	0x0c	Blocking	Cancel mute
CdlSetfilter	OxOd	Blocking	Choose ADPCM play sector
CdlSetmode	0x0e	Blocking	Set basic mode (see Table 10-4)
CdlGetparam	OxOf	Blocking	Gets current CD subsystem mode
CdlGetlocL	0x10	Blocking	Get logical location (data sector)

#### 10-10 CD/Streaming Library Functions

Symbol	Code	Type of Operation	Contents
CdlGetlocP	0x11	Blocking	Get physical location (audio sector)
CdlSeekL	0x15	Nonblocking	Logical seek (data sector seek)
CdlSeekP	0x16	Nonblocking	Physical seek (audio sector seek)
CdlReadS	0x1b	Blocking	Commence data read (no retry)

#### Table 10-2: Primitive commands that take arguments and their arguments

Symbol	Argument Type	Contents
CdlSetloc	CdILOC	Start sector location
CdlReadN	CdILOC	Start sector location
CdlReadS	CdILOC	Start sector location
CdlPlay	CdILOC	Start sector location
CdlSetfilter	CdIFILTER	Set ADPCM sector play
CdlSetmode	u_char	Set basic mode

#### Table 10-3: Return values of primitive commands

	Return Value and Stored Byte Position							
Symbol	0	1	2	3	4	5	6	7
CdlGetparam	Status	Mode						
CdlGetlocL	Min	Sec	Sector	Mode	File	Chan		
CdlGetlocP	Track	Index	Min	Sec	Frame	Amin	Asec	Aframe
CdlSeekL	Status	Btrack	Etrack					
CdlSeekP	Status	Min	Sec					

Note: all other commands return Status in the first byte.

#### **Return value**

1 if the command is issued successfully; 0 if failed.

#### See also

CdControlB(), CdControlF()

# **CdControlB**

Issue primitive command to CD-ROM system (Blocking-type function).

Library	Header File	Introduced	Documentation Date
libcd.lib	libcd.h	2.x	12/14/98

#### Syntax

int CdControlB(	
-----------------	--

u_char com,	Command code
u_char *param,	Pointer to command arguments
u_char *result)	Pointer to return value storage buffer (requires 8 bytes)

### Explanation

Issues the primitive command *com* to the CD-ROM system. *param* points to the arguments of the command, if any; set *param* to 0 for commands that do not require arguments. *result* points to a buffer used to hold the return value; if *result* is 0, the return value is not stored.

CdControlB() is identical to CdControl() except that it is blocking; that is, it waits for all commands to terminate before returning. For details, see CdControl().

#### **Return value**

1 if issued successfully; 0 if failed.

#### See also

CdControl(), CdControlF()

# **CdControlF**

Issue primitive command to CD-ROM system (high speed).

Library	Header File	Introduced	Documentation Date
libcd.lib	libcd.h	2.x	12/14/98

#### Syntax

int CdControll	F(
----------------	----

u_char com,	Command code (see separate item)
u_char *param)	Pointer to an argument for command

#### Explanation

Issues the primitive command *com* to the CD-ROM system. *param* points to the arguments of the command, if any; set *param* to 0 for commands that do not require arguments. *result* points to a buffer used to hold the return value; if *result* is 0, the return value is not stored.

CdControlF() is fast because it does no handshaking with the subsystem (it does not even wait for command acknowledgement (ACK)). For details, see the commands and arguments of CdControl(), and the Run-time Library Overview.

#### **Return value**

Always returns 1.

#### See also

CdControl(), CdControlB()

# CdDataCallback

Define a routine to be executed when data transfer is completed.

Library	Header File	Introduced	Documentation Date
libcd.lib	libcd.h	3.0	12/14/98

### Syntax

#### void \*CdDataCallback (

Pointer to address of callback function

# void (\*func) ()) Explanation

Defines a routine *func* to be executed when the data transfer initiated by CdGetSector() or CdGetSector2() has been completed. If *func* is 0, then any previous callback routine is disabled.

While *func* is executing, subsequent data transfer complete interrupts are masked. Therefore, *func* should return as soon as the necessary processing is completed.

#### **Return Value**

Address of previously set callback

#### See also

CdGetSector(), CdGetSector2(), CdDataSync()

# CdDataSync

Wait for or check a data transfer initiated by CdGetSector2().

Library	Header File	Introduced	Documentation Date
libcd.lib	libcd.h	3.2	12/14/98

#### Syntax

int CdDataSync(	
int mode)	Polling mode

## Explanation

If *mode* is 0, the function waits for a data transfer initiated by CdGetSector2() to be completed. If *mode* is 1, the function polls the current status and returns.

#### **Return Value**

0 if transfer is completed; 1 if transfer is still being performed; -1 if an error occurred.

#### See also

CdGetSector2(), CdDataCallback()

# CdDiskReady

Determine CD-ROM status after disc change.

Library	Header File	Introduced	Documentation Date
libcd.lib	libcd.h	3.5	12/14/98

#### Syntax

int CdDiskReady(
int mode)

0: Blocking type, 1: Non-blocking type

#### Explanation

Checks the CD-ROM status after a disc change to determine whether a command can be issued safely. (Immediately after a disc is changed, there is a delay of a few seconds during which commands may not be issued.)

When *mode* is 0, this function waits until the CD-ROM status has stabilized and commands may be issued before returning. When the *mode* parameter is 1, this function simply returns the current status.

It is recommended that your program use this function immediately after initiating a disc change to wait for the disc cover to be closed and the CD-ROM status to stabilize. After this is done, check the disc format using the CDGetDiskType() and proceed accordingly.

The maximum wait time required for returning from a blocking type function call is:

DebuggingStation:

CD-R	Maximum of 12 seconds
CD-DA	Maximum of 12 seconds
No disc	Approximately 5 seconds

PlayStation:

Black CD	Maximum of 3 seconds
CD-DA	Maximum of 5 seconds
No disc	Approximately 5 seconds

Although non-blocking type function returns immediately after checking the disc status, it cannot differentiate two error cases, the non-stable status and no disc case. Thus it is recommended to manage the time out according to the wait time shown above.

Note: This function does not operate correctly on the DTL-H2000 development system.

Return value	
CdlComplete	The state where a command can be issued
CdlDiskError	Blocking type: No discs or defected disc Non-blocking type: Not stable, no discs, or defected disc
CdlStatShellOpen	Disc cover is open
See also	

# CdFlush

CD-ROM command flush.

Library	Header File	Introduced	Documentation Date
libcd.lib	libcd.h	3.2	12/14/98

### **Syntax**

void CdFlush(void)

#### Explanation

Cancels the CD-ROM subsystem command being issued. The command being issued is invalidated and the subsystem can immediately accept commands.

Since the data receipt mode is reset to CdlDataReady, be careful not to use this function when reading from the CD-ROM.

#### See also

# CdGetDiskType

Get disc format.

Library	Header File	Introduced	Documentation Date
libcd.lib	libcd.h	3.5	12/14/98

#### Syntax

int CdGetDiskType(void)

#### Explanation

Obtains the disc format. Currently only CD-ROM format can be recognized.

On DebuggingStation, although PlayStation disc (black disc), CD-R, and other CD-ROM (ISO9600 format) can be recognized as a CD-ROM, on PlayStation (consumer model), only the PlayStation disc can be recognized as CD-ROM. CD-DA is always recognized as "Other Format".

**Note:** Immediately after changing discs, it is recommended that your program call CdDiskReady(), followed by CdDiskType().

**Note:** This function does not operate correctly on the DTL-H2000 development system.

#### **Return value**

CdlCdromFormat CdlOtherFormat CdlStatShellOpen CdlStatNoDisk CD-ROM format Other format Disc cover is open No discs

#### See also

# CdGetSector

Transfer sector buffer data to main memory.

Library	Header File	Introduced	Documentation Date
libcd.lib	libcd.h	2.x	12/14/98

Syntax	
<pre>int CdGetSector( void *madr, int size)</pre>	Main memory address to which the data is transferred Size of data to be transferred (long words)

#### Explanation

Transfers data in the sector buffer to main memory. Transferring is processed in background.

Sector size differs from mode to mode. See Table 10-4 for a list of modes.

Although the data transfer can be divided several times to different memory addresses, the sector data must be read after the buffer becomes ready and before the buffer is overwritten by the next sector data. This function blocks until data transfer is complete.

If less than a full sector is transferred during the callback, it is no longer necessary to issue dummy reads to update the pointer to the next sector. (In previous versions of CdGetSector() it was necessary to read excess data into a dummy area of RAM.)

### **Return Value**

Always returns 1.

#### See also

CdDataSync(), CdDataCallback(), CdGetSector2()

# CdGetSector2

Transfer sector buffer data to main memory (Non-blocking type).

Library	Header File	Introduced	Documentation Date
libcd.lib	libcd.h	4.0	12/14/98

#### Syntax

int CdGetSector2(	
void *madr,	Main memory address to which data is transferred
int size)	Size of data to be transferred (long words)

#### Explanation

Transfers sector buffer data to main memory. Since the transfer is carried out in cycle steal mode (a DMA mode that allows more sharing of the bus with other devices), an interrupt can be inserted within the transfer. Because this function is non-blocking, transfer completion must be monitored by CdDataSync() or CdDataCallback().

Furthermore, although an interrupt can be inserted during transfer in cycle steal mode, since a normal program cannot use a data bus, if there is a command to access the memory through a bus, processing is blocked at that point.

Data transfer in cycle steal mode takes longer than in block mode (the mode used by CdGetSector().

If less than a full sector is transferred during the callback, it is no longer necessary to issue dummy reads to update the pointer to the next sector. (In previous versions of CdGetSector2() it was necessary to read excess data into a dummy area of RAM.)

#### **Return value**

Always returns 1.

#### See also

CdDataCallback(), CdDataSync(), CdGetSector().

# CdGetToc

Read CD-ROM table of contents information.

Library	Header File	Introduced	Documentation Date
libcd.lib	libcd.h	2.x	12/14/98

### Syntax

int CdGetToc( CdILOC \*/oc)

Pointer to location table

## Explanation

Get starting position of each track on the CD-ROM disc.

The maximum number of tracks is 100.

### **Return value**

Positive integer is a track number; anything else is an error.

#### See also

CdSearchFile()

# CdInit

Initialize CD-ROM system.

Library	Header File	Introduced	Documentation Date
libcd.lib	libcd.h	2.x	12/14/98

#### **Syntax**

void CdInit( CdInit mode) Reset mode (use 0)

### Explanation

Resets the CD-ROM subsystem. The *mode* parameter is not used by current versions of the library and should be set to 0.

When initialization fails, up to four retries are performed. Since CdInit() and CdReset() reset the SPU sound volume and CD input volume to the SPU, etc., they must be called before libspu/libsnd initialization and setting functions.

### **Return value**

1 if initialization is successful; 0 on failure.

#### See also

CdReset()

# CdIntstr

Get character string corresponding to command status code (for debugging).

Library	Header File	Introduced	Documentation Date
libcd.lib	libcd.h	2.x	12/14/98

### Syntax

#### char \*CdIntstr( u\_char intr)

Processing status code

# Explanation

For debugging. Get character string corresponding to processing status code intr. For debugging.

For example, CdlNoIntr returns "CdlNoIntr", and so on.

### **Return value**

Pointer to start of character string

#### See also

CdComstr(), CdSetDebug()

# CdIntToPos

Translate an absolute sector number to a minute/seconds/sector time code.

Library	Header File	Introduced	Documentation Date
libcd.lib	libcd.h	2.x	12/14/98

# Syntax

CdILOC *CdIntToPos( int <i>i</i> ,	Absolute sector number
CdILOC *p)	Pointer to a CdILOC structure that will be set to the position time code
Explanation	

Calculate value for minute/second/sector from absolute sector number.

# **Return value**

р

# See also

CdPosToInt()

# CdLastCom

Get last command issued by CDControl()/CDControlB()

Library	Header File	Introduced	Documentation Date
libcd.lib	libcd.h	3.2	12/14/98

# Syntax

int CdLastCom(void)

#### Explanation

Returns the last command issued by CDControl()/CDControlB().

See Table 10–1 under CDControl() for a list of the commands.

### **Return Value**

Last command.

### See also

CdControl(), CdControlB()

# **CdLastPos**

Get CD-ROM location most recently specified.

Library	Header File	Introduced	Documentation Date
libcd.lib	libcd.h	3.5	12/14/98

# Syntax

CdlLOC \*CdLastPos(void)

### Explanation

Returns the latest location specified by one of the sub commands CdlSetloc/CdlPlay/CdlSeekL/CdlSeekP/CdlRead/CdlReadS.

# **Return value**

Pointer to the CdILOC structure containing the CD-ROM location.

# CdMix

Set attenuation for CD audio.

Library	Header File	Introduced	Documentation Date
libcd.lib	libcd.h	2.x	12/14/98

### Syntax

int CdMix(

CdIATV \*vol)

Pointer to attenuator volume

# Explanation

Set audio volume value for CD audio (CD-DA, ADPCM).

#### **Return value**

1.

# CdMode

Get latest CD-ROM mode.

Library	Header File	Introduced	Documentation Date
libcd.lib	libcd.h	3.5	12/14/98

# Syntax

int CdMode(void)

### Explanation

Returns the latest CD-ROM mode set.

High speed since this function only refers to the status in the main memory. The mode buffer is updated when a CdlSetMode command is issued and also when the mode is specified in the arguments as in CdRead(), etc.

### Table 10-4: CD Mode Settings

	<u> </u>			
Symbol	Code		Details	
CdlModeStream	0x100	Normal streaming		
CdlModeStream2	0x120	SUB HEADER information includes		
CdlModeSpeed	0x80	Transfer speed	0: Normal speed	1: Double speed
CdlModeRT	0x40	ADPCM play	0: ADPCM OFF	1: ADPCM ON
CdlModeSize1	0x20	Sector size	0: 2048 byte	1: 2340byte
CdlModeSize0	0x10	Sector size	0: —	1: 2328byte
CdlModeSF	0x08	Subheader filter	0: Off	1: On
CdlModeRept	0x04	Report mode	0: Off	1: On
CdlModeAP	0x02	Autopause	0: Off	1: On
CdlModeDA	0x01	CD-DA play	0: CD-DA off	1: CD-DA on

# **Return value**

CD-ROM mode.

#### See also

CdRead()

# CdPlay

Play CD-DA tracks.

	ibrary	Header File	Introduced	Documentation Date
lik	bcd.lib	libcd.h	3.5	12/14/98

Syntax	
int CdPlay(	
int mode,	0: Stops playing
	1: Plays tracks in <i>tracks</i> array in the specified order. Stop at end.
	2: Plays tracks in <i>tracks</i> array in the specified order. Repeat at end.
	3: Returns an index of the array corresponding to the track currently
	being played.
int *tracks,	Pointer to array specifying the tracks to be played. Must end with 0.
int offset)	Index of the tracks to be played.

### Explanation

Plays multiple tracks specified by the array *tracks* in order. After playing the last track of the array, it repeats or stops playing according to the mode specified.

All playing is done in units of tracks. Playing or stopping in the middle of a track is not allowed.

#### **Return value**

Index of the track currently being played (not the track number). -1 when it has already stopped playing.

# CdPosToInt

Translate time code to an absolute sector number.

Library	Header File	Introduced	Documentation Date
libcd.lib	libcd.h	2.x	12/14/98

### Syntax

#### int CdPosToInt( CdILOC \*p)

Pointer to a CdILOC structure containing the position time code

# Explanation

Translates a minutes/seconds/sectors time code contained in a cdlLOC structure pointed to by the *p* parameter into an absolute sector value.

### **Return value**

Absolute sector number

### See also

CdIntToPos()

# CdRead

Read multiple sectors from the CD-ROM.

Library	Header File	Introduced	Documentation Date
libcd.lib	libcd.h	2.x	12/14/98

### Syntax

int CdRead(	
int sectors,	Read sector count
u_long *buf,	Pointer to read buffer
int mode)	CD-ROM subsystem mode, as defined for CdlSetMode command of
-	CdControl()

# Explanation

Reads one or more sectors of data from the CD-ROM to the specified buffer in memory. The starting position for the read is the position last specified for CdlSetloc. Each CdRead() requires a separate CdlSetloc command.

CdRead() is non-blocking. Check for completion using CdReadSync() or CdReadCallback(). CdRead() uses CdReadyCallback() internally, so that function cannot be used with CdRead().

The return code from CdRead() only indicates if the command was issued successfully or not. For information about CD-ROM errors which occur during reading, check the result array of CdReadSync().

### **Return value**

1 if command issued successfully, otherwise 0.

### See also

CdControl(), CdRead2(), CdReadSync(), CdReadCallback()

# CdRead2

Start reading data from the CD-ROM.

Library	Header File	Introduced	Documentation Date
libcd.lib	libcd.h	2.x	12/14/98

#### Syntax

int CdRead2( int mode)

CD-ROM subsystem mode, as defined for CdlSetMode command of CdControl()

#### Explanation

Seeks to the position specified by CdlSetloc and starts reading data into the internal sector buffer. Starts streaming when the CdlModeStream flag is set in *mode* (see Table 10-4 for a list of modes). Starts ADPCM audio play when the CdlModeRT flag is set in the *mode* parameter. CdlModeSpeed can be used for multi-speed play.

This function must be used in conjunction with CdGetSector() to transfer data from the internal sector buffer to the program's desired destination buffer. CdGetSector() should be called to transfer data as soon as either CdReady() or CdReadyCallback() return the CdIDataReady flag.

# **Return value**

1 if command issued successfully, otherwise 0.

#### See also

CdControl(), CdRead(), CdGetSector(), CdReady(), CdReadyCallback()

# CdReadBreak

Interrupt CdRead().

Library	Header File	Introduced	Documentation Date
libcd.lib	libcd.h	4.0	12/14/98

### Syntax

void CdReadBreak(void)

#### Explanation

Used to interrupt CdRead(). Data which was read up until the interrupt is not secured.

Executing CdReadBreak() immediately after executing CdRead() (when 1 sector has not been read), can cause an error.

#### See also

CdRead()

# CdReadCallback

Define a callback function to be executed on completion of CdRead().

Library	Header File	Introduced	Documentation Date
libcd.lib	libcd.h	2.x	12/14/98

#### Syntax

u_long CdReadCallback(	
<pre>void(*func)</pre>	Pointer to callback function address
( <b>int</b> status,	Return code of the CdReadSync()
u_char *result))	Pointer to an 8-byte array containing status and result information

#### Explanation

*func* defines the function to be called when CdRead() completes. If *func* is 0, callback does not occur. *func* is passed two arguments:

- status is either CdlComplete or CdlDiskError, corresponding to the return code of CdReadSync().
- *result* is a pointer to an 8-byte array containing status and result information, corresponding to the *result* argument of CdReadSync().

While *func* is executing, subsequent data transfer complete interrupts are masked. Therefore, *func* should return as soon as the necessary processing is completed.

#### **Return value**

Address of previously set callback. Can be used to restore the previous callback when processing ends.

#### See also

CdRead(), CdReadSync()

# CdReadExec

Load PlayStation-format executable program file from CD-ROM.

Library	Header File	Introduced	Documentation Date
libcd.lib	libcd.h	3.5	12/14/98

#### Syntax

# struct EXEC \*CdReadExec( char \*file) Pointer to executable file name

#### Explanation

Loads the executable program specified by *file* into main memory at the address specified by the program file header. It is a blocking function.

After loading, the program can be executed as a child process using Exec(). The load address of the executable file should not overlap with the region of its parent process.

#### **Return value**

Pointer to an EXEC structure that describes the loaded program.

# **CdReadFile**

Read a CD-ROM file.

Library	Header File	Introduced	Documentation Date
libcd.lib	libcd.h	3.5	12/14/98

### Syntax

int CdReadFile(	
char *file,	Pointer to file name
u_long *addr,	Pointer to main memory address to be read-in
int nbyte)	Data size to be read-in

### Explanation

Reads *nbyte* of the file on CD-ROM. *nbyte* must be a multiple of 2048; reads the entire file if *nbyte* is 0. *file* must contain a full path specification. All lowercase letters are converted to uppercase. When *file* is NULL, it starts reading from the next byte after the byte read by the last CdReadFile().

Although reading is performed in the background, because CdSearchFile() is called internally before reading begins, it is blocked for that period. Use CdReadSync() to determine when reading is completed.

### **Return value**

Number of bytes read, if successful. On error, returns 0.

#### See also

CdSearchFile(), CdReadSync()

# CdReadSync

Check completion of CdRead() and related functions.

Library	Header File	Introduced	Documentation Date
libcd.lib	libcd.h	2.x	12/14/98

Syntax	
int CdReadSync(	
int mode,	Await read completion
u_char *result)	Pointer to status storage buffer of command most recently completed

### Explanation

Checks the current status of a data read operation initiated by CdRead(), CdReadFile(), and related functions. If *mode* is 0, the function waits for the operation to complete. If *mode* is 1, it returns the current status immediately.

#### **Return value**

Number of sectors remaining. If operation completed, 0 is returned. On error, -1 is returned.

#### See also

CdRead(), CdReadSync()

# CdReady

Wait for CD-ROM data to be ready.

Library	Header File	Introduced	Documentation Date
libcd.lib	libcd.h	2.x	12/14/98

Syntax	
int CdReady(	
int mode,	Wait until data is prepared
u_char *result)	Pointer to status storage buffer of command most recently completed.

#### Explanation

Used after a CD-ROM read is initiated using CdRead2(), CdControl (CdlReadS), or CdControl (CdlReadN) to determine if there is data available in the sector buffer which is ready to be transferred using CdGetSector().

If *mode* is 0, the function waits for the operation to complete. If *mode* is 1, it returns the current status immediately.

### **Return value**

Status can be one of the following:

CdlDataReady	There is data available for transfer
CdlDiskError	Error detected
CdlNoIntr	No preparation-completed data

### See also

CdReadyCallback(), CdRead2(), CdControl(), CdGetSector()

# CdReadyCallback

Define CdReady callback function.

Library	Header File	Introduced	Documentation Date
libcd.lib	libcd.h	2.x	12/14/98

#### **Syntax**

u_long CdReadyCallback(	
<pre>void(*func)</pre>	Pointer to callback function address
(int status,	Processing status of read command
u_char *result))	Pointer to an 8-byte array containing status and result information

#### Explanation

Defines a callback routine *func* to be executed when data is available in the sector buffer following a CD-ROM read initiated using CdRead2(), CdControl (CdlReadS) or CdControl (CdlReadN). If *func* is NULL, any previous callback routine is disabled.

func is passed two arguments:

- *status* is either CdlComplete or CdlDiskError, corresponding to the return code of CdSync() (although CdSync() is not called).
- *result* is a pointer to an 8-byte array containing status and result information, corresponding to the *result* argument of CdSync().

While *func* is executing, subsequent data available interrupts are masked. Therefore *func* should return as soon as the necessary processing is completed.

#### **Return value**

Address of previously set callback. Can be used to restored the previous callback.

#### See also

CdReady(), CdRead2(), CdControl(), CdSync()

# CdReset

Initialize CD-ROM subsystem.

Library	Header File	Introduced	Documentation Date
libcd.lib	libcd.h	2.x	12/14/98

Syntax	
int CdReset(	
int mode)	

Reset mode

#### Explanation

Initializes the CD-ROM subsystem. Lower-level alternative to CdInit().

Unlike CdInit(), this function does not initialize the event environment related to CD-ROM.

mode can be:

- 0: Initialization of CD subsystem only (volume settings specified in previous sound libraries are saved)
- 1: Initialization of CD subsystem and CD audio volume (CD-DA, ADPCM)

No retry is carried out. Since CdInit() and CdReset() reset the SPU sound volume and CD input volume to the SPU, etc., they must be called before libspu/libsnd initialization and setting functions.

#### **Return value**

1 if initialization successful; 0 if unsuccessful.

# See also

CdInit()

# CdSearchFile

Get location and size from CD-ROM file name.

Library	Header File	Introduced	Documentation Date
libcd.lib	libcd.h	2.x	12/14/98

#### Syntax

CdIFILE *CdSearchFile(	
CdIFILE *fp,	Pointer to CD-ROM file structure pointer
char *name)	Pointer to a file name

#### Explanation

Determines the position time code (minutes, seconds, sectors) and total length of the specified file on the CD-ROM. The result is stored in the CdIFILE structure pointed to by *fp*.

name must be a complete path to the file.

CdSearchFile() caches directory information, so subsequent consecutive calls for files in the same directory do not require additional CD-ROM reads. Only one directory is cached at a time, and reading information for a file in another directory invalidates the entire cache.

For the best possible performance, include file location and size information in your program at compile time instead of using CdSearchFile().

#### **Return value**

Pointer to the CD-ROM file structure obtained; 0 if file not found.

# CdSetDebug

Set debug level.

Library	Header File	Introduced	Documentation Date
libcd.lib	libcd.h	2.x	12/14/98

### **Syntax**

int CdSetDebug(
int level)

Debug level

# Explanation

Set debug level for CD-ROM subsystem. The possible values of *level* are:

0:	No checks performed
1:	Check primitive commands
2:	Print execution status of primitive commands

# **Return value**

Previously set debug mode

# **CdStatus**

Get latest CD-ROM status.

Library	Header File	Introduced	Documentation Date
libcd.lib	libcd.h	3.0	12/14/98

#### Syntax

int CdStatus(void)

#### Explanation

Obtains the latest reported CD-ROM status.

This function operates at high speed because it simply returns the status code maintained by the CD-ROM system. The status buffer is updated whenever a CD-ROM command is issued. To explicitly obtain the absolute most current status, issue a CdControl(CdlNop) command immediately before your CdStatus() call.

#### **Return value**

CD-ROM Status.

# CdSync

Wait for or check completion of CD-ROM command.

Library	Header File	Introduced	Documentation Date
libcd.lib	libcd.h	2.x	12/14/98

Syntax	
int CdSync(	
int mode,	Waits for command termination
u_char *result)	Pointer to status storage buffer of command most recently completed.

#### Explanation

If *mode* is 0, waits for command termination and returns. If *mode* is 1, determines current status and promptly returns.

#### **Return value**

Command execution status is indicated by the following values:

CdlComplete:	Command complete
CdlDiskError:	Error detected
CdlNoIntr:	Command is being executed

# See also

CdSyncCallback()

# CdSyncCallback

Define CdSync callback function.

Library	Header File	Introduced	Documentation Date
libcd.lib	libcd.h	2.x	12/14/98

#### Syntax

u_long CdSyncCallback(	
<pre>void(*func)</pre>	Callback function address
( <b>int</b> status,	Return code of CdSync()
u_char *result))	Pointer to an 8-byte array containing status and result information

#### Explanation

Defines a callback routine *func* to be executed when a CdControl() command is completed. If *func* is NULL, any previous callback routine is disabled.

*func* is passed two arguments:

- *status* is either CdlComplete or CdlDiskError, corresponding to the return code of CdSync().
- *result* is a pointer to an 8-byte array containing status and result information, corresponding to the *result* argument of CdSync().

While *func* is executing, subsequent CD-ROM command complete interrupts are masked. Therefore, *func* should return as soon as the necessary processing is completed.

### **Return value**

Address of previously set callback. Can be used to restore previous callback.

See also

CdSync()

# StCdInterrupt

Handler for interrupts from CD-ROM (internal function).

Library	Header File	Introduced	Documentation Date
libcd.lib	libcd.h	2.x	12/14/98

#### Syntax

void StCdInterrupt(void)

#### Explanation

Used as the CdReadyCallback routine by StSetStream() and StSetEmulate(). It transfers sectors from the CD controller to the streaming ring buffer as they become available. This function does not need to be called directly by the user when playing movies in 16-bit mode.

When playing a movie in 24-bit mode, there is a potential hardware conflict between the CD subsystem and the MDEC image decompression system which can result in corrupted data. To avoid this, StCdInterrupt() may defer transferring a sector and instead set a flag variable called StCdInterFlag to indicate that a CD sector is ready to be transferred. Once the MDEC is finished transferring data, your application should check StCdIntrFlag and call StCdInterrupt() directly if it is set. Please see the Sony sample code for movie playback for examples of the proper workaround.

#### See also

CdGetSector(), DsGetSector()

# **StClearRing**

Flush ring buffer.

Library	Header File	Introduced	Documentation Date
libcd.lib	libcd.h	2.x	12/14/98

### **Syntax**

void StClearRing(void)

#### Explanation

Flush ring buffer. Flushing the ring buffer when jumping tracks is effective in preventing excess frames from showing up.

# **StFreeRing**

Release ring buffer.

Library	Header File	Introduced	Documentation Date
libcd.lib	libcd.h	2.x	12/14/98

#### Syntax

u\_long StFreeRing( u\_long \*base)

Pointer to starting address of user data area of released 1 frame

#### Explanation

The area obtained by StGetNext() is locked. StFreeRing() releases this locked region. The released region is the region for one frame's worth of data which is used as the base for the starting address of the user region. Linked sector header regions are also released.

If a region locked by StGetNext() is not released when its use ends, the ring buffer will overflow and streaming will come to a halt.

#### **Return value**

0 if release succeeded; 1 if release failed (for example, trying to release something that wasn't locked).

# **StGetBackloc**

Return location and ID of first frame in the ring buffer in order to avoid any frame skip.

Library	Header File	Introduced	Documentation Date
libcd.lib	libcd.h	3.5	12/14/98

#### Syntax

#### int StGetBackloc(

CdILOC \*loc)

Pointer to latest location of the first frame. (use **DsILOC** \**loc* when using libds)

### Explanation

Returns the latest location information and ID of the first frame in the current ring buffer.

The location information is used as the access target value in order to avoid frame skip due to ring buffer overflow. The frame skip due to ring buffer overflow can be avoided by re-accessing the frame location obtained by this function. This function is not appropriate for data with XA audio since it requires data access.

Please refer to \psx\sample\cd\movie\tuto3.c for usage example.

This function is valid only for CdlModeStream2 mode.

#### **Return value**

Frame ID that should be used on restart of streaming. -1 for error indicating non-StModeStream2 mode.

# **StGetNext**

Get one frame of ring buffer data.

Library	Header File	Introduced	Documentation Date
libcd.lib	libcd.h	2.x	12/14/98

#### Syntax

u_long StGetNext(	
u_long *addr,	Pointer to starting address of user data region for 1 frame of retrieved data
u long *header)	Pointer to starting address of sector header region for 1 frame of
	retrieved data

#### Explanation

Gets one frame of ring buffer data. If the next frame of data is ready in the ring buffer, the starting address of the user data and the sector header are stored in *addr* and *header* respectively.

The region the data is taken from is locked until StFreeRing() is called, so it cannot be destroyed by new data.

The data region has a contiguous address and the ring buffer does not loop in mid-frame.

#### **Return value**

0, if a frame of data is taken from the ring buffer. If it is not ready, 1 is returned.

#### See also

StGetNextS(), StFreeRing()

# **StGetNextS**

Get one frame of ring buffer data from memory.

Library	Header File	Introduced	Documentation Date
libcd.lib	libcd.h	3.5	12/14/98

### Syntax

u_long StGetNext(	
u_long *addr,	Pointer to user data region starting address for 1 frame of retrieved data
u_long *header)	Pointer to sector header region starting address for 1 frame of retrieved data

# Explanation

Gets one frame of ring buffer data. The starting addresses and the sector header are stored in *addr* and *header* respectively.

#### **Return value**

0, when one frame of data is taken from the ring buffer.

### See also

StGetNext()

# **StNextStatus**

Return status of the next frame.

Library	Header File	Introduced	Documentation Date
libcd.lib	libcd.h	3.5	12/14/98

# Syntax

u_long StNextStatus(	
u_long *addr,	Pointer to starting address of the user data region for 1 frame of retrieved
	data
u_long *header)	Pointer to starting address of sector header region for 1 frame of retrieved data

### Explanation

Obtains the status of the next frame of ring buffer data. The internal state is not affected by calling this function.

Return value	
Status can be:	
StFREE StCOMPLETE	Next frame is not in the ring buffer. Next frame is completely read into the ring buffer.
StBUSY	Next frame is being read into the ring buffer.
StLOCK	Next frame is being processed; i.e. one frame is obtained by calling StGetNext() but StFreeRing() has not been called.
See also	

# **StRingStatus**

Return status of ring buffer.

Library	Header File	Introduced	Documentation Date
libcd.lib	libcd.h	3.5	12/14/98

#### Syntax

void StRingStatus(	
short *free_sectors,	Pointer to the number of free sectors on the ring buffer.
short *over_sectors)	Pointer to the difference between the sector positions of CD-ROM data
	read in and the sector positions currently being processed.

### Explanation

Reports the ring buffer status with two variables specified as arguments:

- *free\_sectors* is the number of sectors with no data in the unused area of the ring buffer. The larger *free\_sectors* is, the more free space in the ring buffer.
- *over\_sectors* is the difference between the sector positions for CD-ROM data read in and the sector positions currently being processed. The larger *over\_sectors* is, the more unprocessed data in the ring buffer.

The sum of *free\_sectors* and *over\_sectors* and the total ring buffer size is nearly equal. The reason for not having an exact match in size is that when one frame cannot fit in completely close to the end, rewind occurs.

Frame skip caused by insufficient free space in the ring buffer can be detected by calling this function.

# **StSetChannel**

Set streaming channel.

Library	Header File	Introduced	Documentation Date
libcd.lib	libcd.h	2.x	12/14/98

### Syntax

int StSetChannel(
u\_long ch)

Playback channel

# Explanation

Sets streaming playback channel to ch (0-31). The channel stores the STR data at the authoring level.

# **Return value**

0 if the channel is set; 1 otherwise.

# **StSetEmulate**

Set parameters for streaming emulation.

Library	Header File	Introduced	Documentation Date
libcd.lib	libcd.h	2.x	12/14/98

Syntax	
void StStartEmulate(	
u_long *addr,	Pointer to emulation data starting address
u_long /oc,	Set color mode
u_long start_frame,	Streaming start frame
u_long end_frame;	Streaming end frame
<b>void</b> (*func1)(),	Address of function called back for each frame of data. If 0, no callback
	OCCUIS.
void <i>(*func2)()<b>)</b></i>	Address of function called back when streaming ends. If 0, no callback
	OCCUIS.

# Explanation

Sets parameters for streaming emulation. Emulation means that CD-ROM data is put into memory in advance and data streaming is performed from memory, not from the CD-ROM, which provides only data-ready timing. In streaming emulation, play time is limited to a few seconds because of limits in memory capacity. Still, emulation is easier than using a CD-ROM emulator.

STR-format data needs to be loaded to *addr* in advance. See StSetStream() for details on other arguments. *(loc* is the same as *mode.*)

#### See also

StSetStream()

# **StSetMask**

Control the playing of streaming.

Library	Header File	Introduced	Documentation Date
libcd.lib	libcd.h	2.x	12/14/98

### Syntax

void StSetMask(	
u_long mask,	Streaming play on/off
u_long start,	StSetStream() start_frame
u_long end)	StSetStream() end_frame

### Explanation

Turns streaming play ON/OFF. There is no mechanical timing lag compared to CD-ROM drive pause and playback, and instant ON/OFF is possible.

mask is 0 for Play, and 1 for Pause.

Resets start and end of StSetStream() trigger frame values.

#### See also

StSetStream()

# **StSetRing**

Set ring buffer.

Library	Header File	Introduced	Documentation Date
libcd.lib	libcd.h	2.x	12/14/98

# Syntax

void StSetRing(	
u_long *ring_addr,	Pointer to ring buffer starting address
u_long ring_size)	Ring buffer size (in sectors)

#### Explanation

Secures a ring buffer of a size specified by *ring\_size* from an address specified by *ring\_addr*. To use the Streaming Library, you must first call this function.

Because only form-1 CD-ROM sectors are supported at present, one sector of data area is 2048 bytes.

#### See also

StUnSetRing()

### **StSetStream**

Set streaming parameters.

Library	Header File	Introduced	Documentation Date
libcd.lib	libcd.h	2.x	12/14/98

Syntax	
void StSetStream(	
u_long mode,	Set color mode
u_long start_frame,	Frame to start streaming
u_long end_frame,	Frame to end streaming
<b>void</b> (*func1)(),	Address of function called back for each frame of data. If 0, no callback
	OCCUIS.
void <i>(*func2)()<b>)</b></i>	Address of function called back when streaming ends. If 0, no callback
	OCCURS.

#### Explanation

Sets streaming parameters. Argument are as follows:

- mode sets color mode. 0 = 16-bit mode; 1 = 24-bit mode.
- *start\_frame* specifies the frame number (stored in STR data) that starts streaming. Streaming doesn't begin until this frame is reached. If you want to play the data starting in the middle, you must specify an appropriate frame number. When you specify 0, streaming commences no matter what the frame number is.
- end\_frame specifies the frame number (stored in STR data) that ends streaming. Streaming ends when this frame is reached. If you specify a number large enough, it plays the CD-ROM data to the end and terminates. When you specify 0, all the data is stored in the ring buffer and the function automatically terminates. This takes a large ring buffer, and the function is successful when streaming is from memory.
- *func1* is the address of the callback function called when one frame's worth of data is generated.
- *func2* is the address of the callback function called when streaming is completed.

To correctly exit from a streaming application, the end of streaming should not be set by *end\_frame*. Set *end\_frame* to 0xfffffff, and code an appropriate endpoint from within the loop.

# **StUnSetRing**

Release interrupt used by streaming library.

Library	Header File	Introduced	Documentation Date
libcd.lib	libcd.h	2.x	12/14/98

#### **Syntax**

void StUnSetRing(void)

#### Explanation

Release two interrupt functions CdDataCallback() and CdReadyCallback() hooked by CDRead2(CdlModeStream) and return to initial state.

If the streaming library is not used when streaming ends and control transfers to another program, the interrupt hooks which call this function need to be returned to the initial state.

It is necessary to link libds when using this function.

See also StSetRing(), StSetStream()

# Chapter 11: Extended CD-ROM Library Table of Contents

Structures	
DsIATV	11-3
DsIFILE	11-4
DsIFILTER	11-5
DsILOC	11-6
Functions	
DsClose	11-7
DsCommand	11-8
DsComstr	11-9
DsControl	11-10
DsControlB	11-11
DsControlF	11-12
DsDataCallback	11-13
DsDataSync	11-14
DsEndReadySystem	11-15
DsFlush	11-16
DsGetDiskType	11-17
DsGetSector	11-18
DsGetSector2	11-19
DsGetToc	11-20
DsInit	11-21
DsInstr	11-22
DsIntToPos	11-23
DsLastCom	11-24
DsLastPos	11-25
DsMix	11-26
DsPacket	11-27
DsPlay	11-28
DsPosToInt	11-29
DsQueueLen	11-30
DsRead	11-31
DsRead2	11-32
DsReadBreak	11-33
DsReadCallback	11-34
DsReadExec	11-35
DsReadFile	11-36
DsReadSync	11-37
DsReady	11-38
DsReadyCallback	11-39
DsReadySystemMode	11-40
DsReset	11-41
DsSearchFile	11-42
DsSetDebug	11-43
DsShellOpen	11-44
DsStartReadySystem	11-45
DsStatus	11-46
	11-47
DsSyncCallback	11-48
DsSystemStatus	11-49

# DsIATV

Audio attenuator.

Library	Header File	Introduced	Documentation Date
libds.lib	libds.h	4.0	12/14/98

### Structure

typedef struct {	
u_char val0;	CD (L) -> SPU (L) attenuation
u_char val1;	CD (L) -> SPU (R) attenuation
u_char val2;	CD (R) -> SPU (R) attenuation
u_char val3;	CD (R) -> SPU (L) attenuation
} DsIATV;	

### Explanation

Structure for setting the CD volume (CD-DA and CD-XA).

The values for val0 - val3 can range from 0 to 128. For standard stereo volume adjustments,

val0 is set to the L channel volumeval1 is set to 0val2 is set to the R channel volumeval3 is set to 0

# DsIFILE

9660 file descriptor.

Library	Header File	Introduced	Documentation Date
libds.lib	libds.h	4.0	12/14/98

### Structure

typedef struct {	
DsILOC pos;	File position
u_long size;	File size (in bytes)
char name[16];	Filename
} DsIFILE;	

### Explanation

Stores the position and size of a type 9660 CD-ROM.

# DsIFILTER

ADPCM channel.

Library	Header File	Introduced	Documentation Date
libds.lib	libds.h	4.0	12/14/98

### Structure

typedef struct {	
u_char file;	File number
u_char chan;	Channel number
u_short pad;	Reserved for system use
} DsIFILTER;	

### Explanation

Specifies the ADPCM sector channel to be played back.

# DsILOC

CD-ROM location.

Library	Header File	Introduced	Documentation Date
libds.lib	libds.h	4.0	12/14/98

### Structure

### typedef struct {

<b>u_char</b> <i>minute;</i>	Minutes
<b>u_char</b> second;	Seconds
<b>u_char</b> sector;	Sectors
u_char track;	Track number (currently unused)
} DsILOC;	

#### Explanation

Specifies the CD-ROM position. Each element is specified using BCD

# DsClose

Close the libds system.

Library	Header File	Introduced	Documentation Date
libds.lib	libds.h	4.0	12/14/98

#### Syntax

void DsClose(void)

### Explanation

Closes the libds system, resets the libds kernel state machine, and detaches the callback function which controls the libds kernel that has been forked in the system.

This function must be called whenever control is passed to a child process, LoadExec() is performed, or when CD control functions outside of libds are used. Call DsInit() to reopen libds.

#### See also

DsInit()

# DsCommand

Add primitive command to the command queue.

Library	Header File	Introduced	Documentation Date
libds.lib	libds.h	4.0	12/14/98

#### Syntax

s)
e

#### Explanation

Adds a command to the queue to be performed in the background. If execution of the command fails, it is retried *count* times. An error is returned if the command failed to complete after it was retried.

Separate callback functions can be set for each command. The callback triggers when the command completes (or returns an error). The execution status of a command can be obtained with DsSync().

#### **Return value**

The command ID (>0) if the command issued successfully, otherwise 0.

#### See also

DsSync()

# DsComstr

Get the character string corresponding to each command code (for debugging)

Library	Header File	Introduced	Documentation Date
libds.lib	libds.h	4.3	12/14/98

#### Syntax

char \*DsComstr( u\_char *com*) Command completion code

### Explanation

Gets the corresponding character string from the process status code (used for debugging). For example, DslNop returns "DslNop", DslSetloc returns "DslSetLoc", and so forth.

#### **Return value**

Pointer to start of character string.

#### See also

DsInit()

# **DsControl**

CdControl() compatibility function.

Library	Header File	Introduced	Documentation Date
libds.lib	libds.h	4.0	12/14/98

### Syntax

int DsControl(	
u_char com,	Command code
u_char *param,	Pointer to arguments for command (u_char[4])
u_char *result)	Pointer to storage for the return value (u_char[8])

### Explanation

Provides the same interface as CdControl(). Unlike CdControl(), however, the command is handled such that the function blocks until the end of the operation, even if the command itself is non-blocking.

### **Return value**

1: Execution of command was successful. 0: Execution of command failed.

### See also

CdControl() (see libcd), DsControlB(), DsControlF()

# **DsControlB**

CdControlB() compatibility function.

Library	Header File	Introduced	Documentation Date
libds.lib	libds.h	4.0	12/14/98

### Syntax

#### int DsControlB(

u_char com,	Command code
u_char *param,	Arguments for command (u_char[4])
<b>u_char</b> *result <b>)</b>	Return value for command (u_char[8])

#### Explanation

Provides the same interface as CdControlB(). The actual timing differs somewhat since the command queue is used.

#### **Return value**

1: Execution of command was successful. 0: Execution of command failed

#### See also

CdControlB() (see libcd), DsControl(), DsControlF()

# **DsControlF**

CdControlF() compatibility function.

Library	Header File	Introduced	Documentation Date
libds.lib	libds.h	4.0	12/14/98

Syntax	
int DsControlF(	
u_char com,	Command code
u_char *param)	Pointer to arguments for command (u_char[4])

#### Explanation

Provides the same interface as CdControlF() except for a few differences such as timing.

Internally, the specified command is simply added to the command queue. Note that the command ID is provided in the return value.

CdControlF() waits for the previous command to complete execution before issuing the new command. DsControlF(), on the other hand, adds the new command to the queue if the previous command has not completed execution.

#### **Return value**

The command ID (>0) if the command was successfully added to the queue; 0 otherwise.

#### See also

CdControlF() (see libcd), DsControl(), DsControlB()

# **DsDataCallback**

Set exit callback for DsGetSector() and DsGetSector2().

Library	Header File	Introduced	Documentation Date
libds.lib	libds.h	4.0	12/14/98

#### Syntax

#### void (\*DsDataCallback(

void(\*func)() ))

Pointer to callback function

#### Explanation

Defines *func* as the callback to be executed on completion of a read operation initiated by DsGetSector() or DsGetSector2(). No callback is generated when *func* is set to 0.

This callback is really only useful with DsSector2(), since the transfer of data is finished when DsGetSector() exits.

#### **Return value**

Pointer to previous callback.

#### See also

DsGetSector(), DsGetSector2(), DsDataSync()

# DsDataSync

Wait for completion of DsGetSector2.

Library	Header File	Introduced	Documentation Date
libds.lib	libds.h	4.0	12/14/98

### Syntax

#### int DsDataSync(

int mode)

0: Wait for end of transfer1: Check current status and return immediately

### Explanation

Waits for the transfer performed by DsGetSector2() to complete.

#### **Return value**

1: transfer is in progress. 0: transfer is complete

### See also

DsGetSector(), DsGetSector2(), DsDataCallback()

# **DsEndReadySystem**

End simple callback system.

Library	Header File	Introduced	Documentation Date
libds.lib	libds.h	4.0	12/14/98

#### **Syntax**

void DsEndReadySystem(void)

### Explanation

Ends simple callback system.

This function is executed within the callback function provided to DsStartReadySystem().

#### See also

DsStartReadySystem()

# DsFlush

Flush the command queue.

Library	Header File	Introduced	Documentation Date
libds.lib	libds.h	4.0	12/14/98

#### Syntax

void DsFlush(void)

#### Explanation

All commands that have been entered in the command queue are flushed. Currently executing commands are allowed to complete, but the results are not saved and callbacks are not invoked.

If a command is executing when this function is called, it is allowed to complete. Subsequent commands are put into a new queue.

# DsGetDiskType

Get CD type.

Library	Header File	Introduced	Documentation Date
libds.lib	libds.h	4.0	12/14/98

#### Syntax

int DsGetDiskType(void)

#### Explanation

Gets the type of CD currently installed: either a PlayStation (black) or non-PlayStation disk.

This function blocks until the system status (the status obtained from DsSystemStatus()) changes to DsIReady.

The debugging station recognizes ISO9660 CDs (including CD-Rs) as type DsICdromFormat.

This function does not operate properly on the DTL-H2000.

Return value	
DslCdromFormat	PlayStation disk
DslOtherFormat	Any other type of CD
DslStatNoDisk	CD is not installed
DslStatShellOpen	CD cover is open

# **DsGetSector**

Transfer data from the sector buffer to main memory.

Library	Header File	Introduced	Documentation Date
libds.lib	libds.h	4.0	12/14/98

#### Syntax

int DsGetSector(	
void *madr,	Pointer to destination area in main memory
int size)	Transfer size (long word)

#### Explanation

Data is transferred from the sector buffer to the storage area in main memory pointed to by madr.

This function blocks until the end of the transfer operation.

The sector size varies according to the mode.

The data from the sector buffer can be transferred to memory over a number of iterations. The sector data in the buffer must be transferred to memory before it is overwritten by data from the next sector.

The transfer is complete when the function returns.

#### **Return value**

Always returns 1.

#### See also

DsDataCallback(), DsDataSync(), DsGetSector2()

# DsGetSector2

Transfer data from the sector buffer to main memory (non-blocking).

Library	Header File	Introduced	Documentation Date
libds.lib	libds.h	4.0	12/14/98

#### Syntax

int DsGetSector2(	
	Pointer to destination area in main memory Transfer size (long word)

#### Explanation

Data is transferred from the sector buffer to the storage area in main memory pointed to by madr.

The transfer is performed in cycle-stealing mode so interrupts may be received during the transfer.

Since DsGetSector2() is a non-blocking function that can return after the transfer starts, the completion of transfer must be determined using DsDataSync() or DsDataCallback().

Receiving interrupts and accessing memory from the CPU are possible even during transfers in cyclestealing mode. However, other DMA's are blocked until the transfer is completed.

Data transfers in cycle-stealing mode are more time-consuming compared to those in blocking mode (the mode used by DsGetSector()).

#### **Return value**

Always returns 1.

#### See also

DsDataCallback(), DsDataSync(), DsGetSector()

# DsGetToc

TOC read.

Library	Header File	Introduced	Documentation Date
libds.lib	libds.h	4.1	12/14/98

#### Syntax

int DsGetToc( DsILOC \*/oc)

Location table

### Explanation

The starting position of each track on the CD-ROM is obtained.

The largest track number is 100.

#### **Return value**

Positive integer: track number; Other values: error

# DsInit

Perform system initialization.

Library	Header File	Introduced	Documentation Date
libds.lib	libds.h	4.0	12/14/98

#### Syntax

int DsInit(void)

#### Explanation

Initializes the libds system.

DsInit() needs to be called just once at the beginning of a program or when restarting a system that was stopped with DsClose().

Calling DsInit() in the middle of a program may cause improper operation. DsReset() should be used if initialization needs to be performed in the middle of a program.

Because DsInit() resets the SPU sound volume and the CD input volume to SPU, etc., it should either be called before libspu and libsnd initialization/setting functions or they should be reset after DsInit() is called.

#### **Return value**

1 if successful; 0 if the operation failed.

#### See also

DsClose(), DsReset()

# DsInstr

Get the corresponding character string for the command process status (for debugging).

Library	Header File	Introduced	Documentation Date
libds.lib	libds.h	4.3	12/14/98

### Syntax

char * DsIntStr(	Execution status code
u_char <i>intr</i> )	

### Explanation

For debugging. Gets the corresponding character string from the process status code.

#### Table 11-1

Process status	Character string	
DslNoIntr	"NoIntr"	
DslComplete	"Complete"	
DsIDiskError	"Disk Error"	

### **Return value**

Pointer to start of character string.

#### See also

DsComstr(), DsSetDebug()

# **DsIntToPos**

Get minutes, seconds, sectors from absolute sector number.

Library	Header File	Introduced	Documentation Date
libds.lib	libds.h	4.0	12/14/98

#### **Syntax**

DsILOC *DsIntToPos(	
int i,	Absolute sector number
DsILOC *p)	Pointer to buffer for storing result

#### Explanation

The absolute sector number specified by *i* is converted to minutes, seconds, and sectors and the result is stored in the DsILOC structure pointed to by p.

#### **Return value**

Pointer to result buffer

#### See also

DsPosToInt()

# **DsLastCom**

Get the command issued last.

Library	Header File	Introduced	Documentation Date
libds.lib	libds.h	4.3	12/14/98

### Syntax

u\_char DsLastCom (void)

#### Explanation

Returns the primitive command code issued last.

#### **Return value**

Primitive command code

### See also

DsControl()

# **DsLastPos**

Get the last setloc position.

Library	Header File	Introduced	Documentation Date
libds.lib	libds.h	4.0	12/14/98

#### Syntax

#### DsiLOC \*DsLastPos( DsiLOC \**p*)

Pointer to buffer in which position is stored

### Explanation

The last setloc position is obtained and the result is stored in the DsILOC structure pointed to by *p*.

### **Return value**

Pointer to result buffer

### See also

DsILOC()

# **DsMix**

Set attenuator.

Library	Header File	Introduced	Documentation Date
libds.lib	libds.h	4.0	12/14/98

#### Syntax

int DsMix(

DsIATV \*vol)

Attenuator volume

### Explanation

The CD audio volume (CD-DA/ADPCM) is set to the value in the DsIATV structure pointed to by vol.

#### **Return value**

1.

# DsPacket

Add a sequence of commands to the queue.

Library	Header File	Introduced	Documentation Date
libds.lib	libds.h	4.0	12/14/98

Syntax	
int DsPacket(	
<b>u_char</b> mode,	Operating mode
DsILOC *pos,	Pointer to DsILOC structure specifying target position
u_char com,	Last command to be executed
DsICB *cbsync,	Callback function to be triggered when all the commands have been executed
int count)	Retry count (0: no retries, -1: unlimited retries)

### Explanation

Adds a sequence of commands that perform a data read (playback) to the queue.

The commands added to the queue are: DslPause; DslSetmode mode; DslSetloc pos; com.

The commands that can be specified for *com* are: DslPlay, DslReadN, DslReadS, DslSeekP, or DslSeekL. If *com* is DslPlay, DslReadN, or DslReadS, execution is performed up to and including the data read (playback). If *com* is DslSeekP or DslSeekL, the seek is performed and the system enters a pause state.

If any command in the sequence generates an error, a retry is performed starting with the first command, up to a maximum of *count* times (or unlimited times if *count*=-1). An error is generated if the operation is not successful after *count* retries.

DsSync() can be used to obtain the execution status. When all the commands in the sequence are successful or if an error is generated, the callback function *cbsync* is triggered.

An error is generated if the queue does not have enough space for the command sequence.

#### **Return value**

The command ID (>0) if the command was added to the queue; 0 if the command failed.

#### See also

DsCommand(), DsQueueLen()

# DsPlay

Play back CD-DA tracks.

Library	Header File	Introduced	Documentation Date
libds.lib	libds.h	4.0	12/14/98

Syntax	
int DsPlay(	
int mode,	Mode
int *tracks,	Pointer to array specifying the tracks to be played back; the last element of the array must be 0.
int offset)	Index for track to begin playback

#### Explanation

The tracks specified by the *tracks* array are played in sequence in the background.

When the final track in the series is done, playback is repeated or is stopped, depending on *mode*. The values available for *mode* are shown below.

#### Table 11-2

Mode	Description
0	Stop playback
1	Play back the tracks in sequence; then stop playback.
2	Play back the tracks in sequence; then repeat from beginning.
3	Return the index of the track currently being played

Playback is performed in increments of tracks. Playback cannot start or stop in the middle of a track.

#### **Return value**

The track currently being played (the index in the tracks array rather than the absolute track number).

-1 means that all tracks have finished playing.

# DsPosToInt

Get absolute sector number from minutes, seconds, sectors.

Library	Header File	Introduced	Documentation Date
libds.lib	libds.h	4.0	12/14/98

#### **Syntax**

#### int DsPosToInt( DsILOC \*p)

Pointer to DslLoc structure containing minutes, seconds, sectors

### Explanation

Calculates the absolute sector number from the minutes, seconds, and sectors in the DsILOC structure pointed to by *p*.

#### **Return value**

The absolute sector number.

#### See also

DsIntToPos()

# DsQueueLen

Get the number of commands stored in the command queue.

Library	Header File	Introduced	Documentation Date
libds.lib	libds.h	4.0	12/14/98

#### Syntax

int DsQueueLen(void)

#### Explanation

Obtains the number of primitive commands stored in the command queue.

The commands issued by DsPacket() are not removed from the queue until they all successfully complete. Therefore the number of commands returned by DsQueueLen() remains unchanged during execution of the packet.

The currently executing command is considered to be in the queue. The maximum number of commands that the queue can hold is defined by the DsIMaxCOMMANDS macro constant.

#### **Return value**

Number of commands in queue.

#### See also

DsPacket()

# DsRead

Read data.

Library	Header File	Introduced	Documentation Date
libds.lib	libds.h	4.0	12/14/98

#### Syntax

int DsRead(	
DsILOC *pos,	Pointer to DsILOC structure specifying starting position of CD
int sectors,	Number of sectors to read
u_long *buf,	Pointer to buffer to store read data
int mod)	Operating mode to be used when data is being read

#### Explanation

Reads CD data starting at the location specified by the DsILOC structure pointed to by *p*. The data is stored in the buffer pointed to by *buf*.

The operation is performed in sectors, so the size of *buf* must be a multiple of 1 sector=2048 bytes (512 words).

Reading is performed in the background after DsRead() has executed and exited. Successful execution of the function does not indicate that the data has been successfully read.

**Note:** The arguments are different from CdRead(). With DsRead(), the starting position of the data must be specified.

#### **Return value**

Positive integer: the id of the packet that was issued within the function, if execution was successful. 0: function execution failed.

#### See also

DsReadBreak(), DsReadCallback(), DsReadSync(), CdRead() (see libcd)

# DsRead2

Begin playback of movie.

Library	Header File	Introduced	Documentation Date
libds.lib	libds.h	4.0	12/14/98

Syntax	
int DsRead2(	
DsILOC *pos,	Pointer to DsILOC structure specifying starting position of CD
int mod)	Operating mode during playback

#### Explanation

Plays back the movie starting at the location specified by the DsILOC structure pointed to by pos.

A libds streaming library callback is set and the reading of data is begun with DslReadS.

**Note:** The arguments are different from CdRead2(). With DsRead2(), the starting position of the data must be specified.

#### **Return value**

The command ID (>0) if the function succeeded; 0 if the command failed.

#### See also

DsCommand(), CdRead2() (see libcd)

# **DsReadBreak**

Interrupt DsRead() operation.

Library	Header File	Introduced	Documentation Date
libds.lib	libds.h	4.0	12/14/98

### Syntax

void DsReadBreak(void)

### Explanation

Interrupts a DsRead() operation.

#### See also

DsRead()

# DsReadCallback

Set a callback function to be called when DsRead() is finished.

Library	Header File	Introduced	Documentation Date
libds.lib	libds.h	4.0	12/14/98

#### Syntax

DsICB DsReadCallback( DsICB func)

Pointer to callback function

### Explanation

Defines func as the callback to be triggered when DsRead() completes.

#### **Return value**

Pointer to previous callback function

#### See also

DsRead()

# DsReadExec

Read an executable file.

Library	Header File	Introduced	Documentation Date
libds.lib	libds.h	4.0	12/14/98

#### Syntax

struct EXEC \*DsReadExec( char \*file) F

Filename

#### Explanation

Loads the executable file specified by *file* from the CD-ROM and stores it in main memory. It is a blocking function.

The loaded file is executed as a child process using Exec(). The load address of the executable file must not overlap with the area used by the parent process.

#### **Return value**

Pointer to EXEC structure of the loaded executable file.

#### See also

Exec() (see libapi)

# **DsReadFile**

Read a file from CD-ROM.

Library	Header File	Introduced	Documentation Date
libds.lib	libds.h	4.0	12/14/98

Syntax	
int DsReadFile(	
char *file,	Filename
u_long *addr,	Pointer to buffer in memory for storing read data
int nbyte)	Number of bytes to read

#### Explanation

Reads nbyte bytes from the CD-ROM file specified by file and stores them at the buffer pointed to by addr.

*nbyte* must be a multiple of 2048; if it is 0, the entire file is read. If *file* is NULL, the read operation begins from the point where the previous DsReadFile() left off.

The filenames must all be represented by absolute paths. Lowercase characters are automatically converted to uppercase.

Although the read is performed in the background, DsSearchFile() is called internally before the read begins, so it is blocked for that period. Use DsReadSync() to check for completion of reading.

#### **Return value**

The number of bytes read, or 0 if an error occurred.

#### See also

DsRead(), DsReadSync(), DsSearchFile()

# DsReadSync

Wait for completion of DsRead().

Library	Header File	Introduced	Documentation Date
libds.lib	libds.h	4.0	12/14/98

#### Syntax

int DsReadSync(
u\_char \*result)

Pointer to buffer holding execution results (u\_char[8])

#### Explanation

Waits for completion of DsRead(). Returns the execution status of DsRead() at the point when DsReadSync() was called.

#### **Return value**

Positive integer: the remaining number of sectors.

0: DsRead() has completed.

-1: an error was detected (DsRead() was interrupted).

#### See also

DsRead()

# DsReady

Check for arrival of data.

Library	Header File	Introduced	Documentation Date
libds.lib	libds.h	4.0	12/14/98

#### Syntax

int DsReady(
 u\_char \*result)

Pointer to buffer for storing results (u\_char[8])

#### Explanation

Determines the status of a data read operation (DsIReadS/DsIReadN) and stores the result in the buffer pointed to by *result*.

In report mode, DsReady() checks for arrival of the report from DA playback.

The sector buffer value is meaningful only for data reads.

# Return valueDslDataReadyNew data has arrived in the sector buffer.DslNoIntrNew data has not arrived.DslDataEndFinal sector has been confirmed (only for DA playback).

#### See also

DsReadyCallback()

# DsReadyCallback

Set up Ready callback function.

Library	Header File	Introduced	Documentation Date
libds.lib	libds.h	4.0	12/14/98

#### Syntax

DsICB DsReadyCallback( DsICB func)

Pointer to callback function

#### Explanation

Sets the Ready callback to the function pointed to by *func*. It is called for data ready interrupts, data end interrupts (generated only for DA playback), and all error interrupts.

#### **Return value**

Pointer to previous callback function.

#### See also

DsReady()

# **DsReadySystemMode**

Set action of cover open/close for the simple callback.

Library	Header File	Introduced	Documentation Date
libds.lib	libds.h	4.1	12/14/98

#### Syntax

#### int DsReadySystemMode(

int mode)

0: When the cover is open, end the simple callback

1: After the cover opens or closes, perform an automatic retry

#### Explanation

Sets the action of cover open/close for the simple callback.

When mode = 0, if the cover is opened during execution, stop processing and end the simple callback. Then call the user-specified callback function with intr = DslDiskError.

When mode = 1, if the cover is opened or closed, reissue the command with an error and continue processing. The user-specified callback function is not called.

When mode = 1 and the cover is closed, if the disk is not present, the simple callback is completed and the user-specified callback function is called with intr = DslDiskError.

Initial value of *mode* is 0.

The mode is valid until the next time it is set.

#### **Return value**

Previously updated mode.

#### See also

DsStartReadySystem(), DsEndReadySystem()

# DsReset

Reset system.

Library	Header File	Introduced	Documentation Date
libds.lib	libds.h	4.0	12/14/98

#### Syntax

int DsReset(void)

#### Explanation

Resets the libds system.

Always use DsReset() when initializing the system in the middle of a program. DsInit() cannot be used in the middle of a program.

#### **Return value**

1 if the reset was successful, 0 otherwise.

#### See also

DsInit()

# **DsSearchFile**

Get position and size of CD-ROM file.

Library	Header File	Introduced	Documentation Date
libds.lib	libds.h	4.0	12/14/98

#### **Syntax**

DsIFILE *DsSearchFile(	
<b>DsIFILE</b> *fp,	Pointer to CD-ROM file structure
char *name)	Filename

#### Explanation

Obtains the absolute position (minutes, seconds, sectors) and size of the CD-ROM file specified by *name* and stores the result in the DsIFILE structure pointed to by *fp*.

Filenames must be represented by their absolute paths.

The position data for all the files in the same directory as the file specified by *fp* is cached in memory. Therefore, when DsSearchFile() is performed consecutively for files from a single directory, access is faster from the second file on.

#### **Return value**

0: file not found.

-1: the read operation on the directory failed for some reason. Other: pointer to the retrieved file structure.

#### See also

# DsSetDebug

Set the debug level.

Library	Header File	Introduced	Documentation Date
libds.lib	libds.h	4.0	12/14/98

#### **Syntax**

int DsSetDebug(
int level)

Debug level

#### Explanation

Sets the debug level for the CD-ROM subsystem to *level*:

- 0: Do not perform any checks
- 1: Check primitive commands

#### **Return value**

Previous debug level.

#### See also

# **DsShellOpen**

Get the number of times the cover was opened.

Library	Header File	Introduced	Documentation Date
libds.lib	libds.h	4.0	12/14/98

#### Syntax

int DsShellOpen(void)

#### Explanation

Obtains the number of times the cover was opened since the program began. The count is initialized to 1 when the program starts.

Note: This function returns the correct value only when DsSystemStatus()=DsReady.

#### **Return value**

Number of times the cover was opened.

#### See also

DsSystemStatus()

# **DsStartReadySystem**

Start the simple callback.

Library	Header File	Introduced	Documentation Date
libds.lib	libds.h	4.0	12/14/98

#### Syntax

int DsStartReadySystem(	
DsIRCB func,	Pointer to callback function
int count)	Retry count (-1: unlimited retries)

#### Explanation

Starts the simple callback.

When the simple callback is started, a DslDiskError results in a retry of the last command.

count is the total number of retries from the point when the system is started.

The callback function *func* normally triggers when a data read successfully completes. The only time an error makes the function trigger is if the cover is opened or an error is generated after the maximum number of retries.

When a retry is performed, the position from which to re-read is determined by the library, but the callback function triggers from the sector following the previous call. Thus, internally, the callback function does not need to be aware of the retry.

This function is always executed from a callback from a corresponding data read (playback) command. Executing the function at other times may corrupt the error handling system.

DsReadyCallback() should be used internally for simple callback. Simultaneous use from the application is not allowed.

#### **Return value**

the function was successful.
 the function failed (system has already been started).

#### See also

DsEndReadySystem(), DsReadyCallback()

# DsStatus

Get the status of the CD subsystem.

Library	Header File	Introduced	Documentation Date
libds.lib	libds.h	4.0	12/14/98

#### **Syntax**

u\_char DsStatus(void)

#### Explanation

Obtains the last reported status of the CD subsystem.

Because updating of the status can sometimes be delayed, in rare cases the value may be different from the current CD subsystem status. To wait for any delays to pass, use DslNop to get the most recent status.

#### **Return value**

Status of the CD subsystem.

#### See also

DsCommand()

# DsSync

Check for completion of primitive command.

Library	Header File	Introduced	Documentation Date
libds.lib	libds.h	4.0	12/14/98

Syntax	
int DsSync(	
int id,	Command ID
u_char *result)	Pointer to buffer for storing result (u_char[8])

#### Explanation

Obtains the execution status of the primitive command specified by *id* and stores it in the memory area pointed to by *result*.

The execution status refers to the command corresponding to the command ID that was active when the function was called. *result* is valid only for the return values of DsIComplete or DsIDiskError.

If *id* is set to 0, the most current result regardless of the type of command can be obtained.

A certain number of execution results from commands are saved. The maximum number of saved results is defined by the DsIMaxRESULTS macro constant.

#### **Return value**

DslComplete	Command has terminated normally.
DslDiskError	Command failed.
DslNoIntr	Command has not yet been executed.
DsINoResult	Execution has terminated but the results have already been destroyed.

#### See also

DsSyncCallback()

# DsSyncCallback

Set Sync Callback function

Library	Header File	Introduced	Documentation Date
libds.lib	libds.h	4.0	12/14/98

#### Syntax

DsICB DsSyncCallback( DsICB func)

Pointer to callback function

#### Explanation

Defines *func* as the Sync callback to be triggered for all command termination and error interrupts.

If the queue performs retries for commands that generate errors, the Sync callback function is triggered after each failure (rather than the individual callback function set for the command itself).

#### **Return value**

Pointer to previous callback function.

#### See also

DsSync()

# **DsSystemStatus**

Get status of command queue.

Library	Header File	Introduced	Documentation Date
libds.lib	libds.h	4.0	12/14/98

#### Syntax

int DsSystemStatus(void)

#### Explanation

Returns the status of the command queue.

Commands issued when the status is not DslReady are all added to the queue; otherwise, the command is executed immediately.

#### **Return value**

DslReadyNo command is being executed.DslBusyCommand is being executed, or command cannot be executed (e.g., because cover is open).DslNoCDNo CD is installed.

#### See also

DsCommand()

# Chapter 12: Controller/Peripherals Library Table of Contents

#### Functions

CheckCallback	12-3
DisableTAP	12-4
EnableTAP	12-5
GetVideoMode	12-6
InitGUN	12-7
InitTAP	12-8
PadChkVsync	12-9
PadEnableCom	12-10
PadEnableGun	12-11
PadGetState	12-12
PadInfoAct	12-13
PadInfoComb	12-15
PadInfoMode	12-16
PadInit	12-18
PadInitDirect	12-19
PadInitGun	12-20
PadInitMtap	12-22
PadRead	12-23
PadRemoveGun	12-24
PadSetAct	12-25
PadSetActAlign	12-27
PadSetMainMode	12-28
PadStartCom	12-29
PadStop	12-30
PadStopCom	12-31
RemoveGUN	12-32
ResetCallback	12-33
RestartCallback	12-34
SelectGUN	12-35
SendTAP	12-36
SetVideoMode	12-38
StartGUN	12-39
StartTAP	12-40
StopCallback	12-41
StopGUN	12-42
StopTAP	12-43

# CheckCallback

Determine whether the program is executing a callback.

Library	Header File	Introduced	Documentation Date
libetc.lib	libetc.h	2.x	12/14/98

#### Syntax

int CheckCallback(void)

#### Explanation

Determines whether the program is currently executing in callback context or normal context.

#### **Return value**

0:normal context; 1: callback context.

#### See also

ResetCallback()

# DisableTAP

Disable communication with the controller

Library	Header File	Introduced	Documentation Date
libtap.lib	libtap.h	3.6	12/14/98

#### Syntax

void DisableTAP(void)

#### Explanation

Temporarily disables communication with the controller.

Although StopTAP() deletes the controller handler activated by Vsync interrupts, this function simply skips controller communication with a flag operation.

Although a normal controller communicates via Vsync interrupts, this function is used only with timing longer than 1/60 sec when the controller status is not needed.

#### See also

EnableTAP(), StopTAP()

# EnableTAP

Enables occurrence of an event.

Library	Header File	Introduced	Documentation Date
libtap.lib	libtap.h	3.6	12/14/98

#### Syntax

void EnableTAP(void)

#### Explanation

Enables communication with a controller which was disabled with DisableTAP().

Although a normal controller communicates via Vsync interrupts, this function is used only with timing longer than 1/60 sec when the controller status is not needed.

#### See also

DisableTAP()

# GetVideoMode

Get present video signaling system.

Library	Header File	Introduced	Documentation Date
libetc.lib	libetc.h	3.1	12/14/98

#### Syntax

long GetVideoMode(void)

#### Explanation

Returns the present video signaling system set by SetVideoMode(). (If SetVideoMode() wasn't called, no matter what the machine, it returns MODE\_NTSC.)

#### **Return value**

Video signaling system mode (MODE\_NTSC for NTSC; MODE\_PAL for PAL).

#### See also

SetVideoMode()

# InitGUN

Initialize gun.

Library	Header File	Introduced	Documentation Date
libgun.lib	libgun.h	3.5	12/14/98

Syntax	
void InitGUN(	
char *bufA,	Controller receive data buffer for port 0
long lenA,	Length in bytes of bufA
char *bufB,	Controller receive data buffer for port 1
long lenB,	Length in bytes of bufB
char *buf0, char *buf1,	Pointer to horizontal/vertical position receive buffer (necessary buffer size is len*4+2 bytes)
long len)	Number of gun interrupts allowed between vertical blank periods (20 maximum)

#### Explanation

Defines the buffers used to receive data from the light gun and other controllers. Standard controller information for buttons and analog controllers is returned in *bufA* and *bufB*. InitGUN() cannot be used at the same time as InitPAD() or InitTAP().

As of library v4.0, DMA operations and interrupts are blocked within the gun interrupt handler in order to improve the accuracy of the gun.

The more gun interrupts you specify between VBLANK periods (*len*), the more processing is required. Set *len* as low as possible to reduce overhead.

Since the horizontal direction counter value returns the system clock value, multiply the following coefficients according to the horizontal direction resolution in order to obtain pixel values:

Table 12-1: System	Clock/Pixel	Clock	Variable Tabl	е
--------------------	-------------	-------	---------------	---

Mode Horizontal Direction Resolution		Coefficient	
NTSC:			
	256	0.158532	
	320	0.198166	
	384	0.226475	
	512	0.317065	
	640	0.396332	
PAL:			
	256	0.157086	
	320	0.196358	
	384	0.224409	
	512	0.314173	
	640	0.392717	

[Pixel value] = [Coefficient] x [System Block value] + [Offset]

#### See also

InitPAD() (see libapi), SelectGUN(), StartGUN(), StopGUN(), RemoveGUN()

# InitTAP

Initialize controller.

Library	Header File	Introduced	Documentation Date
libtap.lib	libtap.h	3.4	12/14/98

#### Syntax

void InitTAP(	
char *bufA,	Pointer to receive data buffer
long lenA,	Receive data buffer length (unit: byte)
char *bufB,	Pointer to receive data buffer
long lenB)	Receive data buffer length (unit: byte)

#### Explanation

Registers a receive data buffer for the controller.

For the format of the receive buffer, see "Receive Buffer Data Format" of Chapter 13 (Controller/Peripherals Library) of the Library Overview.

Please refer to each terminal's documentation for the physical positioning of the buttons and channels, etc. and compatibility.

#### See also

StartTAP(), StopTAP()

# PadChkVsync

Check communication with controller.

Library	Header File	Introduced	Documentation Date
libpad.lib	libpad.h	4.2	12/14/98

#### Syntax

int PadChkVsync(void)

#### Explanation

Determines whether communication with the controller has occurred in a frame. Should be called once per frame (1/60 sec) during Vsync.

#### **Return value**

1: Communication with controller took place (regardless of success/failure)

0: Communication with controller did not take place (or function was called twice or more in a frame)

#### See also

PadEnableCom()

# PadEnableCom

Enable/disable communication with the controller.

Library	Header File	Introduced	Documentation Date
libpad.lib	libpad.h	4.2	12/14/98

#### Syntax

unsigned PadEnableCom( unsigned mode)

Bit 0 is used to enable/disable port 0, and bit 1 is used to enable/disable port 1. 1 = enabled; 0 = disabled

#### Explanation

In general, communication with the controller takes place once per frame (1/60th of a second). However, when a lower update rate is desired (e.g. when polling for a button press or when only one of the ports is used), communication with the controller can be temporarily disabled with this function to provide the application with greater processing time.

The vertical retrace interrupt itself is not enabled or disabled, so PadEnableCom() only works between PadStartCom() and PadStopCom().

Ports 0 and 1 have a default value of "enabled." Calling PadInitDirect(), PadInitMtap(), PadStartCom(), or PadStopCom() don't affect the enable/disable state set by PadEnableCom().

If communication is suspended for three seconds or more, the controller is reset. If communication is subsequently restarted, the return value from PadGetState() temporarily becomes PadStateDiscon and a retry is generated to refetch controller information. For this reason, the return value from PadGetState() needs to be monitored so that refetched actuator information can be properly processed.

#### **Return value**

The previous enable/disable state of communication before the function was called.

#### See also

PadStartCom(), PadStopCom()

### PadEnableGun

Enable/disable gun interrupts.

Library	Header File	Introduced	Documentation Date
libpad.lib	libpad.h	4.2	12/14/98

#### **Syntax**

#### void PadEnableGun(

u\_char mask)

Enable gun interrupts for specific ports (see Explanation)

#### Explanation

Enables gun interrupts when the corresponding *mask* bit is set to 1:

#### Table 12-2

<i>mask</i> bits	D7	D6	D5	D4	D3	D2	D1	D0
Port number	0x13	0x12	0x11	0x10	0x03	0x02	0x01	0x00

Specific gun interrupts can be masked off if horizontal and vertical position information is not needed for those guns.

The default setting is *mask* disabled for all ports. Retrieval of horizontal and vertical position information begins when a gun is connected.

#### See also

PadInitGun(), PadRemoveGun()

# **PadGetState**

Get controller connection state.

Library	Header File	Introduced	Documentation Date
libpad.lib	libpad.h	4.2	12/14/98

#### Syntax

int PadGetState(	
int port)	The port number to be checked (see Explanation)

#### Explanation

Checks that the controller is connected, determines when button-press information is valid, and determines when information from the actuators is valid.

*port* represents the port number to be checked, as follows:

#### Table 12-3

	Port 1	Port 2	
Direct connection	0x00	0x10	
Multi Tap A	0x00	0x10	
Multi Tap B	0x01	0x11	
Multi Tap C	0x02	0x12	
Multi Tap D	0x03	0x13	

#### **Return value**

#### Table 12-4

Value	Macro (libpad.h)	Controller connection state
0	PadStateDiscon	Controller disconnected
1	PadStateFindPad	Find controller connection (checking)
2	PadStateFindCTP1	Check for controller connection with controllers other than DUAL SHOCK
		(Complete the acquisition of controller information)
4	PadStateReqInfo	Actuator information being retrieved (data being retrieved)
5	PadStateExecCmd	Library is communicating with controller (e.g. PadSetActAlign())
6	PadStateStable	Retrieval of actuator information completed, or library controller communication completed (PadSetActAlign(), etc. can be called)

#### See also

PadSetActAlign()

# PadInfoAct

Get actuator information.

Library	Header File	Introduced	Documentation Date
libpad.lib	libpad.h	4.2	12/14/98

#### Syntax

int	Pad	Info	Act(
-----	-----	------	------

int port,	Port number c
int actno,	Actuator numb
	mounted actua

Port number of the controller to be checked (see Explanation) Actuator number to be checked (ranging from 0 to total number of mounted actuators -1). Set *actno* to -1 to get the total number of actuators (in this case, the third argument *term* is ignored) Information to be checked about actuator

#### Explanation

int term)

Obtains the actuator function number, sub-function number, actuator parameter data size, and actuator current drain.

*port* is the port number of the controller to be checked, as follows:

#### Table 12-5

	Port 1	Port 2	
Direct connection	0x00	0x10	
Multi Tap A	0x00	0x10	
Multi Tap B	0x01	0x11	
Multi Tap C	0x02	0x12	
Multi Tap D	0x03	0x13	

#### **Return value**

The return value corresponds to the third argument term as follows.

#### Table 12-6

Third argument	Macro	Return value
1	InfoActFunc	Function number (1: continuous-rotation vibration)
2	InfoActSub	Sub-function number (When the function number is 1, 1: low-speed rotation, 2: high-speed rotation)
3	InfoActSize	Parameter data length (0: 1 bit (ON/OFF only), 1 or greater: number of bytes)
4	InfoActCurr	Maximum current drain

If the parameter data length for an actuator is more than one byte, each of the parameter write offsets for that actuator can be set by writing the actuator number in each of the corresponding offsets using PadSetActAlign(). The controller interprets the position of the lowest numbered offset as the high-order byte of the parameter. If the actuator number is written such that the data length for the parameter is exceeded, the settings beyond the allowed parameter data length are ignored, beginning with the lowest numbered offset.

**Note:** Up to 60 units of current can be supplied by the main PlayStation unit. Therefore, the current drain of the actuators should be checked to make sure that it does not exceed 60 units. If actuator parameters

#### 12-14 Controller/Peripherals Library Functions

are set so that the 60-unit limit is exceeded, the actuators connected to the larger port numbers are ignored (they are forcibly stopped). This is particularly important for applications that use Multi Taps.

PadInfoAct() always returns a 0 for a controller other than a DUAL SHOCK controller. Even for a DUAL SHOCK controller, the return value is 0 as long as the state returned from PadGetState() is anything other than PadStateStable (during PadStateReqInfo). When obtaining actuator information, the application should wait for the return value from PadGetState() to become PadStateStable.

#### See also

PadInfoComb(), PadInfoMode()

# PadInfoComb

Get information on actuator combinations that can be used simultaneously.

Library	Header File	Introduced	Documentation Date
libpad.lib	libpad.h	4.2	12/14/98

Syntax	
int PadInfoComb(	
int port,	Port number of the controller to be checked (see Explanation)
int listno,	List number of the combination list to be checked (ranging from 0 to total combination list -1). Specify -1 for <i>listno</i> to obtain the total number of combination lists. In this case, the <i>offs</i> argument is ignored
int offs)	Offset within the combination list (ranging from 0 to total number of actuators contained in the list -1). Specify -1 for <i>offs</i> to obtain the total number of actuators contained in the combination list.

#### Explanation

Checks combinations of actuators that can be used simultaneously based on restrictions imposed by the physical arrangement of the actuators, etc.

*port* is the port number of the controller to be checked, as follows:

#### Table 12-7

	Port 1	Port 2	
Direct connection	0x00	0x10	
Multi Tap A	0x00	0x10	
Multi Tap B	0x01	0x11	
Multi Tap C	0x02	0x12	
Multi Tap D	0x03	0x13	

#### **Return value**

#### Table 12-8

listno	offs	Return value
-1		Total number of combination lists
0 to (Total number-1)	-1	Total number of actuators contained in list number listno
0 to (Total number-1)	0 to (Total number-1)	Actuator number stored at offset offs within list number listno.

**Note:** PadInfoComb() always returns 0 for a controller other than a DUAL SHOCK controller. Even for a DUAL SHOCK controller, the return value is 0 as long as the state returned from PadGetState() is anything other than PadStateStable (during PadStateReqInfo). When obtaining information about combinations of actuators that can be used simultaneously, the application should wait for the return value from PadGetState() to become PadStateStable.

#### See also

PadInfoAct(), PadInfoMode()

# PadInfoMode

Get information about the controller mode.

Library	Header File	Introduced	Documentation Date
libpad.lib	libpad.h	4.2	12/14/98

Syntax	
int PadInfoMode(	
int port,	Port number of the controller to be checked (see Explanation)
int term,	Item to be checked
int offs)	The offset in the controller mode ID table containing the desired controller mode ID

#### Explanation

Checks the currently active controller mode ID, distinguishes DUAL SHOCK controllers from other controllers, and checks the controller mode ID supported by the DUAL SHOCK controller.

port is the port number of the controller to be checked, as follows:

#### Table 12-9

	Port 1	Port 2	
Direct connection	0x00	0x10	
Multi Tap A	0x00	0x10	
Multi Tap B	0x01	0x11	
Multi Tap C	0x02	0x12	
Multi Tap D	0x03	0x13	

When DUAL SHOCK controller SCPH-1200 is connected and PadLoadInfo() is called, initialization completes and the return value is as shown below.

#### Table 12-10

Controller information	Contents immediately after initialization
Currently active controller mode ID	4
Currently active controller mode ID (DUAL SHOCK)	4
Controller mode ID table offset for currently active controller mode ID	0
Contents of controller mode ID table	See table below

#### Table 12-11: Contents of controller mode table ID

Controller mode ID table offset	Controller mode ID
0	4
1	7

#### **Return value**

The return value corresponds to the second and third arguments(\*) in the following manner.

#### Table 12-12

2 <sup>nd</sup> Argument	Macro	Return value
1	InfoModeCurlD	Currently active controller mode ID. Valid range: 4 bits. (Same as value of terminal type for offset 1 in receive buffer)
2	InfoModeCurExID	Currently active controller mode ID. Valid range: 16 bits. (0 for controllers other than DUAL SHOCK)
3	InfoModeCurExOffs	Offset within the controller mode ID table that stores the currently active controller mode ID.
4	InfoModeldTable	Controller mode ID stored at the offset specified by the third argument <i>offs</i> within the controller mode ID table.

(\*): If the second argument has a value other than 4(InfoModeldTable) the third argument offs is ignored.

When the second argument is 1 (InfoModeCurID) or 2 (InfoModeCurExID), the function may be called at any time, regardless of the value returned by PadGetState().

When the second argument is 4 (InfoModeldTable), the return value will be 0 if PadGetState() does not return PadStateStable (for PadStateReqInfo). This is true even if the controller is a DUAL SHOCK controller. After calling PadLoadInfo(), the application should wait for the return value from PadGetState() to become PadStateStable.

#### See also

PadInfoAct(), PadInfoComb()

# PadInit

Initialize a controller (for prototyping only).

Library	Header File	Introduced	Documentation Date
libetc.lib	libetc.h	3.0	12/14/98

#### Syntax

void PadInit(mode) Always pass 0

#### Explanation

Initializes the controller. Since this function supports only the 16-button controller, it should be used for prototyping purposes only.

#### See also

PadInitDirect(), PadStop()

# PadInitDirect

Initialize controller environment (for direct connection to the main PlayStation unit).

Library	Header File	Introduced	Documentation Date
libpad.lib	libpad.h	4.2	12/14/98

#### Syntax

void PadInitDirect(	
u_char *pad1,	Port 1 receive results (34 bytes)
u_char *pad2)	Port 2 receive results (34 bytes)

#### Explanation

Initializes the control environment for a controller.

When using this function, other initialization routines such as PadInitMtap(), InitPAD(), InitGUN(), InitTAP(), and PadInit() cannot be used.

In libpad, controller connection state is maintained by the library. If the connection state is invalid, the controller isn't be recognized. Therefore, when a controller is used by both parent and child processes, each process must call PadInitDirect().

For the format of the receive buffer, see "Receive Buffer Data Format" of Chapter 13 (Controller/Peripherals Library) of the Library Overview.

If a Multi Tap is not used, using this function for initialization reduces program size by about 1.6KB.

Meaning of analog values:

Table 12-13
-------------

Device	Analog value 1	Analog value 2	Analog value 3	Analog value 4
Analog controller	Position along the X axis (right) (0 ~ 80 ~ FF)	Position along the Y axis (right) (0 ~ 80 ~ FF)	Position along the X axis (left) (0 ~ 80 ~ FF)	Position along the Y axis (left) (0 ~ 80 ~ FF)
Analog joystick	Position along the X axis (right) (0 ~ 80 ~ FF)	Position along the Y axis (right) (0 ~ 80 ~ FF)	Position along the X axis (left) (0 ~ 80 ~ FF)	Position along the Y axis (left) (0 ~ 80 ~ FF)
Gun controller (Namco)	Position along the X axis Low-order byte	Position along the X axis High-order byte	Position along the Y axis Low-order byte	Position along the Y axis High-order byte
Mouse	Displacement along the X axis (80 ~ 0 ~ 7F)	Displacement along the Y axis (80 ~ 0 ~ 7F)	None	None

#### See also

PadInit(), PadInitMtap(), PadInitGun(), PadStartCom(), PadStopCom()

# PadInitGun

Initialize controller environment (for guns that use interrupts).

Library	Header File	Introduced	Documentation Date
libpad.lib	libpad.h	4.2	12/14/98

Syntax	
void PadInitGun(	
u_char *buff,	Horizontal/vertical position receive buffer (required buffer size = size*4+2
	bytes)
int size)	Maximum number of gun interrupts for 1Vsync (maximum 20)

#### Explanation

Sets up the horizontal/vertical position receive buffer. Retrieval of the horizontal and vertical positions is triggered by an interrupt from the gun.

In order to improve the accuracy of the gun, interrupts and DMAs are blocked within the interrupt handler. Setting a large number of interrupts per 1Vsync consumes 1Hsync of time for each interrupt, so this value should be set low.

Structure of horizontal/vertical position receive buffer:

#### Table 12-14

Offset	Contents
0	Port number for retrieved horizontal/vertical positions
1	Number of valid horizontal and vertical counters
2,3	Vertical counter value 0
4,5	Horizontal counter value 0
6,7	Vertical counter value 1
8,9	Horizontal counter value 1
78,79	Vertical counter value 19
80,81	Horizontal counter value 19

(Counter values are half-words (LSB first))

The horizontal counter value returns the system clock value. The pixel value can be obtained by multiplying by the coefficient corresponding to the horizontal resolution shown in the table below.

System clock - pixel clock conversion table:

Mode	Horizontal resolution	Coefficient
NTSC:		
	256	0.158532
	320	0.198166
	384	0.226475
	512	0.317065
	640	0.396332
PAL:		
	256	0.157086
	320	0.196358
	384	0.224409

Mode	Horizontal resolution	Coefficient
	512	0.314173
	640	0.392717

[Pixel value] = [Coefficient] x [System clock value] + [Offset]

Horizontal/vertical gun positions are fetched from ports to which a terminal type=3 controller is connected and for guns whose interrupts have been enabled by PadEnableGun().

Gun horizontal/vertical positions can be fetched during each frame, in sequence, beginning with the smallest port number for those ports with guns which are interrupt-enabled.

Check offset 0 in the horizontal/vertical position receive buffer ("Port number for retrieved horizontal/vertical positions") to determine the port number associated with the retrieved horizontal/vertical position.

PadInitGun() is provided only to initialize the gun interrupt environment. In order to communicate with a gun controller, PadInitDirect() or PadInitMtap() must be called first.

In libpad, gun connection state is maintained by the library. If the connection state is invalid, gun position information cannot be obtained. Therefore, as an example, when both parent and child processes use an ID=3 gun, each process must call PadInitGun().

#### See also

PadRemoveGun(), PadEnableGun(), PadInitDirect(), PadInitMtap()

# **PadInitMtap**

Initialize controller environment (for Multi Taps).

Library	Header File	Introduced	Documentation Date
libpad.lib	libpad.h	4.2	12/14/98

#### Syntax

void PadInitMtap(	
u_char *pad1,	Port 1 receive result (34 bytes)
u_char *pad2)	Port 2 receive result (34 bytes)

#### Explanation

Initializes the control environment for a controller. If a Multi Tap is connected, it is treated as a Multi Tap. If a controller is connected directly to the main PlayStation unit, the structure of the receive buffer is the same as when it is initialized with PadInitDirect().

When using this function, other initialization routines such as PadInitDirect(), InitPAD(), InitGUN(), InitTAP(), and PadInit() cannot be used.

In libpad, controller connection state is maintained by the library. If the connection state is invalid, the controller cannot be recognized. Therefore, when a controller is used by both parent and child processes, each process must call PadInitMtap().

For the format of the receive buffer, see "Receive Buffer Data Format" of Chapter 13 (Controller/Peripherals Library) of the Library Overview.

**Note:** A Multi Tap may not be recognized if a controller is not connected to port A of the Multi Tap. Therefore, a controller should always be connected to port A of the Multi Tap. This should also be mentioned in the instruction manual.

#### See also

PadInitDirect(), PadInitGun(), PadStartCom(), PadStopCom()

# PadRead

Read data from the controller (for prototyping only)

Library	Header File	Introduced	Documentation Date
libetc.lib	libetc.h	3.0	12/14/98

#### Syntax

u\_long PadRead( u\_short *id*)

Controller ID (unused)

# Explanation

Reads data from the controller. This function is for prototyping purposes only.

# **Return value**

Controller button status. High 2 bytes are pad 2, low 2 bytes are pad 1.

## See also

PadInit()

# PadRemoveGun

Stop retrieval of horizontal/vertical gun position.

Library	Header File	Introduced	Documentation Date
libpad.lib	libpad.h	4.2	12/14/98

## Syntax

void PadRemoveGun(void)

#### Explanation

Stops the retrieval of horizontal/vertical gun position information.

## See also

PadInitGun(), PadEnableGun()

# PadSetAct

Set transmit buffer.

Library	Header File	Introduced	Documentation Date
libpad.lib	libpad.h	4.2	12/14/98

#### Syntax

void PadSetAct(	
int port,	Target port number (see Explanation)
u_char *data,	Transmit data buffer
int len)	Length of transmit data buffer (in bytes)

#### Explanation

Registers the transmit data buffer in the library, so it is not necessary to call this function again if the transmit buffer doesn't change. When the operation of the actuator changes and the contents of the buffer change, the library reads out the buffer every Vsync and automatically transmits the contents to the controller.

port is the target port number, as follows:

#### Table 12-16

	Port 1	Port 2	
Direct connection	0x00	0x10	
Multi Tap A	0x00	0x10	
Multi Tap B	0x01	0x11	
Multi Tap C	0x02	0x12	
Multi Tap D	0x03	0x13	

When controlling the DUAL SHOCK actuator, not only must the transmit buffer be specified using PadSetAct(), but PadSetActAlign() must also be used to inform the controller of the offset in the transmit buffer where the actuator parameters are located. (The calling sequence of PadSetActAlign() and PadSetAct() is not specified.)

The data length that can be handled by the actuator can be determined with PadInfoAct(). For the SCPH-1200, the data lengths are 1 bit and 1 byte for actuator numbers 0 and 1, respectively. Thus, the actuator can be controlled by using PadSetActAlign() to send the parameter for actuator number 0 at transmit buffer offset 0, and the parameter for actuator number 1 at offset 1. In this case, offset 0 would contain a value of 0 or 1, and offset 1 would contain a value between 0 and 255.

The actuator is stopped when the parameter value is 0, and rotates faster for larger values.

Once the actuator parameters have been sent to the controller during a vertical retrace interrupt, the actuator continues operating even if communication with the controller is suspended by PadEnableCom() or PadStopCom(). However, if communication is suspended for three seconds or more, the controller is reset, at which point the actuator stops operating. Even if the interval during which communication is suspended is less than three seconds, the actuator temporarily stops operating when PadStartCom() reinitiates communication (if communication was suspended with PadStopCom(), it can only be restarted by calling PadStartCom()).

If communication is suspended for three seconds, or if the actuator is halted due to a PadStartCom() read, the value returned from PadState() temporarily becomes PadStateDiscon and a retry is generated to refetch controller information. For this reason, the return value from PadGetState() must be monitored so that refetched actuator information can be properly processed.

If the parameter data length for an actuator is more than one byte, each of the parameter write offsets for that actuator can be set by writing the actuator number in each of the corresponding offsets using

#### 12-26 Controller/Peripherals Library Functions

PadSetActAlign(). The controller interprets the position of the lowest numbered offset as the high-order byte of the parameter. If the actuator number is written such that the data length for the parameter is exceeded, the settings beyond the allowed parameter data length are ignored, beginning with the lowest numbered offset.

For a DUAL SHOCK controller, the offsets in the transmit buffer where actuator parameters are written can be specified with PadSetActAlign(). However, with analog controller SCPH-1150, there is a pre-determined method for setting up the transmit buffer. The method for setting up the transmit buffer and relevant points to be observed are described below.

#### Table 12-17

Offset	Contents
0: target device ID	High-order 2 bits: 0x01
	Low-order 6 bits: undefined (vibration device)
1: transmit data	bit 0: 1 = vibration ON, 0 = vibration OFF remaining bits (bit 7 ~ 1): undefined
2 : transmit data	Always 0x00. Other values: undefined

**Note:** The actuator can be turned on only during the 1 Vsync interval before communication with the next controller takes place. During the inverval in which the actuator is to be operated, the target device ID should be entered in the transmit data buffer and vibrations should be set to ON at each vertical sync interrupt. The target device ID is valid when the two high-order bits are set to 01. The remaining bits are reserved for the system and should be set to 0. Vibrations are set to ON when the low-order bit of the first transmit data byte is set to 1. The remaining bits should be set to 0 as with the target device ID.

#### See also

PadSetActAlign()

# PadSetActAlign

Set actuator parameter details to be sent to the controller.

Library	Header File	Introduced	Documentation Date
libpad.lib	libpad.h	4.2	12/14/98

#### **Syntax**

int PadSetActAlign(	
int port,	Port number of the controller (see Explanation)
char *data)	Actuator parameter transmission details (6 bytes)

#### Explanation

The position in the transmit buffer where the actuator parameters are located is indicated to the controller by writing the actuator numbers in the appropriate positions in the 6-byte array.

port is the port number of the controller to which the actuator parameter details are to be sent:

#### Table 12-18

	Port 1	Port 2	
Direct connection	0x00	0x10	
Multi Tap A	0x00	0x10	
Multi Tap B	0x01	0x11	
Multi Tap C	0x02	0x12	
Multi Tap D	0x03	0x13	

In the table shown below, offset 0 of the transmit buffer is used for actuator number 0, and offset 1 is used for actuator number 1. The remaining offsets are not used. (The actuator number is entered at positions where transmission is desired, and FF is entered at unused positions.)

#### Table 12-19

Offset	0	1	2	3	4	5
Contents	00	01	FF	FF	FF	FF

This function doesn't accept requests if the library is communicating with the controller. The return value should be checked to see if the request was accepted. The request is accepted if PadGetState() returns PadStateStable, so the value from PadGetState() can be checked to confirm that the request was accepted. However, when PadSetActAlign() and PadSetMainMode() are called, the result from PadGetState() changes immediately from PadStateStable to PadStateExecCmd, and PadSetActAlign() and PadSetMainMode() calls are not accepted until three vertical sync interrupts (six for Multi Taps) have elapsed. Thus, these two functions cannot be called one after the other. If PadState() is called instead of checking the return value, PadGetState() should be called right before calling the functions to confirm that the return value is PadStateStable.

#### **Return value**

A 1 is returned if the actuator parameter details request is accepted. 0 is returned if the request is not accepted.

#### See also

PadGetState(), PadSetAct(), PadSetMainMode()

# PadSetMainMode

Switches / locks the controller mode selector.

Library	Header File	Introduced	Documentation Date
libpad.lib	libpad.h	4.2	12/14/98

Syntax	
int PadSetMainMode(	
int port,	Port number for which the controller mode is to be switched (see Explanation)
int offs,	The controller mode ID table offset which contains the controller mode to be switched
int lock)	If bit 1 is set to 0, the locked/unlocked state of the selector button is kept in its current state. If bit 1 is set to 1 and bit 0 is set to 0, the selector button is unlocked. If bit 1 is 1 and bit 0 is 1, the selector button is locked.

#### Explanation

Selects the controller mode and switches between locked and unlocked settings for the controller mode selection button on the main controller unit.

*port* is th port number for which the controller mode is to be switched, as follows:

#### Table 12-20

	Port 1	Port 2	
Direct connection	0x00	0x10	
Multi Tap A	0x00	0x10	
Multi Tap B	0x01	0x11	
Multi Tap C	0x02	0x12	
Multi Tap D	0x03	0x13	

When this function is called and the controller mode is changed, controller information is retrieved. Therefore, the value returned from PadGetState() needs to be monitored so that actuator information can be properly refetched.

This function doesn't accept requests if the library is communicating with the controller. The return value should be checked to see if the request was accepted. The request is accepted if PadGetState() returns a PadStateStable, so the value from PadGetState() can be checked to confirm that the request was accepted. However, when PadSetMainMode() or PadSetActAlign() is called, the result from PadGetState() changes immediately from PadStateStable to PadStateExecCmd, and PadSetActAlign() and PadSetMainMode() don't accept requests. Therefore, these two functions cannot be called one after the other. When PadState() is checked instead of the return value, PadGetState() must be checked right before calling the functions.

#### **Return value**

1 when a controller mode setting request was accepted. 0 if the request was not accepted.

#### See also

PadGetState(), PadSetActAlign()

# **PadStartCom**

Start reading from controller.

Library	Header File	Introduced	Documentation Date
libpad.lib	libpad.h	4.2	12/14/98

## Syntax

void PadStartCom(void)

## Explanation

Initiates a controller read operation triggered by a vertical retrace interval interrupt.

## See also

PadInitDirect(), PadInitMtap(), PadStopCom(), PadEnableCom()

# PadStop

Halt controller (for prototyping only)

Library	Header File	Introduced	Documentation Date
libetc.lib	libetc.h	2.x	12/14/98

## Syntax

void PadStop(void)

#### Explanation

Halts all currently connected controllers.

When processing is complete, it is necessary to call this function without fail and halt the controller driver.

This function is for prototyping purposes only.

#### See also

PadInit()

# PadStopCom

Stop controller read.

Library	Header File	Introduced	Documentation Date
libpad.lib	libpad.h	4.2	12/14/98

#### Syntax

void PadStopCom(void)

#### Explanation

Stops a controller read operation. (Stops handling all vertical interval interrupts related to controller services.)

# See also

PadInitDirect(), PadInitMtap(), PadStartCom(), PadEnableCom()

# RemoveGUN

Remove gun driver.

Library	Header File	Introduced	Documentation Date
libgun.lib	libgun.h	3.6	12/14/98

#### Syntax

void RemoveGUN(void)

## Explanation

Removes the gun driver registered in InitGUN().

## See also

InitGUN(), StartGUN(), StopGUN(), SelectGUN(), RemoveGUN()

# ResetCallback

Initialize all callbacks.

Library	Header File	Introduced	Documentation Date
libetc.lib	libetc.h	3.0	12/14/98

#### Syntax

void ResetCallback(void)

#### Explanation

Initializes all system callbacks. Sets all callback functions to 0 (unregistered), and after securing the interrupt context stack, sets up the environment for accepting interrupts.

ResetCallback() must be called after program boot, before any other processing is performed.

The environment initialized by ResetCallback() remains valid until StopCallback() is called.

It is acceptable to continuously call ResetCallback() without StopCallback(). However, the second and subsequent calls are ignored.

See also

StopCallback()

# RestartCallback

Restart a halted callback.

Library	Header File	Introduced	Documentation Date
libetc.lib	libetc.h	3.2	12/14/98

#### Syntax

int RestartCallback(void)

#### Explanation

Restores the halted call-back to the status immediately prior to when it was halted.

Differs from ResetCallback() in that the call-back functions and call-back stack are not initialized.

ResetCallback() must be executed before executing RestartCallBack().

The environment initialized by RestartCallback() is valid until StopCallback() is called.

There is no problem even if RestartCallback() is successively called without inserting StopCallback(), but calls from the second one onwards are ignored.

#### **Return value**

Used by system only.

#### See also

StopCallback()

# SelectGUN

Select gun.

Library	Header File	Introduced	Documentation Date
libgun.lib	libgun.h	3.5	12/14/98

# Syntax

void SelectGUN(	
int ch,	Gun channel (0 or 1)
u_char mask)	Interruptmask setting (0: interrupts prohibited, 1: interrupts permitted)

# Explanation

Sets the interrupt mask for the gun.

It is not possible to disable interrupts for two masks at the same time.

#### See also

InitGUN(), StartGUN(), StopGUN(), RemoveGUN()

# SendTAP

Send data to controller.

Library	Header File	Introduced	Documentation Date
libtap.lib	libtap.h	3.7	12/14/98

#### Syntax

void SendTAP(	
char *bufA,	Transmission data buffer
long lenA,	Transmission data buffer length (Unit= bytes)
char *bufB,	Transmission data buffer
long lenB)	Transmission data buffer length (Unit= bytes)

#### Explanation

This function registers the controller transmission data buffer and sends data.

The target device ID and data set in the buffer are transmitted when communicating with each vertical synchronization interrupt controller.

Table 12-21	

Byte	Contents
0	Flag which specifies whether buffer data is valid or invalid 0x00 is invalid, 0x01 is valid. Operation with other values is undefined.
1	Target device ID (Uses upper level 2 bits, other bits are system reserved)
2~6	Transmission data (data length is the same as received data length)
7	Controller B Target Device ID
8~12	Transmission data to Controller B
13	Controller C Target Device ID
14~18	Transmission data to Controller C
19	Controller D Target Device ID
20~24	Transmission data to Controller D

The buffer settings and Notes regarding the new version of the analog joystick equipped with a vibration device are as follows:

Byte	Contents
Target device ID	Upper-level 2 bit: 0x01 Lower-level 6 bit: Operation undefined (vibration device)
Transmission data (first byte)	bit0:1 = vibration ON, 0 = vibration OFF Others (bit $7 \sim 1$ ): Operation undefined
Transmission data	Always 0x00. Others: Operation undefined

**Note:** Communication with the controller is carried out when the vibration device is set to On and is effective only until the 1 vertical synchronization period when communication with the controller is carried out next. When the device is in operation set the target device ID and vibration on the transmission data buffer of each vertical synchronization interrupt to "on" and continue to place the buffer in an effective state.

Although the target device ID is effective when the upper two bits are 01, other bits are system reserved so should all be 0. Transmission data is effective when both the first byte and the upper 1 bit are 1, the other bits should be 0.

# See also

InitTAP()

# **SetVideoMode**

Declare current video signaling system.

Library	Header File	Introduced	Documentation Date
libetc.lib	libetc.h	3.1	12/14/98

#### Syntax

#### long SetVideoMode( long mode)

Video signaling system mode

#### Explanation

Declares the video signaling system indicated by *mode* to the libraries (MODE\_NTSC for NTSC and MODE\_PAL for PAL).

Related libraries will conform to the actions of the declared video signaling system environment.

Should be called in advance of all library functions.

#### **Return value**

Previously-set video signaling system mode.

#### See also

GetVideoMode()

# StartGUN

Start controller reading.

Library	Header File	Introduced	Documentation Date
libgun.lib	libgun.h	3.6	12/14/98

# Syntax

long StartGUN(void)

# Explanation

Starts controller reading at Vsync interrupt.

#### Return value

1 if successful; 0 on failure.

## See also

InitGUN(), StopGUN(), SelectGUN(), RemoveGUN()

# StartTAP

Start controller reading.

Library	Header File	Introduced	Documentation Date
libtap.lib	libtap.h	3.4	12/14/98

# Syntax

void StartTAP(void)

## Explanation

Starts controller reading at Vsync interrupt.

## See also

InitTAP()

# StopCallback

Stop all callbacks.

Library	Header File	Introduced	Documentation Date
libetc.lib	libetc.h	3.0	12/14/98

# Syntax

void StopCallback(void)

## Explanation

Stops all system callbacks.

Before terminating programs, StopCallback() can be called to disable all interrupts.

#### See also

RestartCallback()

# StopGUN

Halt controller reading.

Library	Header File	Introduced	Documentation Date
libgun.lib	libgun.h	3.6	12/14/98

## Syntax

void StopGUN(void)

# Explanation

Halts the controller reading. Does not prohibit interrupts.

# See also

InitTAP(), StartGUN(), SelectGUN(), RemoveGUN()

# StopTAP

Halt controller reading.

Library	Header File	Introduced	Documentation Date
libtap.lib	libtap.h	3.4	12/14/98

# Syntax

void StopTAP(void)

# Explanation

Halts the controller reading. Does not prohibit interrupts.

#### See also

InitTAP()

# Chapter 13: Link Cable Library Table of Contents

# Functions

_comb_control	13-3
AddCOMB	13-6
ChangeClearSIO	13-7
DelCOMB	13-8
Macros	
CombAsyncRequest	13-9
CombBytesRemaining	13-10
CombBytesToRead	13-11
CombBytesToWrite	13-12
CombCancelRead	13-13
CombCancelWrite	13-14
CombControlStatus	13-15
CombCTS	13-16
CombGetBPS	13-17
CombGetMode	13-18
CombGetPacketSize	13-19
CombReset	13-20
CombResetError	13-21
CombResetVBLANK	13-22
CombSetBPS	13-23
CombSetControl	13-24
CombSetMode	13-25
CombSetPacketSize	13-26
CombSetRTS	13-27
CombSioStatus	13-28
CombWaitCallback	13-29

# \_comb\_control

Link cable driver control.

Library	Header File	Introduced	Documentation Date
libcomb.lib	libcomb.h	3.0	12/14/98

# Syntax

long _comb_control(	
<b>u_long</b> cmd	Command
u_long arg	Subcommand
u_long param)	Argument

## Explanation

Offers the same functionality as ioctl() to an SIO device.

All the macros in this chapter are versions of this command.

0       1       Returns the control line status (see Table 13-3)         0       2       Returns the communication mode (see Table 13-4)         0       3       Returns the communication rate in bps         0       4       Returns the "unit-number of characters for receiving"         0       5       Returns the amount of remaining data (bytes) from asynchronous input/output during processing If the param is 0 it is asynchronous write, if 1 it is asynchronous read         0       6       Returns an asynchronous input/output request whether it registered or not If it has been registered, it will return 1. Others will return 0.         1       0       System reserved         1       1       Sets the value of param as the control line status (*2)         1       2       (Reserved)         1       3       Sets the value of param as the communication rate by bps         1       4       Sets the value of param as the "unit-number of characters for receiving"         2       0       Resets the serial controller         Controller status, communication mode and communication speed are saved       2         2       1       Clears the bits related to the driver status error. Includes a function which indicates the completion of the interrupt processing to the driver         2       2       Cancels the asynchronous writing         3       Cancel	cmd	arg	Function	
0       2       Returns the communication mode (see Table 13-4)         0       3       Returns the communication rate in bps         0       4       Returns the "unit-number of characters for receiving"         0       5       Returns the amount of remaining data (bytes) from asynchronous input/output during processing If the param is 0 it is asynchronous write, if 1 it is asynchronous read         0       6       Returns an asynchronous input/output request whether it registered or not If it has been registered, it will return 1. Others will return 0.         1       0       System reserved         1       1       Sets the value of param as the control line status (*2)         1       2       (Reserved)         1       3       Sets the value of param as the communication rate by bps         1       4       Sets the value of param as the "unit-number of characters for receiving"         2       0       Reserved         1       3       Sets the value of param as the communication rate by bps         1       4       Sets the value of param as the communication mode and communication speed are saved         2       0       Resets the serial controller         Controller status, communication mode and communication speed are saved       Clears the bits related to the driver status error. Includes a function which indicates the completion of the interrupt processing to th	0	0	Returns the serial controller status (seeTable 13-2)	
0       3       Returns the communication rate in bps         0       4       Returns the "unit-number of characters for receiving"         0       5       Returns the amount of remaining data (bytes) from asynchronous input/output during processing If the param is 0 it is asynchronous write, if 1 it is asynchronous read         0       6       Returns an asynchronous input/output request whether it registered or not If it has been registered, it will return 1. Others will return 0. If the param is 0, it is asynchronous write, if 1 it is asynchronous read         1       0       System reserved         1       1       Sets the value of param as the control line status (*2)         1       2       (Reserved)         1       3       Sets the value of param as the communication rate by bps         1       4       Sets the value of param as the communication rate by bps         1       4       Sets the value of param as the communication rate by bps         1       4       Sets the value of param as the communication rate by bps         1       4       Sets the value of param as the communication rate by bps         1       4       Sets the serial controller         Controller status, communication mode and communication speed are saved       Communication speed are saved         2       1       Clears the bits related to the driver         2 <td>0</td> <td>1</td> <td colspan="2">Returns the control line status (see Table 13-3)</td>	0	1	Returns the control line status (see Table 13-3)	
0       4       Returns the "unit-number of characters for receiving"         0       5       Returns the amount of remaining data (bytes) from asynchronous input/output during processing If the param is 0 it is asynchronous write, if 1 it is asynchronous read         0       6       Returns an asynchronous input/output request whether it registered or not If it has been registered, it will return 1. Others will return 0. If the param is 0, it is asynchronous write, if 1 it is asynchronous read         1       0       System reserved         1       1       Sets the value of param as the control line status (*2)         1       2       (Reserved)         1       3       Sets the value of param as the communication rate by bps         1       4       Sets the value of param as the communication rate by bps         1       4       Sets the value of param as the "unit-number of characters for receiving"         2       0       Resets the serial controller         2       0       Resets the serial controller         2       1       Clears the bits related to the driver status error. Includes a function which indicates the completion of the interrupt processing to the driver         2       2       2       Cancels the asynchronous writing         3       0       When param is 1 RTS is made 1	0	2	Returns the communication mode (see Table 13-4)	
0       5       Returns the amount of remaining data (bytes) from asynchronous input/output during processing If the param is 0 it is asynchronous write, if 1 it is asynchronous read         0       6       Returns an asynchronous input/output request whether it registered or not If it has been registered, it will return 1. Others will return 0. If the param is 0, it is asynchronous write, if 1 it is asynchronous read         1       0       System reserved         1       1       Sets the value of param as the control line status (*2)         1       2       (Reserved)         1       3       Sets the value of param as the communication rate by bys         1       4       Sets the value of param as the "unit-number of characters for receiving"         2       0       Resets the serial controller         Controller status, communication mode and communication speed are saved       Controller status, communication mode and communication speed are saved         2       1       Clears the bits related to the driver status error. Includes a function which indicates the completion of the interrupt processing to the driver         2       2       Cancels the asynchronous writing         3       0       When param is 1 RTS is made 1	0	3	Returns the communication rate in bps	
asynchronous input/output during processing         If the param is 0 it is asynchronous write, if 1 it is asynchronous read         0       6         Returns an asynchronous input/output request whether it registered or not         If it has been registered, it will return 1. Others will return 0.         If the param is 0, it is asynchronous write, if 1 it is asynchronous read         1       0         System reserved         1       1         2       (Reserved)         1       3         Sets the value of param as the control line status (*2)         1       2         1       3         Sets the value of param as the communication rate by bps         1       4         Sets the value of param as the "unit-number of characters for receiving"         2       0         Resets the serial controller         Controller status, communication mode and communication speed are saved         2       1         2       1         Clears the bits related to the driver status error. Includes a function which indicates the completion of the interrupt processing to the driver         2       2         3       Cancels the asynchronous writing         3       0	0	4	Returns the "unit-number of characters for receiving"	
asynchronous read06Returns an asynchronous input/output request whether it registered or not If it has been registered, it will return 1. Others will return 0. If the param is 0, it is asynchronous write, if 1 it is asynchronous read10System reserved11Sets the value of param as the control line status (*2)12(Reserved)13Sets the value of param as the communication rate by bps14Sets the value of param as the "unit-number of characters for receiving"20Resets the serial controller Controller status, communication mode and communication speed are saved21Clears the bits related to the driver status error. Includes a function which indicates the completion of the interrupt processing to the driver22Cancels the asynchronous writing30When param is 1 RTS is made 1	0	5		
whether it registered or notIf it has been registered, it will return 1. Others will return 0.If the param is 0, it is asynchronous write, if 1 it is asynchronous read10System reserved112(Reserved)133Sets the value of param as the control line status (*2) bps144Sets the value of param as the communication rate by bps20Resets the value of param as the "unit-number of characters for receiving"20212121223Cancels the asynchronous writing3030				
return 0.If the param is 0, it is asynchronous write, if 1 it is asynchronous read10System reserved11Sets the value of param as the control line status (*2)12(Reserved)13Sets the value of param as the communication rate by bps14Sets the value of param as the "unit-number of characters for receiving"20Resets the serial controller Controller status, communication mode and communication speed are saved21Clears the bits related to the driver status error. Includes a function which indicates the completion of the interrupt processing to the driver22Cancels the asynchronous writing30When param is 1 RTS is made 1	0	6		
asynchronous read10System reserved11Sets the value of param as the control line status (*2)12(Reserved)13Sets the value of param as the communication rate by bps14Sets the value of param as the "unit-number of characters for receiving"20Resets the serial controller Controller status, communication mode and communication speed are saved21Clears the bits related to the driver status error. Includes a function which indicates the completion of the interrupt processing to the driver222Cancels the asynchronous writing30When param is 1 RTS is made 1				
11Sets the value of param as the control line status (*2)12(Reserved)13Sets the value of param as the communication rate by bps14Sets the value of param as the "unit-number of characters for receiving"20Resets the serial controller Controller status, communication mode and communication speed are saved21Clears the bits related to the driver status error. Includes a function which indicates the completion of the interrupt processing to the driver22Cancels the asynchronous writing30When param is 1 RTS is made 1				
12(Reserved)13Sets the value of param as the communication rate by bps14Sets the value of param as the "unit-number of characters for receiving"20Resets the serial controller Controller status, communication mode and communication speed are saved21Clears the bits related to the driver status error. Includes a function which indicates the completion of the interrupt processing to the driver22Cancels the asynchronous writing30When param is 1 RTS is made 1	1	0	System reserved	
13Sets the value of param as the communication rate by bps14Sets the value of param as the "unit-number of characters for receiving"20Resets the serial controller Controller status, communication mode and communication speed are saved21Clears the bits related to the driver status error. Includes a function which indicates the completion of the interrupt processing to the driver2223Cancels the asynchronous reading30When param is 1 RTS is made 1	1	1	Sets the value of param as the control line status (*2)	
bps14Sets the value of param as the "unit-number of characters for receiving"20Resets the serial controller Controller status, communication mode and communication speed are saved21Clears the bits related to the driver status error. Includes a function which indicates the completion of the interrupt processing to the driver22Cancels the asynchronous writing23Cancels the asynchronous reading30When param is 1 RTS is made 1	1	2	(Reserved)	
20Resets the serial controller Controller status, communication mode and communication speed are saved21Clears the bits related to the driver status error. Includes a function which indicates the completion of the interrupt processing to the driver22Cancels the asynchronous writing23Cancels the asynchronous reading30When param is 1 RTS is made 1	1	3	•	
Controller status, communication mode and communication speed are saved 1 Clears the bits related to the driver status error. Includes a function which indicates the completion of the interrupt processing to the driver 2 2 2 Cancels the asynchronous writing 3 0 When param is 1 RTS is made 1	1	4		
21Clears the bits related to the driver status error. Includes a function which indicates the completion of the interrupt processing to the driver22Cancels the asynchronous writing23Cancels the asynchronous reading30When param is 1 RTS is made 1	2	0	Resets the serial controller	
Includes a function which indicates the completion of the interrupt processing to the driver22223Cancels the asynchronous writing Cancels the asynchronous reading30When param is 1 RTS is made 1				
23Cancels the asynchronous reading30When param is 1 RTS is made 1	2	1	Includes a function which indicates the completion of	
3 0 When param is 1 RTS is made 1	2	2		
	2	3	· · ·	
When param is 0, RTS is made 0	3	0	When param is 1 RTS is made 1	
			When param is 0, RTS is made 0	

Table 13-1: \_comb\_control() Command Summary

#### 13-4 Link Cable Library Functions

cmd	arg	Function
3	1	If (CTS==1) 1 is returned, the others return 0
4	0	The param value is considered to be the pointer to the function and is registered as the pointer to the wait callback function
		The callback function pointer values up to that point are returned

## Table 13-2: Driver Status

bit	Contents	
31-10	Undefined	
9	1: Interrupt is ON	
8	1: CTS is ON	
7	1: DSR is ON	
6	Undefined	
5	1: Frame error occurrence	
4	1: Overrun error occurrence	
3	1: Parity error occurrence	
2	1: No sending data	
1	1: Possible to read the receiving data	
0	1: Possible to write the sending data	

#### Table 13-3: Control Line Status

bit	Contents
31-2	Undefined
1	1: RTS is ON
0	1: DTR is ON

bit	Contents	
31-8	Undefined	
7,6	Stop bit length	
	01:1	
	10:1.5	
	11:2	
5	Parity check(2) 1: odd number 0: even number	
4	Parity check(1) 1: enabled	
3,2	Character length	
	00:5 bits	
	01:6	
	10:7	
	11:8	
1	1 at all times	
0	0 at all times	

#### Table 13-4: Communication Mode

# **Return value**

Depends on the control command *cmd*.

## See also

# AddCOMB

Initialize link cable driver.

Library	Header File	Introduced	Documentation Date
libcomb.lib	libcomb.h	3.0	12/14/98

# Syntax

void AddCOMB(void)

# Explanation

Initializes the link cable driver.

#### See also

DelCOMB()

# ChangeClearSIO

Clear interrupt from expanded SIO in the driver.

Library	Header File	Introduced	Documentation Date
libcomb.lib	libcomb.h	3.0	12/14/98

#### Syntax

void ChangeClearSIO( long val)

Interrupt cause clear flag

# Explanation

If *val* is non-0, an interrupt from an expansion SIO in the driver is cleared. This is used only when other expansion SIO drivers are also present.

#### See also

# DelCOMB

Remove link cable driver from kernel.

Library	Header File	Introduced	Documentation Date
libcomb.lib	libcomb.h	3.0	12/14/98

# Syntax

void DelCOMB(void)

## Explanation

Removes link cable driver from kernel.

#### See also

AddCOMB()

# CombAsyncRequest

Get asynchronous communication request status.

Library	Header File	Introduced	Documentation Date
libcomb.lib	libcomb.h	4.2	12/14/98

#### Syntax

## long CombAsyncRequest(

long param)

0: asynchronous write, 1: asynchronous read

#### Explanation

Determines whether an asynchronous input/output request has been made.

This macro is quivalent to \_comb\_control (0, 6, param).

# **Return value**

1 if request has been made; 0 otherwise.

#### See also

# CombBytesRemaining

Get remaining transmit or receive data.

Library	Header File	Introduced	Documentation Date
libcomb.lib	libcomb.h	4.2	12/14/98

#### **Syntax**

long CombBytesRemaining( long param)

0: asynchronous write, 1: asynchronous read

#### Explanation

Gets the remaining data count from the asynchronous read or asynchronous write being processed.

This macro is equivalent to \_comb\_control (0, 5, param).

#### **Return value**

The number of bytes remaining.

#### See also

\_comb\_control()

# CombBytesToRead

Get number of bytes left to receive.

Library	Header File	Introduced	Documentation Date
libcomb.lib	libcomb.h	4.2	12/14/98

## Syntax

long CombBytesToRead(void)

#### Explanation

Obtains the number of bytes left in the current asynchronous read operation.

This macro is equivalent to \_comb\_control (0, 5, 1).

## **Return value**

The number of bytes remaining.

#### See also

\_comb\_control()

# CombBytesToWrite

Get number of bytes left to send.

Library	Header File	Introduced	Documentation Date
libcomb.lib	libcomb.h	4.2	12/14/98

## Syntax

long CombBytesToWrite(void)

#### Explanation

Obtains the number of bytes remaining in the current asynchronous write operation.

This macro is equivalent to \_comb\_control (0, 5, 0).

## **Return value**

The number of bytes remaining.

#### See also

\_comb\_control()

### CombCancelRead

Cancel asynchronous read.

Library	Header File	Introduced	Documentation Date
libcomb.lib	libcomb.h	4.2	12/14/98

### Syntax

long CombCancelRead(void)

### Explanation

Cancels current asynchronous read operation.

This macro is equivalent to \_comb\_control (2, 3, 0).

### **Return value**

0.

### See also

### CombCancelWrite

Cancel asynchronous write.

Library	Header File	Introduced	Documentation Date
libcomb.lib	libcomb.h	4.2	12/14/98

### **Syntax**

long CombCancelWrite(void)

### Explanation

Cancels current asynchronous write operation.

This macro is equivalent to \_comb\_control (2, 2, 0).

### Return value

0.

### See also

### CombControlStatus

Get control line status.

Library	Header File	Introduced	Documentation Date
libcomb.lib	libcomb.h	4.2	12/14/98

### Syntax

long CombControlStatus(void)

### Explanation

Obtains the control line status.

This macro is equivalent to \_comb\_control (0, 1, 0).

### **Return value**

The control line status. Bit fields are as follows:

#### Table 13-5: Control Line Status

bit	Contents	
31-2	undefined	
1	1: RTS on	
0	1: DTR on	

#### See also

### CombCTS

Get status of CTS signal.

Library	Header File	Introduced	Documentation Date
libcomb.lib	libcomb.h	4.2	12/14/98

### Syntax

long CombCTS(void)

### Explanation

Obtains the state of the serial controller CTS bit.

This macro is equivalent to \_comb\_control (3, 1, 0).

### **Return value**

1 if CTS is 1; 0 otherwise.

### See also

### CombGetBPS

Get communication speed.

Library	Header File	Introduced	Documentation Date
libcomb.lib	libcomb.h	4.2	12/14/98

### Syntax

long CombGetBPS(void)

### Explanation

Obtains the communication speed (in bps).

This macro is equivalent to \_comb\_control (0, 3, 0).

### **Return value**

The communication speed (in bps).

### See also

### CombGetMode

Get communication mode.

Library	Header File	Introduced	Documentation Date
libcomb.lib	libcomb.h	4.2	12/14/98

### Syntax

long CombGetMode(void)

#### Explanation

Obtains the communication mode.

This macro is equivalent to \_comb\_control (0, 2, 0).

### **Return value**

The communication mode.

### Table 13-6: Communication Mode

bit	Contents
31-8	undefined
7,6	stop bit length
	01: 1
	10: 1.5
	11:2
5	parity2 1:odd 0:even
4	parity1 1:enabled
3,2	character length
	00: 5 bits
	01:6
	10: 7
	11:8
1	always 1
0	always 0

#### See also

### CombGetPacketSize

Get receive packet size.

Library	Header File	Introduced	Documentation Date
libcomb.lib	libcomb.h	4.2	12/14/98

### Syntax

long CombGetPacketSize(void)

### Explanation

Obtains the receive packet size.

This macro is equivalent to \_comb\_control (0, 4, 0).

### **Return value**

The receive packet size.

### See also

### CombReset

Initialize the serial controller.

Library	Header File	Introduced	Documentation Date
libcomb.lib	libcomb.h	4.2	12/14/98

### Syntax

long CombReset(void)

### Explanation

Initializes the serial controller. Controller status, communication mode and communication speed remain unchanged.

This macro is equivalent to \_comb\_control (2, 0, 0).

### **Return value**

0.

### See also

### CombResetError

Initialize error flags.

Library	Header File	Introduced	Documentation Date
libcomb.lib	libcomb.h	4.2	12/14/98

### Syntax

long CombResetError(void)

### Explanation

Clears error-related bits from driver status.

This macro is equivalent to \_comb\_control (2, 1, 0).

### Return value

0.

### See also

### CombResetVBLANK

Reset vertical blanking signal.

Library	Header File	Introduced	Documentation Date
libcomb.lib	libcomb.h	4.2	12/14/98

### Syntax

long CombResetVBLANK(void)

### Explanation

Resets the vertical blanking signal.

This macro is equivalent to \_comb\_control (5, 0, 0).

### Return value

0.

### See also

### **CombSetBPS**

Set communication speed.

Library	Header File	Introduced	Documentation Date
libcomb.lib	libcomb.h	4.2	12/14/98

### Syntax

### long CombSetBPS( long bps)

Communication speed (in bps)

### Explanation

Sets the communication speed. *bps* must be in the range 9600 - 2073600 and evenly divisible into 2073600. If asynchronous write is used, the maximum communication speed is 57600 bps.

This macro is equivalent to \_comb\_control (1, 3, bps).

### **Return value**

0.

### See also

### CombSetControl

Set control line status.

Library	Header File	Introduced	Documentation Date
libcomb.lib	libcomb.h	4.2	12/14/98

### Syntax

long CombSetControl(long val)Control line status

### Explanation

Sets the control line status.

#### Table 13-7: Control Line Status

bit	Contents
31-2	unused
1	1: RTS on
0	1: DTR on

This macro is equivalent to \_comb\_control (1, 1, val).

### **Return value**

0.

### See also

### **CombSetMode**

Set communication mode.

Library	Header File	Introduced	Documentation Date
libcomb.lib	libcomb.h	4.2	12/14/98

### Syntax

### long CombSetMode( long mode)

Communication mode

### Explanation

Sets the communication mode.

This macro is equivalent to \_comb\_control (1, 2, mode).

#### Table 13-8: Communication Mode

bit	Contents
31-8	Unused
7,6	stop bit length
	01: 1
	10: 1.5
	11:2
5	Parity2 1: odd 0: even
4	Parity1 1: enabled
3,2	Character length
	00: 5 bits
	01:6
	10: 7
	11:8
1	Always 1
0	Always 0

### Return value

0.

### See also

### CombSetPacketSize

Set receive packet size.

Library	Header File	Introduced	Documentation Date
libcomb.lib	libcomb.h	4.2	12/14/98

### Syntax

long CombSetPacketSize(long size)Packet size (1, 2, 4, or 8)

### Explanation

Sets the receive packet size, which sets the byte count used for generating interrupts in asynchronous communication. For example, if the receive packet size is set to 4, the serial controller generates an interrupt after every four bytes of data received. A large packet size lowers the frequency of interrupts, thus improving overall system performance.

**Note:** When sending data asynchronously, the packet size must be set to 1, since only 1 byte can be sent at a time.

This macro is equivalent to \_comb\_control (1, 4, size).

### **Return value**

0.

#### See also

### CombSetRTS

Set RTS signal.

Library	Header File	Introduced	Documentation Date
libcomb.lib	libcomb.h	4.2	12/14/98

### Syntax

long CombSetRTS(void)

### Explanation

Sets the RTS bit in control line status to 1.

This macro is equivalent to \_comb\_control (3, 0, 1).

### Return value

0.

### See also

### **CombSioStatus**

Get serial controller status.

Library	Header File	Introduced	Documentation Date
libcomb.lib	libcomb.h	4.2	12/14/98

### Syntax

long CombSioStatus(void)

### Explanation

Obtains serial controller status.

This macro is equivalent to \_comb\_control (0, 0, 0).

### **Return value**

The serial controller status. Bit fields are:

### Table 13-9: Serial Controller Status

Bit	Contents
31-10	undefined
9	1: interrupts on
8	1: CTS is on
7	1: DSR is on
6	undefined
5	1:frame error generated
4	1:overrun error generated
3	1:parity error generated
2	1:no data to transmit
1	1:receive data available
0	1:transmit data available

### See also

### CombWaitCallback

Set wait callback function.

Library	Header File	Introduced	Documentation Date
libcomb.lib	libcomb.h	4.2	12/14/98

### Syntax

long CombWaitCallback(
long func)

Pointer to the wait callback function

### Explanation

The value of *func* is entered as a pointer to the wait callback function.

This macro is equivalent to \_comb\_control (4, 0, func).

### **Return value**

The value of the previous callback function.

### See also

13-30 Link Cable Library Macros

# Chapter 14: Extended Sound Library Table of Contents

ProgAtr14SndRegisterAttr14SndVoiceStats14SndVolume14SndVolume214VabHdr14VagAtr14SsFCALL14Functions
SndVoiceStats14SndVolume14SndVolume214VabHdr14VagAtr14SsFCALL14
SndVolume14SndVolume214VabHdr14VagAtr14SsFCALL14
SndVolume214VabHdr14VagAtr14SsFCALL14
VabHdr14-'VagAtr14-'_SsFCALL14-'
VagAtr 14- _SsFCALL 14-
_SSFCALL 14-1
Functions
dmy_Ss 14-1
SsAllocateVoices 14-1
SsBlockVoiceAllocation 14-
SsChannelMute 14-1
SsEnd 14-
SsGetActualProgFromProg 14-
SsGetChannelMute 14-2
SsGetCurrentPoint 14-2
SsGetMute 14-2
SsGetMVol 14-2
SsGetNck, SsSetNck, SsSetNoiseOff, SsSetNoiseOn 14-2
SsGetRVol 14-2
SsGetSerialAttr 14-2
SsGetSerialVol 14-2
SsGetVoiceMask 14-2
Sslnit 14-2
SsInitHot 14-3
SsisEos 14-3
SsPitchFromNote 14-3
SsPlayBack 14-3
SsQueueKeyOn 14-3 SsQueueRegisters 14-3
SsQueueRegisters 14-3 SsQueueReverb 14-3
Ssqueueneverb 14 Ssquit 14
Ssource 14-
SsSepOpen 14-
SsSepOpenJ 14
SsSepPause 14
SsSepPlay 14-
SsSepReplay 14-
SsSepSetAccelerando 14-
SsSepSetCrescendo 14-4
SsSepSetDecrescendo 14-4
SsSepSetRitardando 14-2
SsSepSetVol 14-2
SsSepStop 14-5
SsSeqCalledTbyT 14-5
SsSeqClose 14-6
SsSeqGetVol 14-5
SsSeqOpen 14-6
SsSeqOpenJ 14-5
SsSeqPause 14-5
SsSeqPlay 14-8

SsSeqPlayPtoP	14-58
	14-59
SsSeqReplay	
SsSeqSetAccelerando	14-60
SsSeqSetCrescendo	14-61
SsSeqSetDecrescendo	14-62
SsSeqSetNext	14-63
SsSeqSetRitardando	14-64
SsSeqSetVol	14-65
SsSeqSkip	14-66
SsSeqStop	14-67
SsSetAutoKeyOffMode	14-68
SsSetCurrentPoint	14-69
SsSetLoop	14-70
SsSetMarkCallback	14-71
SsSetMono	14-72
SsSetMute	14-73
SsSetMVol	14-74
SsSetNext	14-75
SsSetReservedVoice	14-76
SsSetRVol	14-77
SsSetSerialAttr	14-78
SsSetSerialVol	14-79
SsSetStereo	14-80
SsSetTableSize	14-81
	14-82
SsSetTempo	
SsSetTickCallback	14-83
SsSetTickMode	14-84
SsSetVoiceMask	14-85
SsSetVoiceSettings	14-86
SsStart	14-87
SsStart2	14-88
SsUnBlockVoiceAllocation	14-89
SsUtAllKeyOff	14-90
SsUtAutoPan	14-91
SsUtAutoVol	14-92
SsUtChangeADSR	14-93
SsUtChangePitch	14-94
SsUtFlush	14-95
SsUtGetDetWol	14-96
SsUtGetProgAtr	14-97
SsUtGetReverbType	14-98
SsUtGetVabHdr	14-99
SsUtGetVagAddr	14-100
SsUtGetVagAddrFromTone	14-101
SsUtGetVagAtr	14-102
SsUtGetVBaddrInSB	14-103
SsUtGetVVol	14-104
SsUtKeyOff	14-105
SsUtKeyOffV	14-106
SsUtKeyOn	14-107
	14-107
SsUtKeyOnV	
SsUtPitchBend	14-109
SsUtReverbOff	14-110
SsUtReverbOn	14-111
SsUtSetDetVVol	14-112
SsUtSetProgAtr	14-113
SsUtSetReverbDelay	14-114

SsUtSetReverbDepth	14-115
SsUtSetReverbFeedback	14-116
SsUtSetReverbType	14-117
SsUtSetVabHdr	14-118
SsUtSetVagAtr	14-119
SsUtSetVVol	14-120
SsVabClose	14-121
SsVabFakeBody	14-122
SsVabFakeHead	14-123
SsVabOpen	14-124
SsVabOpenHead	14-125
SsVabOpenHeadSticky	14-126
SsVabTransBody	14-127
SsVabTransBodyPartly	14-128
SsVabTransCompleted	14-129
SsVabTransfer	14-130
SsVoiceCheck	14-131
SsVoKeyOff	14-132
SsVoKeyOn	14-133

14-4

## ProgAtr

Program header.

Library	Header File	Introduced	Documentation Date
libsnd.lib	libsnd.h	2.x	12/14/98

### Structure

typedef	struct	ProgAtr	{
---------	--------	---------	---

<b>u_char</b> tones;	Number of VAG attribute sets contained in the program
u_char mvol;	Master volume for the program
<b>u_char</b> prior;	Program priority (0-15)
<b>u_char</b> mode;	Sound source mode
u_char mpan;	Program pan
char reserved0;	Reserved by the system
short attr;	Program attribute
u_long reserved1;	Reserved by the system
u_long reserved2;	Reserved by the system
-	

};

See also

### **SndRegisterAttr**

SPU register attributes.

Library	Header File	Introduced	Documentation Date
libsnd.lib	libsnd.h	4.1	12/14/98

### Structure

struct SndRegisterAttr {	
SndVolume2 volume;	Volume data for left and right channels
short pitch;	Pitch rate at which to play back waveform data
short mask;	Bitfield designating which attributes to set
short addr;	Waveform data start address
short adsr1;	Bitfield for setting adsr information (see Explanation)
short adsr2;	Bitfield for setting adsr information (see Explanation)
<pre>} SndRegisterAttr;</pre>	

### Explanation

This structure is used in the function SsQueueRegisters() to set SPU voice information.

adsr1:

	15	14				9	8			5	4			0
	ar_m			ar		 		С	l Ir				sl	
ar_m: ar: dr: sl:		at de	tack rate tack rate ecay rate ustain lev	e e	de 0 =	= linear	, 1 = e	xpone	ntial					

adsr2:

	15	14	13	12				6	5	4				0
	sr_m	sr_s				sr	 		rr_m		 	rr		
sr_m: sr_s: sr: rr_m:		sust	ain rat	e mode e sign e mode		0 =   sust 0 =	oositive ain rate	1 = exp	negativ	e		•		<b>,</b>

### Note: Bit 13 is unused

### See also

SndVoiceStats(), SndVolume2(), SsAllocateVoices(), SsBlockVoiceAllocation(), SsGetActualProgFromProg(), SsPitchFromNote(), SsQueueKeyOn(), SsQueueRegisters(), SsQueueReverb(), SsSetVoiceSettings(), SsUnBlockVoiceAllocation(), SsVoiceCheck()

### **SndVoiceStats**

Internal libsnd voice variables.

Library	Header File	Introduced	Documentation Date
libsnd.lib	libsnd.h	4.1	12/14/98

### Structure

struct SndVoiceStats {	
short vagld;	VAG number pointed to by tone information (1-254)
short vabld;	VAB number containing tone information (0-15)
u_short pitch;	Playback rate of voice
short vol;	Volume of voice (0-127). Not valid for 3D sound input
char pan;	Voice pan (0-127; 0 = left, $64$ = center, $127$ = right) . Not valid for 3D sound input
short note;	Note at which tone information keyed on
short tone;	Tone number (0-15)
<pre>short prog_num;</pre>	Program number containing tone information (0-127)
<pre>short prog_actual;</pre>	The "real" program number within which the tone information resides.
<pre>} SndVoiceStats;</pre>	

### Explanation

This structure is used to fill the internal libsnd voice structures in the function SsSetVoiceSettings().

*prog\_actual* is only incremented by valid programs (programs containing one or more tones) and so may differ from *prog\_num*. Example: In a VAB with valid programs 0-10 and 100-127, the *prog\_num* of program 127 = 127, while the *prog\_actual* of program 127 = 38. Used to calculate offset in VAB header of tone information.

### See also

SndRegisterAttr(), SndVolume2(), SsAllocateVoices(), SsBlockVoiceAllocation(), SsGetActualProgFromProg(), SsPitchFromNote(), SsQueueKeyOn(), SsQueueRegisters(), SsQueueReverb(), SsSetVoiceSettings(), SsUnBlockVoiceAllocation(), SsVoiceCheck()

### SndVolume

Volume.

Library	Header File	Introduced	Documentation Date
libsnd.lib	libsnd.h	2.x	12/14/98

### Structure

typedef struct
SndVolume {

Snavolum	e

u_short left;	L channel volume value, 0 - 127
u_short right;	R channel volume value, 0 - 127
};	
0	

See also

### SndVolume2

Volume-greater range.

Library	Header File	Introduced	Documentation Date
libsnd.lib	libsnd.h	4.1	12/14/98

### Structure

struct SndVolume2 {	
short left;	Left volume value, -0x4000 ~ 0x3fff
short right;	Right volume value, -0x4000 ~ 0x3fff
<pre>} SndVolume2;</pre>	

### Explanation

This structure allows for a greater range of volume inputs, including negative volumes, when used with the libsnd keyon emulation series: SsBlockVoiceAllocation() -> SsAllocateVoices() -> SsSetVoiceSettings() -> SsQueueRegisters() -> SsQueueKeyOn() -> SsQueueReverb() -> SsUnBlockVoiceAllocation().

#### See also

SndRegisterAttr(), SndVoiceStats(), SsAllocateVoices(), SsBlockVoiceAllocation(), SsGetActualProgFromProg(), SsPitchFromNote(), SsQueueKeyOn(), SsQueueRegisters(), SsQueueReverb(), SsSetVoiceSettings(), SsUnBlockVoiceAllocation(), SsVoiceCheck()

### VabHdr

Bank header.

Library	Header File	Introduced	Documentation Date
libsnd.lib	libsnd.h	2.x	12/14/98

### Structure

typedef struct VabHdr {	
long form;	Format name (always 'VABp')
long ver;	Format version number
long id;	Bank (VAB) number
u_long fsize;	Bank file size
u_short reserved0;	Reserved by the system
<b>u_short</b> <i>ps;</i>	Total number of programs contained in the bank
<b>u_short</b> <i>ts;</i>	Total number of tones contained in the bank
u_short vs;	Number of VAGs contained in the bank
<b>u_char</b> <i>mvol;</i>	Master volume
u_char pan;	Master pan level
u_char attr1;	Bank attribute 1 that can be defined by the user
u_char attr2;	Bank attribute 2 that can be defined by the user
u_long reserved1;	Reserved by the system
<b>1.</b>	

### };

### Explanation

The VAB bank header contains information, such as sound source data set size and sound source numerals, that is used at the time of execution.

When SsVabOpenHead() is called, it is read by the system and wave form data is generated in the SPU's local memory. Also, volume setting and panning setting are referred at the time of voice allocation.

Information about VAB, the program and each VAG header can change at the time of execution by the user, and the attribute value is reflected in the voice application after the next KEY ON.

### See also

## VagAtr

Waveform header.

Library	Header File	Introduced	Documentation Date
libsnd.lib	libsnd.h	2.x	12/14/98

### Structure

typ	edef struct VagAtr {	
	u_char prior;	Priority (0-15)
	u_char mode;	Sound source mode (Bit values 0: normal, 4: reverb)
	u_char vol;	Volume (0-127, 0:min, 127:max)
	u_char pan;	Pan pot (0-127, 0:left, 63:center, 127:right)
	u_char center;	Center note (0-127)
	u_char shift;	Pitch correction (0-127, in cents) (center note fine tune)
	u_char min;	Minimum note limit
	u_char <i>max;</i>	Maximum note limit
	u_char vibW;	Vibrato width (0-127 over one octave) (not implemented)
	<b>u_char</b> vibT;	Period of vibrato cycle (in ticks) (not implemented)
	u_char porW;	Portamento width (not implemented)
	u_char porT;	Period of portamento duration (in ticks) (not implemented)
	u_char pbmin;	Minimum pitch bend limit
	u_char pbmax;	Maximum pitch bend limit
	u_char reserved1;	Reserved by the system
	u_char reserved2;	Reserved by the system
	u_short adsr1;	Set ADSR value 1
	u_short adsr2;	Set ADSR value 2
	short prog;	Master program containing the VAG attribute
	short vag;	VAG's ID number utilized by the VAG attribute
	<pre>short reserved[4];</pre>	Reserved by the system
ι.		

};

See also

### \_SsFCALL

Function table type referenced in SsSeqOpenJ() and SsSepOpenJ().

Library	Header File	Introduced	Documentation Date
libsnd.lib	libsnd.h	3.6	12/14/98

### Structure

### typedef struct {

void (\*noteon) (); void (\*programchange) (); void (\*pitchbend) (); void (\*metaevent) (); void (\*control[13]) (); void (\*ccentry[20]) ();

### }\_SsFCALL;

### Members

All members hold pointers to low-level MIDI functions.

### Table 14-1

	Member	Pointer to	
-	noteon	_SsNoteOn	
	programchange	_SsSetProgramChange	
	pitchbend	_SsSetPitchBend	
	metaevent	_SsGetMetaEvent	
	control [CC_NUMBER]	_SsSetControlChange	Specified when using Control Change
	control [CC_BANKCHANGE]	_SsContBankChange	Control Change#1 (Bank Change)
	control [CC_DATAENTRY]	_SsContDataEntry	Control Change #6 (Data Entry)
	control [CC_MAINVOL]	_SsContMainVol	Control Change #7 (Main Volume)
	control [CC_PANPOT]	_SsContPanpot	Control Change #10 (Pan Pot)
	control [CC_EXPRESSION]	_SsContExpression	Control Change #11 (Expression)
	control [CC_DAMPER]	_SsContDamper	Control Change #64 (Damper pedal)
	control [CC_NRPN1]	_SsContNrpn1	Control Change #98 (NRPN)
	control [CC_NRPN2]	_SsContNrpn2	Control Change #99 (NRPN)
	control [CC_RPN1]	_SsContRpn1	Control Change #100 (RPN)
	control [CC_RPN2]	_SsContRpn2	Control Change #101 (RPN)
	control [CC_EXTERNAL]	_SsContExternal	Control Change #91 (External Effect Depth)
	control [CC_RESETALL]	_SsContResetAll	Control Change #121 (Reset All)

Member	Pointer to	
ccentry [DE_PRIORITY]	_SsSetNrpnVabAttr0	priority
ccentry [DE_MODE]	_SsSetNrpnVabAttr1	mode
ccentry [DE_LIMITL]	_SsSetNrpnVabAttr2	limit low
ccentry [DE_LIMITH]	_SsSetNrpnVabAttr3	limit high
ccentry [DE_ADSR_AR_L]	_SsSetNrpnVabAttr4	ADSR (AR-L)
ccentry [DE_ADSR_AR_E]	_SsSetNrpnVabAttr5	ADSR (AR-E)
ccentry [DE_ADSR_DR]	_SsSetNrpnVabAttr6	ADSR (DR)
ccentry [DE_ADSR_SL]	_SsSetNrpnVabAttr7	ADSR (SL)
ccentry [DE_ADSR_SR_L]	_SsSetNrpnVabAttr8	ADSR (SR-L)
ccentry [DE_ADSR_SR_E]	_SsSetNrpnVabAttr9	ADSR (SR-E)
ccentry [DE_ADSR_RR_L]	_SsSetNrpnVabAttr10	ADSR (RR-L)
ccentry [DE_ADSR_RR_E]	_SsSetNrpnVabAttr11	ADSR (RR-E)
ccentry [DE_ADSR_SR]	_SsSetNrpnVabAttr12	ADSR (SR)
ccentry [DE_VIB_TIME]	_SsSetNrpnVabAttr13	vibrate time (no support)
ccentry [DE_PORTA_DEPTH]	_SsSetNrpnVabAttr14	portamento depth (no support)
ccentry [DE_REV_TYPE]	_SsSetNrpnVabAttr15	reverb type
ccentry [DE_REV_DEPTH]	_SsSetNrpnVabAttr16	reverb depth
ccentry [DE_ECHO_FB]	_SsSetNrpnVabAttr17	echo feedback
ccentry	_SsSetNrpnVabAttr18	echo delay
[DE_ECHO_DELAY]	_030611111110	GUNU UCIAY
ccentry [DE_DELAY]	_SsSetNrpnVabAttr19	delay time

### Explanation

The functions SsSeqPlay() and SsSepPlay() analyze the MIDI status data and call low-level functions. When calling SsSeqOpen() or SsSepOpen(), all the low-level functions are linked in, even though an application won't necessarily use them all.

The new functions SsSeqOpenJ() and SsSepOpenJ() have been added to replace SsSeqOpen() and SsSepOpen() respectively. With these functions, all the low-level functions are in a jump table, so the user can select only the desired function groups. Unnecessary functions aren't linked, so code size is reduced.

The \_SsFCALL structure defines this function table. Low-level functions that have pointers assigned to them are linked in. Low-level functions can be eliminated by not setting the member.

To determine which functions will be called by a MIDI sequence, you can use a test program. This is necessary because, ilf a MIDI sequence calls a low-level function which hasn't been linked in, a BUS ERROR results. Set all pointers for low-level functions to the correspondingly named dmy\_Ss...() function. Each low-level function called by the MIDI sequence outputs a message via printf().

SsFCALL is the name of the actual libsnd variable that must be used by the programmers to link the low-level MIDI functions.

#### See also

dmy\_Ss...(), SsSeqOpenJ(), SsSepOpenJ()

### dmy\_Ss...

Test function for low-level MIDI jump table.

Library	Header File	Introduced	Documentation Date
libsnd.lib	libsnd.h	3.6	12/14/98

### Syntax

void dmy\_Ss...(void)

### Explanation

Hook these dummy functions into the libsnd variable SsFCALL (structure type \_SsFCALL).

Ex: SsFCALL.noteon = (void (\*)()) dmy\_Ss\_NoteOn();

When these functions are called for the first time, the name of the low-level MIDI function is output by printf(). After all of the low-level MIDI functions that need to be called by your program have been determined, replace the registered dmy\_Ss...() calls with the appropriate \_Ss\_...() calls. Unused dmy\_Ss...() should be deleted.

This function is provided for debugging.

### See also

### **SsAllocateVoices**

Compare priorities of a number of voices and allocate them where possible.

Library	Header File	Introduced	Documentation Date
libsnd.lib	libsnd.h	4.1	12/14/98

### Syntax

long SsAllocatevoices(	
u_char voices,	The desired number of voices required to be keyed on simultaneously
<b>u_char</b> priority <b>)</b>	Priority of the desired voices
	Range: 0-127, with 0 being lowest priority and 127 being highest priority

### Explanation

Emulates the libsnd voice allocation system, but allows more than one voice to be allocated simultaneously. Searches through all 24 SPU voices for SPU voices in the state SPU\_OFF, ENV\_OFF (that is, SPU voices which are not currently sounding). If there are fewer SPU voices in a state of SPU\_OFF, ENV\_OFF than the total number of desired *voices*, the levels of voice priority are compared, and the lowest priority SPU voice number is allocated for the desired *voices* (if the lowest priority is less than the value set in *priority*).

Where the priorities are equivalent, the SPU voice number with the lowest envelope is allocated to the desired *voices*.

Where the priorities and envelope size are the same, the oldest SPU voices are allocated to the desired *voices*.

This function should only be used as part of the series: SsBlockVoiceAllocation() -> SsAllocateVoices()-> SsSetVoiceSettings()-> SsQueueRegisters()-> SsQueueKeyOn()-> SsQueueReverb() -> SsUnBlockVoiceAllocation()

### **Return value**

A bifield specifying which voices were allocated for key on. To determine if a voice was allocated, AND the return value with the mask for a particular voice (SPU\_00CH ...SPU\_23CH). If the value is non-zero, the voice was allocated.

### See also

SndRegisterAttr(), SndVoiceStats(), SndVolume2(), SsBlockVoiceAllocation(), SsGetActualProgFromProg(), SsPitchFromNote(), SsQueueKeyOn(), SsQueueRegisters(), SsQueueReverb(), SsSetVoiceSettings(), SsUnBlockVoiceAllocation(), SsVoiceCheck()

### **SsBlockVoiceAllocation**

Block voice allocation system used by SsUtKeyOn(), SsUtKeyOnV(), and MIDI key on commands.

Library	Header File	Introduced	Documentation Date
libsnd.lib	libsnd.h	4.1	12/14/98

### Syntax

char SsBlockVoiceAllocation(void)

#### Explanation

Blocks the voice allocation system for libsnd functions SsUtKeyOn() and SsUtKeyOnV(). Once this function is called, those functions will return -1. MIDI key on commands are also blocked until SsUnBlockVoiceAllocation() is called, in order to ensure proper key on.

The time spent until SsUnBlockVoiceAllocation() should be short, in order to reduce missed key on commands.

This function should only be used as part of the series: SsBlockVoiceAllocation() -> SsAllocateVoices()-> SsSetVoiceSettings()-> SsQueueRegisters()-> SsQueueKeyOn()-> SsQueueReverb() -> SsUnBlockVoiceAllocation()

#### **Return value**

1 if successful; -1 if voice allocation system already blocked, by either a previous call to this function with no correspnding call to SsUnBlockVoiceAllocation() or a call to SsUtKeyOn(), SsUtKeyOnV() or a MIDI key on command.

#### See also

SndRegisterAttr(), SndVoiceStats(), SndVolume2(), SsAllocateVoices(), SsSetVoiceSettings(), SsQueueRegisters(), SsQueueKeyOn(), SsQueueReverb(), SsUnBlockVoiceAllocation(), SsFindPitch(), SsGetActualProgFromProg(), SsVoiceCheck()

### **SsChannelMute**

Select MIDI channels for muting.

Library	Header File	Introduced	Documentation Date
libsnd.lib	libsnd.h	3.6	12/14/98

### Syntax

void SsChannelMute(	
short acn,	SEP access number
short trn,	SEQ number within SEP
	(0 when the music score data is SEQ)
long channels)	MIDI channel

### Explanation

Selects MIDI channels that are muted. The low 16 bits of *channels* represent each channel; a bit set to 1 means the voice should be muted. This function can be called when playing is in progress, or before playing has begun, to initiate muting.

#### See also

SsSeqPlay(), SsSepPlay()

## SsEnd

Stop the sound system.

Library	Header File	Introduced	Documentation Date
libsnd.lib	libsnd.h	2.x	12/14/98

### Syntax

void SsEnd(void)

### Explanation

If SsSetTickMode() is used to set a mode that automatically calls SsSeqCalledTbyT(), this function stops SsSeqCalledTbyT() from being called at every tick.

### See also

SsStart(), SsSetTickMode(), SsSeqCalledTbyT(), SsQuit()

# **SsGetActualProgFromProg**

Convert a program number into a "real" program or offset number.

Library	Header File	Introduced	Documentation Date
libsnd.lib	libsnd.h	4.1	12/14/98

#### Syntax

short SsGetActualProgFromProg(	
short vabld,	VAB number containing desired tone information
short ProgNum)	Program number containing tone information

#### Explanation

Used to determine the "real" program number of tone information. This number is only incremented by valid programs (programs containing one or more tones) and so may differ from the program number. Example: In a VAB with valid programs 0-10 and 100-127, the *prog\_num* of program 127 = 127, while the *prog\_actual* of program 127 = 38. This number is used to calculate the offset of tone information in the VAB header.

### **Return value**

The "real" program number upon success; -1 if *vabld* or *ProgNum* are out of range.

#### See also

SndRegisterAttr(), SndVoiceStats(), SndVolume2(), SsAllocateVoices(), SsBlockVoiceAllocation(), SsPitchFromNote(), SsQueueKeyOn(), SsQueueRegisters(), SsQueueReverb(), SsSetVoiceSettings(), SsUnBlockVoiceAllocation(), SsVoiceCheck()

# **SsGetChannelMute**

Get muted channel number

Library	Header File	Introduced	Documentation Date
libsnd.lib	libsnd.h	4.0	12/14/98

# Syntax

long SsGetChannelMute(
short sep\_num,
short seq\_num)

SEQ/SEP access number SEQ number within SEP data

### Explanation

Returns muted MIDI channels.

# **Return value**

Bit field showing muted MIDI channels (1= muted; 0 = not muted).

### See also

SsChannelMute()

# **SsGetCurrentPoint**

Get current position in SEQ/SEP data.

Library	Header File	Introduced	Documentation Date
libsnd.lib	libsnd.h	3.6	12/14/98

# Syntax

u_char *SsGetCurrentPoint(	
short acn,	SEP access number
short trn)	SEQ number within SEP
	(0 when the music score data is SEQ)

# Explanation

Obtains the address of the current position in the SEQ/SEP data that is being played.

### **Return value**

SEP/SEQ data address.

### See also

SsSeqPlay(), SsSepPlay()

# **SsGetMute**

Get mute attribute.

Library	Header File	Introduced	Documentation Date
libsnd.lib	libsnd.h	2.x	12/14/98

## Syntax

char SsGetMute (void)

## Explanation

Obtains the mute attribute.

### Return value

SS\_MUTE\_ON = Mute on; SS\_MUTE\_OFF = Mute off

## See also

SsSetMute()

# **SsGetMVol**

Get main volume value.

Library	Header File	Introduced	Documentation Date
libsnd.lib	libsnd.h	2.x	12/14/98

## Syntax

# void SsGetMVol(

**SndVolume** \**m\_vol***)** 

Pointer to main volume value

# Explanation

Returns the main volume value to *m\_vol*.

# See also

SsSetMVol()

# SsGetNck, SsSetNck, SsSetNoiseOff, SsSetNoiseOn

Libsnd noise functions (Not supported)

Library	Header File	Introduced	Documentation Date
libsnd.lib	libsnd.h	3.1	12/14/98
Syntax			
short SsGetNck(void)	Get noise clock value		
void SsSetNck(	Set noise clock value		
short n_clock)	Noise clock value (0 - 0>	(3f)	
<pre>void SsSetNoiseOff(void)</pre>	Sets noise off		
void SsSetNoiseOn(	Sets noise on		
short voll,	L channel volume value		
short volr)	R channel volume value		
Explanation			
Liberd noise functions			

Libsnd noise functions.

**Note:** These functions are not supported. Instead, use libspu noise functions or create a noise VAG from recorded AIFF.

# SsGetRVol

Get reverb volume value.

Library	Header File	Introduced	Documentation Date
libsnd.lib	libsnd.h	2.x	12/14/98

## Syntax

void SsGetRVol(

**SndVolume** \**r\_vol***)** 

Pointer to reverb volume value

# Explanation

Returns the reverb volume value to *r\_vol*.

# See also

SsSetRVol()

# **SsGetSerialAttr**

Get value of a serial attribute.

Library	Header File	Introduced	Documentation Date
libsnd.lib	libsnd.h	2.x	12/14/98

# Syntax

char SsGetSerialAttr(	
<b>char</b> s_num,	Serial Number
char attr)	Attribute

## Explanation

Returns the specified serial attribute value.

s\_num can be SS\_SERIAL\_A for Serial A (CD input), or SS\_SERIAL\_B for Serial B (external digital input).

attr can be SS\_MIX for mixing, or SS\_REV for reverb.

#### **Return value**

1 if attribute is on, 0 if attribute is off.

### See also

SsSetSerialAttr()

# **SsGetSerialVol**

Get a serial volume value.

Library	Header File	Introduced	Documentation Date
libsnd.lib	libsnd.h	3.1	12/14/98

# Syntax

void SsGetSerialVol(	
<b>char</b> s_num,	Serial number
SndVolume *s_vol)	Pointer to volume value

# Explanation

Returns the specified serial volume value to *s\_vol*.

s\_num can be SS\_SERIAL\_A for Serial A (CD input), or SS\_SERIAL\_B for Serial B (external digital input).

#### See also

SsSetSerialVol()

# **SsGetVoiceMask**

Get voices blocked from access by voice allocation system.

Library	Header File	Introduced	Documentation Date
libsnd.lib	libsnd.h	4.1	12/14/98

### Syntax

u\_long SsGetVoiceMask(void)

#### Explanation

Returns a bit mask containing the voices that are blocked from access by the libsnd voice allocation system.

### **Return value**

A value whose bits are set for each voice that is blocked. To find out if a specific voice is blocked, use the bit values SPU\_xxCH(xx=0~23).

### See also

SsSetVoiceMask(), SsSetReservedVoice()

# SsInit

Initialize sound system.

Library	Header File	Introduced	Documentation Date
libsnd.lib	libsnd.h	2.x	12/14/98

# Syntax

void SsInit(void)

# Explanation

Initializes the sound system, clearing the sound local memory.

# See also

SsInitHot(), SsEnd(), Spulnit() (see libspu)

# SsInitHot

Initialize sound system (hot reset).

Library	Header File	Introduced	Documentation Date
libsnd.lib	libsnd.h	3.1	12/14/98

### **Syntax**

void SsInitHot(void)

### Explanation

Initializes the sound system, without destroying data that has been transferred to the sound buffer. Using Exec()-related functions, when a child process wants to initialize the sound system with the sound buffer in its current state, it should call SsInitHot() instead of calling SsInit().

### See also

SsInit(), Exec() (see libapi), SpulnitHot()

# **SsIsEos**

Determine whether a song is being played.

Library	Header File	Introduced	Documentation Date
libsnd.lib	libsnd.h	3.0	12/14/98

# Syntax

### short SsIsEos(

(	
short access_num,	SEQ/SEP access number
short seq_num)	SEQ number inside SEP data

### Explanation

Determines whether or not a specified song is being played.

When using this function for SEQ data, set *seq\_num* to 0; for SEP data, set it to the number of the SEQ to be played.

### **Return value**

1 if the song is being played; 0 if the song is not being played.

## See also

# **SsPitchFromNote**

Convert MIDI note information into a pitch playback rate.

Library	Header File	Introduced	Documentation Date
libsnd.lib	libsnd.h	4.1	12/14/98

### Syntax

u_short SsPitchFromNote(	
short note,	MIDI note number (0-127) at which the tone is keyed on.
short fine,	The fine-tuning adjustment in cents, of note. Values range from 0-
	127, but are scaled to cents.
u_char center,	MIDI note number (0-127) at which the tone was created; the center member of the VagAtr structure.
u_char shift)	The fine-tuning adjustment in cents, of <i>center;</i> the shift member of the VagAtr structure. Values range from 0-127, but are scaled to cents.

# Explanation

Calculates a pitch value to be applied to a voice in the function SsQueueRegisters().

#### **Return value**

The calculated pitch value.

#### See also

SndRegisterAttr(), SndVoiceStats(), SndVolume2(), SsAllocateVoices(), SsBlockVoiceAllocation(), SsGetActualProgFromProg(), SsQueueKeyOn(), SsQueueRegisters(), SsQueueReverb(), SsSetVoiceSettings(), SsUnBlockVoiceAllocation(), SsVoiceCheck()

# **SsPlayBack**

Restarts currently playing seq/sep data at beginning

Library	Header File	Introduced	Documentation Date
libsnd.lib	libsnd.h	3.0	12/14/98

# Syntax

#### void SsPlayBack(

short access_num,	SEQ/SEP access number
short seq_num,	SEQ number inside SEP data
short /_count)	Song repetition count

#### Explanation

Stops the song being played, returns to the start of the song, and begins playing it again.

When using this function for SEQ data, set *seq\_num* to 0. When using this function for SEP data, set the number that contains the SEQ to be played.

Specify a song repetition count in *I\_count*. For infinite play repetition, specify SSPLAY\_INFINITY.

### See also

SsSeqPlay(), SsSepPlay()

# **SsQueueKeyOn**

Set voices in key on queue to be processed at next tick callback.

Library	Header File	Introduced	Documentation Date
libsnd.lib	libsnd.h	4.1	12/14/98

### Syntax

#### void SsQueueKeyOn(

Bit field containing voices to be set in the key on queue

# long voices) Explanation

Hooks into the key on system of libsnd.

Set the individual bits of *voices* using the values SPU\_xxCH(0-23) for the desired voices to be set in the key on queue.

This function should only be used as part of the series SsBlockVoiceAllocation() -> SsAllocateVoices()-> SsSetVoiceSettings()-> SsQueueRegisters()-> SsQueueKeyOn()-> SsQueueReverb() -> SsUnBlockVoiceAllocation().

#### See also

SndRegisterAttr(), SndVoiceStats(), SndVolume2(), SsAllocateVoices(), SsBlockVoiceAllocation(), SsGetActualProgFromProg(), SsPitchFromNote(), SsQueueRegisters(), SsQueueReverb(), SsSetVoiceSettings(), SsUnBlockVoiceAllocation(), SsVoiceCheck()

# **SsQueueRegisters**

Place values in register queue to be set at next tick callback.

Library	Header File	Introduced	Documentation Date
libsnd.lib	libsnd.h	4.1	12/14/98

### Syntax

void SsQueueRegisters(	
long voice, SndRegisterAttr *SRA)	The voice number for which the SPU registers need to be set (0-23) Values to be sent to the SPU registers
· · · · · · · · · · · · · · · · · · ·	

### Explanation

Queues the SndRegisterAttr to be processed at the next tick callback.

SRA members are as follows:

*volume.left* and *volume.right*: Any value between -0x4000 ~ 0x3fff. This is equivalent to volume mode SPU\_VOICE\_DIRECT (See SpuSetVoiceAttr() for details). Normally, libsnd takes only values from 0-127 and converts them to short int via the algorithm listed in the overview of libsnd. The volume calculations may be emulated or an algorithm to use fewer CPU cycles or do 3-D sound volume calculations may be substituted.

*pitch*: When using this function in the libsnd emulation functions series, the value set in pitch must match the value of the pitch member of the SndVoiceStats structure set in SsSetVoiceSettings(). When using this function to change pitch when the voice is currently sounding, SsPitchFromNote() may be used to calculate the pitch, or a user-defined pitch lookup table may be used.

*mask*: may be set by ORing the desired following list of attributes (if *mask* is set to 0, all attributes are set):

Attribute	Description
SND_VOLL	left volume
SND_VOLR	right volume
SND_PITCH	pitch
SND_ADDR	waveform data start address
SND_ADSR1	adsr1 information
SND_ADSR2	adsr2 information

### Table 14-2

addr: Contains the waveform data start address. May be obtained using SsUtGetVagAddrFromTone().

*adsr1*: Contains adsr information for the voice. Should initially be set to the adsr1 member of VagAtr for the tone assigned to the voice.

*adsr2*: Contains adsr information for the voice. Should initially be set to the adsr2 member of VagAtr for the tone assigned to the voice.

This function must be used in the series: SsBlockVoiceAllocation() -> SsAllocateVoices() -> SsSetVoiceSettings() -> SsQueueRegisters()-> SsQueueKeyOn() -> SsQueueReverb() -> SsUnBlockVoiceAllocation() when keying sounds on via the libsnd emulation method.

It may also be called at any time after the sound has been keyed on to change any of the members of SndRegisterAttr, provided that the function SsVoiceCheck() is called first to ensure voice integrity.

## See also

SndRegisterAttr(), SndVoiceStats(), SndVolume2(), SsAllocateVoices(), SsBlockVoiceAllocation(), SsGetActualProgFromProg(), SsPitchFromNote(), SsQueueKeyOn(), SsQueueReverb(), SsSetVoiceSettings(), SsUnBlockVoiceAllocation(), SsVoiceCheck()

# **SsQueueReverb**

Set voices in reverb queue to be processed at next tick callback.

Library	Header File	Introduced	Documentation Date
libsnd.lib	libsnd.h	4.1	12/14/98

#### Syntax

void SsQueueReverb(	
long voices,	Bitfield containing voices for which reverb will be changed
long reverb)	Bitfield containing reverb on/off data to be set in the reverb queue

#### Explanation

Hooks into the reverb queueing systems of libsnd, for applying reverb to sounds about to key on, altering the reverb of currently playing sounds, or applying reverb for libspu voices when both sound libraries are used together.

Set the arguments as follows:

voices

reverb

OR SPU_xxCH(0-23) for the desired voices to be set in the reverb queue. Reverb queue bitfield.
Reverb is affected for all high bits of voices.
If bit = 0 Reverb is turned off for that voice If bit = 1 Reverb is turned on for that voice

If this function is being used as part of the libsnd key-on emulation series:

SsBlockVoiceAllocation() -> SsAllocateVoices() -> SsSetVoiceSettings() -> SsQueueRegisters() -> SsQueueKeyOn() -> SsQueueReverb() -> SsUnBlockVoiceAllocation(), the *mode* member of the VagAtr for the voice may be checked to determine whether reverb should affect that voice.

This function may also be used as a workaround for the reverb conflict between libspu and libsnd. Voices being used by libspu may have reverb changed using this function.

Also, this function is an ideal solution to changing reverb mode during playback of sound. In libsnd it is currently difficult to change reverb mode during playback of sound effects or MIDI music.

#### See also

SndRegisterAttr(), SndVoiceStats(), SndVolume2(), SsAllocateVoices(), SsBlockVoiceAllocation(), SsGetActualProgFromProg(), SsPitchFromNote(), SsQueueKeyOn(), SsQueueRegisters(), SsSetVoiceSettings(), SsUnBlockVoiceAllocation(), SsVoiceCheck()

# SsQuit

Terminate the sound system.

Library	Header File	Introduced	Documentation Date
libsnd.lib	libsnd.h	3.0	12/14/98

# Syntax

void SsQuit(void)

### Explanation

Terminates the sound system; transfer to the sound buffer is disabled. To re-enable transfer to the sound buffer, call SsInit().

SsEnd() must be called before SsQuit().

### See also

SsEnd(), SsStart(), SsSetTickMode(), SsSeqCalledTbyT()

# SsSepClose

Close SEP data.

Library	Header File	Introduced	Documentation Date
libsnd.lib	libsnd.h	3.0	12/14/98

## Syntax

void SsSepClose(

**short** *sep\_access\_num*) SEP access number

## Explanation

Closes SEP data with *sep\_access\_num* that is no longer needed.

All SEQ data stored in the closed SEP becomes inaccessible. Before executing this function, use SsSepStop() with the applicable SEP.

### See also

SsSepOpen()

# SsSepOpen

Open SEP data.

Library	Header File	Introduced	Documentation Date
libsnd.lib	libsnd.h	3.0	12/14/98

## Syntax

short SsSepOpen(	
u_long *addr,	Pointer to starting address of SEP data within the main memory
short vab_id,	VAB id
<pre>short seq_num)</pre>	Number of SEQs contained in SEP

## Explanation

Analyzes the SEP data located in the main memory, and returns a SEP access number. Up to 32 pieces of SEP data can be opened simultaneously when combined with the number of open SEQ data.

For Library Versions 4.0 and earlier:

1) Do not call this from inside a callback;

2) If your *s\_max* from SsSetTableSize() is less than 32, you must keep track of your open SEQs/SEPs so as not to exceed the limit set by *s\_max*.

### **Return value**

SEP access number: an internal SEP data management table number that has the same characteristics as the SEQ access number.

#### See also

SsSepClose()

# SsSepOpenJ

Open SEP data (function table version).

Library	Header File	Introduced	Documentation Date
libsnd.lib	libsnd.h	3.6	12/14/98

#### Syntax

short SsSepOpenJ(	
u_long *addr,	Pointer to starting address of SEP data within the main memory
short vab_id,	VAB id
short seq_num)	Number of SEQs contained in SEP

#### Explanation

Equivalent to SsSepOpen() if all the low-level MIDI functions were registered. In addition to the SsSepOpen() capability, this function enables a programmer to control functions to be registered to the table and thus improve code efficiency by not calling unnecessary low-level functions.

Failure to properly register all necessary low-level MIDI functions will result in a bus error.

Before calling this function, you must have confirmed with SsVabTransCompleted() that the VAB data from the *vab\_id* has completed being transferred to the sound buffer.

For Library Versions 4.0 and earlier:

1) Do not call this from inside a callback;

2) If your *s\_max* from SsSetTableSize() is less than 32, you must keep track of your open SEQs/SEPs so as not to exceed the limit set by *s\_max*.

#### **Return value**

SEQ Access Number: Used in the SEQ data access function, being the inner SEQ data control table number.

#### See also

SsSepOpen(), \_SsFCALL(), dmy\_Ss...()

# **SsSepPause**

Pause the reading of SEP data.

Library	Header File	Introduced	Documentation Date
libsnd.lib	libsnd.h	3.0	12/14/98

# Syntax

## void SsSepPause(

short sep_access_num,	SEP access number
short seq_num)	SEQ number inside SEP data

# Explanation

Pauses the reading (playing) of the seq\_num SEQ data of SEP data possessing sep\_access\_num.

#### See also

SsSepReplay()

# **SsSepPlay**

Read (play) SEP data.

Library	Header File	Introduced	Documentation Date
libsnd.lib	libsnd.h	3.0	12/14/98

### Syntax

void SsSepPlay(

short sep_access_num,	SEP access number
<b>short</b> seq_num,	SEP data SEQ number
<b>char</b> play_mode,	Play mode
short I_count)	Song repetition count

#### Explanation

Begins to read (play) SEQ data specified by the SEP data *seq\_num* specified by *seq\_access\_num*, if *play\_mode* = SSPLAY\_PLAY. If *play\_mode* = SSPLAY\_PAUSE, makes a pause state. For infinite play repetition, specify SSPLAY\_INFINITY in *l\_count*.

Example:

sep1 = SsSepOpen (addr, vab\_id, 4); /\* Open SEP data containing four pieces
 of SEQ data \*/
SsSepPlay (sep1, 2, SSPLAY\_PLAY, 2); /\* Immediately play 3rd SEQ data of
 opened SEP data twice \*/

#### See also

SsSepStop()

# SsSepReplay

Resume (replay) reading SEP data.

Library	Header File	Introduced	Documentation Date
libsnd.lib	libsnd.h	3.0	12/14/98

# Syntax

#### void SsSepReplay(

short sep_access_num,	SEP access number
short seq_num)	SEQ number inside SEP data

# Explanation

Resumes reading the *seq\_num*-th SEQ data of SEP data with *sep\_access\_num*, that was paused by SsSepPause().

#### See also

SsSepPause()

# SsSepSetAccelerando

Accelerate the tempo.

Library	Header File	Introduced	Documentation Date
libsnd.lib	libsnd.h	3.0	12/14/98

# Syntax

## void SsSepSetAccelerando(

short sep_access_num,	SEP access number
short seq_num,	SEQ number inside SEP data
long tempo,	Desired song tempo
long v_time)	Time (in ticks)

#### Explanation

Increases the tempo of the seq\_num-th SEQ data of SEP data with sep\_access\_num up to tempo within  $v_time$ .

If tempo is smaller (slower) than the current tempo, this function acts the same as SsSepSetRitardando().

#### See also

SsSepSetRitardando()

# **SsSepSetCrescendo**

Crescendo (valid for individual SEQ in SEP).

Library	Header File	Introduced	Documentation Date
libsnd.lib	libsnd.h	3.0	12/14/98

### Syntax

void SsSepSetCrescendo(

short sep_access_num,	SEP access number
short seq_num,	SEQ number inside SEP data
short vol,	Volume value (0-127)
long v_time)	Time (in tick units)

## Explanation

Raises the main volume of the *seq\_num*-th SEQ data of SEP data with *sep\_access\_num* by *vol* within *v\_time* (or to the maximum value). It has no effect if the volume of each voice is at the maximum or if *vol* is a negative number. It is recommended that *v\_time* be set to an integer multiple of *vol*.

#### See also

SsSepSetDecrescendo()

# SsSepSetDecrescendo

Decrescendo (valid for individual SEQ in SEP).

Library	Header File	Introduced	Documentation Date
libsnd.lib	libsnd.h	3.0	12/14/98

# Syntax

#### void SsSepSetDecrescendo(

short sep_access_num,	SEP access number
short seq_num,	Number inside SEP data
short vol,	Volume value (0-127)
long v_time)	Time (in tick units)
,	( /

### Explanation

Lowers the main volume of the  $seq_num$ -th SEQ data of SEP data with  $sep_access_num$  by vol within  $v_time$  (or to the minimum value). This function has no effect if the volume of each voice is at the minimum or if vol is a negative number. It is recommended that  $v_time$  be set to an integer multiple of vol.

#### See also

SsSepSetCrescendo()

# **SsSepSetRitardando**

Slow the tempo.

Library	Header File	Introduced	Documentation Date
libsnd.lib	libsnd.h	3.0	12/14/98

# Syntax

#### void SsSepSetRitardando(

short sep_access_num,	SEP access number
short seq_num,	SEQ number inside SEP data
long tempo,	Desired song tempo
long v_time)	Time (in tick units)

#### Explanation

Slows the tempo of the *seq\_num* SEQ data of SEP data possessing *sep\_access\_num* down to tempo within *v\_time*. If *tempo* is larger (faster) than the current tempo, this function acts the same as SsSepSetAccelerando().

#### See also

SsSepSetAccelerando()

# **SsSepSetVol**

Set SEP volume (valid for individual SEQ in SEP).

Library	Header File	Introduced	Documentation Date
libsnd.lib	libsnd.h	3.0	12/14/98

# Syntax

## void SsSepSetVol(

<pre>short sep_access_num,</pre>	SEP access number
short seq_num,	SEQ number inside SEP data
short voll,	L channel main volume value
short volr)	R channel main volume value

## Explanation

Sets the L and R channels for the main volume of the *seq\_num*-th SEQ data of SEP data with *sep\_access\_num* to specified values (between 0 and 127).

#### See also

# SsSepStop

Stop reading SEP data.

Library	Header File	Introduced	Documentation Date
libsnd.lib	libsnd.h	3.0	12/14/98

# Syntax

## void SsSepStop(

short sep_access_num,	SEP access number
short seq_num)	SEQ number inside SEP data

# Explanation

Stops reading (playing) the *seq\_num*-th SEQ data of SEP data with *sep\_access\_num*.

## See also

SsSepPlay()

# SsSeqCalledTbyT

Interpret SEQ/SEP data and carry out playback.

Library	Header File	Introduced	Documentation Date
libsnd.lib	libsnd.h	3.0	12/14/98

### Syntax

void SsSeqCalledTbyT(void)

### Explanation

At each Tick this function is called; it interprets SEQ/SEP data and carries out playback. The tick rate is set by SsSetTickMode(), but this merely regulates the internal sound system, without depending either on the speed or resolution determined by SEQ/SEP data.

When SsSetTickMode() is called with *tick\_mode* SS\_NOTICK, this function must be called by the program (usually with vertical sync timing). Otherwise, the sound processing code automatically calls this function at the given resolution.

#### See also

SsSetTickMode()

# SsSeqClose

Close SEQ data.

Library	Header File	Introduced	Documentation Date
libsnd.lib	libsnd.h	3.0	12/14/98

## Syntax

void SsSeqClose(

**short** seq\_access\_num) SEQ access number

# Explanation

Closes SEQ data with an un-needed seq\_access\_num.

Before executing this function, use SsSeqStop() with the applicable SEQ.

#### See also

SsSeqOpen()

# **SsSeqGetVol**

Get SEQ volume.

Library	Header File	Introduced	Documentation Date
libsnd.lib	libsnd.h	3.0	12/14/98

# Syntax

## void SsSeqGetVol(

short access_num,	SEQ/SEP access number
short seq_num,	SEQ number of SEP data
short *voll,	L volume of SEQ data
short *volr)	R volume of SEQ data

### Explanation

Returns current left and right SEQ volume to *voll* and *volr*. Set *seq\_num* at 0 for SEQ data, and set it at appropriate SEQ number for SEP data. The volume value set by SsSepSetVol() can be obtained.

#### See also

SsSeqSetVol(), SsSepSetVol()

# SsSeqOpen

Open SEQ data.

Library	Header File	Introduced	Documentation Date
libsnd.lib	libsnd.h	3.0	12/14/98

Syntax	
short SsSeqOpen( u_long *addr, short vab_id)	Pointer to start address of SEQ data in the main storage VAB id

## Explanation

Designates an SEQ number for the SEQ data to allow playback.

Before calling this function, you must have confirmed with SsVabTransCompleted() that the VAB data from the *vab\_id* has completed being transferred to the sound buffer.

For Library Versions 4.0 and earlier:

1) Do not call this function from inside a callback;

2) If your *s\_max* from SsSetTableSize() is less than 32, you must keep track of your open SEQs/SEPs so as not to exceed the limit set by *s\_max*.

## **Return value**

SEQ access number. This value is passed to other SEQ routines such as SsSeqPlay().

If you try to open more than 32 SEP data (combined with SEQ data) at the same time, -1 is returned.

### See also

SsSeqClose()

# SsSeqOpenJ

Open SEQ data (function table version).

Library	Header File	Introduced	Documentation Date
libsnd.lib	libsnd.h	3.6	12/14/98

### Syntax

short SsSeqOpenJ(	
u_long *addr,	Pointer to start address of SEQ data in the main storage
short vab_id)	VAB id

### Explanation

Equivalent to SsSeqOpen() if all the low-level functions were registered. In addition to the SsSeqOpen() capability, this function enables a programmer to control functions to be registered to the table and thus improve code efficiency by not calling unnecessary low-level functions.

Failure to properly register all necessary low-level MIDI functions will result in a bus error.

Before calling this function, you must have confirmed with SsVabTransCompleted() that the VAB data from the *vab\_id* has completed being transferred to the sound buffer.

For Library Versions 4.0 and earlier:

1) Do not call this from inside a callback;

2) If your *s\_max* from SsSetTableSize() is less than 32, you must keep track of your open SEQs/SEPs so as not to exceed the limit set by *s\_max*.

### **Return value**

SEQ access number. This value is passed to other SEQ routines such as SsSeqPlay().

#### See also

SsSeqOpen()

# SsSeqPause

Pause SEQ data reading.

Library	Header File	Introduced	Documentation Date
libsnd.lib	libsnd.h	3.0	12/14/98

## Syntax

## void SsSeqPause(

**short** seq\_access\_num) SEQ access number

## Explanation

Stops reading (playing) SEQ data with seq\_access\_num.

## See also

SsSeqReplay()

## SsSeqPlay

Read (play) SEQ data.

Library	Header File	Introduced	Documentation Date
libsnd.lib	libsnd.h	3.0	12/14/98

## Syntax

void SsSeqPlay(

<pre>short seq_access_num,</pre>	SEQ access number
char play_mode,	Performance mode
short /_count)	Number of repeats of the music

## Explanation

Selects either immediate SEQ data reading (*play\_mode* = SSPLAY\_PLAY) or sets a pause state at the start of SEQ data (*play\_mode* = SSPLAY\_PAUSE). Specify the number of times to repeat the music by *l\_count*, using SSPLAY\_INFINITY for unlimited play.

#### See also

SsSeqPause()

## **SsSeqPlayPtoP**

Read SEQ data (play interval).

Library	Header File	Introduced	Documentation Date
libsnd.lib	libsnd.h	4.2	12/14/98

## Syntax

void SsSeqPlayPtoP(	
short access_num,	SEQ/SEP access number
short seq_num,	SEQ number within SEP (0 if music data is SEQ)
u_char *start_point,	Load (play) start point
u_char *end_point,	Load (play) end point
char play_mode,	Performance mode
short /_count)	Loop count

### Explanation

Loads (plays) the data interval specified by *start\_point* and *end\_point*. These values are obtained from SsGetCurrentPoint().

If *play\_mode* = SSPLAY\_PLAY, SEQ data is read (played) immediately. If *play\_mode* = SSPLAY\_PAUSE, a pause is entered at the start of the SEQ data (the start of the song).

*I\_count* specifies the number of times the song is to be looped. Use SSPLAY\_INFINITY for an infinite loop.

### See also

SsSeqPlay(), SsSepPlay(), SsGetCurrentPoint()

# SsSeqReplay

Resume SEQ data reading (Replay) .

Library	Header File	Introduced	Documentation Date
libsnd.lib	libsnd.h	3.0	12/14/98

## Syntax

void SsSeqReplay(

**short** seq\_access\_num) SEQ access number

## Explanation

Resumes reading SEQ data with seq\_access\_num stopped by SsSeqPause().

## See also

SsSeqPause()

# SsSeqSetAccelerando

Quicken tempo.

Library	Header File	Introduced	Documentation Date
libsnd.lib	libsnd.h	3.0	12/14/98

## Syntax

## void SsSeqSetAccelerando(

<pre>short seq_access_num,</pre>	SEQ access number
long tempo,	Desired music tempo
long v_time)	Time (in ticks)

## Explanation

Quickens the SEQ data with  $seq_access_num$  to the *tempo* resolution in  $v_time$ . If the specified resolution is smaller (slower) than the current resolution, the effect is the same as SsSeqSetRitardando().

### See also

SsSeqSetRitardando()

## SsSeqSetCrescendo

## Crescendo.

Library	Header File	Introduced	Documentation Date
libsnd.lib	libsnd.h	3.0	12/14/98

## **Syntax**

void SsSeqSetCrescendo(	
<pre>short seq_access_num,</pre>	SEQ access
short vol,	Volume valu

<pre>short seq_access_num,</pre>	SEQ access number
short vol,	Volume value (0-127)
long v_time)	Time (in ticks)

### Explanation

Increases the main volume of SEQ data with seq\_access\_num by the vol value in v\_time. If the voice volume is at the maximum (127), or if vol is a negative number, the function has no effect. It is recommended that *v\_time* be set to an integer multiple of *vol*.

#### See also

SsSeqSetDecrescendo()

## SsSeqSetDecrescendo

Decrescendo.

Library	Header File	Introduced	Documentation Date
libsnd.lib	libsnd.h	3.0	12/14/98

## Syntax

## void SsSeqSetDecrescendo(

<pre>short seq_access_num,</pre>	SEQ access number
short vol,	Volume value (0-127)
long v_time)	Time (in ticks)

### Explanation

Lowers main volume of SEQ data with *seq\_access\_num* by the *vol* value in *v\_time*. If each voice volume is the minimum value (0), or if *vol* is a negative number, there is no effect. It is recommended that *v\_time* be set to an integer multiple of *vol*.

#### See also

SsSeqSetCrescendo()

## SsSeqSetNext

Specify SEQ data to play next after a given SEQ.

Library	Header File	Introduced	Documentation Date
libsnd.lib	libsnd.h	3.0	12/14/98

## Syntax

## void SsSeqSetNext(

<pre>short seq_access_num1,</pre>	SEQ access number
<pre>short seq_access_num2)</pre>	SEQ access number of next SEQ to play

## Explanation

Specifies that whenever SEQ data represented by *seq\_access\_num1* plays, the SEQ data represented by *seq\_access\_num2* should play next.

#### See also

SsSetNext()

## SsSeqSetRitardando

Slow tempo.

Library	Header File	Introduced	Documentation Date
libsnd.lib	libsnd.h	3.0	12/14/98

## Syntax

# void SsSeqSetRitardando(

short seq_access_num,	Ì	SEQ access number
long tempo,	I	Desired music tempo
long v_time)	-	Time (in ticks)

## Explanation

Slows the SEQ data with *seq\_access\_num* to the tempo resolution *in v\_time*. If the specified resolution is larger (faster) than the current resolution, the function is the same as SsSeqSetAccelerando().

### See also

SsSeqSetAccelerando()

# **SsSeqSetVol**

Set SEQ volume.

Library	Header File	Introduced	Documentation Date
libsnd.lib	libsnd.h	3.0	12/14/98

## Syntax

void SsSeqSetVol(	
<pre>short seq_access_num,</pre>	SEQ access number
short voll,	Left channel's main volume value
short volr)	Right channel's main volume value

## Explanation

Sets the main volume of music with seq\_access\_num to values specified for voll and volr (from 0 to 127).

# SsSeqSkip

Skip SEQ data.

Library	Header File	Introduced	Documentation Date
libsnd.lib	libsnd.h	4.2	12/14/98

## Syntax

### int SsSeqSkip(

short access_num,	SEQ/SEP access number
short seq_num,	SEQ number within SEP (0 if music data is SEQ)
char unit,	Skip unit
short count)	Skip amount

## Explanation

Moves the playback pointer of the song data represented by *access\_num* and *seq\_num* forward *count* times, in units specified by *unit*.

#### Table 14-3

Unit	Skip unit
SSSKIP_TICK	TICK unit
SSSKIP_NOTE4	Quarter note unit
SSSKIP_NOTE8	One-eighth note unit
SSSKIP_BAR	Measure unit

#### **Return value**

0 if the function was successful; -1 if the operation failed

## SsSeqStop

Terminate SEQ data reading.

Library	Header File	Introduced	Documentation Date
libsnd.lib	libsnd.h	2.x	12/14/98

## Syntax

void SsSeqStop(

**short** seq\_access\_num) SEQ access number

## Explanation

Terminates playing of the SEQ data with seq\_access\_num.

## See also

SsSeqPlay()

# SsSetAutoKeyOffMode

Set automatic KeyOff mode.

Library	Header File	Introduced	Documentation Date
libsnd.lib	libsnd.h	3.0	12/14/98

#### **Syntax**

void SsSetAutoKeyOffMode(
short mode)

*0:* Automatically keys off *1:* Does not key off until a KeyOff request comes in

## Explanation

Sets the automatic KeyOff mode. The default is the automatic KeyOff mode. If the envelopes for a specific voice for the past 16 interrupts contain all 0's, the automatic KeyOff mode assumes that waveform playback has been automatically terminated, and uses the voice for other waveform playback.

## **SsSetCurrentPoint**

Set data address in SEQ/SEP.

Library	Header File	Introduced	Documentation Date
libsnd.lib	libsnd.h	4.2	12/14/98

## Syntax

SEP access number
SEQ number within SEP (0 if music data is SEQ)
SEQ/SEP data address

## Explanation

Sets the data address obtained from SsGetCurrentPoint() in SEQ/SEP.

## **Return value**

0 if the function was successful

-1 if the operation failed

## See also

SsGetCurrentPoint()

## SsSetLoop

Set song repetition count.

Library	Header File	Introduced	Documentation Date
libsnd.lib	libsnd.h	3.0	12/14/98

## Syntax

void SsSetLoop(	
short access_num,	SEQ/SEP access number
short seq_num,	SEQ number inside SEP data
short I_count)	Song repetition count

## Explanation

Sets a song repetition count. This function is useful for changing the song repetition count set in SsSeqPlay. After this function is called, the current song repetition count is reset, and the song is played for the number of times set by the new count.

When using this function for SEQ data, set 0 in *seq\_num*; when using this function for SEP data, set the number that contains the SEQ to be played.

## **SsSetMarkCallback**

Register a function to be called when a mark is detected.

Library	Header File	Introduced	Documentation Date
libsnd.lib	libsnd.h	3.0	12/14/98

### Syntax

typedef void (\*SsSeqMarkCallbackProc) (short, short, short);

#### void SsSetMarkCallback(

short access\_num,SEQ/SEP access numbershort seq\_num,SEQ number inside SEP dataSsMarkCallbackProc proc)Callback function to be called when Mark is detected

#### Explanation

*proc* specifies a callback function to be called when a mark is detected inside a song identified by *access\_num*. If *proc* is 0, any previous callback is cleared. Only one callback function can be registered at a time. The arguments passed to the callback function are, in order:

- SEQ/SEP number
- SEQ number inside SEP data (0 when using SEQ)
- The data2 value following the callback marker in the song data is passed to the third argument.

### Sample

```
/* Callback function-definition*/
SsMarkCallbackProc proc (short ac_no, short tr_no, short
data);
:
/* Opens SEQ */
short seq_a_num = SsSeqOpen (addr, vab_id);
/* Sets Callback function */
SsSetMarkCallback (seq_a_num, 0, (SsMarkCallbackProc) proc);
```

## **SsSetMono**

Set monaural mode.

Library	Header File	Introduced	Documentation Date
libsnd.lib	libsnd.h	2.x	12/14/98

## **Syntax**

void SsSetMono(void)

### Explanation

Sets the output to monaural mode. Forces all libsnd keyed-on voices to have equivalent left and right volumes. Stereo mode is the system default mode.

#### See also

SsSetStereo()

## **SsSetMute**

Sets Muting.

Library	Header File	Introduced	Documentation Date
libsnd.lib	libsnd.h	2.x	12/14/98

### **Syntax**

void SsSetMute( char mode)

Setting mode

## Explanation

If *mode* is SS\_MUTE\_ON, the sound system is muted. If *mode* is SS\_MUTE\_OFF, the sound system is unmuted.

# **SsSetMVol**

Set main volume value.

Library	Header File	Introduced	Documentation Date
libsnd.lib	libsnd.h	2.x	12/14/98

void SsSetMVol(       short voll,       L channel volume value       patent volume value	Syntax		
	void SsSetMVol(		
abart volr	short voll,	L channel volume value	
	short volr)	R channel volume value	

## Explanation

Sets the master volume for the sound system to *voll* and *volr* (values range from 0 to 127).

You must call this function before playing sequence (SEQ, SEP) data.

## See also

SsGetMVol()

## SsSetNext

Set the next SEQ/SEP data.

Library	Header File	Introduced	Documentation Date
libsnd.lib	libsnd.h	3.2	12/14/98

## Syntax

void SsSetNext(	
short ac_no1,	SEP/SEQ access number
short tr_no1,	SEQ number in SEP (If the score data is SEQ, tr_no1 is 0.)
short ac_no2,	SEP/SEQ access number
short tr_no2)	SEQ number in SEP (If the score data is SEQ, tr_no2 is 0.)

## Explanation

Sets the score data with SEP/SEQ access numbers (*ac\_no2*, *tr\_no2*) to be played after SEP/SEQ data (*ac\_no1*, *tr\_no1*).

The next score data is played automatically after the previous score finishes playing.

## See also

SsSeqSetNext()

## **SsSetReservedVoice**

Declare the number of voices to be allocated by libsnd.

Library	Header File	Introduced	Documentation Date
libsnd.lib	libsnd.h	3.0	12/14/98

#### Syntax

char SsSetReservedVoice( char voices) Voice count

## Explanation

Declares the number of voices that the libsnd voice allocation management system has access to. Other voices can be keyed on in libspu or via SsUtKeyOnV().

Voice numbers are reserved from the lower end (from 0). For example, if *voices* = 20, then:

- Voices 0-19 are used for allocation by libsnd.
- Voices 20-23 are available for libspu.

Should only be called once, before start of sound processing (SsStart/SsStart2()).

### **Return value**

Returns the set voice count if successful. Returns -1 if unsuccessful.

## **SsSetRVol**

Set reverb volume values.

Library	Header File	Introduced	Documentation Date
libsnd.lib	libsnd.h	2.x	12/14/98

## Syntax

### void SsSetRVol( short voll,

short voll,	L channel's volume value
short volr)	R channel's volume value

### Explanation

Sets the reverb volume for left and right channels. The value ranges from 0 to 127.

## See also

SsGetRVol()

# **SsSetSerialAttr**

Set a serial attribute.

Library	Header File	Introduced	Documentation Date
libsnd.lib	libsnd.h	2.x	12/14/98

## Syntax

void SsSetSerialAttr(	
<b>char</b> s_num,	Serial number
char attr,	Attribute value
char mode)	Setting mode

### Explanation

Sets a serial attribute.

- s\_num: SS\_SERIAL\_A = Serial A (CD input). SS\_SERIAL\_B = Serial input line B (external digital input)
- attr: SS\_MIX = Mixing. SS\_REV = Reverb
- *mode:* SS\_SON = attr on. SS\_SOFF = attr off

### See also

SsGetSerialAttr()

## **SsSetSerialVol**

Set serial volume.

Library	Header File	Introduced	Documentation Date
libsnd.lib	libsnd.h	2.x	12/14/98

## Syntax

void SsSetSerialVol(	
<b>char</b> s_num,	Serial number
short voll,	L channel volume value
short volr)	R channel volume value

## Explanation

Sets the serial volume in *voll*, *volr*. The volume values may be between 0-127.

*s\_num:* SS\_SERIAL\_A = Serial A (CD input). SS\_SERIAL\_B = Serial input line B (external digital input)

### See also

SsGetSerialVol()

## **SsSetStereo**

Set stereo mode.

Library	Header File	Introduced	Documentation Date
libsnd.lib	libsnd.h	2.x	12/14/98

## Syntax

void SsSetStereo(void)

### Explanation

Sets the output to stereo mode. The sound system default output is stereo.

## See also

SsSetMono()

## **SsSetTableSize**

Specify the area of a SEQ/SEP data attribute table.

Library	Header File	Introduced	Documentation Date
libsnd.lib	libsnd.h	3.0	12/14/98

### Syntax

void SsSetTableSize(	
char *table,	Pointer to SEQ/SEP data attribute table area variable
<b>short</b> s_ <i>max,</i>	Maximum times to open SEQ/SEP data (up to 32)
short t_max)	Number of SEQ included in SEP

#### Explanation

Specifies the area of a SEQ/SEP data attribute table. The library uses this area to analyze SEQ/SEP data, then saves it and plays it back.

s\_max specifies the maximum number of times SEQ/SEP data may be opened. The upper limit is 32. Once s\_max is reached, unused SEQ/SEP data must be closed with SsSeqClose()/SsSepClose() before more data can be opened. t\_max specifies the number of SEQ included in the largest SEP data. Set t\_max to 1 to handle only SEQ data and not use SEP data. The upper limit of t\_max is 16.

You must preserve the area for the table by using global variables or functions like malloc() (auto variables cannot be used).

Use the following to find the size:

(SS\_SEQ\_TABSIZ x s\_max x t\_max)

where the constant SS\_SEQ\_TABSIZ is declared in libsnd.h. (note that its value may vary from version to version).

SsSetTableSize() should be called immediately after SsInit(). Both functions should be called only once; what happens when multiple calls are made is unclear.

#### See also

SsInit(), SsInitHot(), SsSeqOpen(), SsSepOpen()

## **SsSetTempo**

Set a tempo.

Library	Header File	Introduced	Documentation Date
libsnd.lib	libsnd.h	3.0	12/14/98

## Syntax

## void SsSetTempo(

short access_num,	SEQ/SEP access number
short seq_num,	SEQ number inside SEP data
short tempo)	Song tempo

## Explanation

Sets a tempo. This function is useful for changing the tempo set in SsSeqPlay().

After this function is called, the current tempo is changed to the new tempo specified for playing songs.

When using this function for SEQ data, set 0 in *seq\_num*; when using this function for SEP data, set the number that contains the SEQ to be played.

## **SsSetTickCallback**

Set the TickCallBack function called with every TICK.

Library	Header File	Introduced	Documentation Date
libsnd.lib	libsnd.h	2.x	12/14/98

### Syntax

#### int SsSetTickCallback(

Pointer to TickCallBack function called with every Tick

### Explanation

**void** (\*cb)())

Defines *cb* as the TickCallBack function called every tick. It is called only when SS\_NOTICK has not been set by SsSetTickMode(), after SsStart() or SsStart2() have been called.

When this function isn't used to set the TickCallBack function, the default is SsSeqCalledTbyT().

### **Return value**

Previously-set TickCallback function.

## See also

SsSetTickMode(), SsStart(), SsStart2(), SsSeqCalledTbyT()

# **SsSetTickMode**

Set tick mode.

Library	Header File	Introduced	Documentation Date
libsnd.lib	libsnd.h	2.x	12/14/98

## Syntax

## void SsSetTickMode(

**long** *tick\_mode*) Tick mode (see table for values)

## Explanation

Sets the resolution of a tick. Call this function only once before calling SsSeqOpen(), SsSepOpen() or SsStart() for the first time. When it is called multiple times, correct operation cannot be guaranteed.

The tick mode does not depend on the speed or resolution specified by SEQ/SEP data, and merely specifies the resolution inside the sound system.

The effects of SS\_TICK50, SS\_TICK60, and SS\_TICKVSYNC differ according to the specification of SetVideoMode() (see the individual entries below).

*tick\_mode* may be specified with the following values:

#### Table 14-4

tick_mode	Tick setting: SEQ file played at
SS_TICK50	1/50 second
SS_TICK60	1/60 second
SS_TICKVSYNC	VSync Resolution (1/50 PAL, 1/60 NTSC)
SS_TICK120	1/120 second
SS_TICK240	1/240 second
SS_NOTICK	1/60 second*
Any resolution (60-240)	1/tick_mode seconds
Any resolution   SS_NOTICK	1/tick_mode seconds*

\* SsSeqCalledTbyT() is called automatically every tick, except when *tick\_mode* is SS\_NOTICK or (any resolution | SS\_NOTICK). In those cases, the program must call SsSeqCalledTbyT() at the specified timing.

"Any resolution" means that you specify a value between 60-240, and the resolution is  $1/tick_mode$ . Example:  $tick_mode = 65 | SS_NOTICK$  sets up a resolution of 1/65th second.

The OS Root Counter RCntCNT3 is used to generate VSYNC timing. Therefore, if you use SS\_TICK50 with MODE\_PAL (specified in SetVideoMode()), or SS\_TICK60 with MODE\_NTSC, or SS\_TICKVSYNC, you shouldn't use RCntCNT3 for any other timing resolution.

The OS Root Counter RCntCNT2 is used for all other tick modes. Therefore, you shouldn't use RCntCNT2 for any other timing resolution.

### See also

SsStart(), SsSeqCalledTbyT(), SetVideoMode() (see libetc), SsSetTickCallback()

## **SsSetVoiceMask**

Block voice allocation system from using the specified voices.

Library	Header File	Introduced	Documentation Date
libsnd.lib	libsnd.h	4.1	12/14/98

### Syntax

void SsSetVoiceMask(

voices that libsnd allocation system will not have access to. Specify the voices with the bits SPU 0CH..SPU 23CH.

### Explanation

u\_long s\_voice)

Blocks the voices specified in the bit mask *s\_voice* from being accessed by the libsnd voice allocation system. These voices are then available for use via libspu calls or SsUtKeyOnV() calls. This function differs from SsSetReservedVoice() in that a non-contiguous block of voices may be specified. For example, SsSetVoiceMask(6) gives the libsnd voice allocation system access to 22 voices - voices 0 and 3-23, while SsSetReservedVoice(22) gives it access to voices 0-21. The two functions may be used together, so that individual voices within the limits set by SsSetReservedVoice() may be blocked, but an easier method is to make one call to SsSetVoiceMask().

SsAllocateVoices() doesn't include code to block these voices from the libsnd voice allocation system.

#### See also

SsGetVoiceMask(), SsSetReservedVoice()

## **SsSetVoiceSettings**

Set internal libsnd variables for a voice.

Library	Header File	Introduced	Documentation Date
libsnd.lib	libsnd.h	4.1	12/14/98

### Syntax

void SsSetVoiceSettings(	
long voice,	Voice number (0-23)
<pre>SndVoiceStats *Snd_v_attr)</pre>	Voice attributes to be set

### Explanation

Hooks into the internal libsnd variables before key on of sound so that libsnd functions such as SsUtPitchBend() can be used to alter the *voice* after key on.

The voice attributes *Snd\_v\_attr* must be set as follows:

- vagld: VAG number which tone to be keyed on points to. Can be obtained by using SsUtGetVagAtr().
- vabld: VAB in which information for tone to be keyed on resides.
- *pitch*: Original playback rate of tone. May be obtained by using SsFindPitch() or by creating a userdefined pitch lookup table.
- *vol*: Maximum volume at which tone will be played back. Choose the greater value between left and right channel. Negative values are not valid (*vol* is invalid when used with 3D sound), and values range from 0-127.
- *pan*: Relative pan value at which tone will be keyed on at. Not valid with 3D sound. Use the formula *pan* = *volr* \* 64/ *voll* if *volr*>*voll* and *pan* = max volume (either 0x3ff or 127) *voll* \* 64/ *volr* if *voll*>*volr*. If *voll* = *volr*, *pan* = 64.
- note: Note at which tone will be keyed on.
- *tone*: Tone number to be keyed on. Determined by comparing the desired note with the *min* and *max* members of VagAtr for all tones within the specified program and *vabld*.
- prog\_num: The program number within which the tone information resides.
- prog\_actual: The "real" program number within which the tone information resides. The "real" number is only incremented by valid programs (programs containing one or more tones) and so may differ from the program number. Example: In a VAB with valid programs 0-10 and 100-127, the prog\_num of program 127 = 127, while the prog\_actual of program 127 = 38. This number is used to calculate the offset of tone information in the VAB header and may be obtained using SsGetActualProgFromProg().

This function should only be used as part of the series: SsBlockVoiceAllocation() -> SsAllocateVoices()-> SsSetVoiceSettings()-> SsQueueRegisters()-> SsQueueKeyOn()-> SsQueueReverb() -> SsUnBlockVoiceAllocation()

#### See also

SndRegisterAttr(), SndVoiceStats(), SndVolume2(), SsAllocateVoices(), SsBlockVoiceAllocation(), SsGetActualProgFromProg(), SsPitchFromNote(), SsQueueKeyOn(), SsQueueRegisters(), SsQueueReverb(), SsUnBlockVoiceAllocation(), SsVoiceCheck()

## SsStart

Start the sound system.

Library	Header File	Introduced	Documentation Date
libsnd.lib	libsnd.h	2.x	12/14/98

## Syntax

void SsStart(void)

## Explanation

Starts the sound system.

When SsSetTickMode() is used to set a mode that calls SsSeqCalledTbyT() automatically, this function causes SsSeqCalledTbyT() to be called each tick.

### See also

SsEnd(), SsSetTickMode(), SsSeqCalledTbyT()

# SsStart2

Start the sound system (VSyncCallback version).

Library	Header File	Introduced	Documentation Date
libsnd.lib	libsnd.h	3.1	12/14/98

## Syntax

void SsStart(void)

## Explanation

Starts the sound system.

When SsSetTickMode() is used to set a mode that calls SsSeqCalledTbyT() automatically, this function causes SsSeqCalledTbyT() to be called each tick.

SsStart2() must be used when the tick mode is equal to the TV's sync rate (e.g. SS\_TICK60 on NTSC or SS\_TICK50 on PAL). It may be used otherwise.

### See also

SsStart(), SsEnd(), SsSetTickMode(), SsSeqCalledTbyT()

# **SsUnBlockVoiceAllocation**

Release voice allocation system used by SsUtKeyOn(), SsUtKeyOnV(), and MIDI key on commands.

Library	Header File	Introduced	Documentation Date
libsnd.lib	libsnd.h	4.1	12/14/98

## Syntax

char SsUnBlockVoiceAllocation(void)

### Explanation

Releases the voice allocation system used by SsUtKeyOn(), SsUtKeyOn(), SsAllocateVoices(), and MIDI key on commands. Must follow every call to SsBlockVoiceAllocation().

This function should only be used as part of the series: SsBlockVoiceAllocation() -> SsAllocateVoices()-> SsSetVoiceSettings()-> SsQueueRegisters()-> SsQueueKeyOn()-> SsQueueReverb() -> SsUnBlockVoiceAllocation().

### **Return value**

1 if successful; -1 if voice allocation system was not currently blocked.

### See also

SndRegisterAttr(), SndVoiceStats(), SndVolume2(), SsAllocateVoices(), SsBlockVoiceAllocation(), SsGetActualProgFromProg(), SsPitchFromNote(), SsQueueKeyOn(), SsQueueRegisters(), SsQueueReverb(), SsSetVoiceSettings(), SsVoiceCheck()

# SsUtAllKeyOff

Key off all voices.

Library	Header File	Introduced	Documentation Date
libsnd.lib	libsnd.h	3.0	12/14/98

## **Syntax**

void SsUtAllKeyOff( short mode) Always 0

## Explanation

Keys off all voices used by the libsnd voice allocation system, as set by SsSetReservedVoice() and SsSetVoiceMask().

# **SsUtAutoPan**

Automatically change panning.

Library	Header File	Introduced	Documentation Date
libsnd.lib	libsnd.h	2.x	12/14/98

# Syntax

short SsUtAutoPan(	
short VC,	Voice number (0-23)
short start_pan,	Panning change start value (0-127)
short end_pan,	Panning change end value (0-127)
short delta_time)	Change time in ticks (0-10800)

## Explanation

Linearly changes the panning from *start\_pan* to *end\_pan* at *delta\_time* (in ticks) for voice *vc*.

## **Return value**

0 if successful; -1 if unsuccessful.

## See also

SsUtKeyOn(), SsUtKeyOnV(), SsVoKeyOn()

# **SsUtAutoVol**

Automatically change voice volume.

Library	Header File	Introduced	Documentation Date
libsnd.lib	libsnd.h	2.x	12/14/98

# Syntax

Voice number (0-23)
Volume change start value (0-127)
Volume change end value (0-127)
Change time in ticks (0-10800)

## Explanation

Linearly changes the volume from *start\_vol* to *end\_vol* at *delta\_time* (in ticks) for voice *vc*.

## **Return value**

0 if successful; -1 if unsuccessful.

## See also

SsUtKeyOn(), SsUtKeyOnV(), SsVoKeyOn()

# SsUtChangeADSR

Change ADSR.

Library	Header File	Introduced	Documentation Date
libsnd.lib	libsnd.h	2.x	12/14/98

# Syntax

short SsUtChangeADSR(	
short VC,	Voice number (0-23)
short vabld,	VAB number (0-31) returned by SsVabOpenHead()
short prog,	Program number (0-127)
short old_note,	Previous pitch specification in half-tone units (note number)(0-127)
u_short adsr1,	ADSR1
u_short adsr2)	ADSR2

# Explanation

Changes the ADSR of the key on voice using SsUtKeyOn().

# **Return value**

0 if successful; -1 if unsuccessful.

# See also

SsUtKeyOn(), SsUtKeyOnV(), SsVoKeyOn(), SsVabOpenHead()

# **SsUtChangePitch**

Change the pitch.

Library	Header File	Introduced	Documentation Date
libsnd.lib	libsnd.h	2.x	12/14/98

# Syntax

short SsUtChangePitch(	
short voice,	Voice number (0-23)
short vabld,	VAB number (0-31) returned by SsVabOpenHead()
short prog,	Program number (0-127)
short old_note,	Previous pitch specification in semitones (note number) (0-127)
short old_fine,	Previous fine pitch specification (100/127 cents) (0-127)
short new_note,	New pitch specification in semitones (note number) (0-127)
short new_fine)	New fine pitch specification (100/127 cents) (0-127)

# Explanation

Changes the pitch of the voice.

## **Return value**

0 if successful; -1 if unsuccessful.

# See also

SsUtPitchBend(), SsUtKeyOn(), SsUtKeyOnV(), SsVoKeyOn()

# SsUtFlush

Execute remaining queued KeyOn/KeyOff requests.

Library	Header File	Introduced	Documentation Date
libsnd.lib	libsnd.h	3.0	12/14/98

### Syntax

void SsUtFlush(void)

## Explanation

Executes the remaining KeyOn/KeyOff requests that have been queued.

Normally, flushing is performed by an automatic Sound Library interrupt (when the tick mode isn't SS\_NOTICK) or by a clear call of SsSeqCalledTbyT (when the tick mode is SS\_NOTICK). This function can also be used for flushing. It's necessary to wait an interval of at least 1/44100 sec between consecutive calls to this function and/or SsSeqCalledTbyT().

### See also

# **SsUtGetDetVVol**

Get detailed value of voice volume.

Library	Header File	Introduced	Documentation Date
libsnd.lib	libsnd.h	2.x	12/14/98

# Syntax

short SsUtGetDetVVol(	
short VC,	Voice number (0-23)
short *detvoll,	Pointer to detailed volume, left (0-16383)
short *detvolr)	Pointer to detailed volume, right (0-16383)

## Explanation

Returns the detailed value of the voice volume.

## **Return value**

0 if successful, -1 if unsuccessful.

## See also

SsUtSetDetVVol(), SsUtKeyOn(), SsUtKeyOnV(), SsVoKeyOn()

# **SsUtGetProgAtr**

Get a program attribute table.

Library	Header File	Introduced	Documentation Date
libsnd.lib	libsnd.h	2.x	12/14/98

# Syntax

short SsUtGetProgAtr(	
short vabld,	VAB numbe
short progNum,	Program nui
ProgAtr *progatrptr)	Pointer to pr

/AB number (0-31) returned by SsVabOpenHead() Program number (0-127) Pointer to program attribute table

# Explanation

Specifies a VAB number and a program number, and returns the VAB attribute table to progatrptr.

## **Return value**

0 if successful, -1 if unsuccessful.

## See also

SsUtSetProgAtr(), ProgAtr()

# **SsUtGetReverbType**

Get a reverb type.

Library	Header File	Introduced	Documentation Date
libsnd.lib	libsnd.h	3.0	12/14/98

## Syntax

short SsUtGetReverbType(void)

## Explanation

Obtains the current reverb type value.

## **Return value**

Current reverb type value.

## See also

SsUtSetReverbType().

# **SsUtGetVabHdr**

Get VAB attribute header.

Library	Header File	Introduced	Documentation Date
libsnd.lib	libsnd.h	2.x	12/14/98

# Syntax

short SsUtGetVabHdr(	
short vabld,	VAB number (0-31) returned by SsVabOpenHead()
VabHdr *vabhdrptr)	Pointer to VAB attribute header
Evalenation	

# Explanation

Returns the VAB attribute header to *vabhdrptr* of the VAB specified by *vabid*.

# **Return value**

0 if successful, -1 if unsuccessful.

## See also

VabHdr()

# **SsUtGetVagAddr**

Get an SPU buffer address stored by VAG.

Library	Header File	Introduced	Documentation Date
libsnd.lib	libsnd.h	3.1	12/14/98

# Syntax

long SsUtGetVagAddr(	
short vabld,	VAB data id
short vagld)	VAG data id

## Explanation

Given VAB id (0-15) and VAG id (1-254), this function returns a 32-bit SPU buffer address (as bytes) stored by VAG.

## **Return value**

An SPU buffer address stored by VAG.

### See also

SsVabOpenHead()

# **SsUtGetVagAddrFromTone**

Get SPU buffer address where VAG data is stored.

Library	Header File	Introduced	Documentation Date
libsnd.lib	libsnd.h	3.3	12/14/98

## Syntax

u_long SsUtGetVagAddrFromTone(	
short vabid,	VAB id
short progid,	Program number
short toneid)	Tone number

### Explanation

This function returns the address in the sound buffer where the VAG wave form data with the specified VAB id, program number, and tone number are transferred.

#### **Return value**

Address in the sound buffer. If it fails, it returns -1.

#### See also

# **SsUtGetVagAtr**

Get tone attribute table (VagAtr).

Library	Header File	Introduced	Documentation Date
libsnd.lib	libsnd.h	2.x	12/14/98

# Syntax

### short SsUtGetVagAtr(

short vabld,	VAB number (0-31) returned by SsVabOpenHead()
short progNum,	Program number (0-127)
short toneNum,	Tone number (0-15)
VagAtr *vagatrptr)	Pointer to tone attribute table

## Explanation

Specifies a VAB number, a program number, and a tone number, and returns a tone attribute table to *vagatrptr*.

### **Return value**

0 if successful, -1 if unsuccessful.

## See also

SsUtSetVagAtr(), VagAtr()

# **SsUtGetVBaddrInSB**

Get address in sound buffer to which VAB data has been transferred.

Library	Header File	Introduced	Documentation Date
libsnd.lib	libsnd.h	3.0	12/14/98

## **Syntax**

u\_long SsUtGetVBaddrInSB( short vabid) VAB id

# Explanation

Returns the address inside the sound buffer to which the start of the VAB data specified by *vabid* has been transferred.

# **Return value**

Address inside the sound buffer. Returns -1 if unsuccessful.

### See also

# **SsUtGetVVol**

Get voice volume.

Library	Header File	Introduced	Documentation Date
libsnd.lib	libsnd.h	2.x	12/14/98

# **Syntax**

#### short SsUtGetVVol( short

short vc,	Voice number (0-23)	
short *voll,	Pointer to volume, left (0-127)	
short *volr)	Pointer to volume, right (0-127)	

## Explanation

Returns a volume value for a voice.

## **Return value**

0 if successful, -1 if unsuccessful.

## See also

SsUtSetVVol(), SsUtKeyOn(), SsUtKeyOnV(), SsVoKeyOn()

# SsUtKeyOff

Key off voice.

Library	Header File	Introduced	Documentation Date
libsnd.lib	libsnd.h	3.0	12/14/98

# Syntax

-	
short SsUtKeyOff(	
short voice,	Voice number (0-23) access number
short vabld,	VAB number (0-31) returned by SsVabOpenHead()
short prog,	Program number (0-127)
short tone,	Tone number (0-15)
short note)	Pitch specification in half-tone units (note number) (0-127)
Explanation	

Keys off the voice.

## **Return value**

0 if successful, -1 if unsuccessful.

## See also

SsUtKeyOn(), SsUtKeyOnV(), SsVoKeyOn()

# SsUtKeyOffV

Key off a voice.

Library	Header File	Introduced	Documentation Date
libsnd.lib	libsnd.h	3.0	12/14/98

# Syntax

# short SsUtKeyOffV( short voice)

Voice number (0-23)

# Explanation

Keys off the voice specified by voice (0-23).

# **Return value**

0 if successful, -1 if unsuccessful.

## See also

SsUtKeyOnV()

# SsUtKeyOn

Key on a voice.

Library	Header File	Introduced	Documentation Date
libsnd.lib	libsnd.h	3.0	12/14/98

# Syntax

short SsUtKeyOn(	
short vabld,	VAB number (0-31) returned by SsVabOpenHead()
short prog,	Program number (0-127)
short tone,	Tone number (0-15)
short note,	Pitch specification in semitones (note number) (0-127)
short fine,	Detailed pitch specification (100/127 cents) (0-127)
short voll,	Volume, left (0-127)
short volr)	Volume, right (0-127)

## Explanation

Keys on the voice specified by the VAB number, the program number (0-127), and the tone number (0-15) at the specified pitch and volume, and returns the allocated voice number.

## **Return value**

The voice number (0-23) used for KeyOn. Returns -1 if unsuccessful.

## See also

SsUtKeyOff()

# **SsUtKeyOnV**

Key on a voice.

Library	Header File	Introduced	Documentation Date
libsnd.lib	libsnd.h	3.0	12/14/98

## Syntax

short SsUtKeyOnV(	
short voice,	Voice number (0-23)
short vabld,	VAB number (0-31) returned by SsVabOpenHead()
short prog,	Program number (0-127)
short tone,	Tone number (0-15)
short note,	Pitch specification in semitones (note number) (0-127)
short fine,	Detailed pitch specification (100/127 cents) (0-127)
short voll,	Volume, left (0-127)
short volr)	Volume, right (0-127)

## Explanation

Keys on the voice specified by the voice number (0-23), the VAB number, the program number (0-127), and the tone number (0-15) at the specified pitch and volume, and returns the allocated voice number.

## **Return value**

The voice number (0-23) used for KeyOn. Returns -1 if unsuccessful.

## See also

SsUtKeyOffV()

# **SsUtPitchBend**

Apply a pitch bend.

Library	Header File	Introduced	Documentation Date
libsnd.lib	libsnd.h	2.x	12/14/98

# Syntax

short SsUtPitchBend(	
short voice,	Voice number (0-23)
short vabld,	VAB number (0-31) returned by SsVabOpenHead()
short prog,	Program number (0-127)
short note,	Pitch specification in half-tone units (note number) (0-127)
short pbend)	Pitch-bend value (0-127)

# Explanation

Applies a pitch bend (0-127, 64:center) to the voice.

# **Return value**

0 if successful, -1 if unsuccessful.

## See also

SsUtChangePitch(), SsUtKeyOn(), SsUtKeyOnV(), SsVoKeyOn()

# SsUtReverbOff

Turn off Reverb.

Library	Header File	Introduced	Documentation Date
libsnd.lib	libsnd.h	3.0	12/14/98

# Syntax

void SsUtReverbOff(void)

# Explanation

Turns off global Reverb.

## See also

SsUtReverbOn()

# SsUtReverbOn

Turn on Reverb.

Library	Header File	Introduced	Documentation Date
libsnd.lib	libsnd.h	3.0	12/14/98

# Syntax

void SsUtReverbOn(void)

# Explanation

Turns on global Reverb at the type and depth set by SsUtSetReverbType() and SsUtSetReverbDepth().

# See also

SsUtReverbOff(), SsUtSetReverbType(), SsUtSetReverbDepth()

# **SsUtSetDetVVol**

Set a detailed value of voice volume.

Library	Header File	Introduced	Documentation Date
libsnd.lib	libsnd.h	3.0	12/14/98

# Syntax

# short SsUtSetDetVVol(

short VC,	Voice number (0-23)
short detvoll,	Detailed volume, left (0-16383)
short detvolr)	Detailed volume, right (0-16383)

## Explanation

Sets the detailed value of voice volume.

## **Return value**

0 if successful, -1 if unsuccessful.

## See also

SsUtGetDetVVol(), SsUtKeyOn(), SsUtKeyOnV(), SsVoKeyOn()

# **SsUtSetProgAtr**

Set a program attribute table.

Library	Header File	Introduced	Documentation Date
libsnd.lib	libsnd.h	2.x	12/14/98

# Syntax

short SsUtSetProgAtr(	
short vabld,	VAB number (0-31) from the return value of the function SsVabOpen()
short progNum,	Program number (0-127)
ProgAtr *progatrptr)	Pointer to program attribute table
Explanation	

## Explanation

Specifies a VAB number and a program number, and changes the program attribute table, progatrptr.

- Change allowed: *mvol*, *mpan*, *prior*, *mode*, *attr*
- Change not allowed: tones, reserved0, reserved1, reserved2

## **Return value**

0 if successful, -1 if unsuccessful.

## See also

SsUtGetProgAtr()

# **SsUtSetReverbDelay**

Set a Delay volume.

Library	Header File	Introduced	Documentation Date
libsnd.lib	libsnd.h	3.0	12/14/98

## Syntax

void SsUtSetReverbDelay( short delay) 0-127

# Explanation

Sets a delay time to be applied to Echo and Delay type reverb.

# See also

# **SsUtSetReverbDepth**

Set a reverb depth.

Library	Header File	Introduced	Documentation Date
libsnd.lib	libsnd.h	3.0	12/14/98

## Syntax

# void SsUtSetReverbDepth( short Idepth,

short Idepth,	Left de
short rdepth)	Rlght d

epth (0-127) depth (0-127) Igi

# Explanation

Sets a reverb depth.

# See also

SsUtGetReverbType()

# **SsUtSetReverbFeedback**

Set a feedback volume.

Library	Header File	Introduced	Documentation Date
libsnd.lib	libsnd.h	3.0	12/14/98

## **Syntax**

void SsUtSetReverbFeedback(
short feedback)

Feedback (0-127)

# Explanation

Sets a feedback volume to be applied Echo and Delay type reverb.

# See also

# SsUtSetReverbType

Set reverb type.

Library	Header File	Introduced	Documentation Date
libsnd.lib	libsnd.h	3.0	12/14/98

## **Syntax**

short SsUtSetReverbType(short type)Reverb type

# Explanation

Sets reverb type.

### Table 14-5: Reverb Type Overview (See Sound Delicatessen DSP)

Туре	Mode	Delay time	Feedback
SPU_REV_TYPE_OFF	off	Х	Х
SPU_REV_TYPE_ROOM	room	Х	Х
SPU_REV_TYPE_STUDIO_A	studio (small)	Х	Х
SPU_REV_TYPE_STUDIO_B	studio (med)	Х	Х
SPU_REV_TYPE_STUDIO_C	studio (big)	Х	Х
SPU_REV_TYPE_HALL	hall	Х	Х
SPU_REV_TYPE_SPACE	space echo	Х	Х
SPU_REV_TYPE_ECHO	echo	0	0
SPU_REV_TYPE_DELAY	delay	0	0
SPU_REV_TYPE_PIPE	pipe echo	Х	Х

When a reverb type is set, reverb depth is automatically set to 0. Because noise occurs as soon as depth is set if data remains in the reverb work area, follow the procedure below:

SsUtSetReverbType (SS\_REV...);

SsUtReverbOn();

Wait for several seconds.

SsUtSetReverbDepth (64, 64);

# **Return value**

The Type number that was set, if setting was correctly performed; otherwise -1.

## See also

SsUtGetReverbType()

# **SsUtSetVabHdr**

Set a VAB attribute header.

Library	Header File	Introduced	Documentation Date
libsnd.lib	libsnd.h	2.x	12/14/98

# Syntax

short SsUtSetVabHdr(	
short vabld,	VAB number (0-31) returned by SsVabOpenHead()
VabHdr *vabhdrptr)	Pointer to VAB attribute header

### Explanation

Specifies the VAB number (the return value of SsVabOpenHead()) and changes the VAB attribute header, *vabhdrptr*.

- Setting allowed: mvol, pan, attr1, attr2 only
- Setting not allowed: form, ver, id, fsize, reserved0, ps, ts, vs, reserved 1

## **Return value**

0 if successful, -1 if unsuccessful.

## See also

SsUtGetVabHdr()

# SsUtSetVagAtr

Set a tone attribute table (VagAtr).

Library	Header File	Introduced	Documentation Date
libsnd.lib	libsnd.h	2.x	12/14/98

# Syntax

short SsUtSetVagAtr(	
short vabld,	VAB number (0-31) from the return value of the function SsVabOpen()
short progNum,	Program number (0-127)
short toneNum,	Tone number (0-15)
VagAtr *vagatrptr)	Pointer to tone attribute table

## Explanation

Specifies a VAB number, a program number, and a tone number, and changes a tone attribute table, *vagatrptr*.

Change allowed: Items in VagAtr that are not listed below.

Change not allowed: prog, vag, reserved1, reserved2, reserved[0-3]

## **Return value**

0 if successful, -1 if unsuccessful.

## See also

SsUtGetVagAtr(), VagAtr()

# **SsUtSetVVol**

Set voice volume.

Library	Header File	Introduced	Documentation Date
libsnd.lib	libsnd.h	2.x	12/14/98

# Syntax

short SsUtSetVVol(	
short VC,	Voice number (0-23)
short voll,	Volume, left (0-127)
short volr)	Volume, right (0-127)

## Explanation

Sets the left and right volumes of the specified voice, *vc*. Since libsnd uses an exponential volume calculation for sounds being keyed on, the input volumes *voll* and *volr* are modified as follows:

|vol = voll\*voll/127|vol = volr\*volr/127

## **Return value**

0 if successful, -1 if unsuccessful.

## See also

SsUtGetVVol(), SsUtKeyOn(), SsUtKeyOnV(), SsVoKeyOn()

# **SsVabClose**

Close VAB data file.

Library	Header File	Introduced	Documentation Date
libsnd.lib	libsnd.h	2.x	12/14/98

## Syntax

void SsVabClose(
short vab\_id)

VAB data id

# Explanation

Closes a VAB data file containing vab\_id.

Execute it after closing the SEQ/SEP which use the specified VAB data ID.

# See also

SsVabOpen(), SsVabTransBody(), SsVabTransBodyPartly()

# **SsVabFakeBody**

Assign a VAB ID to VAB data in the sound buffer.

Library	Header File	Introduced	Documentation Date
libsnd.lib	libsnd.h	3.0	12/14/98

### Syntax

short SsVabFakeBody(
short vabid) VAB id

## Explanation

After SsVabFakeHead() has established a VAB header in RAM, this function assigns a VAB ID to VAB body data that already exists in the sound buffer, without actually performing the transfer. It isn't necessary to call SsVabTransCompleted() after calling this function.

SsVabFakeHead() and SsVabFakeBody() must be used together with SsVabOpenHeadSticky(); they cannot be used together with SsVabOpenHead().

## **Return value**

VAB Identifying number. Returns -1 if unsuccessful.

### See also

SsVabFakeHead(), SsVabOpenHeadSticky(), SsVabTransBody(), SsVabTransBodyPartly()

# **SsVabFakeHead**

Open a new VAB header for a given VAB body.

Library	Header File	Introduced	Documentation Date
libsnd.lib	libsnd.h	3.0	12/14/98

## Syntax

short SsVabFakeHead(	
u_char *addr,	Pointer to VH leading address
short vabid,	Desired VAB ID. If -1, the library makes the allocation.
u_long sbaddr)	Address of VB inside the sound buffer.

## Explanation

Associates new VAB header data with a given VabBody.

When vabid is -1, the function searches for an empty VAB ID (0 - 15) and allocates it.

*sbaddr* is the starting address in the sound buffer of the VabBody. It is necessary to call SsVabFakeBody() next so that an actual data transfer doesn't have to be performed.

SsVabFakeHead() and SsVabFakeBody() must be used together with SsVabOpenHeadSticky(); they cannot be used together with SsVabOpenHead().

## **Return value**

VAB Identifying number. Returns -1 if unsuccessful.

## See also

SsVabFakeBody(), SsUtGetVBaddrInSB(), SsVabOpenHead(), SsVabOpenHeadSticky()

# **SsVabOpen**

Open VAB data. (Not recommended for use)

Library	Header File	Introduced	Documentation Date
libsnd.lib	libsnd.h	3.0	12/14/98

### Syntax

short SsVabOpen(	
u_char *addr,	Pointer to start address of VAB data in main storage
VabHdr *vab_header)	Pointer to address to VAB header structure corresponding to VAB id

### Explanation

Analyzes the VAB data header in main memory, stores the header value in *vab\_header*, and returns the VAB id. It also transmits to the SPU local memory the VAG data group (wave form) data contained in VAB.

**Note:** This function is no longer recommended for use. Instead, use SsVabOpenHead() and SsVabTransBody() or SsVabTransfer().

## **Return value**

VAB id identifying the given VAB. On failure, -1 is returned.

### See also

SsVabClose(), SsVabOpenHead(), SsVabTransBody()

# **SsVabOpenHead**

Open a VAB header.

Library	Header File	Introduced	Documentation Date
libsnd.lib	libsnd.h	3.0	12/14/98

## Syntax

short SsVabOpenHead(	
u_char *addr,	Start address of VAB header (.VH) in main memory
short vabid)	VAB ID

## Explanation

Sets up a VAB header list in main memory so that it can be used by the Sound Library. A VAB ID may be specified to be used for opening, or if *vabid* is set to -1, the function allocates an empty VAB ID (0 - 15) if there is one. Execute SsVabTransBody() to transfer the VAB body to the SPU RAM, and SsVabTransCompleted() to confirm completion of the transfer.

This function reserves an area in SPU RAM for the VAB body in multiples of 64 bytes. Therefore, this area can be larger than the actual VAB body by up to 48 bytes (since the body is in sections of 16 bytes).

## **Return value**

VAB identification number.

Returns -1 if unsuccessful. See error codes under SsVabOpenHeadSticky() for details (p. 14-126). Also returns error if there isn't enough room in SPU RAM for the VAB.

#### See also

SsVabTransBody(), SsVabTransBodyPartly(), SsVabOpenHeadSticky(), SsVabTransfer(), SsVabTransCompleted()

# **SsVabOpenHeadSticky**

Open a VAB header and specify transfer address in sound buffer.

Library	Header File	Introduced	Documentation Date
libsnd.lib	libsnd.h	3.0	12/14/98

### Syntax

short SsVabOpenHeadSticky(	
u_char *addr,	Start address of VAB header (.VH) in main memory
short vabid,	Desired VAB ID or -1
u_long sbaddr)	Start address in sound buffer where VabBody is to be
	transferred

### Explanation

Sets up a VAB header list in main memory so that it can be used by the sound library. *vabid* specifies a VAB ID to be opened; if *vabid* is set to -1, an empty VAB ID (0 - 15) is allocated, if there is one.

Set *sbaddr* to the address for transferring VabBody (.VB) to the sound buffer, within the range of 0x1010 to 0x7ffff. Take the VabBody size into consideration so that doesn't overwrite the reverb work area.

Call SsVabTransBody() or SsVabTransBodyPartly() later to transfer VabBody to *sbaddr*. Since the .VB transfer is done in 64-byte usnits, the size written to the sound buffer may be larger than the actual .VB size.

In general, you should either:

- Use SsVabOpenHeadSticky() and do your own memory management, or
- Use SsVabOpenHead() along with other routines that use libspu memory management, such as SsVabTransfer(), SpuMalloc(), SpuFree(), SpuMallocWithStartAddr(), and SpuReserveReverbWorkArea().

If you combine these two approaches, the consistency of the sound buffer can't be guaranteed.

## **Return value**

VAB identifying number.

Returns -1 if unsuccessful, in the following cases:

- The specified VabID was already open.
- The specified VabID is not within the range 0-15.
- The number of VABs allowed to be open simultaneously (16) was exceeded.
- The VAB header doesn't contain valid data.
- The size of the VabBody to be transferred will go past the end of SPU RAM.
- Could not confirm the end of the previous VabBody transfer using SsVabTransCompleted().

#### See also

SsVabOpenHead(), SsVabTransBody(), SsVabTransBodyPartly(), SsVabTransfer()

## **SsVabTransBody**

Transfer sound source data.

Library	Header File	Introduced	Documentation Date
libsnd.lib	libsnd.h	3.0	12/14/98

#### Syntax

short SsVabTransBody(	
u_char *addr,	VAB data start address
short vabid)	VAB ID

#### Explanation

After SsVabOpenHead() recognizes a header list, this function starts transferring sound source data (VAB body) in main memory to SPU local memory. Data is transferred in 64-byte units. Use SsVabTransCompleted() to confirm transfer completion.

The starting address (*addr*) in the sound buffer into which VabBody(.VB) is transferred must be in the range 0x1010-0x7ffff. It must take into account the size of the .VB, so that data is not transferred into the reverb work area.

#### **Return value**

VAB identifying number. Returns -1 if unsuccessful.

#### See also

SsVabOpenHead(), SsVabTransBodyPartly(), SsVabOpenHeadSticky(), SsVabTransfer()

### **SsVabTransBodyPartly**

Transfer sound source data in segments.

Library	Header File	Introduced	Documentation Date
libsnd.lib	libsnd.h	3.0	12/14/98

#### Syntax

short SsVabTransBodyPartly(	
u_char *addr,	Pointer to starting address of the segment transfer buffer
u_long bufsize,	Buffer size
short vabid)	VAB ID

#### Explanation

Starts transferring a VAB body in main memory, whose VAB header was opened with SsVabOpenHead(), to the sound buffer.

By continuously calling SsVabTransBodyPartly() while sequentially copying part of the sound source (VAB body) into the area indicated by *addr* with a size of *bufsize*, transfers may be made to a contiguous area within the sound buffer using only a limited area in main memory.

Since data is transferred in 64-byte units, *bufsize* must be a multiple of 64.

You must call SsVabTransCompleted() to verify whether each transfer has been completed before calling SsVabTransBodyPartly() again.

#### Return value

vabid, if transfer successful. Error codes are:

-2: The size of the sound source data (VAB body) inherited from SsVabOpenHead() has not been completely transferred

-1: Transfer failed

#### See also

SsVabOpenHead(), SsVabTransBody(), SsVabOpenHeadSticky(), SsVabTransfer()

## **SsVabTransCompleted**

Get VAB data transfer state.

Library	Header File	Introduced	Documentation Date
libsnd.lib	libsnd.h	3.0	12/14/98

#### **Syntax**

#### short SsVabTransCompleted(

**short** *immediateFlag*) Transfer status recognition flag

#### Explanation

Determines whether data transfer to SPU local memory has terminated.

If *immediateFlag* is SS\_IMMEDIATE, the function returns the transfer state immediately. If *immediateFlag* is SS\_WAIT\_COMPLETED, the function loops until transfer is completed.

#### **Return value**

1 if the transfer has been completed, 0 if the transfer is ongoing.

#### See also

SsVabOpenHead(), SsVabOpenHeadSticky(), SsVabTransfer(). SsVabTransBody(), SsVabTransBodyPartly()

### **SsVabTransfer**

Recognize and transfer sound source data.

Library	Header File	Introduced	Documentation Date
libsnd.lib	libsnd.h	3.0	12/14/98

ว number) 1

#### Explanation

Recognizes a sound source header list (VH data) specified by *vh\_addr* and transfers sound source data (VB data) specified by *vb\_addr*, to the sound buffer. The VAB ID number is specified in the argument *vabid*. When *vabid* is -1, the function searches for an empty VAB ID (0-15) and allocates it. *i\_flag* determines whether the function should wait until transfer is completed or return immediately after the transfer starts, then check with SsVabTransCompleted().

#### **Return value**

VAB ID number, if successful. Error codes are:

-1:	VAB ID cannot be allocated or invalid VH
-2:	Invalid VB
-3 and lower:	Other error

#### See also

SsVabOpenHead(), SsVabOpenHeadSticky(), SsVabTransBody(), SsVabTransBodyPartly(), SsVabTransCompleted()

## **SsVoiceCheck**

Verify tone information played by a voice that is to be modified.

Library	Header File	Introduced	Documentation Date
libsnd.lib	libsnd.h	4.1	12/14/98

#### Syntax

short SsVoiceCheck(	
long voice,	Voice number containing tone information to be verified (0-23)
long vabld,	The upper 8 bits of the lower 2 bytes of <i>vabId</i> contain the VAB ID returned by SsVabOpenHead(), and the lower 8 bits of the lower 2 bytes of <i>vabId</i> contain the program number containing the tone information to be verified
short note)	The note at which the tone to be verified was originally keyed on

#### Explanation

Verifies that the tone information played by a voice that is to be modified (key off, reverb change, pitch change etc.) is the intended tone information; that is, that the voice was not allocated to a different tone than the tone specified by *vabld* and *note*.

Should be called before each call to SsQueueRegisters() after key on of sound has occurred.

#### **Return value**

0 if successful; -1 if tone information is different than tone specified by *vabld* and *note* or *voice* is out of range.

#### See also

SndRegisterAttr(), SndVoiceStats(), SndVolume2(), SsAllocateVoices(), SsBlockVoiceAllocation(), SsGetActualProgFromProg(), SsPitchFromNote(), SsQueueKeyOn(), SsQueueRegisters(), SsQueueReverb(), SsSetVoiceSettings(), SsUnBlockVoiceAllocation()

# **SsVoKeyOff**

Key off.

Library	Header File	Introduced	Documentation Date
libsnd.lib	libsnd.h	3.0	12/14/98

### Syntax

long SsVoKeyOff(	
long vab_pro,	VAB data id and program number
long pitch)	Pitch

### Explanation

Of the lower 16 bits of *vab\_pro*, the upper 8 bits are used for VAB id, and the lower 8 bits specify a program number. Of the lower 16 bits of *pitch*, the upper 8 bits specify a key number in MIDI standard. To specify a finer pitch, specify a key number in the lower 8 bits of pitch in 1/128 semitones.

#### **Return value**

The keyed off voice number.

See also

SsVoKeyOn()

## SsVoKeyOn

Key on.

Library	Header File	Introduced	Documentation Date
libsnd.lib	libsnd.h	3.0	12/14/98

#### Syntax

long SsVoKeyOn(	
long vab_pro,	VAB data id and program number
long pitch,	Pitch
u_short volL,	L channel volume
u_short volR)	R channel volume

### Explanation

Of the lower 16 bits of *vab\_pro*, the upper 8 bits are used for VAB id, and the lower 8 bits specify a program number. Of the lower 16 bits of *pitch*, the upper 8 bits specify a key number in MIDI standard. To specify a finer pitch, specify a key number in the lower 8 bits of pitch in 1/128 semitone units. The sound specified by *vab\_pro* and *pitch* is keyed on at the specified *voll* and *volr*.

KeyOn with volume set to 0 is the same as SsVoKeyOff().

#### **Return value**

Voices which were keyed on. To determine if a specific voice was keyed on, AND the return value and the appropriate voice bit SPU\_xxCH (xx=0-23). If the value is non-zero, the voice was keyed on.

#### See also

SsVoKeyOff()

### Chapter 15: Basic Sound Library Table of Contents

SpuCommonAttr         15-5           SpuExodeData         15-6           SpuExtAttr         15-9           SpuExtAttr         15-9           SpuEwerbAttr         15-9           SpuEwerbAttr         15-10           SpuEorbAttr         15-11           SpuEorbAttr         15-12           SpuVolceAttr         15-12           SpuVolceAttr         15-13           SpuVolceAttr         15-14           SpuEorbAttr         15-15           SpuVolume         15-16           SpuVolume         15-17           SpuEdeAttr         15-16           SpuFush         15-17           SpuEdeCommonAttr         15-19           SpuEerCommonAttr         15-21           SpuEerCommonCDReverb         15-21           SpuEerCommonAttr         15-22           SpuEerCommonMasterVolume         15-22           SpuEerCommonMasterVolumeX         15-25           SpuEerCommonMasterVolumeX         15-25           SpuEerCommonMasterVolumeX         15-25           SpuEerNotice         15-33           SpuEerNotice         15-34           SpuEerNoticeErverbModeEleadack         15-35           SpuEerNotice </th <th>Structures</th> <th></th>	Structures	
SpuEnv         15-7           SpuLVoiceAttr         15-9           SpuLVoiceAttr         15-10           SpuStPortPAttr         15-11           SpuStPortPattr         15-11           SpuStVoiceAttr         15-12           SpuStVoiceAttr         15-13           SpuVoiceAttr         15-14           Functions         15-15           SpuFlush         15-16           SpuFree         15-17           SpuGetCommonAttr         15-18           SpuGetCommonAttr         15-19           SpuGetCommonCDNix         15-22           SpuGetCommonCDNetwerb         15-22           SpuGetCommonCDNetwerb         15-22           SpuGetCommonMasterVolume         15-26           SpuGetCommonMasterVolumeX         15-26           SpuGetTommonMasterVolumeX         15-27           SpuGetTRQ         15-28           SpuGetTRQ         15-26           SpuGetTRQ         15-29           SpuGetTRQ         15-27           SpuGetTRQ         15-28           SpuGetTRQ         15-26           SpuGetTRQ         15-26           SpuGetTRQ         15-33           SpuGetTRQ         15-32 </th <th>SpuCommonAttr</th> <th>15-5</th>	SpuCommonAttr	15-5
SpuExtAttr         15-8           SpuLkvoiceAttr         15-10           SpuStEnv         15-11           SpuStVoiceAttr         15-13           SpuVolume         15-13           SpuVolume         15-13           SpuVolume         15-13           SpuVolume         15-13           SpuClearReverbWorkArea         15-15           SpuFree         15-17           SpuGetAllkeysStatus         15-18           SpuGetCommonAttr         15-19           SpuGetCommonAttr         15-20           SpuGetCommonCDVolume         15-22           SpuGetCommonMasterVolume         15-22           SpuGetCommonMasterVolumeX         15-22           SpuGetCommonMasterVolumeX         15-22           SpuGetRQ         15-23           SpuGetROM         15-23           SpuGetROM         15-24           SpuGetROM         15-22           SpuGetROM         15-25           SpuGetROM         15-26           SpuGetROA         15-27           SpuGetROA         15-28           SpuGetROA         15-28           SpuGetROA         15-33           SpuGetNiseeVoice         15-33	SpuDecodeData	15-6
SpuLVoiceAttr         15-9           SpuSteverbAttr         15-10           SpuStErv         15-11           SpuStVoiceAttr         15-12           SpuVoiceAttr         15-13           SpuVoiceAttr         15-14           Functions         15-14           SpuClearReverbWorkArea         15-15           SpuFlush         15-16           SpuEdearReverbWorkArea         15-17           SpuGetAllKysStatus         15-18           SpuGetCommonCDMix         15-19           SpuGetCommonCDNoix         15-22           SpuGetCommonCDNoix         15-22           SpuGetCommonCDVoiume         15-22           SpuGetCommonMasterVoiumeX         15-26           SpuGetCommonMasterVoiumeX         15-27           SpuGetCommonMasterVoiumeX         15-26           SpuGetMute         15-28           SpuGetMute         15-29           SpuGetMute <td>SpuEnv</td> <td>15-7</td>	SpuEnv	15-7
SpuReverbAttr         15-10           SpuStIv         15-11           SpuStVoiceAttr         15-13           SpuVoiceAttr         15-13           SpuVoiceAttr         15-13           SpuVoiceAttr         15-15           SpuClearReverbWorkArea         15-15           SpuFinsh         15-16           SpuGetAllkeysStatus         15-17           SpuGetCommonCDMix         15-20           SpuGetCommonCDMix         15-22           SpuGetCommonCDVolume         15-22           SpuGetCommonDVolume         15-22           SpuGetCommonMasterVolume         15-23           SpuGetCommonMasterVolumeXtr         15-26           SpuGetCommonMasterVolumeX         15-26           SpuGetRoAdtr         15-27           SpuGetRoAdtr         15-28           SpuGetRoAdtr         15-26           SpuGetRoAdtr         15-27           SpuGetRoAdtr         15-27           SpuGetRoAdtr         15-28           SpuGetRoAdtr         15-27           SpuGetRoAdtr         15-28           SpuGetRoverbModeDelayTime         15-31           SpuGetReverbModeDelayTime         15-33           SpuGetReverbModeFeedback         15-33 </td <td>SpuExtAttr</td> <td>15-8</td>	SpuExtAttr	15-8
SpuReverbAttr         15-10           SpuStIv         15-11           SpuStVoiceAttr         15-13           SpuVoiceAttr         15-13           SpuVoiceAttr         15-13           SpuVoiceAttr         15-15           SpuClearReverbWorkArea         15-15           SpuFinsh         15-16           SpuGetAllkeysStatus         15-17           SpuGetCommonCDMix         15-20           SpuGetCommonCDMix         15-22           SpuGetCommonCDVolume         15-22           SpuGetCommonDVolume         15-22           SpuGetCommonMasterVolume         15-23           SpuGetCommonMasterVolumeXtr         15-26           SpuGetCommonMasterVolumeX         15-26           SpuGetRoAdtr         15-27           SpuGetRoAdtr         15-28           SpuGetRoAdtr         15-26           SpuGetRoAdtr         15-27           SpuGetRoAdtr         15-27           SpuGetRoAdtr         15-28           SpuGetRoAdtr         15-27           SpuGetRoAdtr         15-28           SpuGetRoverbModeDelayTime         15-31           SpuGetReverbModeDelayTime         15-33           SpuGetReverbModeFeedback         15-33 </td <td>SpuLVoiceAttr</td> <td>15-9</td>	SpuLVoiceAttr	15-9
SpuStErv         15-12           SpuVolceAttr         15-13           SpuVolume         15-14           Functions         15-15           SpuClearReverbWorkArea         15-15           SpuClearReverbWorkArea         15-15           SpuClearReverbWorkArea         15-15           SpuClearReverbWorkArea         15-15           SpuGetAllKeysStatus         15-18           SpuGetCommonAttr         15-20           SpuGetCommonCDNaix         15-22           SpuGetCommonCDNaix         15-23           SpuGetCommonMasterVolume         15-23           SpuGetCommonMasterVolume         15-24           SpuGetCommonMasterVolumeX         15-25           SpuGetROMMonMasterVolumeX         15-26           SpuGetROVerbolumeX         15-26           SpuGetROVerbolumeX         15-26           SpuGetROVerbolumeX         15-26           SpuGetRoverbolumeX         15-26           SpuGetRoverbolumeX         15-27           SpuGetRoverbolumeX         15-28           SpuGetRoverbolumeX         15-26           SpuGetReverbModeDepth         15-33           SpuGetReverbModeDepth         15-33           SpuGetReverbModePeram         15-33		
SpuStVoiceAttr         15-12           SpuVolceAttr         15-13           SpuVolce         15-14           Functions         15-15           SpuFlush         15-16           SpuFree         15-17           SpuGetAllKeysStatus         15-16           SpuGetCommonAttr         15-19           SpuGetCommonCDNix         15-20           SpuGetCommonCDNeverb         15-22           SpuGetCommonCDVolume         15-22           SpuGetCommonMasterVolumeAttr         15-22           SpuGetCommonMasterVolumeX         15-25           SpuGetCommonMasterVolumeX         15-25           SpuGetKeyStatus         15-27           SpuGetKeyStatus         15-28           SpuGetKeyStatus         15-28           SpuGetNoiseVolumeX         15-28           SpuGetNoiseVolumeX         15-28           SpuGetReverb         15-33           SpuGetReverbNodeDelayTime         15-33           SpuGetReverbModeDelayTime         15-33           SpuGetReverbModeDelayTime         15-34           SpuGetReverbModeDelayTime         15-34           SpuGetReverbModeDelayTime         15-34           SpuGetReverbModeFeedback         15-39	•	
SpuVoiceAttr         15-13           SpuVolume         15-15           SpuClearReverbWorkArea         15-15           SpuFlush         15-16           SpuGetAllKeysStatus         15-17           SpuGetCommonAttr         15-17           SpuGetCommonCDNax         15-21           SpuGetCommonCDNeverb         15-22           SpuGetCommonCDNasterVolume         15-23           SpuGetCommonMasterVolumeX         15-26           SpuGetCommonMasterVolumeX         15-26           SpuGetCommonMasterVolumeX         15-26           SpuGetCommonMasterVolumeX         15-26           SpuGetReverb         15-27           SpuGetReverb         15-26           SpuGetReverbVolumeX         15-26           SpuGetReverbVolumeX         15-26           SpuGetReverbVolumeX         15-26           SpuGetReverbVolumeX         15-26           SpuGetReverbWodeDepth         15-33           SpuGetReverbWodeDepth         15-33           SpuGetReverbWodeDepth         15-33           SpuGetReverbWodePeedback         15-33           SpuGetReverbWodePeedback         15-33           SpuGetReverbWodePeedback         15-33           SpuGetReverbWodePeedback         <		
SpuVolume         15-14           Functions         15-15           SpuClearReverbWorkArea         15-15           SpuFiee         15-16           SpuFiee         15-17           SpuGetAllKeysStatus         15-18           SpuGetCommonCDMix         15-20           SpuGetCommonCDReverb         15-21           SpuGetCommonCDReverb         15-22           SpuGetCommonCDReverb         15-22           SpuGetCommonMasterVolume         15-22           SpuGetCommonMasterVolumeX         15-25           SpuGetCommonMasterVolumeX         15-26           SpuGetCommonMasterVolumeX         15-27           SpuGetMate         15-27           SpuGetMate         15-27           SpuGetMasterVolumeX         15-26           SpuGetMasterVolumeX         15-27           SpuGetMate         15-27           SpuGet	•	
Functions         SpuFlush         15-15           SpuFlush         15-17           SpuGetAllKeysStatus         15-17           SpuGetCommonAttr         15-18           SpuGetCommonCDMix         15-20           SpuGetCommonCDNewerb         15-21           SpuGetCommonCDNoume         15-22           SpuGetCommonMasterVolume         15-23           SpuGetCommonMasterVolumeAttr         15-24           SpuGetCommonMasterVolumeX         15-25           SpuGetCommonMasterVolumeX         15-26           SpuGetROAddr         15-27           SpuGetROAddr         15-27           SpuGetROAddr         15-26           SpuGetROAddr         15-26           SpuGetROAddr         15-27           SpuGetROAddr         15-27           SpuGetROAddr         15-28           SpuGetROAddr         15-28           SpuGetROAddr         15-29           SpuGetRoverStatus         15-30           SpuGetRoverStatus         15-30           SpuGetRoverboice         15-33           SpuGetRoverbModePeedpat         15-33           SpuGetRoverbModePeedpat         15-33           SpuGetRoverbModeParam         15-34           Sp		
SpuClearReverbWorkArea         15-15           SpuFlush         15-16           SpuFree         15-17           SpuGetAllKeysStatus         15-18           SpuGetCommonCDMix         15-20           SpuGetCommonCDNix         15-20           SpuGetCommonCDNeverb         15-21           SpuGetCommonCDReverb         15-22           SpuGetCommonMasterVolume         15-22           SpuGetCommonMasterVolumeAttr         15-23           SpuGetCommonMasterVolumeX         15-26           SpuGetROddr         15-27           SpuGetROddr         15-27           SpuGetROddr         15-26           SpuGetROddr         15-27           SpuGetROddr         15-27           SpuGetRoddr         15-27           SpuGetRoddr         15-27           SpuGetRoddr         15-27           SpuGetRoddr         15-27           SpuGetRoddr         15-28           SpuGetRoddr         15-29           SpuGetRoddr         15-30           SpuGetRoverbModeDelayTime         15-33           SpuGetRoverbModePath         15-36           SpuGetRoverbModePath         15-39           SpuGetRoverbModeFather         15-41 <td></td> <td></td>		
SpuFlush         15-16           SpuFree         15-17           SpuGetAllKeysStatus         15-18           SpuGetCommonAttr         15-19           SpuGetCommonCDNix         15-20           SpuGetCommonCDNix         15-21           SpuGetCommonCDNeverb         15-22           SpuGetCommonCDNolume         15-22           SpuGetCommonMasterVolume         15-23           SpuGetCommonMasterVolumeX         15-25           SpuGetRommonMasterVolumeX         15-26           SpuGetRoAdr         15-26           SpuGetRoAdr         15-26           SpuGetRoAdr         15-28           SpuGetRoAdr         15-26           SpuGetRoAdr         15-28           SpuGetRoverbito         15-30           SpuGetRoverbito         15-33           SpuGetRoverbito         15-33           SpuGetRoverbModeDelayTime         15-34           SpuGetReverbModePetharam         15-37           SpuGetRoverbModePetharam         15-39           SpuGetReverbModePetharam         15-39           SpuGetReverbModePetharam         15-39           SpuGetReverbModePetharam         15-39           SpuGetReverbModePitype         15-38 <t< td=""><td></td><td>15-15</td></t<>		15-15
SpuFree         15-17           SpuGetAllKeysStatus         15-18           SpuGetCommonAttr         15-19           SpuGetCommonCDMix         15-20           SpuGetCommonCDReverb         15-21           SpuGetCommonCDVolume         15-23           SpuGetCommonMasterVolume         15-23           SpuGetCommonMasterVolumeAttr         15-26           SpuGetCommonMasterVolumeX         15-26           SpuGetIRQAddr         15-27           SpuGetMute         15-28           SpuGetMute         15-29           SpuGetMute         15-29           SpuGetMute         15-20           SpuGetMute         15-28           SpuGetMute         15-28           SpuGetMute         15-30           SpuGetMute         15-33           SpuGetPoverb         15-33           SpuGetReverb         15-33           SpuGetReverbModeDelayTime         15-34           SpuGetReverbModeDelayTime         15-37           SpuGetReverbModePeadback         15-38           SpuGetReverbModeParam         15-39           SpuGetReverbModeParam         15-34           SpuGetReverbModeParam         15-34           SpuGetReverbModeParam		
SpuGetAllKeysStatus         15-18           SpuGetCommonCDMix         15-19           SpuGetCommonCDNeverb         15-21           SpuGetCommonCDVolume         15-22           SpuGetCommonMasterVolume         15-23           SpuGetCommonMasterVolumeAttr         15-24           SpuGetCommonMasterVolumeX         15-25           SpuGetIRQ         15-26           SpuGetROmonMasterVolumeX         15-26           SpuGetIRQ         15-26           SpuGetMute         15-27           SpuGetMute         15-28           SpuGetMute         15-29           SpuGetMute         15-29           SpuGetNoiseVoice         15-31           SpuGetNoiseVoice         15-33           SpuGetPovice         15-33           SpuGetReverb         15-33           SpuGetReverbModeDelayTime         15-34           SpuGetReverbModeParam         15-37           SpuGetReverbModeParam         15-37           SpuGetReverbModeParam         15-42           SpuGetReverbModeParam         15-42           SpuGetReverbModeParam         15-43           SpuGetReverbModeParam         15-43           SpuGetNoiceADSR         15-42           SpuGet		
SpuGetCommonAttr         15-19           SpuGetCommonCDReverb         15-20           SpuGetCommonCDVolume         15-22           SpuGetCommonMasterVolume         15-23           SpuGetCommonMasterVolumeAttr         15-24           SpuGetCommonMasterVolumeX         15-25           SpuGetIRQ         15-26           SpuGetROAddr         15-27           SpuGetROAddr         15-26           SpuGetROAddr         15-26           SpuGetMoute         15-26           SpuGetMoute         15-27           SpuGetMoute         15-26           SpuGetMoute         15-26           SpuGetMoiseClock         15-30           SpuGetNoiseClock         15-31           SpuGetPitchLFOVoice         15-32           SpuGetReverbModeDelayTime         15-33           SpuGetReverbModePerath         15-36           SpuGetReverbModeParam         15-37           SpuGetReverbModeParam         15-39           SpuGetReverbModeParam         15-41           SpuGetVoiceADSR         15-42           SpuGetVoiceADSR         15-42           SpuGetVoiceADSR         15-43           SpuGetVoiceADSR         15-44           SpuGetVoiceADSR <td></td> <td></td>		
SpuGetCommonCDMix         15-20           SpuGetCommonCDReverb         15-21           SpuGetCommonCDVolume         15-22           SpuGetCommonMasterVolumeAttr         15-23           SpuGetCommonMasterVolumeX         15-26           SpuGetIRQ         15-26           SpuGetIRQAddr         15-26           SpuGetIRQAddr         15-27           SpuGetIRQAddr         15-28           SpuGetIRQAddr         15-28           SpuGetIRQAddr         15-29           SpuGetNoiseClock         15-30           SpuGetNoiseClock         15-33           SpuGetNoiseVoice         15-33           SpuGetReverbModeDelayTime         15-34           SpuGetReverbModeDelayTime         15-35           SpuGetReverbModeDelayTime         15-38           SpuGetReverbModeParam         15-37           SpuGetReverbModeParam         15-37           SpuGetReverbModeFeedback         15-38           SpuGetReverbModeParam         15-42           SpuGetReverbModeFeedback         15-39           SpuGetReverbModeFeedback         15-43           SpuGetReverbModeFeedback         15-43           SpuGetReverbModeFeedback         15-43           SpuGetReverbModeFeedback		
SpuGetCommonCDReverb         15-21           SpuGetCommonMasterVolume         15-22           SpuGetCommonMasterVolumeAttr         15-23           SpuGetCommonMasterVolumeX         15-26           SpuGetIRQ         15-26           SpuGetReverbModeTV         15-27           SpuGetIRQ         15-26           SpuGetReverb         15-27           SpuGetReverbNoiseClock         15-29           SpuGetNoiseClock         15-30           SpuGetReverb         15-33           SpuGetReverbModeDelayTime         15-33           SpuGetReverbModeDelayTime         15-33           SpuGetReverbModePeraran         15-33           SpuGetReverbModeParam         15-34           SpuGetReverbModeFeedback         15-30           SpuGetReverbModeFeedback         15-40           SpuGetReverbModeFeedback         15-41           SpuGetReverbModeFeedback         15-42           SpuGetReverbModeFeedback         15-43           SpuGetReverbModeFeedback         15-43           SpuGetReverbModeFeedback         15-41           SpuGetReverbModeFeedback         15-42           SpuGetReverbModeFeedback         15-43           SpuGetReverbModeFeedback         15-41		
SpuGetCommonCDVolume         15-22           SpuGetCommonMasterVolumeAttr         15-23           SpuGetCommonMasterVolumeAttr         15-24           SpuGetICommonMasterVolumeX         15-25           SpuGetIRQ         15-26           SpuGetIRQ         15-26           SpuGetIRQ         15-26           SpuGetIRQ         15-27           SpuGetIRQ         15-29           SpuGetINoiseClock         15-30           SpuGetINoiseClock         15-31           SpuGetINoiseVoice         15-33           SpuGetReverb         15-33           SpuGetReverbModeDelayTime         15-35           SpuGetReverbModeDepth         15-35           SpuGetReverbModeFeedback         15-36           SpuGetReverbModeFaram         15-37           SpuGetReverbModeFaram         15-37           SpuGetReverbModeFaram         15-42           SpuGetReverbModeFaram         15-43           SpuGetReverbModeFaram         15-43           SpuGetReverbModeFaram         15-43           SpuGetReverbModeFaram         15-41           SpuGetVoiceADSR         15-42           SpuGetVoiceADSR         15-42           SpuGetVoiceARAttr         15-43		
SpuGetCommonMasterVolume         15-23           SpuGetCommonMasterVolumeXtr         15-24           SpuGetCommonMasterVolumeX         15-25           SpuGetIRQ         15-26           SpuGetIRQAddr         15-27           SpuGetIRQAddr         15-28           SpuGetINQAddr         15-29           SpuGetNoiseVolte         15-29           SpuGetNoiseVolce         15-31           SpuGetNoiseVolce         15-31           SpuGetPitchLFOVolce         15-33           SpuGetReverbModeDelayTime         15-33           SpuGetReverbModeDelopth         15-35           SpuGetReverbModeFeedback         15-39           SpuGetReverbModeFeedback         15-39           SpuGetReverbModeFage         15-38           SpuGetReverbModeFage         15-39           SpuGetReverbModeFage         15-39           SpuGetReverbModeFage         15-40           SpuGetTransferMode         15-41           SpuGetReverbModeFage         15-42           SpuGetVoiceADSR         15-42           SpuGetVoiceADSR         15-42           SpuGetVoiceARAttr         15-44           SpuGetVoiceARAttr         15-43           SpuGetVoiceARAttr         15-46 <td>•</td> <td></td>	•	
SpuGetCommonMasterVolumeAttr15-24SpuGetIRQ15-25SpuGetIRQAddr15-26SpuGetIRQAddr15-27SpuGetIRQAddr15-28SpuGetINotseVote15-30SpuGetNotseClock15-31SpuGetPitchLFOVoice15-33SpuGetReverb15-33SpuGetReverb15-33SpuGetReverbModeDelayTime15-35SpuGetReverbModeFeedback15-38SpuGetReverbModeFeedback15-39SpuGetReverbVoice15-39SpuGetReverbVoice15-39SpuGetTransferMode15-42SpuGetTransferMode15-42SpuGetVoiceADSR15-42SpuGetVoiceARAttr15-44SpuGetVoiceADSRAttr15-44SpuGetVoiceADSRAttr15-44SpuGetVoiceADSRAttr15-46SpuGetVoiceADSRAttr15-46SpuGetVoiceARAttr15-46SpuGetVoiceARAttr15-46SpuGetVoiceARAttr15-40SpuGetVoiceARAttr15-40SpuGetVoiceARAttr15-40SpuGetVoiceARAttr15-40SpuGetVoiceEnvelopeAttr15-40SpuGetVoiceEnvelopeAttr15-51SpuGetVoiceEnvelopeAttr15-51SpuGetVoiceEnvelopeAttr15-52SpuGetVoiceERR15-51SpuGetVoiceERR15-51SpuGetVoiceERR15-53SpuGetVoiceRRAttr15-53SpuGetVoiceRRAttr15-54SpuGetVoiceRRAttr15-54SpuGetVoiceRRAttr15-54SpuGetVoiceRRAttr15-54 <tr< td=""><td></td><td></td></tr<>		
SpuGetCommonMasterVolumeX         15-25           SpuGetIRQ         15-26           SpuGetIRQAddr         15-26           SpuGetReveStatus         15-28           SpuGetMute         15-29           SpuGetNoiseClock         15-30           SpuGetNoiseVoice         15-31           SpuGetPitchLFOVoice         15-33           SpuGetReverb         15-33           SpuGetReverbModeDelayTime         15-34           SpuGetReverbModeDelayTime         15-36           SpuGetReverbModeDelayTime         15-36           SpuGetReverbModeFeedback         15-36           SpuGetReverbModeType         15-38           SpuGetTransferMode         15-40           SpuGetTransferMode         15-41           SpuGetTransferMode         15-43           SpuGetVoiceADSR         15-43           SpuGetVoiceADSR         15-44           SpuGetVoiceAR         15-45           SpuGetVoiceARAttr         15-46           SpuGetVoiceARAttr         15-46           SpuGetVoiceEnvelope         15-48           SpuGetVoiceEnvelope         15-48           SpuGetVoiceEnvelope         15-49           SpuGetVoiceEnvelopeAttr         15-50           <		
SpuGetIRQ         15-26           SpuGetIRQAddr         15-27           SpuGetKeyStatus         15-28           SpuGetMute         15-29           SpuGetNoiseClock         15-30           SpuGetNoiseVoice         15-31           SpuGetNoiseVoice         15-33           SpuGetPitchLFOVoice         15-33           SpuGetReverb         15-33           SpuGetReverbModeDelayTime         15-36           SpuGetReverbModeFeedback         15-36           SpuGetReverbModeFeedback         15-37           SpuGetReverbModeFeedback         15-38           SpuGetReverbModeFeedback         15-39           SpuGetTransferMode         15-41           SpuGetTransferMode         15-41           SpuGetTransferStartAddr         15-42           SpuGetVoiceADSR         15-42           SpuGetVoiceAR         15-43           SpuGetVoiceARR         15-44           SpuGetVoiceARAttr         15-43           SpuGetVoiceEnvelope         15-43           SpuGetVoiceEnvelope         15-44           SpuGetVoiceAR         15-44           SpuGetVoiceAR         15-45           SpuGetVoiceEnvelope         15-48           SpuGetVoiceEnve	•	
SpuGetlRQAddr         15-27           SpuGetKeyStatus         15-28           SpuGetMute         15-29           SpuGetNoiseClock         15-30           SpuGetNoiseVoice         15-31           SpuGetPitchLFOVoice         15-33           SpuGetReverb         15-33           SpuGetReverbModeDelayTime         15-34           SpuGetReverbModeDelayTime         15-35           SpuGetReverbModeDelayTime         15-36           SpuGetReverbModeFeedback         15-36           SpuGetReverbModeFeedback         15-37           SpuGetReverbModeFaram         15-37           SpuGetReverbModeFaram         15-37           SpuGetTransferMode         15-40           SpuGetTransferMode         15-41           SpuGetTransferMode         15-41           SpuGetVoiceADSR         15-42           SpuGetVoiceAR         15-43           SpuGetVoiceARR         15-44           SpuGetVoiceARR         15-47           SpuGetVoiceARAttr         15-48           SpuGetVoiceAR         15-47           SpuGetVoiceEnvelope         15-48           SpuGetVoiceEnvelopeAttr         15-49           SpuGetVoiceEnvelopeAttr         15-50	•	
SpuGetKeyStatus         15-28           SpuGetMute         15-29           SpuGetNoiseClock         15-30           SpuGetNoiseClock         15-31           SpuGetNoiseVoice         15-32           SpuGetPitchLFOVoice         15-33           SpuGetReverb         15-33           SpuGetReverbModeDelayTime         15-34           SpuGetReverbModeDepth         15-35           SpuGetReverbModeFeedback         15-36           SpuGetReverbModeFeedback         15-38           SpuGetReverbModeFaram         15-37           SpuGetReverbModeFaram         15-37           SpuGetReverbModeFaram         15-38           SpuGetReverbModeFaram         15-39           SpuGetTransferStartAddr         15-40           SpuGetTransferStartAddr         15-41           SpuGetVoiceADSR         15-42           SpuGetVoiceADSR         15-43           SpuGetVoiceARA         15-44           SpuGetVoiceAR         15-45           SpuGetVoiceAR         15-46           SpuGetVoiceAR         15-47           SpuGetVoiceAR         15-47           SpuGetVoiceAR         15-48           SpuGetVoiceAR         15-47           SpuGetVoiceAR	•	
SpuGetMute         15-29           SpuGetNoiseClock         15-30           SpuGetNoiseVoice         15-31           SpuGetPitchLFOVoice         15-32           SpuGetReverb         15-33           SpuGetReverbModeDelayTime         15-34           SpuGetReverbModeDelayTime         15-35           SpuGetReverbModeDelayTime         15-36           SpuGetReverbModePeratm         15-37           SpuGetReverbModeParam         15-37           SpuGetReverbModeParam         15-39           SpuGetReverbModeParam         15-39           SpuGetReverbModeParam         15-39           SpuGetTransferMode         15-40           SpuGetTransferMode         15-40           SpuGetTransferMode         15-41           SpuGetVoiceADSR         15-42           SpuGetVoiceADSR         15-43           SpuGetVoiceAR         15-45           SpuGetVoiceAR         15-45           SpuGetVoiceAR         15-47           SpuGetVoiceAR         15-47           SpuGetVoiceAR         15-47           SpuGetVoiceAR         15-47           SpuGetVoiceAR         15-47           SpuGetVoiceAR         15-47           SpuGetVoiceAR		
SpuGetNoiseClock         15-30           SpuGetNoiseVoice         15-31           SpuGetPitchLFOVoice         15-32           SpuGetReverb         15-33           SpuGetReverbModeDelayTime         15-33           SpuGetReverbModeDepth         15-35           SpuGetReverbModeFeedback         15-36           SpuGetReverbModeFaram         15-37           SpuGetReverbModeType         15-38           SpuGetReverbModeType         15-38           SpuGetTransfertMode         15-40           SpuGetTransfertMode         15-41           SpuGetTransfertMode         15-43           SpuGetTransfertMode         15-43           SpuGetVoiceADSR         15-43           SpuGetVoiceADSR         15-44           SpuGetVoiceADSR         15-44           SpuGetVoiceAR         15-44           SpuGetVoiceAR         15-44           SpuGetVoiceAR         15-45           SpuGetVoiceEnvelope         15-40           SpuGetVoiceEnvelopeAttr         15-45           SpuGetVoiceEnvelopeAttr         15-45           SpuGetVoiceEnvelopeAttr         15-45           SpuGetVoiceEnvelopeAttr         15-50           SpuGetVoiceNote         15-51		
SpuGetNoiseVoice15-31SpuGetPitchLFOVoice15-32SpuGetReverb15-33SpuGetReverbModeDelayTime15-34SpuGetReverbModeDepth15-35SpuGetReverbModeFeedback15-36SpuGetReverbModeParam15-37SpuGetReverbModeType15-38SpuGetReverbModeType15-39SpuGetTransferMode15-40SpuGetTransferStartAddr15-41SpuGetVoiceADSR15-42SpuGetVoiceADSR15-43SpuGetVoiceADSR15-44SpuGetVoiceAR15-44SpuGetVoiceAR15-45SpuGetVoiceARAttr15-45SpuGetVoiceEnvelope15-48SpuGetVoiceEnvelope15-49SpuGetVoiceEnvelope15-49SpuGetVoiceEnvelope15-49SpuGetVoiceEnvelope15-50SpuGetVoiceNote15-51SpuGetVoiceNote15-51SpuGetVoicePitch15-52SpuGetVoiceRR15-53SpuGetVoiceRR15-53SpuGetVoiceRR15-53SpuGetVoiceRRAttr15-54	•	
SpuGetPitchLFOVoice15-32SpuGetReverb15-33SpuGetReverbModeDelayTime15-34SpuGetReverbModeDepth15-35SpuGetReverbModePeedback15-36SpuGetReverbModeParam15-37SpuGetReverbModeType15-38SpuGetReverbModeType15-39SpuGetTransferMode15-40SpuGetTransferMode15-41SpuGetTransferStartAddr15-42SpuGetVoiceADSR15-43SpuGetVoiceADSR15-44SpuGetVoiceAR15-44SpuGetVoiceAR15-45SpuGetVoiceAR15-46SpuGetVoiceDR15-48SpuGetVoiceEnvelope15-48SpuGetVoiceEnvelopeAttr15-49SpuGetVoiceInvelopeAttr15-50SpuGetVoiceInvelopeAttr15-50SpuGetVoiceProte15-51SpuGetVoiceRR15-51SpuGetVoiceRRAttr15-52SpuGetVoiceRRAttr15-53SpuGetVoiceRRAttr15-53SpuGetVoiceRRAttr15-53SpuGetVoiceRRAttr15-54		
SpuGetReverb15-33SpuGetReverbModeDelayTime15-34SpuGetReverbModeDepth15-35SpuGetReverbModeFeedback15-36SpuGetReverbModeParam15-37SpuGetReverbModeType15-38SpuGetReverbVoice15-39SpuGetTransferMode15-40SpuGetTransferMode15-41SpuGetVoiceADSR15-43SpuGetVoiceADSR15-43SpuGetVoiceADSR15-43SpuGetVoiceADSR15-44SpuGetVoiceARAttr15-45SpuGetVoiceARAttr15-46SpuGetVoiceDR15-47SpuGetVoiceEnvelope15-48SpuGetVoiceLoopStartAddr15-50SpuGetVoiceNote15-51SpuGetVoiceNote15-51SpuGetVoicePR15-53SpuGetVoiceRRAttr15-53SpuGetVoiceRRAttr15-53SpuGetVoiceRRAttr15-53SpuGetVoiceRRAttr15-53SpuGetVoiceRRAttr15-53SpuGetVoiceRRAttr15-54	•	
SpuGetReverbModeDelayTime15-34SpuGetReverbModeDepth15-35SpuGetReverbModeFeedback15-36SpuGetReverbModeParam15-37SpuGetReverbModeType15-38SpuGetReverbVoice15-39SpuGetTransferMode15-40SpuGetTransferMode15-41SpuGetVoiceADSR15-42SpuGetVoiceADSRAttr15-43SpuGetVoiceAR15-43SpuGetVoiceARAttr15-44SpuGetVoiceARAttr15-45SpuGetVoiceARAttr15-46SpuGetVoiceDR15-47SpuGetVoiceDR15-47SpuGetVoiceLoopStartAddr15-50SpuGetVoiceNote15-51SpuGetVoiceNote15-51SpuGetVoiceRRAttr15-53SpuGetVoiceRRAttr15-53SpuGetVoiceRRAttr15-53SpuGetVoiceRRAttr15-53SpuGetVoiceRRAttr15-53SpuGetVoiceRRAttr15-54	•	
SpuGetReverbModeDepth15-35SpuGetReverbModeFeedback15-36SpuGetReverbModeParam15-37SpuGetReverbModeType15-38SpuGetReverbVoice15-39SpuGetTransferMode15-40SpuGetTransferStartAddr15-41SpuGetVoiceADSR15-42SpuGetVoiceADSR15-43SpuGetVoiceADSR15-43SpuGetVoiceADSR15-44SpuGetVoiceAR15-44SpuGetVoiceAR15-45SpuGetVoiceAR15-45SpuGetVoiceDR15-46SpuGetVoiceEnvelope15-48SpuGetVoiceEnvelope15-48SpuGetVoiceEnvelopeAttr15-50SpuGetVoiceNte15-51SpuGetVoiceRR15-51SpuGetVoiceRR15-53SpuGetVoiceRR15-53SpuGetVoiceRRAttr15-54	•	
SpuGetReverbModeFeedback15-36SpuGetReverbModeParam15-37SpuGetReverbModeType15-38SpuGetReverbVoice15-39SpuGetTransferMode15-40SpuGetTransferStartAddr15-41SpuGetVoiceADSR15-42SpuGetVoiceADSR15-43SpuGetVoiceADSRAttr15-43SpuGetVoiceAR15-44SpuGetVoiceAR15-44SpuGetVoiceARR15-45SpuGetVoiceARAttr15-45SpuGetVoiceDR15-46SpuGetVoiceDR15-47SpuGetVoiceEnvelope15-48SpuGetVoiceLoopStartAddr15-50SpuGetVoiceNote15-51SpuGetVoicePitch15-52SpuGetVoiceRR15-53SpuGetVoiceRRAttr15-53SpuGetVoiceRRAttr15-54		
SpuGetReverbModeParam15-37SpuGetReverbModeType15-38SpuGetReverbVoice15-39SpuGetTransferMode15-40SpuGetTransferStartAddr15-41SpuGetVoiceADSR15-42SpuGetVoiceADSRAttr15-43SpuGetVoiceAR15-43SpuGetVoiceARAttr15-44SpuGetVoiceARAttr15-45SpuGetVoiceARAttr15-45SpuGetVoiceDR15-46SpuGetVoiceDR15-47SpuGetVoiceEnvelope15-48SpuGetVoiceEnvelope15-49SpuGetVoiceLoopStartAddr15-50SpuGetVoicePitch15-51SpuGetVoiceRR15-52SpuGetVoiceRRAttr15-53SpuGetVoiceRRAttr15-53SpuGetVoiceRRAttr15-54		
SpuGetReverbModeType15-38SpuGetReverbVoice15-39SpuGetTransferMode15-40SpuGetTransferStartAddr15-41SpuGetVoiceADSR15-42SpuGetVoiceADSRAttr15-43SpuGetVoiceADSRAttr15-44SpuGetVoiceAR15-44SpuGetVoiceARAttr15-45SpuGetVoiceARAttr15-46SpuGetVoiceDR15-47SpuGetVoiceEnvelope15-48SpuGetVoiceEnvelope15-49SpuGetVoiceEnvelopeAttr15-49SpuGetVoiceNote15-50SpuGetVoicePItch15-51SpuGetVoiceRR15-53SpuGetVoiceRRAttr15-53SpuGetVoiceRRAttr15-54		
SpuGetReverbVoice15-39SpuGetTransferMode15-40SpuGetTransferStartAddr15-41SpuGetVoiceADSR15-42SpuGetVoiceADSRAttr15-43SpuGetVoiceAR15-44SpuGetVoiceARAttr15-45SpuGetVoiceARAttr15-46SpuGetVoiceAR15-47SpuGetVoiceDR15-47SpuGetVoiceEnvelope15-48SpuGetVoiceEnvelope15-49SpuGetVoiceLoopStartAddr15-50SpuGetVoiceNote15-51SpuGetVoicePRR15-52SpuGetVoiceRR15-53SpuGetVoiceRRAttr15-53SpuGetVoiceRRAttr15-54	1	
SpuGetTransferMode15-40SpuGetTransferStartAddr15-41SpuGetVoiceADSR15-42SpuGetVoiceADSRAttr15-43SpuGetVoiceAR15-44SpuGetVoiceARAttr15-45SpuGetVoiceARAttr15-46SpuGetVoiceAR15-47SpuGetVoiceDR15-47SpuGetVoiceEnvelope15-48SpuGetVoiceLoopStartAddr15-50SpuGetVoiceNote15-51SpuGetVoicePitch15-52SpuGetVoiceRR15-53SpuGetVoiceRRAttr15-53SpuGetVoiceRRAttr15-54		
SpuGetTransferStartAddr15-41SpuGetVoiceADSR15-42SpuGetVoiceADSRAttr15-43SpuGetVoiceAR15-44SpuGetVoiceARAttr15-45SpuGetVoiceARAttr15-46SpuGetVoiceDR15-47SpuGetVoiceEnvelope15-48SpuGetVoiceEnvelope15-49SpuGetVoiceLoopStartAddr15-50SpuGetVoicePitch15-51SpuGetVoiceRR15-53SpuGetVoiceRR15-53SpuGetVoiceRRAttr15-54		
SpuGetVoiceADSR15-42SpuGetVoiceADSRAttr15-43SpuGetVoiceAR15-44SpuGetVoiceARAttr15-45SpuGetVoiceARAttr15-46SpuGetVoiceDR15-47SpuGetVoiceEnvelope15-48SpuGetVoiceEnvelopeAttr15-49SpuGetVoiceLoopStartAddr15-50SpuGetVoicePitch15-51SpuGetVoiceRR15-53SpuGetVoiceRRAttr15-53SpuGetVoiceRRAttr15-54	•	
SpuGetVoiceADSRAttr15-43SpuGetVoiceAR15-44SpuGetVoiceARAttr15-45SpuGetVoiceARAttr15-46SpuGetVoiceDR15-47SpuGetVoiceEnvelope15-48SpuGetVoiceEnvelopeAttr15-49SpuGetVoiceLoopStartAddr15-50SpuGetVoiceNote15-51SpuGetVoicePitch15-52SpuGetVoiceRR15-53SpuGetVoiceRRAttr15-54		
SpuGetVoiceAR15-44SpuGetVoiceARAttr15-45SpuGetVoiceAttr15-46SpuGetVoiceDR15-47SpuGetVoiceEnvelope15-48SpuGetVoiceEnvelopeAttr15-49SpuGetVoiceLoopStartAddr15-50SpuGetVoiceNote15-51SpuGetVoiceRR15-53SpuGetVoiceRRAttr15-54		
SpuGetVoiceARAttr15-45SpuGetVoiceAttr15-46SpuGetVoiceDR15-47SpuGetVoiceEnvelope15-48SpuGetVoiceEnvelopeAttr15-49SpuGetVoiceLoopStartAddr15-50SpuGetVoiceNote15-51SpuGetVoicePitch15-52SpuGetVoiceRR15-53SpuGetVoiceRRAttr15-54	1	15-43
SpuGetVoiceAttr15-46SpuGetVoiceDR15-47SpuGetVoiceEnvelope15-48SpuGetVoiceEnvelopeAttr15-49SpuGetVoiceLoopStartAddr15-50SpuGetVoiceNote15-51SpuGetVoicePitch15-52SpuGetVoiceRR15-53SpuGetVoiceRRAttr15-54	SpuGetVoiceAR	15-44
SpuGetVoiceDR15-47SpuGetVoiceEnvelope15-48SpuGetVoiceEnvelopeAttr15-49SpuGetVoiceLoopStartAddr15-50SpuGetVoiceNote15-51SpuGetVoicePitch15-52SpuGetVoiceRR15-53SpuGetVoiceRRAttr15-54		15-45
SpuGetVoiceEnvelope15-48SpuGetVoiceEnvelopeAttr15-49SpuGetVoiceLoopStartAddr15-50SpuGetVoiceNote15-51SpuGetVoicePitch15-52SpuGetVoiceRR15-53SpuGetVoiceRRAttr15-54	SpuGetVoiceAttr	15-46
SpuGetVoiceEnvelopeAttr15-49SpuGetVoiceLoopStartAddr15-50SpuGetVoiceNote15-51SpuGetVoicePitch15-52SpuGetVoiceRR15-53SpuGetVoiceRRAttr15-54		15-47
SpuGetVoiceLoopStartAddr15-50SpuGetVoiceNote15-51SpuGetVoicePitch15-52SpuGetVoiceRR15-53SpuGetVoiceRRAttr15-54	SpuGetVoiceEnvelope	15-48
SpuGetVoiceNote15-51SpuGetVoicePitch15-52SpuGetVoiceRR15-53SpuGetVoiceRRAttr15-54	SpuGetVoiceEnvelopeAttr	15-49
SpuGetVoiceNote15-51SpuGetVoicePitch15-52SpuGetVoiceRR15-53SpuGetVoiceRRAttr15-54		15-50
SpuGetVoicePitch15-52SpuGetVoiceRR15-53SpuGetVoiceRRAttr15-54		15-51
SpuGetVoiceRR15-53SpuGetVoiceRRAttr15-54		
SpuGetVoiceRRAttr 15-54		
•		
	SpuGetVoiceSampleNote	15-55

SpuGetVoiceSL	15-56
SpuGetVoiceSR	15-57
SpuGetVoiceSRAttr	15-58
SpuGetVoiceStartAddr	15-59
SpuGetVoiceVolume	15-60
SpuGetVoiceVolumeAttr	15-61
SpuGetVoiceVolumeX	15-62
Spulnit	15-63
SpulnitHot	15-64
SpulnitMalloc	15-65
SpulsReverbWorkAreaReserved	15-66
SpulsTransferCompleted	15-67
SpuLSetVoiceAttr	15-68
SpuMalloc	15-69
SpuMallocWithStartAddr	15-70
SpuNGetVoiceAttr	15-71
SpuNSetVoiceAttr	15-72
SpuQuit	15-73
SpuRead	15-74
SpuReadDecodedData	15-75
SpuReserveReverbWorkArea	15-76
SpuRGetAllKeysStatus	15-77
SpuRSetVoiceAttr	15-78
SpuSetCommonAttr	15-79 15-81
SpuSetCommonCDMix	
SpuSetCommonCDReverb	15-82
SpuSetCommonCDVolume	15-83
SpuSetCommonMasterVolume	15-84
SpuSetCommonMasterVolumeAttr SpuSetEnv	15-85 15-86
SpuSetIRQ	15-87
SpuSetIRQAddr	15-88
SpuSetIRQCallback	15-89
SpuSetKey	15-90
SpuSetKeyOnWithAttr	15-91
SpuSetMute	15-92
SpuSetNoiseClock	15-93
SpuSetNoiseVoice	15-94
SpuSetPitchLFOVoice	15-95
SpuSetReverb	15-96
SpuSetReverbDepth	15-97
SpuSetReverbModeDelayTime	15-98
SpuSetReverbModeDepth	15-99
SpuSetReverbModeFeedback	15-100
SpuSetReverbModeParam	15-101
SpuSetReverbModeType	15-103
SpuSetReverbVoice	15-104
SpuSetTransferCallback	15-105
SpuSetTransferMode	15-106
SpuSetTransferStartAddr	15-107
SpuSetVoiceADSR	15-108
SpuSetVoiceADSRAttr	15-109
SpuSetVoiceAR	15-110
SpuSetVoiceARAttr	15-111
SpuSetVoiceAttr	15-112
SpuSetVoiceDR	15-116
SpuSetVoiceLoopStartAddr	15-117

SpuSetVoiceNote	15-118
SpuSetVoicePitch	15-119
SpuSetVoiceRR	15-120
SpuSetVoiceRRAttr	15-121
SpuSetVoiceSampleNote	15-122
SpuSetVoiceSL	15-123
SpuSetVoiceSR	15-124
SpuSetVoiceSRAttr	15-125
SpuSetVoiceStartAddr	15-126
SpuSetVoiceVolume	15-127
SpuSetVoiceVolumeAttr	15-128
SpuStart	15-129
SpuStGetStatus	15-130
SpuStGetVoiceStatus	15-131
SpuStInit	15-132
SpuStQuit	15-133
SpuStSetPreparationFinishedCallback	15-134
SpuStSetStreamFinishedCallback	15-135
SpuStSetTransferFinishedCallback	15-136
SpuStTransfer	15-137
SpuWrite	15-138
SpuWrite0	15-139
SpuWritePartly	15-140

15-4

# SpuCommonAttr

Common attributes.

Library	Header File	Introduced	Documentation Date
libspu.lib	libspu.h	2.x	12/14/98

Structure	

typedef struct {	
u_long mask;	Set mask
SpuVolume mvol;	Master volume
SpuVolume mvolmode;	Master volume mode
SpuVolume mvolx;	Current master volume
SpuExtAttr cd;	Cd input attributes
SpuExtAttr ext;	External digital input attributes
1.0	

### } SpuCommonAttr;

### Explanation

Used when setting/checking common attributes. The members needed for setting are set as bit values in *mask*.

#### See also

SpuVolume(), SpuExtAttr(), SpuSetCommonAttr(), SpuGetCommonAttr()

## SpuDecodeData

Decoded data from SPU.

Library	Header File	Introduced	Documentation Date
libspu.lib	libspu.h	2.x	12/14/98

#### Structure

#define SPU\_DECODEDATA\_SIZE 0x200

#### typedef struct {

short cd\_left[SPU\_DECODEDATA\_SIZE]; short cd\_right[SPU\_DECODEDATA\_SIZE]; short voice1[SPU\_DECODEDATA\_SIZE]; short voice3[SPU\_DECODEDATA\_SIZE]; CD L channel data decoded by SPU CD R channel data decoded by SPU Voice 1 data decoded by SPU Voice 3 data decoded by SPU

### } SpuDecodeData;

#### Explanation

This structure describes an area used when getting CD-ROM, voice 1 and voice 3 data decoded by the SPU. Each member specifies a buffer for that type of data. Note that the sizes shown are in short integers, so total size of SpuDecodeData region is 0x1000 bytes.

When you call SpuReadDecodedData(), the SPU copies data from its buffers to the SpuDecodeData struct in main memory that you specify. It copies the data one-half buffer (0x200 bytes) at a time, and returns a code specifying which half of the buffer is currently being written to, so you can use the data from the other half.

#### See also

SpuReadDecodedData()

### SpuEnv

SPU environment attributes.

Library	Header File	Introduced	Documentation Date
libspu.lib	libspu.h	2.x	12/14/98

#### Structure

typedef struct {	
u_long mask;	Setting mask
<pre>u_long queueing;</pre>	Event queueing
} SpuEnv;	

#### Explanation

Used to set the basic sound library environment. Currently, only queueing of the following events can be set - Key on, Key off, Pitch LFO voice setting, Noise Voice setting, and Reverb Voice setting.

The default value state is to perform the setting of these events immediately.

#### See also

SpuSetEnv(), SpuFlush()

## SpuExtAttr

External input attributes.

Library	Header File	Introduced	Documentation Date
libspu.lib	libspu.h	2.x	12/14/98

### Structure

### typedef struct {

SpuVolume volume;	Volume
long reverb;	Reverb on/off
long mix;	Mixing on/off
} SpuExtAttr;	

### Explanation

Used when setting/checking CD and external digital input attributes.

#### See also

SpuCommonAttr(), SpuVolume()

## **SpuLVoiceAttr**

Voice attributes.

Library	Header File	Introduced	Documentation Date
libspu.lib	libspu.h	4.4	12/14/98

Structure	
typedef struct {	
short voiceNum;	Voice number (0-23)
short pad;	
SpuVoiceAttr attr;	Voice attributes
} SpuLVoiceAttr;	

#### Explanation

Specifies voice attributes for a specific voice. An array of SpuLVoiceAttr structures is passed to SpuLSetVoiceAttr() to set attributes for multiple voices.

voiceNum specifies the voice for which the attributes should be set. attr.voice settings are ignored.

#### See Also

SpuGetVoiceAttr(), SpuSetVoiceAttr(), SpuLSetVoiceAttr()

## SpuReverbAttr

Reverb attributes.

Library	Header File	Introduced	Documentation Date
libspu.lib	libspu.h	3.0	12/14/98

### Structure

typedef struct {	
u_long mask;	Set mask
long mode;	Reverb mode
SpuVolume depth;	Reverb depth
long delay;	DelayTime (ECHO, DELAY only)
long feedback;	Feedback (ECHO, DELAY only)
} SpuReverbAttr;	

### Explanation

Used when setting/checking reverb attributes. The members required at setting are set in the mask as bit values.

### See also

SpuSetReverbModeParam(), SpuGetReverbModeParam(), SpuSetReverbDepth()

### SpuStEnv

SPU streaming environment attributes.

Library	Header File	Introduced	Documentation Date
libspu.lib	libspu.h	2.x	12/14/98

### Structure

typedef struct {	
long size;	Stream buffer size
long low_priority;	Determines priority of SPU Streaming compared to other CPU processes. Default is SPU_OFF. Setting to SPU_ON lowers SPU Streaming priority.
SpuStVoiceAttr voice[24]; } SpuStEnv	Each stream attribute set
SpuStEnv	Lach Stream attribute Set

#### Jopuotent

### Explanation

Used in SPU streaming library, streaming environment and stream attribute setting.

### See also

SpuStInit()

# **SpuStVoiceAttr**

SPU streaming voice attributes.

Library	Header File	Introduced	Documentation Date
libspu.lib	libspu.h	3.0	12/14/98

### Structure

typedef struct {	
------------------	--

char status;	Stream status
char pad1, pad2, pad3;	Padding
long last_size;	Size of final data transfer ( <= (size / 2))
u_long buf_addr;	Start address of stream buffer
u_long data_addr;	Start address of stream data in main RAM
} SpuStVoiceAttr;	

### Explanation

Contains attributes for each stream used by the SPU streaming library. See also SpuStEnv.

### See also

SpuStInit()

## **SpuVoiceAttr**

Voice attributes.

Library	Header File	Introduced	Documentation Date
libspu.lib	libspu.h	3.0	12/14/98

Voice (low 24 bits are a bit string, 1 bit per voice)
Attributes (bit string, 1 bit per attribute)
Volume
Volume mode
Current volume
Interval (set pitch)
Interval (set note)
Interval (set note)
Current envelope volume value
Waveform data start address
Starting address of loop
Attack rate mode
Sustain rate mode
Release rate mode
Attack rate
Decay rate
Sustain rate
Release rate
Sustain level
Same value as structure VagAtr adsr1
Same value as structure VagAtr adsr2

#### Explanation

Used when setting/checking the attributes of each voice. The voice number is provided/obtained from the voice bit value, and the members needed for setting are set as bit values in the mask.

**Note:** Constant macro names spelled SPU\_ON, SPU\_OFF have the same values as and are interchangeable with constant macros used in the program and spelled SpuOn, SpuOff.

#### See also

SpuSetVoiceAttr(), SpuGetVoiceAttr(), SpuSetKeyOnWithAttr()

# SpuVolume

Volume.

Library	Header File	Introduced	Documentation Date
libspu.lib	libspu.h	2.x	12/14/98

Structure	
typedef struct {	
short left;	L channel value
short right;	R channel value
} SpuVolume;	

#### Explanation

Used in attributes that require L channel/R channel values when setting/getting each voice.

#### See also

SpuVoiceAttr(), SpuReverbAttr(), SpuExtAttr(), SpuCommonAttr()

## SpuClearReverbWorkArea

Clear reverb work area.

Library	Header File	Introduced	Documentation Date
libspu.lib	libspu.h	3.0	12/14/98

#### Syntax

#### long SpuClearReverbWorkArea(

long rev\_mode)

Reverb mode

#### Explanation

Clears the area occupied by the reverb work area corresponding to the reverb mode rev\_mode.

Regardless of whether or not it is reserved at this time, the function checks to see if the area is being used.

This operation uses synchronous DMA transfer, so it blocks until finished. The time taken depends on the reverb mode; it should take a maximum of 1/5 second.

This function should not be called while another Spu transfer is occurring, as the SpuSetTransferCallback is temporarily cleared inside this function and thus the end of the pending transfer may be missed.

#### **Return value**

0 if successful. SPU\_ERROR is returned if the reverb work area corresponding to *rev\_mode* is in use, or if the specified reverb mode value is wrong.

#### See also

SpuSetReverbModeParam(), SpuReserveReverbWorkArea(), SpuSetReverb(), SpuMalloc(), SpuMallocWithStartAddr()

## SpuFlush

Flush queued events.

Library	Header File	Introduced	Documentation Date
libspu.lib	libspu.h	3.6	12/14/98

#### Syntax

u\_long SpuFlush( u\_long ev)

Event to be flushed

#### Explanation

Flushes a queued event.

Set ev with bitwise inclusive ORed events to be flushed:

SPU\_EVENT\_KEY SPU\_EVENT\_PITCHLFO SPU\_EVENT\_NOISE SPU\_EVENT\_REVERB Key ON/OFF Pitch LFO Voice Set Noise Voice Set Reverb Voice Set

When ev is set to SPU\_EVENT\_ALL, all events are flushed.

#### **Return value**

Bitwise inclusive ORed value of the flushed event(s).

#### See also

SpuSetEnv(), SpuSetKey(), SpuSetKeyOnWithAttr(), SpuSetPitchLFOVoice(), SpuSetNoiseVoice(), SpuSetReverbVoice()

## **SpuFree**

Release area allocated in sound buffer.

Library	Header File	Introduced	Documentation Date
libspu.lib	libspu.h	3.0	12/14/98

#### **Syntax**

void SpuFree(
u\_long addr)

Start address of allocated area (in bytes)

### Explanation

Releases area allocated in the sound buffer as indicated by the start address *addr*, and deletes that area's information from the management table.

#### See also

SpuInitMalloc(), SpuMalloc(), SpuMallocWithStartAddr()

## SpuGetAllKeysStatus

Determine key on/off for all voices.

Library	Header File	Introduced	Documentation Date
libspu.lib	libspu.h	3.0	12/14/98

#### **Syntax**

#### void SpuGetAllKeysStatus(

**char** \**status*) Pointer to the result of checking a voice (24 bytes)

#### Explanation

Checks key on/key off and envelope status of all voices. *status* is a 24-byte array containing the key on/key off and envelope status of each voice.

See Table 15–1 under SpuGetKeyStatus() for information about the values that can be returned.

#### See also

SpuSetKey(), SpuGetKeyStatus(), SpuRGetAllKeysStatus()

## SpuGetCommonAttr

Check sound system attributes

Library	Header File	Introduced	Documentation Date
libspu.lib	libspu.h	3.0	12/14/98

#### **Syntax**

void SpuGetCommonAttr(
 SpuCommonAttr \*attr)

Pointer to attributes common to all voices

### Explanation

Returns sound system attributes in *attr*. See SpuSetCommonAttr() for details.

#### See also

SpuSetCommonAttr(), SpuCommonAttr()

# **SpuGetCommonCDMix**

Get CD input on/off status.

Library	Header File	Introduced	Documentation Date
libspu.lib	libspu.h	3.7	12/14/98

#### Syntax

void SpuGetCommonCDMix(
long \*on\_off) C

CD input on/off

### Explanation

Gets the CD input on/off status. Equivalent to getting *cd.mix* member of SpuCommonAttr using SpuGetCommonAttr().

#### See also

SpuGetCommonAttr(), SpuSetCommonCDMix()

### SpuGetCommonCDReverb

Get CD input reverb on/off status.

Library	Header File	Introduced	Documentation Date
libspu.lib	libspu.h	3.7	12/14/98

#### **Syntax**

void SpuGetCommonCDReverb(

long \*on\_off)

CD input reverb on/off

### Explanation

Gets the CD input reverb on/off status. Equivalent to getting *cd.reverb* member of SpuCommonAttr using SpuGetCommonAttr().

#### See also

SpuGetCommonAttr(),SpuSetCommonCDReverb()

### SpuGetCommonCDVolume

Get CD input volume.

Library	Header File	Introduced	Documentation Date
libspu.lib	libspu.h	3.7	12/14/98

#### Syntax

#### void SpuGetCommonCDVolume(

short *cdvolL,	CD Input volume (left)
<pre>short *cdvolR)</pre>	CD Input volume (right)

#### Explanation

Gets the CD input volume. Equivalent to getting *cd.volume* member of SpuCommonAttr using SpuGetCommonAttr().

#### See also

SpuGetCommonAttr(), SpuSetCommonCDVolume()

### SpuGetCommonMasterVolume

Get master volume.

Library	Header File	Introduced	Documentation Date
libspu.lib	libspu.h	3.7	12/14/98

#### **Syntax**

void SpuGetCommonMasterVolume(	
short *mvolL,	Master volume (left)
short *mvolR)	Master volume (right)

#### Explanation

Gets master volume. Equivalent to getting *mvol* member of SpuCommonAttr using SpuGetCommonAttr().

The value is valid only when the volume mode is 'direct mode'. Other volume modes are undefined.

When the volume mode is not 'direct mode', or to get both the volume and the volume mode at the same time, use SpuGetCommonMasterVolumeAttr().

#### See also

SpuGetCommonAttr(), SpuGetCommonMasterVolumeAttr(), SpuSetCommonMasterVolume(), SpuSetCommonMasterVolumeAttr()

### SpuGetCommonMasterVolumeAttr

Get master volume/master volume mode.

Library	Header File	Introduced	Documentation Date
libspu.lib	libspu.h	3.7	12/14/98

#### Syntax

void SpuGetCommonMasterVolumeAttr(	
short *mvolL,	Master volume (left)
short *mvolR,	Master volume (right)
<pre>short *mvolModeL,</pre>	Master Volume Mode (left)
<pre>short *mvolModeR)</pre>	Master Volume Mode (right)

#### Explanation

Gets the master volume/master volume mode. Equivalent to getting *mvol* and *mvolmode* members of the SpuCommonAttr using SpuGetCommonAttr().

#### See also

SpuGetCommonAttr(), SpuGetCommonMasterVolume(), SpuSetCommonMasterVolume(), SpuSetCommonMasterVolumeAttr()

## SpuGetCommonMasterVolumeX

Get current master volume.

Library	Header File	Introduced	Documentation Date
libspu.lib	libspu.h	3.7	12/14/98

#### Syntax

<pre>void SpuGetCommonMasterVolumeX(</pre>	
short *mvolXL,	Current master volume (left)
short *mvolXR)	Current master volume (right)

#### Explanation

Gets the current master volume. Equivalent to getting *mvolx* member of SpuCommonAttr using SpuGetCommonAttr().

#### See also

SpuGetCommonAttr(), SpuGetCommonMasterVolume(), SpuGetCommonMasterVolumeAttr(), SpuSetCommonMasterVolume(), SpuSetCommonMasterVolumeAttr()

# SpuGetIRQ

Check status of interrupt request.

Library	Header File	Introduced	Documentation Date
libspu.lib	libspu.h	3.0	12/14/98

### Syntax

long SpuGetIRQ(void)

### Explanation

Checks status of interrupt request.

#### Return value

SPU\_ON SPU\_OFF Interrupt request is set Interrupt request is not set

#### See also

SpuSetIRQ()

## SpuGetIRQAddr

Check interrupt request address.

Library	Header File	Introduced	Documentation Date
libspu.lib	libspu.h	3.0	12/14/98

### Syntax

u\_long SpuGetIRQAddr(void)

### Explanation

Returns interrupt request address value.

#### **Return value**

Currently set address.

#### See also

SpuSetIRQAddr(), SpuSetIRQ()

## **SpuGetKeyStatus**

Check key on/key off status for a voice.

Library	Header File	Introduced	Documentation Date
libspu.lib	libspu.h	3.0	12/14/98

#### Syntax

long SpuGetKeyStatus(u\_long voice\_bit)Checked voice

#### Explanation

Checks key on/key off and envelope status for a voice specified in *voice\_bit* with one of the values SPU\_0CH ... SPU\_23CH. (If multiple bits are set, the smallest voice number set is selected.)

#### **Return value**

If successful, the current key on/key off status and envelope status of the specified voice are returned. (See the table below.) If the specified voice is incorrect, -1 is returned.

#### Table 15–1 Key and Envelope Status Values

Value	Status	Description
SPU_ON	Key on status Not turned off by SpuSetKey() Envelope not 0	Sound currently playing.
SPU_ON_ENV_OFF	Key on status Not turned off by SpuSetKey() Envelope 0	Sound either about to start playing, or non-looping sound expired.
SPU_OFF_ENV_ON	Key off status Turned off by SpuSetKey() Envelope not 0	Sound in release state.
SPU_OFF	Key off status Turned off by SpuSetKey() Envelope 0	Sound off.

### See also

SpuSetKey(), SpuGetAllKeysStatus()

# **SpuGetMute**

Check sound muting status.

Library	Header File	Introduced	Documentation Date
libspu.lib	libspu.h	3.0	12/14/98

# Syntax

long SpuGetMute(void)

# Explanation

Checks current sound mute on/off status.

#### **Return value**

SPU\_ON SPU\_OFF Mute off Mute on

# See also

SpuSetMute()

# SpuGetNoiseClock

Check noise source clock.

Library	Header File	Introduced	Documentation Date
libspu.lib	libspu.h	3.0	12/14/98

# Syntax

long SpuGetNoiseClock(void)

# Explanation

Returns the value of the noise source clock.

# **Return value**

Current noise source clock value.

### See also

SpuSetNoiseClock()

# **SpuGetNoiseVoice**

Check noise source ON/OFF for each voice

Library	Header File	Introduced	Documentation Date
libspu.lib	libspu.h	3.0	12/14/98

# Syntax

u\_long SpuGetNoiseVoice(void)

### Explanation

Checks current status of noise source ON/OFF for each voice.

# **Return value**

An unsigned long with 1 bit set for each voice whose noise source is on. To check a voice, AND this value with the bit mask for the voice (SPU\_0CH...SPU\_23CH). If the value is non-zero, the noise source is on.

### See also

SpuSetNoiseClock(), SpuSetNoiseVoice()

# **SpuGetPitchLFOVoice**

Check pitch LFO ON/OFF for each voice.

Library	Header File	Introduced	Documentation Date
libspu.lib	libspu.h	3.0	12/14/98

#### Syntax

u\_long SpuGetPitchLFOVoice(void)

# Explanation

Checks current status of pitch LFO ON/OFF for each voice.

#### **Return value**

An unsigned long with 1 bit set for each voice whose pitch LFO is on. To check a voice, AND this value with the bit mask for the voice (SPU\_0CH...SPU\_23CH). If the value is non-zero, the pitch LFO is on.

### See also

SpuSetPitchLFOVoice()

# SpuGetReverb

Check reverb status.

Library	Header File	Introduced	Documentation Date
libspu.lib	libspu.h	3.0	12/14/98

# Syntax

long SpuGetReverb(void)

# Explanation

Checks current reverb ON/OFF status.

# **Return value**

SPU\_ON SPU\_OFF

Reverb on Reverb off

### See also

SpuSetReverb()

# SpuGetReverbModeDelayTime

Get reverb mode delay time.

Library	Header File	Introduced	Documentation Date
libspu.lib	libspu.h	3.7	12/14/98

#### Syntax

# void SpuGetReverbModeDelayTime( long \*delay)

Reverb delay time

#### Explanation

Gets the reverb delay time. Equivalent to getting *delay* member of SpuReverbAttr using SpuGetReverbModeParam().

#### See also

SpuSetReverbModeParam(), SpuGetReverbModeParam(), SpuSetReverbModeDelayTime()

# SpuGetReverbModeDepth

Get reverb mode depth.

Library	Header File	Introduced	Documentation Date
libspu.lib	libspu.h	3.7	12/14/98

# Syntax

# $void \ SpuGetReverbModeDepth($

short \*depthL,
short \*depthR)

Reverb depth (left) Reverb depth (right)

# Explanation

Gets the reverb depth. Equivalent to getting *depth* member of SpuReverbAttr using SpuGetReverbModeParam().

### See also

SpuSetReverbModeParam(), SpuGetReverbModeParam(), SpuSetReverbModeDepth()

# SpuGetReverbModeFeedback

Get reverb mode feedback.

Library	Header File	Introduced	Documentation Date
libspu.lib	libspu.h	3.7	12/14/98

#### Syntax

# void SpuGetReverbModeFeedback( long \*feedback)

Reverb feedback

#### Explanation

Gets the reverb feedback. Equivalent to getting *feedback* member of SpuReverbAttr using SpuGetReverbModeParam().

#### See also

SpuSetReverbModeParam(), SpuGetReverbModeParam(), SpuSetReverbModeFeedback()

# **SpuGetReverbModeParam**

Check reverb mode and parameters.

Library	Header File	Introduced	Documentation Date
libspu.lib	libspu.h	3.0	12/14/98

### Syntax

# void SpuGetReverbModeParam(

SpuReverbAttr \*attr)

Pointer to reverb attributes

# Explanation

Gets currently set reverb mode and parameters. For details see SpuSetReverbModeParam().

### See also

SpuSetReverbModeParam(), SpuReverbAttr()

# SpuGetReverbModeType

Get reverb mode type.

Library	Header File	Introduced	Documentation Date
libspu.lib	libspu.h	3.7	12/14/98

### **Syntax**

void SpuGetReverbModeType(
long \*type)

Reverb mode type

# Explanation

Gets the reverb mode type. Equivalent to getting *mode* member of SpuReverbAttr using SpuGetReverbModeParam().

### See also

SpuSetReverbModeParam(), SpuGetReverbModeParam(), SpuSetReverbModeType()

# **SpuGetReverbVoice**

Check reverb ON/OFF for each voice.

Library	Header File	Introduced	Documentation Date
libspu.lib	libspu.h	3.0	12/14/98

# Syntax

u\_long SpuGetReverbVoice(void)

## Explanation

Checks current reverb ON/OFF status for each voice.

# **Return value**

An unsigned long with 1 bit set for each voice whose reverb status is on. To check a voice, AND this value with the bit mask for the voice (SPU\_0CH...SPU\_23CH). If the value is non-zero, reverb is on.

### See also

SpuSetReverbVoice()

# **SpuGetTransferMode**

Get sound buffer transfer mode.

Library	Header File	Introduced	Documentation Date
libspu.lib	libspu.h	3.0	12/14/98

# Syntax

long SpuGetTransferMode(void)

### Explanation

Returns current value of the transfer mode when transferring from main memory to the sound buffer.

# **Return value**

Current setting of transfer mode:

SPU_TRANSFER_BY_DMA	DMA transfer setting
SPU_TRANSFER_BY_IO	I/O transfer setting

### See also

SpuSetTransferMode(), SpuWrite(), SpuWriteO(), SpuWritePartly()

# **SpuGetTransferStartAddr**

Get sound buffer transfer start address.

Library	Header File	Introduced	Documentation Date
libspu.lib	libspu.h	3.0	12/14/98

# Syntax

u\_long SpuGetTransferStartAddr(void)

### Explanation

Returns current start address for transferring between main memory and the sound buffer.

### **Return value**

Current sound buffer transfer start address.

### See also

SpuSetTransferStartAddr(), SpuWrite(), SpuWriteO(), SpuWritePartly(), SpuRead(), SpuReadDecodedData()

# **SpuGetVoiceADSR**

Get ADSR.

Library	Header File	Introduced	Documentation Date
libspu.lib	libspu.h	3.6	12/14/98

### Syntax

void SpuGetVoiceADSR(	
int voiceNum,	Voice number (0 - 23)
u_short *AR,	ADSR attack rate
u_short *DR,	ADSR decay rate
u_short *SR,	ADSR sustain rate
u_short *RR,	ADSR release rate
u_short *SL)	ADSR sustain level

# Explanation

Gets each ADSR attribute used in the voice. Equivalent to getting SpuVoiceAttr members *ar*, *dr*, *sr*, *rr*, and *sl* using SpuGetVoiceAttr().

The values are valid only for the following attack, sustain, and release rate modes. For other modes, the values are undefined.

- Attack Rate Mode: SPU\_VOICE\_LINEARIncN (Linear Increase)
- Sustain Rate Mode: SPU\_VOICE\_LINEARDecN (Linear Decrease)
- Release\_Rate\_Mode: SPU\_VOICE\_LINEARDecN\_(Linear Decrease)

To get multiple rates at the same time, use SpuSetVoiceADSRAttr().

#### See also

SpuGetVoiceAttr(), SpuNGetVoiceAttr(), SpuGetVoiceAR(), SpuGetVoiceDR(), SpuGetVoiceSR(), SpuGetVoiceRR(), SpuGetVoiceSL()

# SpuGetVoiceADSRAttr

Get ADSR rates and modes.

Library	Header File	Introduced	Documentation Date
libspu.lib	libspu.h	3.6	12/14/98

### Syntax

void SpuGetVoiceADSRAttr(	
int voiceNum,	Voice number (0 - 23)
u_short *AR,	ADSR attack rate
u_short *DR,	ADSR decay rate
u_short *SR,	ADSR sustain rate
u_short *RR,	ADSR release rate
u_short *SL,	ADSR sustain level
long *ARmode,	ADSR attack rate mode
long *SRmode,	ADSR sustain rate mode
long *RRmode)	ADSR release rate mode

### Explanaton

Gets each ADSR attribute used in the voice. Equivalent to getting SpuVoiceAttr members *ar*, *dr*, *sr*, *rr*, *sl*, *a\_mode*, *s\_mode*, and *r\_mode* using SpuGetVoiceAttr().

# See also

SpuGetVoiceAttr(), SpuNGetVoiceAttr(), SpuGetVoiceADSR(), SpuGetVoiceAR(), SpuGetVoiceDR(), SpuGetVoiceSR(), SpuGetVoiceSR(), SpuGetVoiceSRAttr(), SpuGetVoiceRRAttr(), SpuGetVoiceRRAttr()

# **SpuGetVoiceAR**

Get ADSR attack rate.

Library	Header File	Introduced	Documentation Date
libspu.lib	libspu.h	3.6	12/14/98

### Syntax

void SpuGetVoiceAR(	
int voiceNum,	Voice number (0 - 23)
u_short *AR)	ADSR attack rate

# Explanation

Gets ADSR attack rate for a voice. Equivalent to getting SpuVoiceAttr member ar using SpuGetVoiceAttr().

The value is valid only when the attack rate mode is SPU\_VOICE\_LINEARIncN (Linear Increase). For other modes, the value is undefined.

To get both attack rate and attack rate mode at the same time, use SpuGetVoiceARAttr().

#### See also

SpuGetVoiceAttr(), SpuNGetVoiceAttr(), SpuGetVoiceARAttr()

# **SpuGetVoiceARAttr**

Get ADSR attack rate / attack rate mode.

Library	Header File	Introduced	Documentation Date
libspu.lib	libspu.h	3.6	12/14/98

# Syntax

void SpuGetVoiceARAttr(	
int voiceNum,	Voice number (0 - 23)
u_short *AR,	ADSR attack rate
long *ARmode)	ADSR attack rate mode

# Explanation

Gets ADSR attack rate and attack rate mode for a voice. Equivalent to getting SpuVoiceAttr members *ar* and *a\_mode* using SpuGetVoiceAttr().

#### See also

SpuGetVoiceAttr(), SpuNGetVoiceAttr(), SpuGetVoiceAR()

# **SpuGetVoiceAttr**

Get voice attributes.

Library	Header File	Introduced	Documentation Date
libspu.lib	libspu.h	3.0	12/14/98

#### Syntax

# void SpuGetVoiceAttr(

**SpuVoiceAttr** \*attr) Pointer to voice attributes

### Explanation

Gets the attributes for a single voice that you specify in *attr.voice* (with one of the values SPU\_0CH ... SPU\_23CH). All the SpuVoiceAttr structure members are returned in *attr* except *attr.mask*. See SpuSetVoiceAttr() for the details of these attributes.

#### See also

SpuSetVoiceAttr(), SpuRSetVoiceAttr(), SpuSetKey(), SpuSetKeyOnWithAttr(), SpuVoiceAttr()

# **SpuGetVoiceDR**

Get ADSR decay rate.

Library	Header File	Introduced	Documentation Date
libspu.lib	libspu.h	3.6	12/14/98

# Syntax

void SpuGetVoiceDR(	
int voiceNum,	Voic

int voiceNum,	Voice number (0 - 23)
u_short *DR)	ADSR decay rate

# Explanation

Gets ADSR decay rate for voice. Equivalent to getting SpuVoiceAttr member dr using SpuGetVoiceAttr().

# See also

SpuGetVoiceAttr(), SpuNGetVoiceAttr()

# **SpuGetVoiceEnvelope**

Get current envelope value.

Library	Header File	Introduced	Documentation Date
libspu.lib	libspu.h	3.6	12/14/98

# Syntax

void SpuGetVoiceEnvelope(	
int voiceNum,	Voice number (0 - 23)
short *envx)	Current envelope value

# Explanation

Gets the current envelope value for a voice. Equivalent to getting the SpuVoiceAttr member *envx*, using SpuGetVoiceAttr().

#### See also

SpuGetVoiceAttr(), SpuNGetVoiceAttr()

# **SpuGetVoiceEnvelopeAttr**

Get current envelope value and key ON/OFF status.

Library	Header File	Introduced	Documentation Date
libspu.lib	libspu.h	3.6	12/14/98

#### Syntax

#### void SpuGetVoiceEnvelopeAttr(

int voiceNum,	Voice number (0 - 23)
long *keyStat,	Status of voice envelope and key ON/OFF
short *envx)	Current envelope value

#### Explanation

Gets the current envelope value, key ON/OFF and envelope status for a voice.

Refer to Table 15–1 in under SpuGetKeyStatus() for the key ON/OFF and envelope status values that can be specified in *keyStat*.

#### See also

SpuGetVoiceAttr(), SpuNGetVoiceAttr(), SpuGetVoiceEnvelope(), SpuSetKey(), SpuGetAllKeysStatus(), SpuRGetAllKeysStatus()

# SpuGetVoiceLoopStartAddr

Get loop start address of waveform data in the sound buffer.

Library	Header File	Introduced	Documentation Date
libspu.lib	libspu.h	3.6	12/14/98

#### Syntax

# void SpuGetVoiceLoopStartAddr(

int voiceNum, u\_long \*loopStartAddr) Voice number (0 - 23) Loop start address

# Explanation

Gets loop start address of waveform data in the sound buffer. Equivalent to getting SpuVoiceAttr member *loop\_addr* using SpuGetVoiceAttr().

#### See also

SpuGetVoiceAttr(), SpuNGetVoiceAttr(), SpuGetTransferStartAddr()

# SpuGetVoiceNote

Get interval (note specification).

Library	Header File	Introduced	Documentation Date
libspu.lib	libspu.h	3.6	12/14/98

# Syntax

void SpuGetVoiceNote(	
int voiceNum,	Voice number (0 - 23)
u_short *note)	Interval (note specification)

#### Explanation

Gets Voice Interval (Note Specification). Equivalent to getting SpuVoiceAttr member *note* using SpuGetVoiceAttr().

#### See also

SpuGetVoiceAttr(), SpuNGetVoiceAttr(), SpuGetVoiceSampleNote(), SpuGetVoiceSampleNote()

# **SpuGetVoicePitch**

Get interval (pitch specification).

Library	Header File	Introduced	Documentation Date
libspu.lib	libspu.h	3.6	12/14/98

# Syntax

void SpuGetVoicePitch(	
int voiceNum,	Voice number (0 - 23)
u_short *pitch)	Interval (pitch specification)

# Explanation

Gets voice interval (pitch specification). Equivalent to getting SpuVoiceAttr member *pitch* using SpuGetVoiceAttr().

#### See also

SpuGetVoiceAttr(), SpuNGetVoiceAttr()

# **SpuGetVoiceRR**

Get ADSR release rate.

Library	Header File	Introduced	Documentation Date
libspu.lib	libspu.h	3.6	12/14/98

#### Syntax

void SpuGetVoiceRR(	
int voiceNum,	Voice nu

Voice number (0 - 23) ADSR release rate

# u\_short \*RR) Explanation

Gets ADSR release rate for a voice. Equivalent to getting SpuVoiceAttr member rr using SpuGetVoiceAttr().

The value is valid only when the release rate mode is SPU\_VOICE\_LINEARDecN (Linear Decrease mode). For other release rate modes, the value is undefined.

To get release rate and release rate mode at the same time, use SpuGetVoiceRRAttr().

#### See also

SpuGetVoiceAttr(), SpuNGetVoiceAttr(), SpuGetVoiceRRAttr()

# **SpuGetVoiceRRAttr**

Get ADSR release rate / release rate mode.

Library	Header File	Introduced	Documentation Date
libspu.lib	libspu.h	3.6	12/14/98

### Syntax

void SpuGetVoiceRRAttr(	
int voiceNum,	Voice number (0 - 23)
u_short *RR,	ADSR release rate
long *RRmode)	ADSR release rate mode

#### Explanation

Gets ADSR release rate / ADSR release rate mode for a voice. Equivalent to getting SpuVoiceAttr members *rr* and *r\_mode* using SpuGetVoiceAttr().

#### See also

SpuGetVoiceAttr(), SpuNGetVoiceAttr(), SpuGetVoiceRR()

# **SpuGetVoiceSampleNote**

Get waveform data sample note.

Library	Header File	Introduced	Documentation Date
libspu.lib	libspu.h	3.6	12/14/98

### Syntax

# void SpuGetVoiceSampleNote(

int voiceNum, u\_short \*sampleNote) Voice number (0 - 23) Sets waveform data sample note

# Explanation

Gets waveform data sample note. Equivalent to getting SpuVoiceAttr member *sample\_note* using SpuGetVoiceAttr().

#### See also

SpuGetVoiceAttr(), SpuNGetVoiceAttr(), SpuGetVoiceNote()

# **SpuGetVoiceSL**

Get ADSR sustain level.

Library	Header File	Introduced	Documentation Date
libspu.lib	libspu.h	3.6	12/14/98

# **Syntax**

void SpuGetVoiceSL(	
int voiceNum,	Voice number (
u_short *SL)	ADSR sustain I

(0 - 23) ADSR sustain level

# Explanation

Gets ADSR sustain level. Equivalent to getting SpuVoiceAttr member s/ using SpuGetVoiceAttr().

SpuGetVoiceAttr(), SpuNGetVoiceAttr(), SpuGetVoiceRRAttr()

# **SpuGetVoiceSR**

Get ADSR sustain rate.

Library	Header File	Introduced	Documentation Date
libspu.lib	libspu.h	3.6	12/14/98

# Syntax

void SpuGetVoiceSR(	
int voiceNum,	Voice nur
u_short *SR)	ADSR su

Voice number (0 - 23) ADSR sustain rate

# Explanation

Gets ADSR sustain rate in a voice. Equivalent to getting SpuVoiceAttr member sr using SpuGetVoiceAttr().

The value is valid only when sustain rate mode is SPU\_VOICE\_LINEARDecN (Linear Decrease mode). For other sustain rate modes, the value is undefined.

To get both sustain rate and sustain rate mode at the same time, use SpuGetVoiceSRAttr().

#### See also

SpuGetVoiceAttr(), SpuNGetVoiceAttr(), SpuGetVoiceSRAttr()

# **SpuGetVoiceSRAttr**

Get ADSR sustain rate and sustain rate mode.

Library	Header File	Introduced	Documentation Date
libspu.lib	libspu.h	3.6	12/14/98

# Syntax

void SpuGetVoiceSRAttr(	
int voiceNum,	Voice number (0 - 23)
u_short *SR,	ADSR sustain rate
long *SRmode)	ADSR sustain rate mode

#### Explanation

Gets ADSR sustain rate and ADSR sustain rate mode for voice. Equivalent to getting SpuVoiceAttr members *sr* and s\_mode using SpuGetVoiceAttr().

#### See also

SpuGetVoiceAttr(), SpuNGetVoiceAttr(), SpuGetVoiceSR()

# **SpuGetVoiceStartAddr**

Get address of waveform data in the sound buffer.

Library	Header File	Introduced	Documentation Date
libspu.lib	libspu.h	3.6	12/14/98

# Syntax

void SpuGetVoiceStartAddr(
int voiceNum,
u_long *startAddr)

Voice number (0 - 23) Waveform data start address

# Explanation

Gets start address of waveform data in the sound buffer. Equivalent to getting SpuVoiceAttr member *addr* using SpuGetVoiceAttr().

#### See also

SpuGetVoiceAttr(), SpuNGetVoiceAttr(), SpuGetTransferStartAddr()

# **SpuGetVoiceVolume**

Get voice volume.

Library	Header File	Introduced	Documentation Date
libspu.lib	libspu.h	3.6	12/14/98

#### Syntax

void SpuGetVoiceVolume(	
int voiceNum,	Voice Number (0 - 23)
short *volumeL,	Volume (Left)
short *volumeR)	Volume (Right)

#### Explanation

Gets voice volume. Equivalent to getting SpuVoiceAttr member volume using SpuGetVoiceAttr().

The value is valid only when the volume mode is "direct mode"; otherwise, it is undefined.

When the volume mode is not "direct mode", or to get both volume and volume mode at the same time, use SpuGetVoiceVolumeAttr().

### See also

SpuGetVoiceAttr(), SpuNGetVoiceAttr(), SpuGetVoiceVolumeAttr()

# **SpuGetVoiceVolumeAttr**

Get volume/volume mode.

Library	Header File	Introduced	Documentation Date
libspu.lib	libspu.h	3.6	12/14/98

# Syntax

### void SpuGetVoiceVolumeAttr(

Voice Number (0 - 23)
Volume (Left)
Volume (Right)
Volume mode (Left)
Volume mode (Right)

# Explanation

Gets voice volume and volume mode for a voice. Equivalent to getting SpuVoiceAttr members *volume* and *volmode* using SpuGetVoiceAttr().

# See also

SpuGetVoiceAttr(), SpuNGetVoiceAttr(), SpuGetVoiceVolume()

# **SpuGetVoiceVolumeX**

Get current volume.

Library	Header File	Introduced	Documentation Date
libspu.lib	libspu.h	3.6	12/14/98

# Syntax

void SpuGetVoiceVolumeX(	
int voiceNum,	Voice Number (0 - 23)
short *volumeXL,	Current volume (Left)
short *volumeXR)	Current volume (Right)

# Explanation

Gets current volume for a voice. Equivalent to getting SpuVoiceAttr member *volumex* using SpuGetVoiceAttr().

#### See also

SpuGetVoiceAttr(), SpuNGetVoiceAttr(), SpuGetVoiceVolume(), SpuGetVoiceVolumeAttr()

# Spulnit

Initialize SPU.

Library	Header File	Introduced	Documentation Date
libspu.lib	libspu.h	3.1	12/14/98

# Syntax

void Spulnit(void)

## Explanation

Initializes SPU. Called only once within the program. After initialization, the state of the SPU is:

- Master volume is 0 for both L/R
- Reverb is off; reverb work area is not reserved
- Reverb depth and volume are 0 for both L/R
- Sound buffer transfer mode is DMA transfer
- For all voices: Key off
- For all voices: Pitch LFO, noise, reverb functions not set
- CD input volume is 0 for both L/R
- External digital input volume is 0 for both L/R
- DMA transfer initialization set

The status of the sound buffer is indeterminate after initialization.

#### See also

SpulnitHot(), SpuStart(), SpuQuit()

# **SpulnitHot**

Initializate SPU (hot reset); preserves sound buffer status.

Library	Header File	Introduced	Documentation Date
libspu.lib	libspu.h	3.1	12/14/98

### Syntax

void SpuInitHot(void)

### Explanation

Initializes SPU. Call SpulnitHot() when you initialize the sound system and want to preserve the sound buffer status in a child process.

After initialization, status is the same as Spulnit() except:

- Voice sample notes not cleared
- CD volume not cleared
- Pitch LFO/ noise voice not cleared
- Voice info (volume, pitch, start address, ADSR) not cleared

Voices are keyed off, however.

# See also

Spulnit(), SpuStart(), SpuQuit()

# **SpulnitMalloc**

Initialize sound buffer memory management mechanism.

Library	Header File	Introduced	Documentation Date
libspu.lib	libspu.h	3.0	12/14/98

### Syntax

long SpulnitMalloc(	
long num,	Maximum number of times memory is allocated
char *top)	Pointer to the start address of the memory management table

### Explanation

Initializes memory management for the sound buffer. You specify n as the maximum number of memory blocks that will be allocated, and an area pointed to by *top* to hold a memory management table, which stores information about each block.

The size of the area pointed to by *top* must be:

(SPU\_MALLOC\_RECSIZ • (num + 1)) bytes

For example, to allow for 10 SpuMalloc() calls:

### **Return value**

The number of memory management blocks specified.

### See also

malloc() (See libmath), SpuMalloc(), SpuMallocWithStartAddr(), SpuFree()

# **SpulsReverbWorkAreaReserved**

Check if reverb work area is / can be reserved.

Library	Header File	Introduced	Documentation Date
libspu.lib	libspu.h	3.0	12/14/98

#### Syntax

### long SpulsReverbWorkAreaReserved(

long on\_off)

Contents of the checking process

#### Explanation

Checks to see if the reverb work area corresponding to the current reverb mode is reserved or can be reserved, depending on the value of *on\_off*:

- SPU\_DIAG: Using sound buffer memory management mechanism information, SPU\_DIAG checks to see whether or not the reverb work area is an area allocated by SpuMalloc()/SpuMallocWithStartAddr().
- SPU\_CHECK: Checks current reverb work area reserve status.

#### **Return value**

SPU\_ON if the reverb work area is reserved (when *on\_off* is SPU\_CHECK) or can be reserved (when *on\_off* is SPU\_DIAG).

SPU\_OFF if the reverb work area isn't reserved (when *on\_off* is SPU\_CHECK) or can't be reserved (when *on\_off* is SPU\_DIAG).

#### See also

SpuReserveReverbWorkArea(), SpuSetReverbModeParam(), SpuSetReverb(), SpuMalloc(), SpuMallocWithStartAddr()

# **SpulsTransferCompleted**

Check completion of transfer to the sound buffer.

Library	Header File	Introduced	Documentation Date
libspu.lib	libspu.h	3.0	12/14/98

### Syntax

long SpulsTransferCompleted( long flag)

Explanation

Check flag

Checks whether transfer is completed or waits for completion, depending on value of *flag*:

SPU_TRANSFER_WAIT	Wait until transfer ends
SPU_TRANSFER_PEEK	Check whether transfer has ended and return result
SPU_TRANSFER_GLANCE	Same as SPU_TRANSFER_PEEK

This function doesn't work (and returns 1) when a callback function is set with SpuSetTransferCallback() and started at the completion of DMA transfer.

#### **Return value**

1 : transfer completed; 0 : transfer not completed.

If *flag* = SPU\_TRANSFER\_WAIT, waits until transfer ends and always returns 1. If transfer mode is SPU\_TRANSFER\_BY\_IO, 1 is returned immediately.

### See also

SpuWrite(), SpuWritePartly(), SpuRead(), SpuReadDecodedData(), SpuSetTransferCallback()

# **SpuLSetVoiceAttr**

Sets attributes for multiple voices.

Library	Header File	Introduced	Documentation Date
libspu.lib	libspu.h	4.4	12/14/98

### **Syntax**

void SpuLSetVoiceAttr(	
int num	Number of elements in <i>argList</i> array
SpuLVoiceAttr *argList)	Address of voice attribute array

### Explanation

Collectively sets the voice attributes for each individual voice specified in *argList*.

Although this function is equivalent to executing SpuNSetVoiceAttr() for each voice, processing is faster with SpuLSetVoiceAttr().

The *argList[x].attr.voice* specification is ignored and *argList[x].attr* is set for the voices specified in *argList[x].voiceNum*.

Set *argList[x].attr.mask* with bitwise inclusive ORed attributes to specify attributes to be set. When *argList[x].attr.mask* is 0, all attributes are set. See Table 15–6 under SpuSetVoiceAttr() for information about the attributes that can be set.

# **SpuMalloc**

Allocate an area in the sound buffer.

Library	Header File	Introduced	Documentation Date
libspu.lib	libspu.h	3.0	12/14/98

### Syntax

long	SpuMalloc(
long	size)

Size of area allocated (in bytes)

### Explanation

Allocate an area of size bytes in the sound buffer.

Failure occurs if:

- The requested size cannot be continuously allocated.
- The only area that satisfies the requested size is part or all of a reverb work area already allocated by SpuReserveReverbWorkArea().

### **Return value**

The starting address of the allocated area, if successful; -1 if unsuccessful.

### See also

SpulnitMalloc(), SpuMallocWithStartAddr(), SpuFree(), SpuSetTransferStartAddr(), SpuWrite(), SpuReserveReverbWorkArea(), SpuSetReverb(), SpuSetReverbModeParam()

# SpuMallocWithStartAddr

Allocate an area from an address in sound buffer.

Library	Header File	Introduced	Documentation Date
libspu.lib	libspu.h	3.0	12/14/98

#### Syntax

long SpuMallocWithStartAddr(	
u_long addr,	Allocated area starting address (in bytes)
long size)	Size of allocated area (in bytes)

### Explanation

Allocates an area in the sound buffer of *size* bytes starting from the address *addr*. (The allocatable area is 0x01010 - 0x7ffff.) If *addr* is in an area already allocated, an area of *size* bytes is allocated starting from the nearest empty area after *addr*.

Failure occurs if:

- The requested size cannot be continuously allocated.
- The only area that satisfies the requested size is part or all of a reverb work area already allocated by SpuReserveReverbWorkArea().

#### **Return value**

The starting address of the allocated area, if successful; -1 if unsuccessful.

#### See also

SpulnitMalloc(), SpuMalloc(), SpuFree(), SpuSetTransferStartAddr(), SpuWrite(), SpuReserveReverbWorkArea(), SpuSetReverb(), SpuSetReverbModeParam()

# **SpuNGetVoiceAttr**

Get voice attributes.

Library	Header File	Introduced	Documentation Date
libspu.lib	libspu.h	3.6	12/14/98

#### Syntax

void SpuNGetVoiceAttr(	
int voiceNum,	Voice number (0 - 23)
SpuVoiceAttr *attr)	Voice attribute

### Explanation

Gets attributes for voice *voiceNum*. All attributes of the *attr* structure are returned except *attr.mask*.

Refer to Table 15-6 under SpuSetVoiceAttr() for details of each attribute.

#### See also

SpuGetVoiceAttr(), SpuSetVoiceAttr(), SpuNSetVoiceAttr(), SpuRSetVoiceAttr(), SpuSetKey(), SpuSetKeyOnWithAttr(), SpuGetVoiceVolume(), SpuGetVoiceVolumeAttr(), SpuGetVoiceVolumeX(), SpuGetVoicePitch(), SpuGetVoiceNote(), SpuGetVoiceSampleNote(), SpuGetVoiceEnvelope(), SpuGetVoiceStartAddr(), SpuGetVoiceLoopStartAddr(), SpuGetVoiceAR(), SpuGetVoiceDR(), SpuGetVoiceSR(), SpuGetVoiceRR(), SpuGetVoiceSL(), SpuGetVoiceARAttr(), SpuGetVoiceSRAttr(), SpuGetVoiceRAttr(), SpuGetVoiceADSR(), SpuGetVoiceADSRAttr(), SpuGetVoiceEnvelopeAttr()

# **SpuNSetVoiceAttr**

Set attributes for a voice.

Library	Header File	Introduced	Documentation Date
libspu.lib	libspu.h	3.6	12/14/98

### Syntax

void SpuNSetVoiceAttr(	
int voiceNum,	Voice number (0 - 23)
SpuVoiceAttr *attr)	Voice attribute

### Explanation

Sets the attributes for a specific voice, specified by voiceNum.

Specify which attributes are to be set by setting the appropriate bits in *attr.mask*. (If *attr.mask* is 0, all attributes are set.) See Table 15–6 under SpuSetVoiceAttr() for information about specific attributes.

### See also

SpuSetVoiceAttr(), SpuNSetVoiceAttr(), SpuRSetVoiceAttr(), SpuGetVoiceAttr(), SpuNGetVoiceAttr(), SpuSetKey(), SpuSetKeyOnWithAttr(), SpuSetVoiceVolume(), SpuSetVoiceVolumeAttr(), SpuSetVoicePitch(), SpuSetVoiceNote(), SpuSetVoiceSampleNote(), SpuSetVoiceStartAddr(), SpuSetVoiceLoopStartAddr(), SpuSetVoiceAR(), SpuSetVoiceDR(), SpuSetVoiceSR(), SpuSetVoiceRR(), SpuSetVoiceAR(), SpuSetVoiceSRAttr(), SpuSetVoiceRRAttr(), SpuSetVoiceADSR(), SpuSetVoiceADSRAttr()

# SpuQuit

Terminate SPU processing.

Library	Header File	Introduced	Documentation Date
libspu.lib	libspu.h	3.0	12/14/98

### Syntax

void SpuQuit(void)

### Explanation

Terminates SPU processing, and releases events allocated by SPUInit(), so that the maximum number of events is not exceeded. This is particularly important when other processes may be calling SpuInit(), such as child processes, or in a game that may be part of a demo disk

### See also

SpuInit(), SpuInitHot()

# SpuRead

Transfer data from sound buffer to main memory.

Library	Header File	Introduced	Documentation Date
libspu.lib	libspu.h	3.0	12/14/98

### Syntax

u_long SpuRead(	
u_char *addr,	Pointer to transfer data start address in main memory
u_long size)	Transferred data size (in bytes)

### Explanation

Transfers *size* bytes of data from the sound buffer to main memory address *addr. addr* must be a global variable or a variable in a heap area that was allocated by a function such as malloc(). It can't be the address of a variable declared on the stack in a function.

To confirm transfer completion, either call SpulsTransferCompleted() or set the DMA transfer completion callback function in advance using SpuSetTransferCallback().

Due to the limitations of the DMA transfer hardware, transfers are always performed in 64 byte units. Therefore, if the arguments aren't multiples of 64, it's possible to damage the data in the SPU memory.

### **Return value**

Size of data transferred. (If size is larger than 512 KB, the actual transferred size is returned.)

### See also

SpuWrite(), SpuWriteO(), SpuWritePartly(), SpuSetTransferStartAddr(), SpuGetTransferStartAddr(), SpuIsTransferCompleted(), SpuSetTransferCallback()

# SpuReadDecodedData

Transfer sound data decoded by SPU from sound buffer to main memory.

Library	Header File	Introduced	Documentation Date
libspu.lib	libspu.h	3.0	12/14/98

### Syntax

long SpuReadDecodedData(		
SpuDecodedData *d_data,	Start address of SpuDe	codeData structure in main memory
long flag)	SPU_CDONLY	Set transfer of only CD input
	SPU_VOICEONLY	Set transfer of only Voice 1, 3
	SPU_ALL	Set transfer of all data

#### Explanation

Transfers waveform data decoded by the SPU from the sound buffer to main memory.

The SPU automatically writes CD input data and Voice 1 and Voice 3 envelope data to the 0x1000-byte area at the beginning of the sound buffer, 16 bits at a time at each SPU tick (44.1kHz). Each type of sound data has a 0x400 byte buffer, divided into two halves of 0x200 bytes each. The SPU writes one half at a time.

#### Table 15–2: Arrangement of Data

Map (bytes)	Data Contents
0x000 - 0x3ff	CD Left channel
0x200 - 0x7ff	CD Right channel
0x400 - 0xbff	Voice 1
0x600 - 0xfff	Voice 3

The main memory address storing the transfer data must be either an address of a global variable or an address of an allocated variable in the heap allocated by a function such as malloc(). It may not address a stack area (address of an auto variable) declared in a function.

In order to confirm transfer completion, set the DMA transfer completion callback function in advance using SpuSetTransferCallback().

### **Return value**

The buffer area currently being written to; the data that can actually be used is in the other area.

SPU_DECODE_FIRSTHALF	
SPU_DECODE_SECONDHALF	

Writes the first half of data Writes the second half of data

#### See also

SpuRead(), SpuWrite(), SpuWriteO(), SpuWritePartly(), SpuSetTransferStartAddr(), SpuGetTransferStartAddr(), SpulsTransferCompleted(), SpuSetTransferCallback()

# **SpuReserveReverbWorkArea**

Reserve/release reverb work area.

Library	Header File	Introduced	Documentation Date
libspu.lib	libspu.h	3.0	12/14/98

#### Syntax

#### long SpuReserveReverbWorkArea(

long on\_off)

Reserve/release flag

### Explanation

Reserves the current reverb work area corresponding to the current reverb mode, so that it can't be allocated by SpuMalloc()/SpuMallocWithStartAddr(), or releases it so that it can be allocated.

on\_off specifies which action is performed:

a) SPU\_ON

Reserves the reverb work area so that it can't be allocated by SpuMalloc()/SpuMallocWithStartAddr() (without regard to reverb ON/OFF). If the area has already been allocated by SpuMalloc() / SpuMallocWithStartAddr(), it is not reserved for reverb and SPU\_OFF is returned.

b) SPU\_OFF

Releases the reverb work area so that it can be allocated by SpuMalloc() / SpuMallocWithStartAddr(). Releases it regardless of reverb ON/OFF; reverb must have been turned off beforehand.

#### Return value

The value of *on\_off*, except: if *on\_off* is SPU\_ON and the reverb work area has already been allocated by SpuMalloc()/SpuMallocWithStartAddr(),SPU\_OFF is returned.

#### See also

SpulsReverbWorkAreaReserved(), SpuSetReverbModeParam(), SpuSetReverb(), SpuMalloc(), SpuMallocWithStartAddr()

# **SpuRGetAllKeysStatus**

Check key on/key off for a range of voices.

Library	Header File	Introduced	Documentation Date
libspu.lib	libspu.h	3.1	12/14/98

### **Syntax**

long SpuRGetAllKeysStatus(	
long min,	Lower limit of the voice number to be checked
long max,	Upper limit of the voice number to be checked
<b>char</b> *status)	Pointer to the result of checking a voice

### Explanation

Checks key on/key off and envelope status of all voices in the range min to max.

status points to an array of 24 bytes, each containing the status value for a voice. See Table 15–1 under SpuGetKeyStatus() for a description of possible status values.

### **Return value**

SPU\_INVALID\_ARGS SPU\_SUCCESS Invalid voice range Keys status contained in *status*[24].

### See also

SpuSetKey(), SpuGetKeyStatus()

# **SpuRSetVoiceAttr**

Set attributes of a range of voices.

Library	Header File	Introduced	Documentation Date
libspu.lib	libspu.h	3.1	12/14/98

### **Syntax**

long SpuRSetVoiceAttr(	
long min,	Lower limit of the voice number to be checked
long max,	Upper limit of the voice number to be checked
SpuVoiceAttr *attr)	Pointer to voice attributes

### Explanation

Sets attributes for each voice in the range specified by *min* and *max*. You can specify voices within the range by setting the bit values SPU\_0CH...SPU\_23CH in *attr.voice*.

Specify which attributes are to be set by setting the appropriate bits in *attr.mask*. (If *attr.mask* is 0, all attributes are set.) See Table 15–6 under SpuSetVoiceAttr() for information about specific attributes.

#### **Return value**

SPU\_INVALID\_ARGS SPU\_SUCCESS Invalid voice range. Voice attributes set for specified range.

### See also

SpuGetVoiceAttr(), SpuSetKey(), SpuSetKeyOnWithAttr()

# SpuSetCommonAttr

Set sound system attributes

Library	Header File	Introduced	Documentation Date
libspu.lib	libspu.h	3.0	12/14/98

### Syntax

void SpuSetCommonAttr(
SpuCommonAttr *attr)

Pointer to attributes common to all voices

### Explanation

Sets sound system attributes. Specify the attributes (members of *attr*) by ORing together the terms shown below in *attr.mask*. If *attr.mask* is 0, all attributes are set.

### Table 15–3

Attribute	Description
SPU_COMMON_MVOLL	Master volume (left)
SPU_COMMON_MVOLR	Master volume (right)
SPU COMMON MVOLMODEL	Master volume mode (left)
SPU_COMMON_MVOLMODER	Master volume mode (right)
SPU_COMMON_CDVOLL	CD input volume (left)
SPU_COMMON_CDVOLR	CD input volume (right)
SPU_COMMON_CDREV	CD input reverb ON/OFF
SPU_COMMON_CDMIX	CD input ON/OFF
SPU_COMMON_EXTVOLL	External digital input volume (left)
SPU_COMMON_EXTVOLR	External digital input volume (right)
SPU_COMMON_EXTREV	External digital input reverb ON/OFF
SPU_COMMON_EXTMIX	External digital input ON/OFF

The individual parameters that can be set are:

- a) Master Volume (*attr.mvol*) and Master Volume Mode (*attr.mvolmode*) Left and right are set independently. The volume range obtainable and the various modes are the same as the settings for each voice; see Table 15–7 under SpuSetVoiceAttr().
- b) CD Input Volume (*attr.cd.volume*) Set independently for left and right in the range -0x8000 - 0x7fff. If volume is negative, the phase is inverted.
- c) CD Input Reverb On/Off (*attr.cd.volume*) SPU\_ON = reverb on; SPU\_OFF = reverb off
- CD Input Mixing On/Off (*attr.cd.mix*)
   SPU\_ON = mixing on; SPU\_OFF = mixing off. CD input is not output unless mixing is on.
- e) External Digital Input Volume (*attr.ext.volume*)
   Set independently for left and right in the range -0x8000 0x7fff. If volume is negative, the phase is inverted.
- f) External Digital Input Reverb On/Off (*attr.ext.reverb*)SPU\_ON = reverb on; SPU\_OFF = reverb off.
- g) External Digital Input Mixing On/Off (*attr.cd.mix*)
   SPU\_ON = mixing on; SPU\_OFF = mixing off. External digital input is not output unless mixing is on.

### See also

SpuGetCommonAttr(), SpuSetVoiceAttr()

# **SpuSetCommonCDMix**

Set CD input ON/OFF.

Library	Header File	Introduced	Documentation Date
libspu.lib	libspu.h	3.7	12/14/98

### Syntax

void SpuSetCommonCDMix( long on\_off) CD Input on/off

### Explanation

Turns CD input mixingon/off. Equivalent to the SPU\_COMMON\_CDMIX SpuSetCommonAttr() mask setting. See SpuSetCommandAttr() for values for *on\_off*.

#### See also

SpuSetCommonAttr(), SpuGetCommonCDMix()

# SpuSetCommonCDReverb

Set CD input reverb ON/OFF.

Library	Header File	Introduced	Documentation Date
libspu.lib	libspu.h	3.7	12/14/98

### Syntax

## void SpuSetCommonCDReverb(

long on\_off)

CD Input reverb on/off

### Explanation

Turns CD input reverb on/off. Equivalent to the SPU\_COMMON\_CDREV mask setting of SpuSetCommonAttr(). SeeSpuSetCommandAttr() for values for *on\_off*.

### See also

SpuSetCommonAttr(), SpuGetCommonCDReverb()

# SpuSetCommonCDVolume

Set CD input volume.

Library	Header File	Introduced	Documentation Date
libspu.lib	libspu.h	3.7	12/14/98

#### Syntax

#### void SpuSetCommonCDVolume(

short cdvolL,
short cdvolR)

CD input volume (left) CD input volume (right)

### Explanation

Sets the CD input volume. Equivalent to the SPU\_COMMON\_CDVOLL and SPU\_COMMON\_CDVOLR mask settings of SpuSetCommonAttr(). See SpuSetCommandAttr() for values for *cdvolL and cdvolR*.

#### See also

SpuSetCommonAttr(), SpuGetCommonCDVolume()

# SpuSetCommonMasterVolume

Set master volume.

Library	Header File	Introduced	Documentation Date
libspu.lib	libspu.h	3.7	12/14/98

#### Syntax

void SpuSetCommonMasterVolume(	
short mvolL,	Master volume (left)
short mvolR)	Master volume (left)

#### Explanation

Sets the master volume. Equivalent to the SPU\_COMMON\_MVOLL and SPU\_COMMON\_MVOLR mask settings of SpuSetCommonAttr().

The volume mode is 'direct mode' and the range of the values which can be set to the *mvolL* and *mvolR* volumes is equal to that of the 'direct mode' in SpuSetVoiceAttr() (-0x4000 to 0x3fff).

To set both volume and volume mode simultaneously, use SpuSetCommonMasterVolumeAttr().

See SpuSetVoiceAttr() for values for *mvolL* and *mvolR*.

#### See also

SpuSetCommonAttr(), SpuSetVoiceAttr(), SpuSetCommonMasterVolumeAttr(), SpuGetCommonMasterVolume(), SpuGetCommonMasterVolumeAttr()

# SpuSetCommonMasterVolumeAttr

Set master volume/master volume mode.

Library	Header File	Introduced	Documentation Date
libspu.lib	libspu.h	3.7	12/14/98

#### Syntax

void SpuSetCommonMasterVolumeAttr(	
short mvolL,	Master volume (left)
short mvolR,	Master volume (left)
short mvolModeL,	Master volume mode (left)
short mvolModeR)	Master volume mode (right)

#### Explanation

Sets the master volume and master volume mode. Equivalent to the SPU\_COMMON\_MVOLL / SPU\_COMMON\_MVOLR / SPU\_COMMON\_MVOLMODEL / SPU\_COMMON\_MVOLMODER mask settings of SpuSetCommonAttr().

See SpuSetVoiceAttr() for values for mvolModeL, mvolModeR, mvolL, and mvolR.

#### See also

SpuSetCommonAttr(), SpuSetVoiceAttr(), SpuSetCommonMasterVolume(), SpuGetCommonMasterVolume(), SpuGetCommonMasterVolumeAttr()

# **SpuSetEnv**

Set basic sound library environment.

Library	Header File	Introduced	Documentation Date
libspu.lib	libspu.h	3.6	12/14/98

### Syntax

# void SpuSetEnv( SpuEnv \*env)

Basic sound library environment attribute

### Explanation

Sets the basic sound library environment. *env.mask* contains a bit for each attribute (member of *env*). Set the bits of *env.mask* for the attribute, then set its value in *env*. When *env.mask* is 0, all attributes are set.

Currently there is only one attribute, *env.queueing*, specified by the attribute bit SPU\_ENV\_EVENT\_QUEUEING. It establishes whether the following events are queued or not: Key On/Off, Pitch LFO Voice Setting, Noise Voice Setting, and Reverb Voice Setting. SPU\_ON means the events are queued. SPU\_OFF means the events are performed immediately (the default value).

### See also

SpuSetKey(), SpuSetKeyOnWithAttr(), SpuSetPitchLFOVoice(), SpuSetNoiseVoice(), SpuSetReverbVoice(), SpuFlush(), SpuEnv()

# **SpuSetIRQ**

Turn interrupt request ON/OFF.

Library	Header File	Introduced	Documentation Date
libspu.lib	libspu.h	3.0	12/14/98

### Syntax

long SpuSetIRQ(
long on\_off)

Sets interrupt request ON/OFF/RESET

### Explanation

Turns interrupt request ON/OFF.

Values of on\_off can be:

SPU_ON	Set interrupt request
SPU_OFF	Cancel interrupt request
SPU_RESET	Reset interrupt request (cancel current interrupt request and reset)

### **Return value**

The value that was set (SPU\_ON, SPU\_OFF, or SPU\_RESET).

### See also

SpuGetIRQ()

# SpuSetIRQAddr

Set interrupt request address.

Library	Header File	Introduced	Documentation Date
libspu.lib	libspu.h	3.0	12/14/98

### Syntax

u\_long SpuSetIRQAddr( u\_long addr)

Interrupt request address

### Explanation

Sets interrupt request address value. *addr* is in bytes, and must be divisible by 8 and less than 512KB.

The interrupt request occurs when a read/write to the address takes place.

### **Return value**

The address that was set.

If *addr* is not divisible by 8, it is increased to the next value divisible by 8, and that value is set and returned. If the address exceeds 512 KB, 0 is returned.

### See also

SpuGetIRQAddr(), SpuSetIRQ(), SpuGetIRQ()

# SpuSetIRQCallback

Set callback for interrupt request.

Library	Header File	Introduced	Documentation Date
libspu.lib	libspu.h	3.0	12/14/98

### Syntax

SpuSetIRQCallback( SpuIRQCallbackProc func)

The callback function activated at the time of an interrupt request

### Explanation

Sets a callback function to be activated when an interrupt request occurs. If *func* is set to NULL, the callback is cleared.

### **Return value**

Pointer to the previously set callback function.

### See also

SpuSetIRQ(), SpuSetIRQAddr()

# **SpuSetKey**

Set key on/key off for each voice.

Library	Header File	Introduced	Documentation Date
libspu.lib	libspu.h	3.0	12/14/98

Syntax	
void SpuSetKey(	
long on_off,	Sets key on/key off
u_long voice_bit)	Set voice

### Explanation

Sets key on/key off value for each voice specified by voice\_bit. (SPU\_ON = key on; SPU\_OFF = key off)

Set *voice\_bit* by ORing together the bits for each voice (SPU\_0CH, SPU\_1CH...SPU\_23CH). For example, to set key on for voice 0 and voice 2:

### See also

SpuSetKeyOnWithAttr(), SpuSetVoiceAttr()

# SpuSetKeyOnWithAttr

Set key on with attributes.

Library	Header File	Introduced	Documentation Date
libspu.lib	libspu.h	3.0	12/14/98

#### Syntax

# void SpuSetKeyOnWithAttr( SpuVoiceAttr \*attr)

Pointer to voice attributes

### Explanation

Specifies attributes for each voice and sets key on.

Explicitly specify the voices to be produced by ORing together the appropriate bits (SPU\_0CH, SPU\_1CH...SPU\_23CH) in *attr.voice*.

Specify the attributes to be set by ORing together the appropriate bits in *attr.mask* and setting the corresponding values of *attr*. (If *attr.mask* is 0, all attributes are set.) See SpuSetVoiceAttr() (Table 15–6) for a list of the attributes and their descriptions.

### See also

SpuSetKey(), SpuSetVoiceAttr(), SpuGetVoiceAttr(), SpuVoiceAttr()

# **SpuSetMute**

Turn sound muting ON/OFF.

Library	Header File	Introduced	Documentation Date
libspu.lib	libspu.h	3.0	12/14/98

### Syntax

long SpuSetMute( long on\_off) Mute ON/OFF

### Explanation

Turns sound muting ON/OFF. SPU\_ON = Mute on; SPU\_OFF = mute off.

**Note:** CD input and external digital input are not affected.

### **Return value**

The value set.

### See also

SpuGetMute()

# SpuSetNoiseClock

Set noise source clock.

Library	Header File	Introduced	Documentation Date
libspu.lib	libspu.h	3.0	12/14/98

### Syntax

long SpuSetNoiseClock(
long n\_clock)

Noise source clock

### Explanation

Sets noise source clock to *n\_clock*. The value must be in the range 0-0x3f. It is applied to all voices for whom the noise source is set with SpuSetNoiseVoice().

### **Return value**

The noise source clock value set.

### See also

SpuGetNoiseClock(), SpuSetNoiseVoice(), SpuGetNoiseVoice()

# **SpuSetNoiseVoice**

Turn noise source ON/OFF for each voice.

Library	Header File	Introduced	Documentation Date
libspu.lib	libspu.h	3.0	12/14/98

### **Syntax**

u_long SpuSetNoiseVoice(	
long on_off,	Sets noise source ON (SPU_ON), OFF (SPU_OFF), or direct bit pattern (SPU_BIT)
u_long voice_bit)	Set voice

### Explanation

Turns noise source on or off for specific voices. Any number of voices may be specified in *voice\_bit* by setting the bit values SPU\_0CH...SPU\_23CH.

on\_off can have the following settings:

SPU_ON	Noise source turned on for voices whose bits in <i>voice_bit</i> are 1
SPU_OFF	Noise source turned off for voices whose bits in <i>voice_bit</i> are 1
SPU_BIT	Noise source turned on for voices whose bits in <i>voice_bit</i> are 1,
	and turned off for voices whose bits are 0

SpuSetNoiseVoice(SPU_ON,	/*set noise source on*/
SPU_OCH   SPU_2CH);	/*0 ch and 2 ch*/

### **Return value**

An unsigned long whose low 24 bits show the current noise source on/off value for each voice (after setting). To check any voice, AND with the appropriate mask SPU\_0CH...SPU\_23CH.

#### See also

SpuSetNoiseClock(), SpuGetNoiseClock(), SpuGetNoiseVoice()

# SpuSetPitchLFOVoice

Set pitch LFO ON/OFF for each voice.

Library	Header File	Introduced	Documentation Date
libspu.lib	libspu.h	3.0	12/14/98

### Syntax

u long SpuSetPitchLFOVoice(

long on_off,	SPU_ON	Sets pitch LFO on
	SPU_OFF	Sets pitch LFO off
	SPU_ BIT	Sets direct bit pattern
u_long voice_bit)	Set voice	

#### Explanation

Turns pitch LFO on or off for specific voices. Any number of voices may be specified in *voice\_bit* by setting the bit values SPU\_0CH...SPU\_23CH.

When pitch LFO is on, voice n is set so that LFO sets pitch when the volume of voice (n-1) undergoes a time change. To allow pitch LFO, voice n and voice (n-1) must be started. Voice (n - 1) can produce sound at an optional timing after voice n starts; LFO is applied at the moment when voice (n-1) starts playback.

on\_off can have the following settings:

SPU_ON	Pitch LFO turned on for voices whose bits in <i>voice_bit</i> are 1
SPU_OFF	Pitch LFO turned off for voices whose bits in voice_bit are 1
SPU_BIT	Pitch LFO turned on for voices whose bits in <i>voice_bit</i> are 1, and
	turned off for voices whose bits are 0

#### **Return value**

An unsigned long whose low 24 bits show the current pitch LFO on/off value for each voice (after setting). To check any voice, AND with the appropriate mask SPU\_0CH...SPU\_23CH.

### See also

SpuGetPitchLFOVoice(), SpuSetKey(), SpuSetKeyOnWithAttr()

# **SpuSetReverb**

Turn reverb ON/OFF.

Library	Header File	Introduced	Documentation Date
libspu.lib	libspu.h	3.0	12/14/98

### Syntax

long SpuSetReverb(		
long on_off)	SPU_ON	Set reverb on
	SPU_OFF	Set reverb off

### Explanation

Turns reverb on or off.

If *on\_off* is SPU\_OFF, if a reverb work area was not reserved with SpuReserveReverbWorkArea(), this function checks whether the area is available (i.e. not allocated by SpuMalloc()). If it is available, reverb is turned on and SPU\_ON is returned. If not, reverb is turned off and SPU\_OFF is returned. If it is not being

### **Return value**

The reverb on/off value (SPU\_ON or SPU\_OFF)

### See also

SpuGetReverb(), SpuSetReverbModeParam(), SpuReserveReverbWorkArea()

# SpuSetReverbDepth

Set the reverb depth parameter.

Library	Header File	Introduced	Documentation Date
libspu.lib	libspu.h	3.0	12/14/98

### Syntax

long SpuSetReverbDepth( SpuReverbAttr \*attr)

Pointer to reverb attribute

### Explanation

Sets the reverb depth parameter attribute. It is set independently for left and right, by setting the appropriate bits (SPU\_REV\_DEPTHL for left, SPU\_REV\_DEPTHR for right) of *attr.mask*. (If *attr.mask* is 0, left and right attributes are set simultaneously.)

The range for reverb depth is -0x8000 to 0x7fff. If the value is negative, the reverb sound (wet) phase is inverted.

### **Return value**

0.

### See also

SpuSetReverbModeParam(), SpuGetReverbModeParam()

# SpuSetReverbModeDelayTime

Set reverb delay time.

Library	Header File	Introduced	Documentation Date
libspu.lib	libspu.h	3.7	12/14/98

### **Syntax**

void SpuSetReverbModeDelayTime(
 long delay)

Reverb delay time

### Explanation

Sets the reverb delay time, in the range 0-127. Equivalent to the SPU\_REV\_DELAYTIME mask setting of SpuSetReverbModeParam().

Delay time is effective only with reverb modes SPU\_REV\_MODE\_ECHO or SPU\_REV\_MODE\_DELAY. There is no effect if any other mode is set.

#### See also

SpuSetReverbModeParam(), SpuGetReverbModeParam(), SpuGetReverbModeDelayTime()

# SpuSetReverbModeDepth

Set reverb mode depth.

Library	Header File	Introduced	Documentation Date
libspu.lib	libspu.h	3.7	12/14/98

### **Syntax**

void SpuSetReverbModeDepth(

short depthL,	reverb depth (left)
short depthR)	reverb depth (right)

### Explanation

Sets the reverb depth. Values are set independently for left and right, in the range -0x8000 to 0x7fff. If the value is negative, the reverb sound (wet) phase is inverted. Equivalent to the SPU\_REV\_DEPTHL and SPU\_REV\_DEPTHR mask settings of SpuSetReverbModeParam().

#### See also

SpuSetReverbModeParam(), SpuGetReverbModeParam(), SpuGetReverbModeDepth(), SpuSetReverbDepth()

# **SpuSetReverbModeFeedback**

Set reverb feedback.

Library	Header File	Introduced	Documentation Date
libspu.lib	libspu.h	3.7	12/14/98

#### **Syntax**

### void SpuSetReverbModeFeedback(

long feedback)

Reverb feedback

### Explanation

Sets the reverb feedback. Values can be 0-127. Equivalent to the SPU\_REV\_FEEDBACK mask setting of SpuSetReverbModeParam().

Feedback is effective only with reverb modes SPU\_REV\_MODE\_ECHO or SPU\_REV\_MODE\_DELAY. There is no effect with any other mode.

### See also

SpuSetReverbModeParam(), SpuGetReverbModeParam(), SpuGetReverbModeFeedback()

### SpuSetReverbModeParam

Set reverb mode and attributes.

Library	Header File	Introduced	Documentation Date
libspu.lib	libspu.h	3.0	12/14/98

#### Syntax

# long SpuSetReverbModeParam( SpuReverbAttr \*attr)

Pointer to reverb attributes

#### Explanation

Sets reverb mode and attributes.

You can specify the attributes (members of *attr*) to be set by ORing together the appropriate bits of *attr.mask* (see Table 15–4). If *attr.mask* is 0, all attributes are set.

#### Table 15-4 Reverb attributes

Attribute	Description
SPU_REV_MODE	Mode setting
SPU_REV_DEPTHL	Reverb depth (left)
SPU_REV_DEPTHR	Reverb depth (right)
SPU_REV_DELAYTIME	Delay time (ECHO, DELAY only)
SPU_REV_FEEDBACK	Feedback (ECHO, DELAY only)

#### a) Reverb Mode (*attr.mode*)

When reverb mode is changed (which happens even at initial setting, because the initial value is SPU\_REV\_MODE\_OFF), the internal reverb depth value is 0 even if depth was previously set by SpuSetReverbModeParam(). This is because the work area size changes when this mode changes, so incorrect data in the work area produces noise. So after the reverb mode changes, depth needs to be reset using SpuSetReverbModeParam() or SpuSetReverbDepth().

Based on reverb characteristics, the time to complete one scan of the work area is estimated and the mode/depth are set; or, after the mode is set, the work area data is erased, then depth is set.

The size the work area depends on the reverb mode as shown below. However, this area is managed by a memory management mechanism such as SpuMalloc(). See SpuMalloc() for details.

#### Table 15-5: Sound Buffer Work Area Size for Reverb Modes

attr.mode	mode	hexadecimal	decimal
SPU_REV_MODE_OFF	off	0/80 (*)	0/128 (*)
SPU_REV_MODE_ROOM	room	26c0	9920
SPU_REV_MODE_STUDIO_A	studio (small)	1f40	8000
SPU_REV_MODE_STUDIO_B	studio (med)	4840	18496
SPU_REV_MODE_STUDIO_C	studio (big)	6fe0	28640
SPU_REV_MODE_HALL	hall	ade0	44512
SPU_REV_MODE_SPACE	space echo	f6c0	63168
SPU_REV_MODE_ECHO	echo	18040	98368
SPU_REV_MODE_DELAY	delay	18040	98368
SPU_REV_MODE_PIPE	half echo	3c00	15360

(\*) 128 bytes if SpuReserveReverbWorkArea (SPU\_ON) is used for address setting, even if the mode is off; 0 bytes otherwise.

If SPU\_REV\_MODE\_CLEAR\_WA is set in *attr.mode*, the reverb work area is cleared, as a measure against noise when changing modes. Since the sound buffer is cleared by synchronous DMA transfer, other processing (drawing, sound generation) is blocked during this process.

SpuClearReverbWorkArea() can also be used to clear the work area.

- b) **Reverb Depth** (*attr.depth*) Values are set independently for left and right, in the range -0x8000 to 0x7fff. If the value is
- negative, the reverb sound (wet) phase is inverted.
  c) Delay Time (attr.delay)
  Values are in the range 0-127. Valid only when mode is SPLL BEV. MODE, ECHO or
  - Values are in the range 0-127. Valid only when mode is SPU\_REV\_MODE\_ECHO or SPU\_REV\_MODE\_DELAY.
- d) Feedback (attr.feedback)
   Values are from 0 to 127. Valid only when mode is SPU\_REV\_MODE\_ECHO or SPU\_REV\_MODE\_DELAY.

#### **Return value**

If the area needed as a work area by the new mode was allocated for another area SpuMalloc()/ SpuMallocWithStartAddr(), none of the set reverb attributes are set and SPU\_ERROR is returned. If it is not being used, the set reverb attributes are set and 0 is returned.

SPU\_ERROR is also returned when an invalid SPU\_REV\_MODE is set.

#### See also

SpuGetReverbModeParam(), SpuMalloc(), SpuMallocWithStartAddr(), SpuReserveReverbWorkArea(), SpuClearReverbWorkArea()

## SpuSetReverbModeType

#### Set reverb mode.

Library	Header File	Introduced	Documentation Date
libspu.lib	libspu.h	3.7	12/14/98

#### **Syntax**

void SpuSetReverbModeType(
long type)

Reverb mode type

#### Explanation

Sets the reverb mode. Equivalent to the SPU\_REV\_MODE mask setting of SpuSetReverbModeParam().

See Table 15–5 under SpuSetReverbModeParam() for the possible values of type.

#### See also

SpuSetReverbModeParam(), SpuGetReverbModeParam(), SpuMalloc(), SpuMallocWithStartAddr(), SpuReserveReverbWorkArea(), SpuClearReverbWorkArea(), SpuGetReverbModeType()

### **SpuSetReverbVoice**

Set reverb ON/OFF for each voice.

Library	Header File	Introduced	Documentation Date
libspu.lib	libspu.h	3.0	12/14/98

#### Syntax

u_long SpuSetReverbVoice(	
long on_off,	Sets reverb ON (SPU_ON), OFF (SPU_OFF), or direct bit
	pattern (SPU_BIT)
u_long voice_bit)	Set voice

#### Explanation

Turns reverb on or off for specific voices. Any number of voices may be specified in *voice\_bit* by setting the bit values SPU\_0CH...SPU\_23CH.

*on\_off* can have the following settings:

SPU_ON	Reverb turned on for voices whose bits in <i>voice_bit</i> are
SPU_OFF	Reverb turned off for voices whose bits in <i>voice_bit</i> are
SPU_BIT	Reverb turned on for voices whose bits in <i>voice_bit</i> are 1, and turned off for voices whose bits are 0

For example, to set voice 0 and voice 2 reverb on:

SpuSetReverb	Voice(SPU_ON,	/*set reverb on*/
SPU_0CH	SPU_2CH);	/*0 ch and 2 ch*/

#### **Return value**

An unsigned long whose low 24 bits show the current noise source on/off value for each voice (after setting). To check any voice, AND with the appropriate mask SPU\_0CH...SPU\_23CH.

#### See also

SpuGetReverbVoice()

### SpuSetTransferCallback

Set callback function for completion of DMA transfer.

Library	Header File	Introduced	Documentation Date
libspu.lib	libspu.h	3.1	12/14/98

#### Structure

SpuTransferCallbackProc SpuSetTransferCallback( SpuTransferCallbackProc *func*)

Callback function for completion of DMA transfer.

#### Explanation

Sets function to be called when DMA transfer is completed. If *func* is NULL, the callback is cleared.

When a callback set by this function executes at DMA transfer completion, SpulsTransferCompleted() does not function.

#### **Return value**

The previously set callback function. If no callback function was set, NULL is returned.

#### See also

SpuWrite(), SpuWriteO(), SpuWritePartly(), SpuRead(), SpuReadDecodedData(), SpuSetTransferMode(), SpuGetTransferMode(), SpuIsTransferCompleted()

### SpuSetTransferMode

Set sound buffer transfer mode.

Library	Header File	Introduced	Documentation Date
libspu.lib	libspu.h	3.0	12/14/98

#### Syntax

long SpuSetTransferMode( long mode)

Mode: see table below

#### Explanation

Sets the mode for transferring data from main memory to the sound buffer. The mode values can be:

- SPU\_TRANSFER\_BY\_DMA: DMA transfer; can do other processing during transfer (default value).
- SPU\_TRANSFER\_BY\_IO: I/O transfer. Uses CPU; cannot do other processing during transfer.

**Note:** These specifications are valid only when transferring data from main memory to the sound buffer. DMA transfer is always used when transferring data from the sound buffer to main memory.

When a transfer is done without first calling this function, the transfer mode is the previously set value.

#### **Return value**

The transfer mode set (SPU\_TRANSFER\_BY\_DMA of SPU\_TRANSFER\_BY\_IO)

#### See also

SpuGetTransferMode(), SpuWrite(), SpuWriteO(), SpuWritePartly().

### **SpuSetTransferStartAddr**

Set sound buffer transfer start address.

Library	Header File	Introduced	Documentation Date
libspu.lib	libspu.h	3.0	12/14/98

#### Syntax

u\_long SpuSetTransferStartAddr(

u\_long addr)

Sound buffer transfer destination/transfer source start address

#### Explanation

Sets a starting address in the sound buffer, specified in *addr*, for transferring data to and from main memory. *addr* must be a byte value that is

- Divisible by 8. If it is not divisible by 8, it is increased to the next value divisible by 8.
- Between 0x1010 0x7ffff for transfers to the sound buffer.
- Between 0 0x0fff for transfers from the sound buffer. See SpuReadDecodedData().

Note: 0x1000 - 0x100f is reserved for the system.

#### **Return value**

Start address value. If the address specified is smaller than 0x1010 or greater than 512 KB, 0 is returned.

#### See also

SpuGetTransferStartAddr(), SpuWrite(), SpuWriteO(), SpuWritePartly(), SpuRead(), SpuReadDecodedData()

## **SpuSetVoiceADSR**

Set ADSR values.

Library	Header File	Introduced	Documentation Date
libspu.lib	libspu.h	3.6	12/14/98

#### Syntax

#### void SpuSetVoiceADSR(

int voiceNum,	Voice number (0 - 23)
u_short AR,	ADSR attack rate
u_short DR	ADSR decay rate
u_short SR,	ADSR sustain rate
u_short <i>RR,</i>	ADSR release rate
u_short SL)	ADSR sustain level

#### Explanation

Sets individual ADSR attributes for a voice. Corresponds to SpuSetVoiceAttr() mask specifications SPU\_VOICE\_ADSR\_AR / SPU\_VOICE\_ADSR\_DR / SPU\_VOICE\_ADSR\_SR / SPU\_VOICE\_ADSR\_RR / SPU\_VOICE\_ADSR\_SL.

The rate modes used are:

Attack Rate:	SPU_VOICE_LINEARIncN (Linear Increase)
Sustain Rate:	SPU_VOICE_LINEARDecN (Linear Decrease)
Release Rate:	SPU_VOICE_LINEARDecN (Linear Decrease)

See Table 15–10 under SpuSetVoiceAttr() for values that can be specified for each rate. To set multiple rate modes at the same time, use SpuSetVoiceADSRAttr().

#### See also

SpuSetVoiceAttr(), SpuNSetVoiceAttr(), SpuSetVoiceAR(), SpuSetVoiceDR(), SpuSetVoiceSR(), SpuSetVoiceRR(), SpuSetVoiceSL()

## SpuSetVoiceADSRAttr

Set ADSR and ADSR modes.

Library	Header File	Introduced	Documentation Date
libspu.lib	libspu.h	3.6	12/14/98

#### Syntax

#### void SpuSetVoiceARAttr(

int voiceNum,	Voice number (0 - 23)
u_short AR,	ADSR attack rate
u_short DR	ADSR decay rate
u_short SR,	ADSR sustain rate
u_short <i>RR,</i>	ADSR release rate
u_short SL	ADSR sustain level
long ARmode,	ADSR attack rate mode
long SRmode,	ADSR sustain rate mode
long Rrmode)	ADSR release rate mode

#### Explanation

Sets ADSR attributes and mode. Corresponds to SpuSetVoiceAttr() mask specifications SPU\_VOICE\_ADSR\_AR / SPU\_VOICE\_ADSR\_DR / SPU\_VOICE\_ADSR\_SR / SPU\_VOICE\_ADSR\_RR / SPU\_VOICE\_ADSR\_SL /SPU\_VOICE\_ADSR\_AMODE / SPU\_VOICE\_ADSR\_SMODE / SPU\_VOICE\_ADSR\_RMODE.

Refer to SpuSetVoiceAttr() for values that can be specified in each rate and rate mode.

#### See also

SpuSetVoiceAttr(), SpuNSetVoiceAttr(), SpuSetVoiceADSR(), SpuSetVoiceAR(), SpuSetVoiceDR(), SpuSetVoiceSR(), SpuSetVoiceRR(), SpuSetVoiceSL(), SpuSetVoiceARAttr(), SpuSetVoiceRRAttr(), SpuSetVoiceRRAttr()

## **SpuSetVoiceAR**

Set ADSR attack rate.

Library	Header File	Introduced	Documentation Date
libspu.lib	libspu.h	3.6	12/14/98

#### Syntax

void SpuSetVoiceAR(	
int voiceNum,	Voice number (0 - 23)
u_short AR)	ADSR attack rate

#### Explanation

Sets ADSR attack rate for a voice. Corresponds to SpuSetVoiceAttr() mask specification SPU\_VOICE\_ADSR\_AR.

ADSR attack rate mode becomes SPU\_VOICE\_LINEARIncN (Linear increase mode). To set ADSR attack rate and ADSR attack rate mode at the same time, use SpuSetVoiceARAttr().

Refer to SpuSetVoiceAttr() for values that can be specified in AR.

#### See also

SpuSetVoiceAttr(), SpuNSetVoiceAttr(), SpuSetVoiceARAttr()

## **SpuSetVoiceARAttr**

Set ADSR attack rate / attack rate mode.

Library	Header File	Introduced	Documentation Date
libspu.lib	libspu.h	3.6	12/14/98

#### Syntax

Voice number (0 - 23)
ADSR attack rate
ADSR attack rate mode

#### Explanation

Sets ADSR attack rate / ADSR attack rate mode for a voice. Corresponds to SpuSetVoiceAttr() mask specifications SPU\_VOICE\_ADSR\_AR and SPU\_VOICE\_ADSR\_AMODE. Refer to SpuSetVoiceAttr() for values that can be specified in *AR* and *ARmode*.

#### See also

SpuSetVoiceAttr(), SpuNSetVoiceAttr(), SpuSetVoiceAR()

### **SpuSetVoiceAttr**

Set attributes for each voice.

Library	Header File	Introduced	Documentation Date
libspu.lib	libspu.h	3.0	12/14/98

#### Syntax

#### void SpuSetVoiceAttr(

**SpuVoiceAttr** \*attr) Pointer to voice attributes

#### Explanation

Sets attributes for one or more voices.

To specify the voices whose attributes you wish to set, OR together the appropriate bits of *attr.voice* (SPU\_0CH...SPU\_23CH).

To specify which attributes to set, OR together the terms shown below in *attr.mask*, then set the values of the corresponding members of *attr.* (If *attr.mask* is 0, all attributes are set.)

#### Table 15–6 Voice Attributes

Attribute value for attr.mask	Description	Member of attr to set
SPU_VOICE_VOLL	Volume (left)	volume
SPU_VOICE_VOLR	Volume (right)	volume
SPU_VOICE_VOLMODEL	Volume mode (left)	volmode
SPU_VOICE_VOLMODER	Volume mode (right)	volmode
SPU_VOICE_PITCH	Interval (pitch specification)	pitch
SPU_VOICE_NOTE	Interval (note specification)	note
SPU_VOICE_SAMPLE_NOTE	Waveform data sample note	sample_note
SPU_VOICE_WDSA	Waveform data start address	addr
SPU_VOICE_ADSR_AMODE	ADSR Attack rate mode	a_mode
SPU_VOICE_ADSR_SMODE	ADSR Sustain rate mode	s_mode
SPU_VOICE_ADSR_RMODE	ADSR Release rate mode	r_mode
SPU_VOICE_ADSR_AR	ADSR Attack rate	ar
SPU_VOICE_ADSR_DR	ADSR Decay rate	dr
SPU_VOICE_ADSR_SR	ADSR Sustain rate	sr
SPU_VOICE_ADSR_RR	ADSR Release rate	rr
SPU_VOICE_ADSR_SL	ADSR Sustain level	sl
SPU_VOICE_ADSR_ADSR1	ADSR adsr1 for 'VagAtr'	adsr1
SPU_VOICE_ADSR_ADSR2	ADSR adsr2 for 'VagAtr'	adsr2
SPU_VOICE_LSAX	Loop start address	loop_addr

The individual settings are described below.

#### a) Volume and Volume Mode

The volume modes and their range of possible volume settings are shown below:

Table 15–7: Volume Mode and Volume Setting Ranges

Mode (phase)	SPU_VOICE_VOLMODEx	SPU_VOICE_VOLx
Direct mode	SPU_VOICE_DIRECT	-0x4000 - 0x3fff
Linear inc. mode	SPU_VOICE_LINEARIncN	0x00 - 0x7f (normal)
Linear inc. mode	SPU_VOICE_LINEARIncR	0x00 - 0x7f (inverted)

Run-Time Library Reference

Mode (phase)	SPU_VOICE_VOLMODEx	SPU_VOICE_VOLx
Linear dec. mode	SPU_VOICE_LINEARDecN	0x00 - 0x7f (normal)
Linear dec. mode	SPU_VOICE_LINEARDecR	0x00 - 0x7f (inverted)
Expon. inc. mode	SPU_VOICE_EXPIncN	0x00 - 0x7f (normal)
Expon. inc. mode	SPU_VOICE_EXPIncR	0x00 - 0x7f (inverted)
Expon. dec. mode	SPU_VOICE_EXPDec	0x00 - 0x7f

• Direct Mode

Specifies a fixed volume (the default mode). When the volume is negative, its phase is inverted.

- Linear Increase Mode (Normal Phase)
   When the current volume value is positive, volume increases linearly from the current value to the maximum value.
- Linear Increase Mode (Inverted Phase) When the current volume value is negative (inverted phase), volume increases linearly from the current value to the maximum value, with phase inverted.
- Linear Decrease Mode (Normal Phase) When the current volume value is positive, volume decreases linearly from the current value to the minimum volume value.
- Linear Decrease Mode (Inverted Phase) When the current volume value is negative (inverted phase), volume decreases linearly from the current value to the minimum volume value, with phase inverted.
- Exponential Increase Mode (Normal Phase) When the current volume value is positive, volume increases exponentially from the current value to the maximum value.
- Exponential Increase Mode (Inverted Phase) When the current volume value is negative (inverted phase), volume increases exponentially from the current value to the maximum value, with phase inverted.
- Exponential Decrease Mode Whether the current volume value is positive or negative, volume decreases exponentially from the current value to the minimum volume value.
- b) Playback rate (set pitch, set note)May be set by the two methods listed below.
- Pitch specification: specifies an interval in *attr.pitch* in the range 0x0000-0x3fff.

#### Table 15-8: Pitch Specification Values and Interval

ſ	Value Set	0x0200	0x0400	0x0800	0x1000	0x2000	0x3fff
	Interval	- 3 oct.	- 2 oct.	- 1 oct.	tone	+ 1 oct.	+ 2 oct.

• Note specification: specifies an interval in *attr.note* as follows, using a 16-bit value for note and cent (here, the value of a half tone divided by 128).

#### Table 15–9: Note/Sample Note Specification Values

Bit	Value Set
Upper 8 bits	MIDI note number
Lower 8 bits	Cent (expressed as a half tone divided by 128)

This setting cannot be used unless the waveform data sample note feature, described below, is set.

c) Waveform Data Sample Note

Sets interval in *attr.sample\_note* at the time of sampling, using a 16-bit value for note and cent, as shown in Table 15–9. Setting this value makes it possible to set the playback rate as above.

d) Waveform Data Start Address

*attr.add* specifies the sound buffer starting address of the waveform data you want to produce in the voice.

e) Loop Start Address

If waveform data that generates sound in a voice is created with a loop specified, and if the waveform starting address is set, it's unnecessary to set the loop start address explicitly.

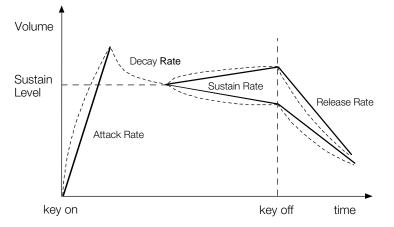
However, when you wish to set a loop start address dynamically at the time of execution, you must set *attr.loop\_addr* to the start address of the loop in the sound buffer.

If a loop was not set at the time of waveform data creation, even if SPU\_VOICE\_LSAX is specified and set in *attr.loop\_addr*, that setting is invalid.

f) ADSR

A conceptual diagram of ADSR is shown below.





The attributes that can be set and their ranges are shown in Table 15–10.

Table 15–10: Rate and Level Setting Ranges

Attribute	Structure Member	Setting Range
Attack rate	attr.ar	0x00 - 0x7f
Decay rate	attr.dr	0x0 - 0xf
Sustain rate	attr.sr	0x00 - 0x7f
Release rate	attr.rr	0x00 - 0x1f
Sustain level	attr.sl	0x0 - 0xf

Rate curves may be set for Attack, Sustain, Release (see Table 15–11). Because only exponential decrease may be used for Decay, that attribute cannot be set.

Table 15–11: ADSR Rate Modes

Attribute	Settable modes
Attack rate	SPU_VOICE_LINEARIncN (linear increase )
(attr.a_mode)	SPU_VOICE_EXPIncN (exponential increase)
Sustain rate	SPU_VOICE_LINEARIncN (linear increase )
(attr.s_mode)	SPU_VOICE_LINEARDecN (linear decrease)

Attribute	Settable modes
	SPU_VOICE_EXPIncN (exponential increase)
	SPU_VOICE_EXPDec (exponential decrease)
Release rate	SPU_VOICE_LINEARDecN (linear decrease)
(attr.r_mode)	SPU_VOICE_EXPDec (exponential decrease)

Also, data from structure VagAtr members *adsr1* and *adsr2* may be set directly in *attr.adsr1* and *attr.adsr2*. In this case only SPU\_VOICE\_ADSR\_ADSR1 and SPU\_VOICE\_ADSR\_ADSR2 can be set for ADSR in *attr.mask*.

#### See also

SpuRSetVoiceAttr(), SpuGetVoiceAttr(), SpuSetKey(), SpuSetKeyOnWithAttr(), SpuVoiceAttr().

## **SpuSetVoiceDR**

Set ADSR decay rate.

Library	Header File	Introduced	Documentation Date
libspu.lib	libspu.h	3.6	12/14/98

#### Syntax

void SpuSetVoiceDR(	
int voiceNum,	Voice number

u\_short DR)

Voice number (0 - 23) ADSR decay rate

#### Explanation

Sets ADSR decay rate used in voice *voicenum*. Corresponds to SpuSetVoiceAttr() mask specification SPU\_VOICE\_ADSR\_DR. Refer to SpuSetVoiceAttr() for values that can be specified in *DR*.

#### See also

SpuSetVoiceAttr(), SpuNSetVoiceAttr()

### SpuSetVoiceLoopStartAddr

Set loop start address of waveform data in sound buffer.

Library	Header File	Introduced	Documentation Date
libspu.lib	libspu.h	3.6	12/14/98

#### Syntax

#### void SpuSetVoiceLoopStartAddr(

int voiceNum, u\_long loopStartAddr) Voice number (0 - 23) Loop start address

#### Explanation

Sets start address of waveform data in the sound buffer. Corresponds to SpuSetVoiceAttr() mask specification SPU\_VOICE\_LSAX. See SpuSetVoiceAttr() for values that can be specified in *loopStartAddr*.

#### See also

SpuSetVoiceAttr(), SpuNSetVoiceAttr(), SpuSetTransferStartAddr().

### **SpuSetVoiceNote**

Set interval (note specification).

Library	Header File	Introduced	Documentation Date
libspu.lib	libspu.h	3.6	12/14/98

#### Syntax

void SpuSetVoiceNote(	
int voiceNum,	Voice number (0 - 23)
u_short note)	Interval (note specification)

#### Explanation

Sets the voice interval by note. Corresponds to SpuSetVoiceAttr() mask specification SPU\_VOICE\_NOTE.

Refer to SpuSetVoiceAttr() for values that can be specified in the interval by note specification.

#### See also

SpuSetVoiceAttr(), SpuNSetVoiceAttr(), SpuSetVoiceSampleNote()

## **SpuSetVoicePitch**

Set interval (pitch specification).

Library	Header File	Introduced	Documentation Date
libspu.lib	libspu.h	3.6	12/14/98

#### Syntax

void SpuSetVoicePitch(	
int voiceNum,	Voice number (0 - 23)
u_short pitch)	Interval (pitch specification)

#### Explanation

Sets the voice interval by pitch. Corresponds to SpuSetVoiceAttr() mask specification SPU\_VOICE\_PITCH. Refer to SpuSetVoiceAttr() for values that can be specified in the interval by pitch specification.

#### See also

SpuSetVoiceAttr(), SpuNSetVoiceAttr()

## **SpuSetVoiceRR**

Set ADSR release rate.

Library	Header File	Introduced	Documentation Date
libspu.lib	libspu.h	3.6	12/14/98

#### Syntax

void SpuSetVoiceRR(	
int voiceNum,	Voice number (0 - 23)
u_short RR)	ADSR release rate

#### Explanation

Sets ADSR release rate for for voice *voiceNum*. Corresponds to SpuSetVoiceAttr() mask specification SPU\_VOICE\_ADSR\_RR.

ADSR release rate mode becomes SPU\_VOICE\_LINEARDecN (Linear decrease mode). To set release rate and release rate mode at the same time, use SpuSetVoiceRRAttr.

Refer to SpuSetVoiceAttr() for values that can be specified in RR.

#### See also

SpuSetVoiceAttr(), SpuNSetVoiceAttr(), SpuSetVoiceRRAttr()

### **SpuSetVoiceRRAttr**

Set ADSR release rate / release rate mode.

Library	Header File	Introduced	Documentation Date
libspu.lib	libspu.h	3.6	12/14/98

#### Syntax

void SpuSetVoiceRRAttr(	
int voiceNum,	Voice number (0 - 23)
u_short RR,	ADSR release rate
long RRmode)	ADSR release rate mode

#### Explanation

Sets ADSR release rate / ADSR release rate mode for voice *voiceNum*. Corresponds to SpuSetVoiceAttr() mask specifications SPU\_VOICE\_ADSR\_RR and SPU\_VOICE\_ADSR\_RRMODE.

Refer to SpuSetVoiceAttr() for values that can be specified in RR and RRmode.

#### See also

SpuSetVoiceAttr(), SpuNSetVoiceAttr(), SpuSetVoiceRR()

### SpuSetVoiceSampleNote

Set waveform data sample note.

Library	Header File	Introduced	Documentation Date
libspu.lib	libspu.h	3.6	12/14/98

#### Syntax

void SpuSetVoiceSampleNote(	
int voiceNum,	Voice number (0 - 23)
u_short sampleNote)	Sets waveform data sample note

#### Explanation

Sets the waveform data sample note for voice *voiceNum*. Corresponds to SpuSetVoiceAttr() mask specification SPU\_VOICE\_SAMPLE\_NOTE. Refer to SpuSetVoiceAttr() for values that can be specified in *sampleNote*.

#### See also

SpuSetVoiceAttr(), SpuNSetVoiceAttr(), SpuSetVoiceNote()

## **SpuSetVoiceSL**

Set ADSR sustain level.

Library	Header File	Introduced	Documentation Date
libspu.lib	libspu.h	3.6	12/14/98

#### Syntax

void SpuSetVoiceSL(	
int voiceNum,	Voice number (0 - 23)
u_short SL)	ADSR sustain level

#### Explanation

Sets ADSR sustain level used for voice *voiceNum*. Corresponds to SpuSetVoiceAttr() mask specification SPU\_VOICE\_ADSR\_SL.

ADSR sustain level mode becomes SPU\_VOICE\_LINEARDecN (Linear decrease mode). To set ADSR sustain level and ADSR sustain level mode at the same time, use SpuSetVoiceAttr().

Refer to SpuSetVoiceAttr() for values that can be specified in SL.

#### See also

SpuSetVoiceAttr(), SpuNSetVoiceAttr(), SpuSetVoiceRRAttr()

## **SpuSetVoiceSR**

Set ADSR sustain rate.

Library	Header File	Introduced	Documentation Date
libspu.lib	libspu.h	3.6	12/14/98

#### Syntax

void SpuSetVoiceSR(	
int voiceNum,	Voice number (0 - 23)
u_short SR)	ADSR sustain rate

#### Explanation

Sets ADSR sustain rate used for voice *voiceNum*. Corresponds to SpuSetVoiceAttr() mask specification SPU\_VOICE\_ADSR\_SR.

ADSR sustain rate mode becomes SPU\_VOICE\_LINEARDecN (Linear decrease mode). To set ADSR sustain rate and ADSR sustain rate mode at the same time, use SpuSetVoiceSRAttr().

Refer to SpuSetVoiceAttr() for values that can be specified in SR.

#### See also

SpuSetVoiceAttr(), SpuNSetVoiceAttr(), SpuSetVoiceSRAttr()

## **SpuSetVoiceSRAttr**

Set ADSR sustain rate / sustain rate mode.

Library	Header File	Introduced	Documentation Date
libspu.lib	libspu.h	3.6	12/14/98

#### Syntax

void SpuSetVoiceSRAttr(	
int voiceNum,	Voice number (0 - 23)
u_short SR,	ADSR sustain rate
long SRmode)	ADSR sustain rate mode

#### Explanation

Sets ADSR sustain rate / ADSR sustain rate mode used for voice *voiceNum*. Corresponds to SpuSetVoiceAttr() mask specifications SPU\_VOICE\_ADSR\_SR and SPU\_VOICE\_ADSR\_SRMODE. Refer to SpuSetVoiceAttr() for values that can be specified in *SR* and *SRmode*.

#### See also

SpuSetVoiceAttr(), SpuNSetVoiceAttr(), SpuSetVoiceSR()

### SpuSetVoiceStartAddr

Set start address of waveform data in sound buffer.

Library	Header File	Introduced	Documentation Date
libspu.lib	libspu.h	3.6	12/14/98

#### Syntax

void SpuSetVoiceStartAddr(		
int voiceNum,		
u_long startAddr)		

Voice number (0 - 23) Waveform data start address

#### Explanation

Sets start address of waveform data in the sound buffer. Corresponds to SpuSetVoiceAttr() mask specification SPU\_VOICE\_WDSA. See SpuSetTransferStartAddr() for allowable values of *startAddr*.

#### See also

SpuSetVoiceAttr(), SpuNSetVoiceAttr(), SpuSetTransferStartAddr()

## **SpuSetVoiceVolume**

Set voice volume.

Library	Header File	Introduced	Documentation Date
libspu.lib	libspu.h	3.6	12/14/98

#### Syntax

#### void SpuSetVoiceVolume(

Voice Number (0 - 23)
Volume (Left)
Volume (Right)

#### Explanation

Sets the voice volume. Corresponds to SpuSetVoiceAttr() mask specifications SPU\_VOICE\_VOLL and SPU\_VOICE\_VOLR

Volume mode becomes "Direct Mode", and the range of values that can be specified in *volumeL* and *volumeR* is equivalent to "Direct Mode" of SpuSetVoiceAttr(). To specify both volume and volume mode at the same time, use SpuSetVoiceVolumeAttr(). See SpuSetVoiceAttr() for values that can be specified in *volumeL* and/or *volumeR*.

#### See also

SpuSetVoiceAttr(), SpuNSetVoiceAttr(), SpuSetVoiceVolumeAttr()

### **SpuSetVoiceVolumeAttr**

Set voice volume/volume mode.

Library	Header File	Introduced	Documentation Date
libspu.lib	libspu.h	3.6	12/14/98

#### Syntax

void SpuSetVoiceVolumeAttr(	
int voiceNum,	Voice Number (0 - 23)
short volumeL,	Volume (Left)
short volumeR,	Volume (Right)
short volModeL,	Volume mode (Left)
short volModeR)	Volume mode (Right)

#### Explanation

Sets voice volume and/or volume mode. Corresponds to SpuSetVoiceAttr() mask specifications SPU\_VOICE\_VOLL / SPU\_VOICE\_VOLR / SPU\_VOICE\_VOLMODEL / SPU\_VOICE\_VOLMODER.

See SpuSetVoiceAttr() for values that can be specified in volModeL, volModeR, volumeL and/or volumeR.

#### See also

SpuSetVoiceAttr(), SpuNSetVoiceAttr(), SpuSetVoiceVolumeAttr()

## SpuStart

Start SPU processing.

Library	Header File	Introduced	Documentation Date
libspu.lib	libspu.h	3.0	12/14/98

#### Syntax

void SpuStart(void)

#### Explanation

Starts SPU processing. This function is also called by Spulnit(), so it is not necessary to call it when initializing, but SpuStart() must be called after calling SpuQuit() if you use SpuQuit() to turn functionality off.

In the current specification, DMA transfer initialization is done after SpuStart() is called.

#### See also

SpuQuit(), SpuInit().

## **SpuStGetStatus**

Get SPU streaming status.

Library	Header File	Introduced	Documentation Date
libspu.lib	libspu.h	3.2	12/14/98

#### Syntax

long SpuStGetStatus(void)

#### Explanation

Determines the state of SPU streaming.

#### **Return value**

#### Table 15–12 SPU streaming status

Attribute	Description
SPU_ST_NOT_AVAILABLE	SPU streaming is not available; SpuStInit() has not been called.
SPU_ST_IDLE	Data transfer to the sound buffer has not been performed yet or all streams have terminated.
SPU_ST_PREPARE	Transferring the first buffer.
SPU_ST_TRANSFER	Transferring the data to the sound buffer.
	If SpuStTransfer (SPU_ST_PREPARE ) is executed for a voice in this state, status does not change to SPU_ST_PREPARE.
SPU_ST_FINAL	Waiting for the end of playback after transferring the last buffer. SpuStTransfer() is not accepted in this state.

#### See also

SpuStInit(), SpuStTransfer(), SpuStGetVoiceStatus()

## SpuStGetVoiceStatus

Determine voices used for SPU streaming.

Library	Header File	Introduced	Documentation Date
libspu.lib	libspu.h	3.2	12/14/98

#### Syntax

u\_long SpuStGetVoiceStatus(void)

#### Explanation

Determines the voices used for SPU streaming.

#### **Return Value**

Value of the voices represented by the bit OR of SPU\_0CH ... SPU\_23CH.

#### See also

SpuStTransfer(), SpuStGetStatus()

## **SpuStInit**

Initialize SPU streaming.

Library	Header File	Introduced	Documentation Date
libspu.lib	libspu.h	3.2	12/14/98

#### Syntax

#### SpuStEnv \*SpuStInit(

Not used under the current specification. Pass "0".

### long mode) Explanation

Initializes SPU streaming. Called only once in an executed program.

#### **Return Value**

Pointer to the SPU streaming environment structure SpuStEnv.

#### See also

SpuStQuit(), SpuStEnv()

## SpuStQuit

Complete SPU streaming.

Library	Header File	Introduced	Documentation Date
libspu.lib	libspu.h	3.2	12/14/98

#### Syntax

long SpuStQuit(void)

#### Explanation

Completes SPU streaming. Prior to calling this function, processing must be completed for all the streams.

#### **Return value**

SPU\_ST\_ACCEPT SPU\_ST\_WRONG\_STATUS Normal end SpuStQuit() not accepted because current status is not SPU\_ST\_IDLE.

#### See also

SpuStInit(), SpuStGetStatus()

### SpuStSetPreparationFinishedCallback

Set function to be called at end of preparation phase of SPU streaming.

Library	Header File	Introduced	Documentation Date
libspu.lib	libspu.h	3.2	12/14/98

#### Syntax

SpuStCallbackProc SpuStSetPreparationFinshedCallback( SpuStCallbackProc callback\_proc)

Pointer to callback function

SpuStCallbackProc callback\_proc( u\_long voice\_bit, long status)

#### Explanation

Sets the callback function to be activated at the end of the preparation state of data transfer in SPU streaming.

When *callback\_proc* is called, it is passed the following arguments:

- *voice\_bit* specifies the voices for whom preparation transfer has completed. You can check the voices by using the bit values SPU\_0CH to SPU\_23CH.
- status can be either SPU\_ST\_PREPARE (streaming is in preparation state) or SPU\_ST\_PLAY (playing)

#### **Return Value**

Pointer to the previously set callback function; NULL if no callback function was previously set.

#### See also

SpuStTransfer(), SpuStSetTransferFinishedCallback(), SpuStSetStreamFinishedCallback()

### SpuStSetStreamFinishedCallback

Set function to be called at completion of each stream in SPU streaming.

Library	Header File	Introduced	Documentation Date
libspu.lib	libspu.h	3.2	12/14/98

#### Syntax

SpuStCallbackProc SpuStSetStreamFinishedCallback( SpuStCallbackProc callback\_proc)

Pointer to callback function

SpuStCallbackProc \*callback\_proc(
u\_long voice\_bit,
long status)

#### Explanation

Sets the callback function called at the completion of each stream in the SPU streaming.

When *callback\_proc* is called, it is passed the following arguments:

- *voice\_bit* specifies the voices for whom preparation transfer has completed. You can check the voices by using the bit values SPU\_0CH to SPU\_23CH.
- status can be either SPU\_ST\_FINAL (streaming is in termination state) or SPU\_ST\_PLAY (playing)

#### **Return Value**

Pointer to the previously set callback function; NULL if no callback function was previously set.

#### See also

SpuStTransfer(), SpuStSetPreparationFinishedCallback(), SpuStSetTransferFinishedCallback()

### SpuStSetTransferFinishedCallback

Set function to be called at completion of one transfer to the stream buffer for all streams

Library	Header File	Introduced	Documentation Date
libspu.lib	libspu.h	3.2	12/14/98

#### Syntax

SpuStCallbackProc SpuStSetTransferFinishedCallback( SpuStCallbackProc callback\_proc)

Pointer to callback function

SpuStCallbackProc \*callback\_proc( u\_long voice\_bit, long status)

#### Explanation

Sets the callback function to be called at the completion of one transfer to the stream buffer for all the streams in the SPU streaming.

When *callback\_proc* is called, it is passed the following arguments:

- *voice\_bit* specifies the voices for whom transfer has completed. You can check the voices by using the bit values SPU\_0CH to SPU\_23CH.
- *status* is always SPU\_ST\_PLAY (playing).

#### **Return Value**

Pointer to the previously set callback function; NULL if no callback function was previously set.

#### See also

SpuStTransfer(), SpuStSetPreparationFinishedCallback(), SpuStSetStreamFinishedCallback()

# SpuStTransfer

Prepare for a stream and provide instructions for starting it.

Library	Header File	Introduced	Documentation Date
libspu.lib	libspu.h	3.2	12/14/98

#### Syntax

long SpuStTransfer(	
long flag,	Stream state flag
u_long voice_bit)	Streaming voices

#### Explanation

Prepares for a stream in SPU streaming, and provides instructions for starting it.

The voices for the stream are set in voice\_bit by ORing the appropriate values SPU\_0CH ... SPU\_23CH.

flag values are:

- SPU\_ST\_PREPARE = Preparation
   Prepares the stream according to the attributes of the SpuStEnv structure returned by SpuStInit().
   After preparation, the callback function set by SpuStSetPreparationFinishedCallback() is called.
- 2. SPU\_ST\_PLAY = Start

The stream is started according to the attributes of the SpuStEnv structure returned by SpuStInit(). If streaming status is SPU\_ST\_PREPARE, the voice is keyed on. If the status is SPU\_ST\_TRANSFER, the transfer waits until processing for the current streams is transferred to the latter part of the stream buffer.

When one transfer to the stream buffer for all streams is completed, the callback function set by SpuStSetTransferFinishedCallback() is called, and the attributes for the next transfer for each stream are set.

When a stream is completed, the callback function set by SpuStSetStreamFinishedCallback() is called (just before the next transfer if other streams are processed.)

#### **Return value**

SPU_ST_ACCEPT SPU_ST_NOT_AVAILABLE	Processing is accepted. SPU streaming is not available. SpuStInit()
SPU ST INVALID ARGUMENTS	has not been called. The value of the arguments is not in the
	specification.
SPU_ST_WRONG_STATUS	SpuStTransfer() not accepted. The causes are:

- The current status is SPU\_ST\_FINAL.
- *flag* is SPU\_ST\_PREPARE, and the current status is SPU\_ST\_PREPARE.
- *flag* is SPU\_ST\_PLAY, and the current status is SPU\_ST\_IDLE.

#### See also

SpuStInit(), SpuStSetPreparationFinishedCallback(), SpuStSetTransferFinishedCallback(), SpuStSetStreamFinishedCallback()

# **SpuWrite**

Transfer data from main memory to the sound buffer.

Library	Header File	Introduced	Documentation Date
libspu.lib	libspu.h	3.0	12/14/98

#### Syntax

u_long SpuWrite(	
u_char *addr,	Pointer to transfer data start address in main memory
u_long size)	Transfer data size (in bytes)

#### Explanation

Transfers size bytes of data from main memory addr to the sound buffer

The main memory address *addr* storing the transfer data must be a global variable or an address in a heap area that was allocated by a function such as malloc(). It can't address a variable on the stack declared in a function.

SpuWrite() does not perform sound buffer memory management, so real waveform data cannot be used if the user does not transfer to addresses which avoid the following areas.

- SPU decoded data transfer area: 0x0000-0xfff
- System reserved area: 0x1000-0x100f
- Addresses after the reverb work area offset (start) address

After calling, either call SpulsTransferCompleted() to confirm transfer completion or set the DMA transfer completion Callback function in advance using SpuSetTransferCallback().

Due to the limitations of the DMA transfer hardware, transfers are always performed in 64 byte units. When specifying values which are not multiples of 64 as secondary arguments, since the portion of the value which is a multiple of 64 is transferred, it's possible to damage the data in the SPU memory.

#### **Return value**

Transferred data size. If size is larger than 512 KB, the actual transferred size is returned.

If the transfer mode is SPU\_TRANSFER\_BY\_DMA and *size* is not a multiple of 64, the return value will be incorrect.

#### See also

SpuWriteO(), SpuWritePartly(), SpuRead(), SpuSetTransferMode(), SpuGetTransferMode(), SpuSetTransferStartAddr(), SpuGetTransferStartAddr(), SpuIsTransferCompleted(), SpuSetTransferCallback()

# SpuWrite0

Clear sound buffer.

Library	Header File	Introduced	Documentation Date
libspu.lib	libspu.h	3.0	12/14/98

#### Syntax

u_long SpuWrite0(	
u_long size)	Clear area size (in bytes)

#### Explanation

Writes 0s in the sound buffer area starting at the address specified by SpuSetTransferStartAddr(). The number of bytes written is *size*. The writing is done by DMA transfer, but is started synchronously.

Due to the limitations of the DMA transfer hardware, transfers are always performed in 64 byte units. When specifying values which are not multiples of 64 as secondary arguments, since the portion of the value which is a multiple of 64 is transferred, it's possible to damage the data in the SPU memory.

#### **Return value**

The size of the area cleared. If size is larger than 512 KB, the actual written size is returned.

#### See also

SpuWrite(), SpuWritePartly(), SpuRead(), SpuSetTransferMode(), SpuGetTransferMode(), SpuSetTransferStartAddr(), SpuGetTransferStartAddr()

# **SpuWritePartly**

Transfer data from main memory to sound buffer (assuming the transfer is divided into sections).

Library	Header File	Introduced	Documentation Date
libspu.lib	libspu.h	3.0	12/14/98

#### Syntax

u_long SpuWritePartly(	
u_char *addr,	Pointer to transfer data start address in main memory
u_long size)	Transfer data size (in bytes)

#### Explanation

Transfers data from main memory to the sound buffer.

The main memory address holding the transfer data must be a global variable or a variable in a heap area allocated by a function such as malloc(). It can't be a stack variable declared in a function.

Data is transferred from the address specified in SpuSetTransferStartAddr(), and after completion of the transfer specified by *size*, the starting address is incremented by *size*, and stored internally.

In the case of continuous transfer, the size of each transfer must be divisible by 8, except for the final block.

If SpuSetTransferStartAddr() is called during continuous transfer processing, correct continuous transfer is not guaranteed.

SpuWritePartly() does not perform sound buffer memory management, so real waveform data cannot be used if the user does not transfer to addresses which avoid the following areas.

- SPU decoded data transfer area: 0x0000-0xfff
- System reserved area: 0x1000-0x100f
- Addresses after the reverb work area offset (start) address

After calling, either call SpulsTransferCompleted() to confirm transfer completion or set the DMA transfer completion Callback function in advance using SpuSetTransferCallback.

Due to the limitations of the DMA transfer hardware, transfers are always performed in 64 byte units. When specifying values which are not multiples of 64 as secondary arguments, since the portion of the value which is a multiple of 64 is transferred, it's possible to damage the data in the SPU memory.

#### **Return value**

Transferred data size. If size is larger than 512 KB, the actual transferred size is returned.

If the transfer mode is SPU\_TRANSFER\_BY\_DMA and *size* is not a multiple of 64, the return value will be incorrect.

#### See also

SpuWrite(), SpuWriteO(), SpuRead(), SpuSetTransferMode(), SpuGetTransferMode(), SpuSetTransferStartAddr(), SpuGetTransferStartAddr(), SpuIsTransferCompleted(), SpuSetTransferCallback()

# Chapter 16: Serial Input/Output Library Table of Contents

#### Functions

AddSIO	16-3
DelSIO	16-4
Sio1Callback	16-5
_sio_control	16-6

# AddSIO

Initialize SIO driver.

Library	Header File	Introduced	Documentation Date
libsio.lib	libsio.h	3.6	12/14/98

#### Syntax

### long AddSIO(

int baud)

Communication speed (bps)

### Explanation

Initializes the SIO driver at the communication speed baud.

### **Return value**

1.

### See also

DelSIO()

# DelSIO

Delete SIO driver from kernel.

Library	Header File	Introduced	Documentation Date
libsio.lib	libsio.h	3.6	12/14/98

### Syntax

long DelSIO(void)

### Explanation

Deletes the SIO driver from the kernel.

#### **Return value**

1.

### See also

AddSIO()

## Sio1Callback

Set SIO interrupt callback function.

Library	Header File	Introduced	Documentation Date
libsio.lib	libsio.h	4.0	12/14/98

#### **Syntax**

int Sio1Callback(	
<b>void</b> (*func)())	Callback function

#### Explanation

Defines *func* as the callback to be triggered when an interrupt has been generated by the interrupt factors (CR\_DSRIEN, CR\_RXIEN, CR\_TXIEN) set by \_sio\_control (1,1, param). If *func* is 0, a callback is not generated.

When an interrupt is generated, the interrupt flag must be cleared using \_sio\_control (2,1,0) or \_sio\_control (1,1,CR\_ERRRST). The next SIO interrupt isn't generated unless the interrupt flag is cleared.

#### **Return value**

Address of previously installed callback function.

#### See also

### \_sio\_control

Issue SIO command

Library	Header File	Introduced	Documentation Date
libsio.lib	libsio.h	3.6	12/14/98

#### Syntax

long _sio_control(	
unsigned long cmd	Command
unsigned long arg	Subcommand
unsigned long param)	Argument

#### Explanation

SIO driver control and information acquisition.

Used in detailed communication with the PC and also when the user wishes to suppress debugging data based on the standard output from the library, etc.

#### Table 16-1: Command Summary

cmd	arg	Function
0	0	Returns driver status (see Table 16-2
	1	Returns control line status (see Table 16-3)
	2	Returns communications mode (see Table 16-4)
	3	Returns communications speed (bps units)
	4	Reads 1 byte
1	0	System reservation
	1	Sets param value as control line status (see Table 16-3)
	2	Sets param value as communications mode (see Table 16-4)
	3	Sets param value as communications speed (bps units)
	4	Writes 1 byte
2	0	Resets driver
	1	Clears driver status error-related bits

#### Table 16-2: Driver Status

bit		Contents
31-10		Undecided
9	SR_IRQ	1: interrupt on
8	SR_CTS	1: CTS is on
7	SR_DSR	1: DSR is on
6		Undecided
5	SR_FE	1: frame error occurs
4	SR_OE	1: overrun error occurs
3	SR_PERROR	1: parity error occurs
2	SR_TXU	1: no communications data
1	SR_RXRDY	1: able to read communications data
0	SR_TXRDY	1: able to write communications data

bit	Contents	
31-2	undecided	
1	1: RTS is on	
0	1: DTR is on	

### Table 16-3: Control Line Status

#### Table 16-4: Communications Mode

bit		Contents
31-8		Undecided
7,6		stop bit length
	MR_SB_01	01: 1
	MR_SB_10	10: 1.5
	MR_SB_11	11:2
5	MR_P_EVEN	parity 2 (1: odd 0: even)
4	MR_PEN	parity 1 (1: exists)
3,2		character length
	MR_CHLEN_5	00: 5 bit
	MR_CHLEN_&	01:6
	MR_CHLEN_7	10: 7
	MR_CHLEN_8	11:8
1		Always 1
0		Always 0

### **Return value**

Described in Table 16-1 above.

#### See also

Ta	ble 16	3-5: Co	ontrol F	Register

bit		Contents	
31-13		Undecided	
12	CR_DSRIEN	1: DSR Interrupt Permission	
11	CR_RXIEN	1: Receive Interrupt Permission	
10	CR_TXIEN	1: Transmission Interrupt Permission	
9,8		0 Fixed	
7		Undecided	
6	CR_INTRST	1: SIO1 Reset	
5	CR_RTS	1: RTS is on	
4	CR_ERRRST	1:Interrupt and error flag clear	
3		Undecided	
2	CR_RXEN	1: Receive permission	
1	CR_DTR	1: DTR is on	
0	CR_TXEN	1: Transmission permission	

# Chapter 17: HMD Library Table of Contents

#### Structures

GsAF	RGUNIT	17-3
GsAF	RGUNIT_ANIM	17-4
GsAF	RGUNIT_GND	17-5
GsAF	RGUNIT_IMAGE	17-6
GsAF	RGUNIT_JntMIMe	17-7
GsAF	RGUNIT_NORMAL	17-8
GsAF	RGUNIT_RstJntMIMe	17-9
GsAF	RGUNIT_RstVNMIMe	17-10
GsAF	RGUNIT_SHARED	17-11
GsAF	RGUNIT_VNMIMe	17-12
GsC	DORDUNIT	17-13
GsR	/IEWUNIT	17-14
GsSE	ΞΗ	17-15
GsSE	EQ	17-16
GsT	PEUNIT	17-18
GsUI	NIT	17-20
GsVI	EWUNIT	17-21
GsW	ORKUNIT	17-22
Functions		
GsGe	etHeadpUnit	17-23
GsGe	etLsUnit	17-24
GsGe	etLwsUnit	17-25
GsGe	etLwUnit	17-26
Gslni	tRstNrmMIMe	17-27
Gslni	tRstVtxMIMe	17-28
GsLir	nkAnim	17-29
GsM	apCoordUnit	17-30
GsM	apUnit	17-31
GsSc	anAnim	17-32
GsSc	canUnit	17-33
GsSe	etRefViewLUnit	17-34
GsSe	etRefViewUnit	17-35
GsSe	etViewUnit	17-36
GsSc	ortUnit	17-37
GsU_	<u>_</u>	17-38
GsU	_0300000	17-39
GsU	_0300001	17-41
GsU	_03010110	17-43
GsU_	_040100	17-45

# GsARGUNIT

Primitive driver argument area.

Library	Header File	Introduced	Documentation Date
libhmd.lib	libhmd.h	4.0	12/14/98

Structure	
typedef struct {	
u_long *primp;	Primitive start address
GsOT *tagp;	Pointer to current GsOT
int shift;	Number of bits to shift when assigning OT
int offset;	OT screen coordinate system Z-axis offset
<pre>PACKET *out_packetp;</pre>	Pointer to unused packet area

### } GsARGUNIT;

#### Explanation

The common arguments passed to a primitive driver called from GsSortUnit().

For high speed operation, use the scratch pad.

#### See also

GsSortUnit(), GsU\_...(), GsU\_040100...()

# GsARGUNIT\_ANIM

Animation driver argument area.

Library	Header File	Introduced	Documentation Date
libhmd.lib	libhmd.h	4.0	12/14/98

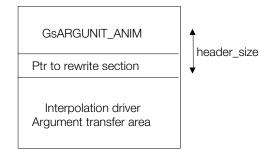
Structure	
typedef struct {	
u_long *primp;	Primitive start address
GsOT *tagp;	Pointer to current GsOT
int shift;	Number of bits to shift when assigning OT
int offset;	OT screen coordinate system Z-axis offset
<pre>PACKET *out_packetp;</pre>	Pointer to unused packet area
long header_size;	Size of primitive header used in animation
u_long *htop;	Start address of interpolation function table section
u_long *ctop;	Start address of sequence control section
u_long *ptop;	Start address of parameter section
} GsARGUNIT_ANIM;	

#### Explanation

The arguments passed to an animation primitive driver called from GsSortUnit(). In addition to the common arguments in GsARGUNIT, it also contains the start address for each section needed for the primitive header size and animation.

The argument transfer area is larger than this structure. A pointer to the section where rewriting is carried out follows GsARGUNIT\_ANIM. This pointer plus *htop*, *ctop*, and *ptop* are included in *header\_size*.

The transfer area for the interpolation function follows the pointer to the rewriting section.



The size and meaning of the interpolation driver transfer area depends on the type of interpolation function. the following four parameters apply to linear interpolation:

- 1. Sequence pointer start address
- 2. Interpolation source parameter address.
- 3. Interpolation destination parameter address.
- 4. Address which remembers parameters after interpolation.

For high speed operation, use the scratch pad.

#### See also

GsSortUnit(), GsU\_03000001...(), GsU\_03000000(), GsU\_03010110...()

## GsARGUNIT\_GND...

HMD ground primitive driver argument area.

Library	Header File	Introduced	Documentation Date
libhmd.lib	libhmd.h	4.1	12/14/98

Structure	
typedef struct {	
u_long *primp;	Primitive start address
GsOT *tagp;	Pointer to current GsOT
int shift;	Number of bits to shift when sorting OT
int offset;	OT screen coordinate system Z-axis offset
<pre>PACKET *out_packetp;</pre>	Pointer to unused packet area
u_long *polytop;	Pointer to start of ground POLYGON section
u_long *boxtop;	Pointer to start of ground box section
u_long *pointtop;	Pointer to start of ground vertex section
SVECTOR *nortop;	Pointer to start of NORMAL section
} GsARGUNIT_GND;	
typedef struct {	
u_long *primp;	Primitive start address
GsOT *tagp;	Pointer to current GsOT
int shift;	Number of bits to shift when sorting OT
int offset:	OT screen coordinate system Z-axis offset
<b>PACKET</b> *out_packetp;	Pointer to unused packet area
u_long *polytop;	Pointer to start of ground POLYGON section
u_long *boxtop;	Pointer to start of ground box section
u_long *pointtop;	Pointer to start of ground vertex section
SVECTOR *nortop;	Pointer to start of NORMAL section
u_long *uvtop;	Pointer to start of UV section
} GsARGUNIT_GNDT;	
J doAndonin_diver,	

#### Explanation

The arguments passed to a ground primitive driver called from GsSortUnit(). GsARGUNIT\_GNDT uses texture, while GsARGUNIT\_GND does not.

This structure includes pointers to the start of the ground POLYGON section, the box section, and the vertex section within HMD data, in addition to the parameters in GsARGUNIT.

Use the scratch pad to improve performance.

#### See also

GsSortUnit(), GsU\_...()

# GsARGUNIT\_IMAGE

Image primitive driver argument area.

Library	Header File	Introduced	Documentation Date
libhmd.lib	libhmd.h	4.0	12/14/98

Structure	
typedef struct {	
u_long *primp;	Primitive start address
GsOT *tagp;	Pointer to current GsOT
int shift;	Number of bits to shift when assigning OT
int offset;	OT screen coordinate system Z-axis offset
<b>PACKET</b> *out_packetp;	Pointer to unused packet area
<pre>u_long *imagetop;</pre>	Pointer to pixel data start
u_long *cluttop;	Pointer to clut data start
} GsARGUNIT_IMAGE;	

#### Explanation

The arguments passed to an image primitive drive called from GsSortUnit(). In addition to the GsARGUNIT members, it includes the pointer to the start of the clut data and texture image pixel data.

For high speed operation, use the scratch pad.

#### See also

GsSortUnit(),GsU\_...()

## GsARGUNIT\_JntMIMe

Joint MIMe primitive driver argument area.

Library	Header File	Introduced	Documentation Date
libhmd.lib	libhmd.h	4.0	12/14/98

Structure	
typedef struct {	
u_long *primp;	Primitive start address
GsOT *tagp;	Pointer to current GsOT
int shift;	Number of bits to shift when assigning OT
int offset;	OT screen coordinate system Z-axis offset
<b>PACKET</b> *out_packetp;	Pointer to unused packet area
u_long *coord_sect;	Pointer to COORDINATE section top
long *mimepr;	Pointer to mime coefficient area
u_long mimenum;	Number of mime keys
u_short mimeid;	MIMelD
u_short reserved;	
<pre>u_long *mime_diff_sect;</pre>	Pointer to MIMe DIFF section
} GsARGUNIT_JntMIMe;	

#### Explanation

The arguments passed to a joint MIMe primitive driver called from GsSortUnit(). In addition to the GsARGUNIT parameters, it contains a pointer to the coordinate section start within the HMD data, the pointer to the mime coefficient area, the number of mime keys, the MIMeID, and the MIMe DIFF section pointer.

For high-speed operation, use the scratch pad.

#### See also

GsSortUnit(), GsU\_...(), GsU\_040100...()

### **GsARGUNIT\_NORMAL**

Independent primitive driver argument area.

Library	Header File	Introduced	Documentation Date
libhmd.lib	libhmd.h	4.0	12/14/98

#### Structure

typedef struct {	
u_long *primp;	Primitive start address
GsOT *tagp;	Pointer to current GsOT
int shift;	Number of bits to shift when assigning OT
int offset;	OT screen coordinate system Z-axis offset
<pre>PACKET *out_packetp;</pre>	Pointer to unused packet area
u_long *primtop;	Pointer to POLYGON section top
SVECTOR *vertop;	Pointer to VERTEX section top
SVECTOR *nortop;	Pointer to NORMAL section top
} GsARGUNIT_NORMAL;	

#### Explanation

The arguments passed to an independent primitive driver called from GsSortUnit(). In addition to the GsARGUNIT parameters, it contains the POLYGON section and VERTEX sections within the HMD data, and the pointer to the NORMAL section start.

For high-speed operation, use the scratch pad.

#### See also

GsSortUnit()

### GsARGUNIT\_RstJntMIMe

Joint mime reset primitive driver argument area.

Library	Header File	Introduced	Documentation Date
libhmd.lib	libhmd.h	4.0	12/14/98

#### Structure

typedef struct {	
u_long *primp;	Primitive start address
GsOT *tagp;	Pointer to current GsOT
int shift;	Number of bits to shift when assigning OT
int offset;	OT screen coordinate system Z-axis offset
<pre>PACKET *out_packetp;</pre>	Pointer to unused packet area
<pre>u_long *coord_sect;</pre>	Pointer to COORDINATE section top
u_short mimeid;	MIMelD
u_short <i>reserved;</i>	
<b>u_long</b> * <i>mime_diff_sect;</i>	Pointer to MIMe DIFF section
}	

### GsARGUNIT\_RstJntMIMe;

#### Explanation

The arguments passed to a joint MIMe reset primitive driver called from GsSortUnit(). In addition to the GsARGUNIT parameters, it contains the pointer to the start of the COORDINATE section within the HMD data, the MIMeID and the MIMe DIFF section pointer.

For high-speed operation, use the scratch pad.

#### See also

GsSortUnit(), GsU\_040100...()

<u>\_\_\_\_</u>

## GsARGUNIT\_RstVNMIMe

Argument area of vertex normal MIMe reset primitive driver.

Library	Header File	Introduced	Documentation Date
libhmd.lib	libhmd.h	4.0	12/14/98

Primitive start address
Pointer to current GsOT
Number of bits to shift when assigning OT
OT screen coordinate system Z-axis offset
Pointer to unused packet area
MIMeID
MIMe DIFF section pointer
OrgsVN section pointer
Vertex section pointer
Normal section pointer

#### Explanation

The arguments passed to a vertex normal primitive driver called from GsSortUnit. In addition to the GsARGUNIT parameters, it contains the MIMeID within the HMD data, the MIMe DIFF section pointer, the OrgsVN section pointer, the vertex section pointer, and the normal section pointer.

For high-speed operation, use the scratch pad.

#### See also

GsSortUnit(),GsU\_...(), GsU\_040100...()

# GsARGUNIT\_SHARED

Shared primitive driver argument area.

Library	Header File	Introduced	Documentation Date
libhmd.lib	libhmd.h	4.0	12/14/98

Structure	
typedef struct {	
u_long *primp;	Primitive start address
GsOT *tagp;	Pointer to current GsOT
int shift;	Number of bits to shift when assigning OT
int offset;	OT screen coordinate system Z-axis offset
u_long *primtop;	Pointer to unused packet area
SVECTOR *vertop;	Pointer to POLYGON section top
GsWORKUNIT *vertop2;	Pointer to shared VERTEX section top
SVECTOR *nortop;	Pointer to area storing the calculation results of shared vertex
	section
SVECTOR *nortop2;	Pointer to shared NORMAL section top
} GsARGUNIT_SHARED;	Pointer to area storing the calculation results of the shared
	NORMAL section

#### Explanation

The arguments passed to a shared primitive driver called from GsSortUnit(). In addition to the GsARGUNIT parameters, it contains the POLYGON section and VERTEX section within the HMD data, the pointer to the NORMAL section start, and the pointer to the area storing those calculation results.

For high-speed operation, use the scratch pad.

#### See also

GsSortUnit(), GsU\_...()

# GsARGUNIT\_VNMIMe

Vertex normal mime primitive driver argument area.

Library	Header File	Introduced	Documentation Date
libhmd.lib	libhmd.h	4.0	12/14/98

### Structure

typedef struct {	
u_long *primp;	Primtive start address
GsOT *tagp;	Pointer to current GsOT
int shift;	Number of bits to shift when assigning OT
int offset;	OT screen coordinate system Z-axis offset
<b>PACKET</b> *out_packetp;	Pointer to unused packet area
long *mimepr;	Pointer to mime coefficient area
u_long mimenum;	Number of mime keys
u_short mimeid;	MIMeID
u_short <i>reserved;</i>	
u_long *mime_diff_sect;	MIMe DIFF section pointer
SVECTOR *orgs_vn_sect;	OrgsVN section pointer
SVECTOR *vert_sect;	Vertex section pointer
SVECTOR *norm_sect;	Normal section pointer
} GsARGUNIT_VNMIMe;	

#### Explanation

The arguments passed to the vertex normal mime primitive driver called from GsSortUnit(). In addition to the GsARGUNIT parameters, it contains the MIMeID within the HMD data, the MIMe DIFF section pointer, the OrgsVN section pointer, the vertex section pointer, and the normal section pointer.

For high-speed operation, use the scratch pad.

#### See also

GsSortUnit(),GsU\_040100...()

## GsCOORDUNIT

Matrix type coordinate system.

Library	Header File	Introduced	Documentation Date
libhmd.lib	libhmd.h	4.0	12/14/98

#### Structure

struct _GsCOORDUNIT {	
u_long flg;	Flag indicating whether matrix was rewritten
MATRIX matrix;	Matrix
MATRIX workm;	Result of multiplication from this coordinate system to the
	WORLD coordinate system
SVECTOR rot;	Rotation vector for creating matrix
<pre>struct _GsCOORDUNIT *super;</pre>	Pointer to parent coordinates
} GsCOORDUNIT;	

#### Explanation

GsCOORDUNIT has parent coordinates and is defined by *matrix. workm* retains the result of multiplication of matrices performed by GsGetLwUnit() and GsGetLsUnit() in each node of GsCOORDINATE2 using the WORLD coordinates. However, this result is not stored in the *workm* of the coordinate system directly connected to the WORLD coordinate system.

GsGetLwUnit() and GsGetLsUnit() use *flg* to omit calculations for a node when they have already been performed. 1 means the calculations have been performed, 0 means they haven't. If you change the contents of *matrix*, you must clear this flag. If it is not cleared, GsGetLwUnit() and GsGetLsUnit() will fail to execute normally.

#### See also

GsGetLwUnit(), GsGetLsUnit(), GsGetLwsUnit(), GsMapCoordUnit()

## **GsRVIEWUNIT**

HMD viewpoint position (Reference type).

Library	Header File	Introduced	Documentation Date
libhmd.lib	libhmd.h	4.0	12/14/98

#### Structure

typedef struct {	
long vpx, vpy, vpz;	Viewpoint coordinates
long vrx, vry, vrz;	Reference point coordinates
long rz;	Viewpoint twist
GsCOORDUNIT *super;	Pointer to coordinate system which sets viewpoint (GsCOORDUNIT type)

#### } GsRVIEWUNIT;

### Explanation

GsRVIEWUNIT contains viewpoint information and is set by GsSetRefViewUnit(). The viewpoint coordinates in the coordinate system displayed by *super* are set in *vpx*, *vpy* and *vpz*. The reference point coordinates in the coordinate system displayed by *super* are set in *vrx*, *vry* and *vrz*.

When the z axis is a vector from the viewpoint to the reference point, *rz* specifies the screen inclination against the z axis in fixed decimal format, with 4096 set to one degree. Viewpoint and reference point coordinate systems are set in *super*. For an example of the use of this function, an airplane cockpit view can be realized simply by setting *super* to the airplane coordinate system.

#### See also

GsSetRefViewUnit(), GsSetRefViewLUnit()

# GsSEH

HMD animation sequence header.

Library	Header File	Introduced	Documentation Date
libhmd.lib	libhmd.h	4.0	12/14/98

Churchan	
Structure	
typedef struct {	
short idx;	Indexes the sequence control descriptor of the sequence header and represents it in the index within the sequence control section
u_char sid;	Sequence ID
u_char pad;	System reservation
} GsSEH;	

#### Explanation

Contains sequence information. Multiple sequences are stored as an array of GsSEH after the sequence pointer.

*idx* provides the index to the sequence control descriptor of the sequence playback start. This index is set to GsSEQ.*ti.* By setting GsSEH.*sid* to GsSEQ.*sid*, playback of the sequence can be started.

When multiple sequences are present, select one from the GsSEH array and update the value to GsSEQ.

pad may be freely used if TOD animation is not used.

#### See also

GsLinkAnim(), GsU\_0300000(), GsU\_03000001...()

# GsSEQ

HMD animation sequence pointer.

Library	Header File	Introduced	Documentation Date
libhmd.lib	libhmd.h	4.0	12/14/98

Structure	
typedef struct {	
u_long rewrite_idx;	The upper 8 bits are a word offset into the animation primitive header, which contains a pointer the section to be updated. The lower 24 bits are the relative offset (in word units) within that section.
u_short size;	Size up to area where next sequence pointer is stored.
u_short num;	Number of sequences stored in this sequence pointer.
u_short	Index of area which stores parameters after interpolation (Relative offset within parameter section)
u_short aframe;	Frame count of sequence. Automatically decreased by the frame update driver. The sequence stops at 0. For endless playback, set it to 0xffff, and the decrease is prohibited.
u_char sid;	Current status sequence ID of the currently playing sequencer. Matching can be achieved when performing sequence jump and END operations with the sequence ID value set from 0 to 127. The sequence flow can be controlled using SID. When performing a jump description with the sequence control descriptor, it defines the match SID and the SID of the location to be jumped to. By setting the match SID to 0, it is possible to match all SIDs.
char speed;	Controls sequence playback speed. The two's complement of the sign bit indicates the direction of playback. Standard playback speed is 0x10. 0x7f increases speed eight times, and 0x01makes speed 1/16. The sign bit is the bit used for reverse playback. The packaging is carried out by subtracting <i>speed</i> from <i>rframe</i> frame by frame to make a new RFRAME value.
u_short srcii;	Retains data which should be specified in <i>ii</i> . The area for parameter saving already included in the data is retained by the index.
short rframe;	In the interpolation coefficient 0 between the key frames SRC FRAME, rframe==tframe becomes DST FRAME. It is a 12 bit fixed-point number.
u_short tframe;	The distance between key frames, as a 12-bit fixed-point number. The tframe in the sequence control descriptor is 8 bits and shifts four bits to the left when updated to GsSEQ. <i>tframe</i> . When <i>tframe</i> is 0, the unobtained frame update driver passes the next key frame in DST KEYFRAME (the interpolated target key frame).
u_short ci;	Index to the parameter which retains source key frames (Word offset within parameter section)
u_short ti;	Parameter index which retains destination keyframes (Word offset within parameter section)
u_short start;	The sequence start index. <i>start</i> is copied to <i>ti</i> and <i>rframe</i> set to zero when sequence begins. The work area indicated for Bspline and related interpolation is set in this member.
<b>u_char</b> start_sid;	Stream ID of sequence to be started. <i>start_sid</i> is copied to <i>sid</i> when sequence begins.
u_char pad;	Clears to 0 when the key frame is switched. By setting it to a non-zero value, the program can detect when interpolation has completed.
} GsSEQ.	

#### Explanation

GsSEQ contains the frame update driver internal status. By rewriting this structure during execution, animation can be dynamically controlled.

GsSEQ structures in the HMD data can be indicated using GsLinkAnim(). The following members are only referred to by the frame update driver: *rewrite\_idx*, *size*, *num*, *ii*, *speed*, *srcii*, *start* and *start\_sid*. All others are rewritten by the frame update driver.

#### See also

GsU\_0300000(), GsU\_03000001...(), GsLinkAnim()

# GsTYPEUNIT

Type storage area.

Library	Header File	Introduced	Documentation Date
libhmd.lib	libhmd.h	4.0	12/14/98


#### Structure

typedef struct {	
u_long type;	Primitive type
u_long *ptr;	Address in HMD data where type is stored
} GsTYPEUNIT;	

#### Explanation

This structure is passed to GsScanUnit(). By assigning the subordinate functions corresponding to the type to *ptr*, the type is overwritten on the subordinate functions pointer. GsSortUnit() calls that subordinate function.

The structure of *type* is as follows:



PRIMITIVE TYPE:		1: With division
	TILE	0: No information for continous texture
		1: With information for continous texture
	PST(preset)	0: No presets 1: With presets
	MIP(mip-map)	0: No mip-map
	LMD(light-mode)	1: With mip-map 0: With normals 1: No normals
	CODE	000: Reserved 001: Triangle
		010: Quadrangle 011: strip mesh 100-111: Reserved
	IIP	0: Flat 1: Gouraud
	COL(colored)	0: 1 quality color within identical polygon
	TME	1: Color for every vertex 0: Texture mapping OFF 1: Texture mapping ON

### See also

GsMapCoordUnit(), GsScanUnit(), GsSortUnit()

## GsUNIT

Three-dimensional object handler for GsSortUnit().

Library	Header File	Introduced	Documentation Date
libhmd.lib	libhmd.h	4.0	12/14/98

#### Structure

typedef struct {

GsCOORDUNIT \*coord; u\_long \*primtop; } GsUNIT; Pointer to local coordinate system Pointer to primitive block header

## Explanation

GsUNIT exists in every HMD data primitive block and allows movement of three-dimensional models. GsSortUnit() is used to register GsUNIT to the ordering table. *coord* is the pointer to the primitive block individual coordinate system. By setting the matrix in the coordinate system pointed to by *coord*, the object's location, inclination and size are reflected.

The primitive block start address is passed in *primtop*.

#### See also

GsSortUnit(), GsU\_00...()

### **GsVIEWUNIT**

HMD viewpoint position (matrix type).

Library	Header File	Introduced	Documentation Date
libhmd.lib	libhmd.h	4.0	12/14/98

#### Structure

struct GsVIEWUNIT {	
MATRIX view;	Matrix used to change from parent coordinates to viewpoint
	coordinates
<b>GsCOORDUNIT</b> *super;	Pointer to coordinate system which sets viewpoint

### };

#### Explanation

This structure sets the viewpoint coordinates used by HMD. It directly specifies the matrix used to change from parent coordinates to viewpoint coordinates. The function used to set GsVIEWUNIT is GsSetViewUnit().

#### See also

GsSetViewUnit()

### GsWORKUNIT

Calculation result storage area for shared primitive.

Library	Header File	Introduced	Documentation Date
libhmd.lib	libhmd.h	4.0	12/14/98

Structure	
typedef struct {	
DVECTOR vec;	Area which stores the thre-dimensional coordinate values and the two- dimensional coordinate values after perspective conversion.
short otz;	Area which stores the OTZ value obtained when vec is requested
short <i>p;</i> } GsWORKUNIT;	Area which stores the interpolation value obtained when vec is requested

### Explanation

When using a shared primitive, first a perspective conversion of each three-dimensional coordinate value is carried out by its matrix to convert it into a two-dimensional coordinate. After perspective conversion is completed by the matrices, the shared primitive refers to the converted two-dimensional coordinate and creates a packet. This structure is the area which stores the results of that calculation.

#### See also

# GsGetHeadpUnit

Obtain current HMD header address.

Library	Header File	Introduced	Documentation Date
libhmd.lib	libhmd.h	4.0	12/14/98

#### **Syntax**

### u\_long \*GsGetHeadpUnit(void)

#### Explanation

Returns the current type header address when using GsScanUnit() to scan HMD data.

#### **Return value**

The current type header address.

### See also

GsScanUnit()

# GsGetLsUnit

Calculate a local screen matrix.

Library	Header File	Introduced	Documentation Date
libhmd.lib	libhmd.h	4.0	12/14/98

#### Syntax

void GsGetLsUnit(				
GsCOORDUNIT *coord,	Local coordinates			
MATRIX *m)	Matrix			

#### Explanation

Calculates a local screen perspective transformation matrix from the GsCOORDUNIT structure pointed to by *coord* and stores the result in the MATRIX structure pointed to by *m*.

For high speed operation, the function retains the result of calculation at each node of the hierarchical coordinate system. When GsGetLsUnit() is called next, calculations up to the node to which no changes have been made are omitted. This is controlled by the GsCOORDUNIT flag; libhmd sets it to 1 when the calculation has been made. If the contents of a parent node are changed, the effect on a subordinate node is handled by libgs, so it is not necessary to clear the flags of all subordinate nodes of the changed parent node.

#### See also

# GsGetLwsUnit

Calculate local world and local screen matrices.

Library	Header File	Introduced	Documentation Date
libhmd.lib	libhmd.h	4.0	12/14/98

# Syntax

void GsGetLwsUnit(	
GsCOORDUNIT *coord,	Pointer to local coordinates
MATRIX */w,	Matrix which stores local world coordinates as the result
MATRIX */s)	Matrix which stores local screen coordinates as the result

### Explanation

Calculates both local world coordinates and local screen coordinates. It is faster than calling GsGetLwUnit() and then calling GsGetLsUnit(). This is a quick way of obtaining a local world matrix (*lw*) to pass to GsSetLightMatrix() to carry out light source calculations.

### See also

GsGetLwUnit(), GsGetLsUnit()

# GsGetLwUnit

Calculate local world matrix.

Library	Header File	Introduced	Documentation Date
libhmd.lib	libhmd.h	4.0	12/14/98

### Syntax

void GsGetLwUnit(			
GsCOORDUNIT *coord,	Local coordinates		
MATRIX *m)	Matrix		

### Explanation

Calculates a local screen perspective transformation matrix from the GsCOORDUNIT structure pointed to by *coord* and stores the result in the MATRIX structure pointed to by *m*.

For high speed operation, the function retains the result of calculation at each node of the hierarchical coordinate system. When GsGetLwUnit() is called next, calculations up to the node to which no changes have been made are omitted. This is controlled by the GsCOORDUNIT member *flg*. libhmd sets *flg* to 1 when the calculation has been made. If the contents of a parent node are changed, the effect on a subordinate node is handled by libhmd, so it is not necessary to clear the flags of all subordinate nodes of the changed parent node.

### See also

GsGetLsUnit(), GsGetLwsUnit()

# GsInitRstNrmMIMe

Initialize HMD normal MIMe driver.

Library	Header File	Introduced	Documentation Date
libhmd.lib	libhmd.h	4.1	12/14/98

### Syntax

void GsInitRstNrmMIMe(	
u_long *primtop,	Primitive start address
u_long *hp)	Primitive header start address

# Explanation

Initializes the HMD library normal MIMe driver.

When using the normal MIMe reset driver (GsU\_04010029), it is necessary to initialize data using this function. When the address of the primitive driver is placed in the *ptr* of the GsTYPE structure which is returned by GsScanUnit(), GsInitRstNrmMIMe() is called.

Refer to: psx\sample\graphics\hmd\mime\.

# See also

GsInitRstVtxMIMe(), GsU\_04010010....()

# **GsInitRstVtxMIMe**

Initialize HMD vertex MIMe driver.

Library	Header File	Introduced	Documentation Date
libhmd.lib	libhmd.h	4.1	12/14/98

### Syntax

void GsInitRstVtxMIMe(	
u_long *primtop,	Primitive start address
u_long *hp)	Primitive header start address

# Explanation

Initializes the HMD library vertex MIMe driver.

When using the vertex MIMe reset driver (GsU\_04010028), it is necessary to initialize data using this function. When the address of the primitive driver is placed in the *ptr* of the GsTYPEUNIT structure which is returned by GsScanUnit(), GsInitRstVtxMIMe() is called..

Refer to: psx\sample\graphics\hmd\mime\.

# See also

GsInitRstNrmMIMe(),GsU\_04010010....()

# GsLinkAnim

Link GsSEQ array and HMD data.

Library	Header File	Introduced	Documentation Date
libhmd.lib	libhmd.h	4.0	12/14/98

### Syntax

int GsLinkAnim(	
GsSEQ *seq,	GsSEQ structure array address
u_long *p)	Address of first type animation section

### Explanation

Links a GsSEQ structure, which contains information to control one sequence, to corresponding data in an HMD file. As with GsScanAnim(), GsLinkAnim() must be activated during global SCAN.

By using *seq*, the programmer can control animation playback in real time. With GsLinkAnim(), specific members of specific sequences such as seq[3]->aframe = 100 can be operated after switching to GsLinkAnim().

Information on each individual sequence can be accessed in the sequence header GsSEH. For example, assuming that ten sequences are defined in the fifth sequence, in order to play back the fourth, the fourth start index can be transmitted in the sequence pointer as follows:

seq[5]->ti = ((GsSEH \*)(&seq[5].start)+3)->idx;

# **Return value**

Returns the linked number.

### See also

GsScanAnim()

# GsMapCoordUnit

Map COORDINATE within the HMD data to actual address.

Library	Header File	Introduced	Documentation Date
libhmd.lib	libhmd.h	4.0	12/14/98

### Syntax

### GsCOORDUNIT \*GsMapCoordUnit(

u\_long \*base, u\_long \*p) HMD data start address Type of address where INI (init) bits are set up

### Explanation

In cases where COORDINATE exists within the HMD data, one type in which INI bits are set up exists in GsTYPEUNIT type when GsScanUnit() is carried out. In such cases, by transferring that type address to GsMapCoordUnit(), the COORDINATE TOP within the data and super within COORDINATE are converted to the actual address.

### **Return value**

COORDINATE section start address.

#### See also

GsMapUnit(), GsScanUnit()

# GsMapUnit

Map HMD data offset to actual address.

Library	Header File	Introduced	Documentation Date
libhmd.lib	libhmd.h	4.0	12/14/98

### Syntax

void GsMapUnit(	
u_long *p)	HMD data start address

# Explanation

In HMD data, sections are referred to by pointers. When creating HMD data, the pointers are specified as word offsets from the start of HMD data, because the exact memory locations are not known. GsMapUnit() converts these into actual addresses, so the HMD data can be used.

A flag in the HMD header records whether addresses have been mapped, so there are no adverse effects even if GsMapUnit() is called again.

### See also

GsScanUnit(), GsSortUnit()

# GsScanAnim

Perform SCAN for HMD animation.

Library	Header File	Introduced	Documentation Date
libhmd.lib	libhmd.h	4.0	12/14/98

# **Syntax**

u_long *GsScanAnim(	
u_long *p,	Address where animation section first type exists.
	When $p$ is 0, the type following that previously called by GsScanAnim() is examined
GsTYPEUNIT *ut)	Pointer to area in which the type and its address are stored

### Explanation

HMD data scanning is divided into two parts:

- GsScanUnit() carries out a common scan of all sections (a global scan).
- A dedicated scan function carries out a local scan of each section. GsScanAnim() is a dedicated scan function for HMD animation.

Scanning should be carried out after the animation type has been globally scanned. Since a bit is attached to the INI field of the animation type which was first globally scanned at the authoring level, timing for performing a local scan can be gauged by closely watching that bit.

GsScanAnim() is called to scan the types of all animation sections using the following procedure:

- 1. If the Type selected in the global SCAN is category 3 (animation) and the INI bit is 1, a local SCAN should be performed (Type=0x03800000).
- 2. GsScanAnim() issues the above-mentioned type address as *p*.
- 3. If the return value is 0, data is wrong. If it is 1, issue GsScanAnim() once more.
- 4. An interpolation primitive driver function pointer corresponding to the selected *ut.type* is replaced by *ut.ptr*.
- 5. Return to #3 and repeat until 0 is returned.

With the primitive driver pointer which was written over by the HMD data, there are no adverse effects even if GsScanAnim() is called again.

# Return value

- 0 type to be scanned does not exist
- 1 Scan successful, type exists

### See also

GsScanUnit(), GsLinkAnim()

# GsScanUnit

Examine types within HMD data.

Library	Header File	Introduced	Documentation Date
libhmd.lib	libhmd.h	4.0	12/14/98

Syntax	
int GsScanUnit(	
u_long *p,	Block start address. When it is 0, the type following that previously called by GsScanUnit() is examined
GsTYPEUNIT *ut,	Pointer to area where the type and its address are stored
<b>GsOT</b> *ot,	Pointer to the OT
u_long *scratch)	Specifies scratch pad address

### Explanation

HMD data is divided by type and primitive drivers are called according to type. By overwriting the type by address of the primitive driver, the primitive driver can be called during GsSortUnit(). On examination of the contents of GsTYPEUNIT returned by GsScanUnit() the pointer to the primitive driver is replaced by one which can be freely used by the user.

GsScanUnit() internally copies the type corresponding to the header to *scratch*. By passing *scratch* as a primitive driver argument, the primitive driver can be activated. Generally, image primitives which are only activated once (such as GsUIMGO and GsUIMG1) are activated at this initialization.

Initially, set *p* to the block start address when calling GsScanUnit(); subsequent calls should set *p* to 0, and it will scan to the end of the block. This operation is carried out for every block.

Since a flag is attached to the primitive driver pointer which was written over by the HMD data, there are no adverse effects even if GsScanUnit() is called again.

### **Return value**

- 0 Reached the end of the block, type does not exist
- 1 Type exists

# **GsSetRefViewLUnit**

Set HMD viewpoint position (High precision).

Library	Header File	Introduced	Documentation Date
libhmd.lib	libhmd.h	4.0	12/14/98

### Syntax

# int GsSetRefViewLUnit(

**GsRVIEWUNIT** \*pv)

Viewpoint position information (viewpoint observation point type)

### Explanation

Calculates GsWSMATRIX from viewpoint information. Its parameter is the GsRVIEWUNIT structure. If the viewpoint is not moved, GsWSMATRIX doesn't change, so in such cases there is no need to call each frame.

However, if the viewpoint is moved, the changes aren't reflected unless each frame is called. Although the number of calculation mistakes using this function is smaller than with GsSetRefViewUnit(), the execution time is double. When the GsRVIEWUNIT *super* member is set to anything besides WORLD, even if the other parameters remain unchanged, the viewpoint moves if the parent coordinate system parameters are changed.In such cases, GsSetRefViewLUnit() must be called for each frame.

### **Return value**

If viewpoint setting is successful:0; if unsuccessful:1.

# GsSetRefViewUnit

Set HMD viewpoint position.

Library	Header File	Introduced	Documentation Date
libhmd.lib	libhmd.h	4.0	12/14/98

### Syntax

### int GsSetRefViewUnit( GsRVIEWUNIT \*pv)

Viewpoint position information (viewpoint observation point type)

### Explanation

Calculates GsWSMATRIX from viewpoint information. If the viewpoint isn't moved, GsWSMATRIX doesn't change, so in such cases there is no need to call each frame.

However, if the viewpoint is moved, the changes aren't reflected unless each frame is called. When the GsRVIEWUNIT *super* member is set to anything besides WORLD, even if the other parameters remain unchanged, the viewpoint moves if the parent coordinate system parameters are changed. In such cases, GsSetRefViewUnit() must be called for each frame..

### **Return value**

If viewpoint setting is successful:0; if unsuccessful:1.

# **GsSetViewUnit**

Set HMD viewpoint.

Library	Header File	Introduced	Documentation Date
libhmd.lib	libhmd.h	4.0	12/14/98

### Syntax

### int GsSetViewUnit( GsVIEWUNIT \*pv)

Viewpoint position information (matrix type)

# Explanation

Directly sets GsWSMATRIX. If you use GsSetRefViewUnit() to determine GsWSMATRIX from the viewpoint and the focal point, insufficient precision may cause errors when you move the viewpoint; it is more effective to use GsSetViewUnit(). When the GsVIEWUNIT *super* member is set to anything besides WORLD, even if the other parameters remain unchanged, the viewpoint moves if the parent coordinate system parameters are changed. In such cases, you must call GsSetViewUnit() for each frame.If GsIDMATRIX2 is used as the base matrix, then the aspect ratio of the screen is adjusted automatically.

### **Return value**

0, if setting is successful; 1, if unsuccessful.

# GsSortUnit

Allocate an object to the ordering table.

Library	Header File	Introduced	Documentation Date
libhmd.lib	libhmd.h	4.0	12/14/98

### Syntax

void GsSortUnit(	
GsUNIT *objp,	Pointer to an object
GsOT *otp,	Pointer to the OT
u_short *scratch)	Specifies scratch pad address

### Explanation

Performs perspective transformation and light source calculation on a three dimensional object handled by GsUNIT. The rendering command is generated in the packet area specified by GsSetWorkBase(). The rendering command generated is then Z-sorted and allocated to the OT displayed by *otp*. When *scratch* calls the subordinate functions, it is used in the transfer of variables. Usage volume is as follows:

#### Table 17-2

Туре	Scratch area usage (Unit: Byte)
Independent polygons	32
Shared polygons	40
Fixed division independent triangles	568
Fixed division independent quadrangles	852

# GsU\_...

GsSortUnit() primitive driver group (Polygon, Shared Polygon, Image, Ground).

Library	Header File	Introduced	Documentation Date
libhmd.lib	libhmd.h	4.0	12/14/98

### Syntax

u_long *GsU_00(	Polygon primitive driver group
GsARGUNIT *ap)	Start address for arguments transfer area
u_long *GsU_01(	Shared polygon primitive driver group
GsARGUNIT *ap)	Start address for arguments transfer area
u_long *GsU_02(	Image primitive driver group
GsARGUNIT *ap)	Start address for arguments transfer area
u_long *GsU_05(	Ground primitive driver group
GsARGUNIT *ap)	Start address for arguments transfer area

# Explanation

This is the GsSortUnit() primitive driver group.

When initializing HMD data for use, the GsTYPEUNIT structure type returned by GsScanUnit() must be checked, and the primitive driver address must be placed in the pointer. The primitive drivers currently supported are listed in the HMD section in the *File Formats* manual.

When using a primitive driver which performs division, the number of divisions must be set to the significant 8 bits of the area in which the primitive index is stored as follows:

Туре			
# of polygons		Size	
# of divisions Pri		mitive index	

In order to specify the number of divisions, a macro such as the one following is provided in libhmd.h.

Table 1	17-3
---------	------

Macro	#of divisions	
GsUNIT_DIV1	2x2 divisions	
GsUNIT_DIV2	4x4 divisions	
GsUNIT_DIV3	8x8 divisions	
GsUNIT_DIV4	16x16 divisions	
GsUNIT_DIV5	32x32 divisions	

Furthermore, when using automatic division, it is necessary to use GsSetAzwh() and to set the division condition for the z value, polygon size, etc.

Refer to the sample program: (psx\sample\graphics\hmd\pdriver\0000008.c).

### **Return value**

Start address of the next primitive driver.

#### See also

GsSortUnit(), GsScanUnit()

# GsU\_03000000

HMD animation frame update driver.

Library	Header File	Introduced	Documentation Date
libhmd.lib	libhmd.h	4.0	12/14/98

### Syntax

u_long *GsU_0300000(	
GsARGUNIT_ANIM *sp)	

Argument transfer area

### Arguments

# Explanation

The frame update driver interprets the sequence descriptor and calls the appropriate interpolation function. It carries out sequence jumps, reverses, etc. Since the driver's internal status is stored in each sequence pointer area, real-time control of the sequence is possible if the programmer rewrites this area when executing the program.

For high speed operation, specify scratch pad The argument information built on *sp* is as follows:

primtop
tag(OT)
shift(OT)
OUTP(packet area)
Animation header size
Interpolation function header
CONTROL TOP pointer
PARAMETER TOP pointer
COORDINATE TOP pointer
VERTEX TOP pointer

Sections except the last two are always set. Since the primitive headers of the other sections are copied as is, if the header shape changes, it will be altered. The animation header size contains the amount of animation information which is copied to the arguments area. In the case of the above example, 6.

Refer to the explanation in GsSEQ for details on the sequence pointer.

The frame update driver is linked to the HMD primitive block PRE-PROCESS.

GsSortUnit() is called when processing the first primitive block (PRE-PROCESS). The frame update driver specifies the sequence descriptor which should be referred to by the sequence pointer. By interpreting that sequence pointer the sequence progression is controlled. Finally, the sequence descriptor which refers to the key frame performs interpretation, a suitable interpolation driver (SRC FRAME or DST FRAME) is attached and called.

Refer to the sample program, (PS-X/sample/graphics/hmd/pdriver/GsU\_0000008.c).

### **Return value**

The area in which the start address of the next primitive driver is stored.

# See also

GsSortUnit(), GsScanUnit()

# GsU\_03000001...

HMD animation interpolation function (alignment, COORDINATE).

Library	Header File	Introduced	Documentation Date
libhmd.lib	libhmd.h	4.0	12/14/98

### Syntax

int GsU\_03000001...( GsARGUNIT\_ANIM \*sp) Argument transfer area

# Arguments

### Explanation

This function is the interpolation driver for parameter interpolation.

For high-speed operation, use the scratch pad.

Information on arguments contained in *sp* is as follows:

primtop
tag(OT)
shift(OT)
offset(OT)
OUTP(packet area)
Animation header size
Interpolation function table pointer
CONTROL TOP pointer
PARAMETER TOP pointer
COORDINATE TOP pointer
VERTEX TOP pointer
Sequence pointer address
Pointer to src parameters
Pointer to dst parameters
Write pointer after interpolation

The parameters in the interpolation function which are always fixed are the last four:

- Sequence pointer address: Designates the section which rewrites data from the rewrite index after interpolation, and the rewrite address.
- Pointer to src parameter: Pointer which indicates the src keyframe within the parameter section.
- Pointer to dst parameter: Pointer which indicates the dst keyframe within the parameter section.
- Pointer which writes after interpolation: There are cases when you wish to retain the parameter value after interpolation for the Realtime Motion Switch. The area retained for that purpose is passed as a pointer which indicates the keyframe within the parameter section. If 0, writing is not performed.

The interpolation coefficient is calculated from the TFRAME and RFRAME stored in the sequence pointer and interpolation is performed.

If src is 0 and dst is 1, 1-RFRAME/TFRAME becomes the interpolation coefficient.

### 17-42 HMD Library Functions

Since the name of the function in the interpolation type indicates the HMD type in interpolation types, refer to the HMD format

The interpolation algorithm can be one of the following:

- LINEAR: Interpolate the interval between SRC KEYFRAME and DST KEYFRAME as a straight line.
- BEZIER: The KEY FRAME has 3 control points. One control point in the DST KEYFRAME and 3 control points in the SRC KEYFRAME comprise the 4 control points used for BEZIER interpolation.
- BSPLINE: The KEY FRAME has one control point. SRC-2, SRC-1, SRC, and DST together comprise 4 control points that are used for BSPLINE interpolation. A WORK area is maintained for the sequence history of SRC-2 and SRC-1. The WORK area is set from the START IDX member of the sequence pointer. 4 x 32 bits are used in the WORK area. At the start of the sequence, there is no history of SRC-2 and SRC-2 so it is necessary to arrange the first 3 key frames so that TFRAME = 0.

The primitive drivers currently supported by libhmd are listed in the HMD section in the *File Formats* manual.

Refer to: psx\sample\graphics\hmd\pdriver\03000001.c, 03000002.c, 03000003.c, 03000010.c, 03000020.c, 03000030.c

### **Return value**

0 after normal interpolation.

If the next key frame is read unconditionally, 1 is returned and in the same frame, the destination key frame is once again called back as an argument. This case allows the sequence to instantly advance with TFRAME=0.

#### See also

GsU\_0300000()

# GsU\_03010110...

HMD animation interpolation function (general).

Library	Header File	Introduced	Documentation Date
libhmd.lib	libhmd.h	4.1	12/14/98

### Syntax

int GsU\_03010110...( GsARGUNIT\_ANIM \*sp) Argument transfer area

# Arguments

# Explanation

This function is the generic interpolation driver for parameter interpolation. The numerical values that are interpolated can be packaged as 3-element vectors of 8-bits, 16-bits, or 32-bits, or as a scalar. The argument area pointer is passed as the argument. The interpolation coefficient is calculated from the TFRAME and RFRAME stored in the sequence pointer and interpolation is performed.

For high-speed operation, use the scratch pad.

Information on arguments contained in sp is as follows:

primtop
tag(OT)
shift(OT)
offset(OT)
OUTP(packet area)
Animation header size
Interpolation function table ponter
CONTROL TOP pointer
PARAMETER TOP pointer
COORDINATE TOP pointer
VERTEX TOP pointer
Sequence pointer address
Pointer to src parameters
Pointer to dst parameters
Write pointer after interpolation

The parameters in the interpolation function which are always fixed are the last four.

- Sequence pointer address: Designates the section which rewrites data from the rewrite index after interpolation, and the rewrite address.
- Pointer to src parameter: Pointer which indicates the src keyframe within the parameter section.
- Pointer to dst parameter: Pointer which indicates the dst keyframe within the parameter section.
- Pointer which writes after interpolation: There are cases when you wish to retain the parameter value after interpolation for the Realtime Motion Switch. The area retained for that purpose is passed as a pointer which indicates the keyframe within the parameter section. If 0, writing is not performed.

If src is 0 and dst is 1, 1-RFRAME/TFRAME becomes the interpolation coefficient.

### 17-44 HMD Library Functions

Since the name of the function in the interpolation type indicates the HMD type in interpolation types, refer to the HMD format

The interpolation algorithm can be either LINEAR, BEZIER, or BSPLINE.

- LINEAR: Interpolate the interval between SRC KEYFRAME and DST KEYFRAME as a straight line.
- BEZIER: The KEY FRAME has 3 control points. One control point in the DST KEYFRAME and 3 control points in the SRC KEYFRAME comprise the 4 control points used for BEZIER interpolation.
- BSPLINE: The KEY FRAME has one control point. SRC-2, SRC-1, SRC, and DST together comprise 4 control points that are used for BSPLINE interpolation.

A WORK area is maintained for the sequence history of SRC-2 and SRC-1. The WORK area is set from the START IDX member of the sequence pointer.  $4 \times 32$  bits are used in the WORK area. At the start of the sequence, there is no history of SRC-2 and SRC-2 so it is necessary to arrange the first 3 key frames so that TFRAME = 0.

The primitive drivers currently supported by libhmd are listed in the HMD section in the *File Formats* manual.

Refer to: psx\sample\graphics\hmd\pdriver\03000001.c, 03000002.c, 03000003.c, 03000010.c, 03000020.c, 03000030.c

### **Return value**

0 after normal interpolation.

If the next key frame is read unconditionally, 1 is returned and in the same frame, the destination key frame is once again called back as an argument. This case allows the sequence to instantly advance with TFRAME=0.

#### See also

GsU 0300000()

# GsU\_040100...

HMD MIMe driver.

Library	Header File	Introduced	Documentation Date
libhmd.lib	libhmd.h	4.0	12/14/98

### Syntax

u_long *GsU_040100(	
GsARGUNIT *ap)	

Start address of argument transfer area. For high-speed operation, use the scratch pad.

### Explanation

This function is the driver group for MIMe animation from the HMD library. Although the *ap* argument is GsARGUNIT type, it is handled internally as a different type. MIMe category drivers currently supported by libghmd are as follows:

### Table 17-4

Driver name	Type name macro	ap processing type	Explanation
GsU_04010010	GsJntAxesMIMe	GsARGUNIT_JntMIMe	Axis interpolation joint mime
GsU_04010018	GsRstJntAxesMIMe	GsARGUNIT_RstJntMIMe	Axis interpolation joint mime reset
GsU_04010011	GsJntRPYMIMe	GsARGUNIT_JntMIMe	RPY value interpolation joint mime
GsU_04010019	GsRstJntRPYMIMe	GsARGUNIT_RstJntMIMe	RPY value interpolation joint mime reset
GsU_04010020	GsVtxMIMe	GsARGUNIT_VNMIMe	Vertex mime
GsU_04010021	GsNrmMIMe	GsARGUNIT_VNMIMe	Normal mime
GsU_04010028	GsRstVtxMIMe (*)	GsARGUNIT_RstVNMIMe	Vertex mime reset
GsU_04010029	GsRstNrmMIMe (*)	GsARGUNIT_RstVNMIMe	Normal mime reset

(\*) Initialization is needed for GsInitRstVtxMIMe, GsInitRstNrmMIMe

### **Return value**

Start address of next primitive driver.

Refer to sample program (psx\sample\grapihcs\hmd\pdriver\0000008.c).

# See also

GsARGUNIT\_JntMIMe(), GsARGUNIT\_RstJntMIMe(), GsARGUNIT\_VNMIMe(), GsARGUNIT\_RstVNMIMe(), GsInitRstVrmMIMe(), GsInitRstVtxMIMe()

17-46 HMD Library Functions

# Chapter 18: PDA Library (libmcx) Table of Contents

# Functions

McxAllInfo	18-3
McxCardType	18-5
McxCurrCtrl	18-6
McxExecApl	18-7
McxExecFlag	18-8
McxFlashAcs	18-9
McxGetApl	18-10
McxGetMem	18-11
McxGetSerial	18-12
McxGetTime	18-13
McxGetUIFS	18-14
McxHideTrans	18-15
McxReadDev	18-16
McxSetLED	18-17
McxSetMem	18-18
McxSetTime	18-19
McxSetUIFS	18-20
McxShowTrans	18-21
McxStartCom	18-22
McxStopCom	18-23
McxSync	18-24
McxWriteDev	18-26

# McxAllInfo

Get all PDA information (process registration)

Library	Header File	Introduced	Documentation Date
libmcx.lib	libmcx.h	4.4	12/14/98
Syntax			
int McxAllInfo (			
int <i>port</i> , unsigned char * <i>state</i> )	Port number (see Table Pointer to buffer for sto buffer size must be 18	ring the results of re	ading all PDA information. The

# Explanation

Port numbers are as follows:

### Table 18-1: Port numbers

	Port 1	Port 2	
Direct connect	0x00	0x10	
Multitap A	0x00	0x10	
Multitap B	0x01	0x11	
Multitap C	0x02	0x12	
Multitap D	0x03	0x13	

With 1 Vsync this function can simultaneously obtain the block number of the header which contains an executing PDA application, the PDA application's flash memory priority write settings, the state of the PDA's current capacity controls, the serial number, and time and date information.

The contents stored in state are as follows:

# Table 18-2

Offset	Contents
0	Executing PDA application number (LSB)
1	Executing PDA application number (MSB)
2	Speaker disabled
3	IR communication disabled
4	PDA serial number (LSB)
5	PDA serial number (1)
6	PDA serial number (2)
7	PDA serial number (MSB)
8	Real-time clock (100 years)
9	Real-time clock (year)
10	Real-time clock (month)
11	Real-time clock (day)
12	Real-time clock (day of the week)
13	Real-time clock (hours)
14	Real-time clock (minutes)
15	Real-time clock (seconds)
16	PDA application's flash write priority disabled
17	LED disabled

This function performs process registration only. The contents of the result buffer can be used after confirming that the process has been completed. Use McxSync() to check for process completion.

#### **Return value**

1: Process registration was accepted.

0: Process registration failed. (An attempt was made to register a new process before the previously registered process completed.)

**Note:** It is impossible to check for duplicate registrations between an McxXXX() function and functions like \_card\_xxx() and MemCardxxx(). When a request is made to register an McxXXX() function after these other processes have already been registered, the return value will still be "Registration accepted", even though registration will not be guaranteed. Consequently, it is best to avoid simultaneous registration between an McxXXX() function and \_card\_xxx() or MemCardxxx() functions. Likewise, if registration of an McxXXX() function is requested while executing read(), write(), delete(), etc., after a Memory Card file has been opened, the return value will still be "Registration accepted", even though registration will not be guaranteed. Again, it is best to avoid these cases.

#### See also

McxGetApl(), McxCurrCtrl(), McxFlashAcs(), McxGetSerial(), McxGetTime(), McxSync()

# **McxCardType**

Probe PDA connection status (process registration)

Library	Header File	Introduced	Documentation Date
libmcx.lib	libmcx.h	4.4	12/14/98

# Syntax int McxCardType ( int *port*) Port number (see Table 18-1 on page 18-3)

### Explanation

This function is used to check for the presence of a PDA. The value of the result returned from McxSync() is used to make the determination. Once card connection is confirmed using a function such as MemCardAccept() or \_card\_info(), McxCardType() can be called. An McxErrSuccess result would mean that a PDA was detected, and an McxErrInvalid would mean that a Memory Card was detected. However, if the Memory Card connection is determined with McxErrInvalid, the operation should be retried to be certain.

Table 18-3: Result value and connection status of McxSync()

Value	Macro	Result
0	McxErrSuccess	Normal termination
1	McxErrNoCard	Neither PDA nor Memory Card inserted
2	McxErrInvalid	Communication failure
3	McxErrNewCard	Normal termination (card has been swapped)

This function only registers a process. Check the contents of the buffer in which the results are stored after confirming that the process has completed. Use McxSync() to check for process completion.

### **Return value**

- 1: Process registration was accepted.
- 0: Process registration failed. (An attempt was made to register a new process before the previously registered process completed.)

See note on page 18-4 for more information.

### See also

McxSync()

# McxCurrCtrl

Control current capacity (process registration)

Library	Header File	Introduced	Documentation Date
libmcx.lib	libmcx.h	4.4	12/14/98
Syntax			
int McxCurrCtrl (			
int <i>port</i> ,	Port number (see Table	18-1 on page 18-3)	
int sound,	1: Disable speaker, 0: Enable speaker		
int <i>infred,</i>	1: Disable transmit, 0: Enable transmit		
int <i>led</i> )	1: Disable LED, 0: Enable LED		
	(The meaning of all othe	er values is the same as 1:	disabled)

## Explanation

Limits the speaker, IR transmission and LED among PDA functions. This is necessary because there is an upper limit to the current that the PlayStation can supply to the front terminals. Immediately after the PDA is inserted into the PlayStation, all become disabled by default.

The current consumed by each module is indicated in the following table. Since the maximum current that can be supplied by the PlayStation from the two ports totals 160mA, do not exceed this value.

### Table 18-4

Module name	Current consumed	
CPU chip	10mA	
IR module transmission-side	70mA	
Speaker	20mA	
LED	10mA	

Before attempting to use the aforementioned three functions in a PDA application, use Get PDA Status (swi 6) to check the permission status of each function. (For a description of the required processing, please refer to the PDA Kernel Specification document.)

Call McxAllInfo() to check the restrictions on available functions.

This function performs process registration only. Before calling another process registration function or a Memory Card access function, check for process completion using McxSync().

### **Return value**

1: Process registration was accepted.

0: Process registration failed. (An attempt was made to register a new process before the previously registered process completed.)

See note on page 18-4 for more information.

### See also

McxAllInfo(), McxSync()

# **McxExecApl**

Execute a PDA application (process registration)

Library	Header File	Introduced	Documentation Date
libmcx.lib	libmcx.h	4.4	12/14/98
Syntax			
int McxExecApl (			
int <i>port</i> ,	Port number (see Table	18-1 on page 18-3)	
int <i>aplno,</i>	Block number of header execute.	which contains the desired	d PDA application to
	(Process registration fails specified.)	s if a non-negative value ot	her than 0-15 is
long <i>arg</i> )	,	application to be started.	

# Explanation

The PDA application with the specified header block number is executed. If the specified block number is not a header block of a PDA application, proper PDA operation cannot be guaranteed. In order to confirm that the target application has started, check the number of the currently executing PDA application by calling McxGetApl() or McxAllInfo().

When a header block number is specified for aplno, a termination request will be sent to the currently executing PDA application. Even with a termination request pending, the executing application will sometimes refuse to terminate.

When this function is called, an application termination request is sent from the PS as the flag (bit 11: PDA application termination) of the result (Get PDA Status (swi 6)) on the PDA application side. (The flag must be monitored periodically.) A PDA application for which a termination request was detected must rapidly switch to termination processing (swi 9, 17). (For a description of the required processing, please refer to the PDA Kernel Specification document.)

This function performs process registration only. Before calling another process registration function or a Memory Card access function, check for process completion using McxSync().

# **Return value**

1: Process registration was accepted.

0: Process registration failed. (An attempt was made to register a new process before the previously registered process completed, or a value other than 0-15 is specified as the block number.)

See note on page 18-4 for more information.

### See also

McxGetApl(), McxAllInfo(), McxSync()

# **McxExecFlag**

Set the PDA application / data ID flag (process registration)

Library	Header File	Introduced	Documentation Date
libmcx.lib	libmcx.h	4.4	12/14/98
Syntax			
int McxExecFlag( int <i>port</i> ,	Port number (see Tab	ble 18-1 on page 18-3	))
int <i>block,</i>	Port number (see Table 18-1 on page 18-3) Block number of the header which contains the desired file for which you wish to set the PDA application flag (The result of dividing the DIRENTRY member head by 64. If the specified value is other than 1-15, process registration fails.)		
int exec)	1: PDA application fla	ng set, 0: Flag cancelle	ed (All other values, same as 1)

### Explanation

Called and set when downloading a PDA application to the PDA. (May be called any time after the file is created.) The PDA application flag is set to 0 when a Memory Card file copy is performed from the PlayStation Memory Card set-up screen, etc.

By referring to the PDA kernel software interrupt (swi 24), the value of the PDA application flag can be used to determine whether or not the PDA application that is executing is an original download or one copied from another PDA and Memory Card. This function may be called as necessary, but is not required.

This function performs process registration only. Before calling another process registration function or a Memory Card access function, check for process completion using McxSync().

In libmcx, issuing only McxExecFlag() will not provide an McxSync() result of McxErrInvalid for a Memory Card. If successful, the PDA application flag will also be set for the corresponding section of the Memory Card which issued this instruction.

If the result from McxSync() is McxErrNewCard, processing will be interrupted for McxExecFlag(). Unverified flags should first be cleared using MemCardAccept() and \_card\_clear(), then process registration should be performed again.

# **Return value**

1: Process registration was accepted.

0: Process registration failed. (An attempt was made to register a new process before the previously registered process completed, or a value other than 1-15 was specified for the block number.)

See note on page 18-4 for more information.

# See also

McxSync()

# **McxFlashAcs**

Set a PDA application's flash memory write priority (process registration)

Library	Header File	Introduced	Documentation Date		
libmcx.lib	libmcx.h	4.4	12/14/98		
Syntax					
int McxFlashAcs (					
int <i>port</i> ,	Port number (see Table 18-1 on page 18-3)				
int <i>mode</i> )	0: Allows communication with the PlayStation to be temporarily				
	suspended so that the PDA application can write to the flash memory. 1: Disables writing to the flash memory.				
	(The meaning of all other values is the same as 1: disabled)				

### Explanation

While a PDA application is writing to the flash memory, performing communication with the PlayStation can lead to processing load and access contention problems. So, when a PDA application is able to write to the flash memory, the PlayStation-side program will first determine whether or not communication with the PDA might fail, then this function can be used to allow the flash memory to be written.

The default is to not allow the PDA application to write to the flash memory. In other words, communication with the PlayStation has priority over writing of the flash memory.

Communication with the PDA is sometimes interrupted while flash memory writing is enabled. Therefore, it sometimes is necessary to perform a retry in order to communicate reliably. Communication with the PDA can be interrupted in the following cases:

When \_card\_XXX() is used and the HwCARD | EvSpTIMOUT event is generated.

When MemCardXXX() is used and McxErrCardNotExist is returned in \*result of MemCardSync().

When McxXXX() is used and McxErrNoCard is returned in \*result of McxSync().

Call McxAllInfo() to check the restrictions on available functions.

Before attempting to write to the flash memory from a PDA application, use Get PDA Status (swi 6) to check the flash memory write enable status. (For a description of the required processing, please refer to the PDA Kernel Specification document.)

This function performs process registration only. Before calling another process registration function or a Memory Card access function, check for process completion using McxSync().

### **Return value**

1: Process registration was accepted.

0: Process registration failed. (An attempt was made to register a new process before the previously registered process completed.)

See note on page 18-4 for more information.

#### See also

McxAllInfo(), McxSync()

# **McxGetApl**

Obtain the block number where the executing PDA application is stored (process registration)

Library	Header File	Introduced	Documentation Date	
libmcx.lib	libmcx.h	4.4	12/14/98	
Syntax				
int McxGetApl (				
int <i>port</i> ,	Port number (see <sup>-</sup>	Table 18-1 on page 18-3)		
int *apIno)	Pointer to a memory location which returns the block number where the			
	executing PDA app	olication is stored.		

### Explanation

The block number of the header where the currently executing PDA application is stored is placed in the memory location pointed to by *aplno*.

If the currently executing application is the "Start-up Application", \*aplno returns 0.

If the currently executing application is other than the "Start-up Application", *\*aplno* returns the block number of the header where the application is stored.

When McxAllInfo() is used, the executing application number together with other information can be obtained during a single frame.

This function performs process registration only. The contents of the result buffer can be used after confirming that the process has completed. Use McxSync() to check for process completion.

### **Return value**

1: Process registration was accepted.

0: Process registration failed. (An attempt was made to register a new process before the previously registered process completed.)

See note on page 18-4 for more information.

#### See also

McxExecApl(), McxAllInfo(), McxSync()

# **McxGetMem**

Read the contents of PDA memory (process registration)

Library	Header File	Introduced	Documentation Date		
libmcx.lib	libmcx.h	4.4	12/14/98		
Syntax					
int McxGetMem (					
int <i>port</i> ,	Port number (see Table 18-1 on page 18-3)				
unsigned char *data,	Buffer for storing PDA memory read data				
unsigned <i>start</i> ,	Read start address				
unsigned <i>len</i> )	Read size (bytes), (128 bytes max.)				

### Explanation

The specified number of bytes of PDA memory are read from the specified start address and placed in the buffer pointed to by data.

Process registration fails if the read size exceeds 128 bytes. Registration also fails when the read range extends outside the areas shown below. **Note:** if an attempt is made to access address 0x2\*\*\*\*\* without specifying virtual flash memory, a bus error will be generated by the PDA.

Readable areas:0x0\*\*\*\*\*\*, 0x2\*\*\*\*\*\*, 0x4\*\*\*\*\*\*, 0x6\*\*\*\*\*\*, 0x8\*\*\*\*\*\*

0xA\*\*\*\*\*\*, 0xB\*\*\*\*\*\*, 0xC\*\*\*\*\*\*, 0xD\*\*\*\*\*\*

(\* = an arbitrary hex value)

This function performs process registration only. The contents of the result buffer can be used after confirming that the process has completed. Use McxSync() to check for process completion.

#### **Return value**

1: Process registration was accepted.

0: Process registration failed. (An attempt was made to register a new process before the previously registered process completed, or the read size exceeded 128 bytes. Also fails when an attempt is made to access an unavailable area of memory.)

See note on page 18-4 for more information.

# See also

McxSetMem(), McxSync()

# **McxGetSerial**

Get the PDA's serial number (process registration)

Library	Header File	Introduced	Documentation Date
libmcx.lib	libmcx.h	4.4	12/14/98

Syntax	
int McxGetSerial (	
int <i>port</i> ,	Port number (see Table 18-1 on page 18-3)
unsigned *serial)	Pointer to a memory location that will contain the obtained serial number

## Explanation

Gets the serial number of the PDA.

The serial number, together with other information, can also be obtained using McxAllInfo().

This function performs process registration only. The contents of the result buffer can be used after confirming that the process has completed. Use McxSync() to check for process completion.

### **Return value**

1: Process registration was accepted.

0: Process registration failed. (An attempt was made to register a new process before the previously registered process completed.)

See note on page 18-4 for more information.

#### See also

McxAllInfo(), McxGetMem(), McxSync()

# **McxGetTime**

Get the date and time (process registration)

	ntation Date	Documenta	Introduced	Header File	Library
IIDMCX.IID IIDMCX.N 4.4 12/14/98	(		4.4	libmov b	libmcx.lib

Syntax	
int McxGetTime (	
int <i>port</i> ,	Port number (see Table 18-1 on page 18-3)
unsigned char * <i>time</i> )	Buffer for storing the date and time (8 bytes)

### Explanation

Obtains the date and time from the PDA's real-time clock. The contents of the buffer are shown below. Information other than day of the week are returned as BCD values.

#### Table 18-5

Offset	0	1	2	3	4	5	6	7
Contents	100 years	Year	Month	Date	Day of week	Hr.	Min.	Sec.

The day of the week values returned in offset 4 are:

### Table 18-6

time[4]	0	1	2	3	4	5	6
Day of week	Sun	Mon	Tue	Wed	Thu	Fri	Sat

This function performs process registration only. The contents of the result buffer can be used after confirming that the process has completed. Use McxSync() to check for process completion.

Date and time information can be obtained, together with other information, using McxAllInfo().

### **Return value**

1: Process registration was accepted.

0: Process registration failed. (An attempt was made to register a new process before the previously registered process completed.)

See note on page 18-4 for more information.

#### See also

McxAllInfo(), McxSync()

# **McxGetUIFS**

Get user interface status (process registration)

Library	Header File	Introduced	Documentation Date
libmcx.lib	libmcx.h	4.4	12/14/98
Syntax			

Port number (see Table 18-1 on page 18-3)
Buffer for storing user interface status (8 bytes)

### Explanation

Obtains user interface status from the PDA. The contents of the buffer are shown below.

### Table 18-7

Offset	Contents		
0	Alarm time (minutes)		
1	Alarm time (hours)		
	(bit)7 RTC set		
	(bit)6-4 Area code		
2	(bit)3-2 Speaker volume		
	(bit)1 Key lock		
	(bit)0 Alarm		
3	Unused		
4	Font data start address (LSB)		
5	Font data start address (MSB)		
6	Unused		
7	Unused		

- Alarm time of day: 2 BCD digits each.
- RTC set: 0: RTC is unset (data invalid) after reset, 1: RTC set (data valid)
- Area code: 0: Japan, 1: North America, 2: Europe
- Speaker volume: 0: loud, 1: soft, 2: off
- Key lock: 0: unlocked, 1: locked
- Alarm: 0: off, 1: on
- Font data start address: Address relative to 0x4000000

This function performs process registration only. The contents of the result buffer can be used after confirming that the process has completed. Use McxSync() to check for process completion.

### **Return value**

1: Process registration was accepted.

0: Process registration failed. (An attempt was made to register a new process before the previously registered process completed.)

See note on page 18-4 for more information.

#### See also

McxSetUIFS(), McxSync()

# **McxHideTrans**

Hide the "data transfer" display (process registration)

Library	Header File	Introduced	Documentation Date
libmcx.lib	libmcx.h	4.4	12/14/98

#### Syntax

### int McxHideTrans ( int *port*)

Port number (see Table 18-1 on page 18-3)

## Explanation

Hides the "data transfer" display on the LCD screen made visible by McxShowTrans().

In order to avoid alternate sector processing when saving a PDA application file or a data file that contains a PDA file list icon (i.e., so that the PDA program can be saved to consecutive memory), call McxShowTrans() before opening the file. Then call McxHideTrans() after saving and closing the file.

When this function is called, a file transfer control callback is generated from the PDA kernel to the currently executing PDA application. This callback, previously registered for "start/stop the data transfer display" using the PDA's "set user callback (swi 1)" terminates the data transfer display on the LCD screen of the PDA. (For a description of the required processing, please refer to the PDA Kernel Specification document.)

This function performs process registration only. Before calling another process registration function or a Memory Card access function, check for process completion using McxSync().

### **Return value**

1: Process registration was accepted.

0: Process registration failed. (An attempt was made to register a new process before the previously registered process completed.)

See note on page 18-4 for more information.

### See also

McxShowTrans(), McxSync()

# McxReadDev

Read from the PDA device (process registration)

Library	Header File	Introduced	Documentation Date			
libmcx.lib	libmcx.h	4.4	12/14/98			
Syntax						
int McxReadDev (						
int <i>port</i> ,	Port number (see Table 18-1 on page 18-3)					
int <i>dev,</i>	Called device number (Reserved devices: 0: RTC read/write, 1: PDA memory read/write, 2: user interface status read/write)					
unsigned char * <i>param,</i> unsigned char * <i>data</i> )	Parameter passed to de Data read from device	vice				

#### Explanation

Performs a read from a user-defined device or from a reserved device provided on the PDA. In order read from a user-defined device, it is necessary to create a subroutine as specified in \pdadoc\doc\jp\word\pda\kernel.doc (Kernel Service Overview: Communication with the PlayStation : Device Entry Callbacks), then enter it in the device entry table in the Memory Card file header.

This function performs process registration only. The contents of the result buffer can be used after confirming that the process has completed. Use McxSync() to check for process completion.

### **Return value**

1: Process registration was accepted.

0: Process registration failed. (An attempt was made to register a new process before the previously registered process completed.)

See note on page 18-4 for more information.

### See also

McxWriteDev(), McxSync()

# **McxSetLED**

Switch the LED on/off (process registration)

Library	Header File	Introduced	Documentation Date
libmcx.lib	libmcx.h	4.4	12/14/98
Syntax int McxSetLED ( int <i>port</i> , int <i>mode</i> )		Table 18-1 on page 18-3) ther values: Turn LED on	

#### Explanation

Turns the LED on and off.

McxGetMem() and McxSetMem() can be used to check/set the on/off state of an LED, by directly accessing PIO0 and PIO1.

This function performs process registration only. Before calling another process registration function or a Memory Card access function, check for process completion using McxSync().

### **Return value**

1: Process registration was accepted.

0: Process registration failed. (An attempt was made to register a new process before the previously registered process completed.)

See note on page 18-4 for more information.

#### See also

McxGetMem(), McxSetMem(), McxSync()

# **McxSetMem**

Update the contents of PDA memory (process registration)

Library	Header File	Introduced	Documentation Date		
libmcx.lib	libmcx.h	4.4	12/14/98		
Syntax					
int McxSetMem (					
int <i>port</i> ,	Port number (see Table 18-1 on page 18-3)				
unsigned char *data,	Buffer containing the data to be written to PDA memory				
unsigned <i>start</i> ,	Write start address				
unsigned <i>len</i> )	Write size (bytes), (128 bytes max.)				

### Explanation

Overwrites the specified number of bytes of PDA memory starting at the specified address. Process registration fails if the write size exceeds 128 bytes. Registration also fails when the write range extends outside the areas shown below.

Readable areas:0x0\*\*\*\*\*\*, 0x6\*\*\*\*\*\*, 0xA\*\*\*\*\*\*

0xB\*\*\*\*\*\*, 0xC\*\*\*\*\*\*, 0xD\*\*\*\*\*\*

(\* = arbitrary hex value)

This function performs process registration only. Before calling another process registration function or a Memory Card access function, check for process completion using McxSync().

### **Return value**

1: Process registration was accepted.

0: Process registration failed. (An attempt was made to register a new process before the previously registered process completed, or the write size exceeded 128 bytes. Also fails when an attempt is made to access an unavailable area of memory.)

See note on page 18-4 for more information.

### See also

McxGetMem(), McxSync()

# **McxSetTime**

Set the date and time (process registration)

Library	Header File	Introduced	Documentation Date
libmcx.lib	libmcx.h	4.4	12/14/98
<b>Syntax</b> int McxSetTime ( int <i>port</i> , unsigned char *time)	,	Table 18-1 on page 18-3) ains the date and time to I	

#### Explanation

Sets the date and time in the PDA's real-time clock.

In order to set the real-time clock, 150 ms (worst case) are required after communication with the PDA is completed. During this interval, it is not possible to communicate with the PDA. Note that, if an attempt is made to communicate with the PDA during this time, McxSync() will return the McxErrNoCard (Memory Card not inserted) result, even though the PDA is inserted in the Memory Card slot.

The buffer contents are shown below. Information other than day of the week are returned as BCD values.

#### Table 18-8

Offset	0	1	2	3	4	5	6	7
Contents	100 vears	Year	Month	Date	Day of week	Hr.	Min.	Sec.

The relationship between the day of the week and the value returned in offset 4 is as follows:

#### Table 18-9

time[4]	0	1	2	3	4	5	6
Day of week	Sun	Mon	Tue	Wed	Thu	Fri	Sat

This function performs process registration only. Before calling another process registration function or a Memory Card access function, check for process completion using McxSync().

#### Return value

1: Process registration was accepted.

0: Process registration failed. (An attempt was made to register a new process before the previously registered process completed.)

See note on page 18-4 for more information.

#### See also

McxGetTime(), McxSync()

# **McxSetUIFS**

Set user interface status (process registration)

Library	Header File	Introduced	Documentation Date
libmcx.lib	libmcx.h	4.4	12/14/98

Syntax	
int McxSetUIFS (	
int <i>port</i> ,	Port number (see Table 18-1 on page 18-3)
unsigned char *data)	Buffer which contains the specified user interface status (8 bytes)

#### Explanation

Sets the PDA's user interface status. The contents of the buffer are shown below.

#### Table 18-10

Offset	Contents		
0	Alarm time (minutes)		
1	Alarm time (hours)		
	(bit)7 RTC set		
	(bit)6-4 Area code		
2	(bit)3-2 Speaker volume		
	(bit)1 Key lock		
	(bit)0 Alarm		
3	Unused		
4	Font data start address (LSB)		
5	Font data start address (MSB)		
6	Unused		
7	Unused		

- Alarm time of day: 2 BCD digits each.
- RTC set: 0: RTC is unset (data invalid) after reset, 1: RTC set (data valid)
- Area code: 0: Japan, 1: North America, 2: Europe
- Speaker volume: 0: loud, 1: soft, 2: off
- Key lock: 0: unlocked, 1: locked
- Alarm: 0: off, 1: on
- Font data start address: Address relative to 0x4000000

This function performs process registration only. Before calling another process registration function or a Memory Card access function, check for process completion using McxSync().

#### **Return value**

1: Process registration was accepted.

0: Process registration failed. (An attempt was made to register a new process before the previously registered process completed.)

See note on page 18-4 for more information.

#### See also

McxGetUIFS(), McxSync()

# **McxShowTrans**

Show the "data transfer" display (process registration)

Library	Header File	Introduced	Documentation Date			
libmcx.lib	libmcx.h	4.4	12/14/98			
Syntax						
int McxShowTrans (						
int <i>port</i> ,	Port number (see Table 18-1 on page 18-3)					
int <i>dir,</i>	Transfer direction. 0: PDA> PS, other values: PS> PDA					
int timeout)	Time until the display is cleared if a request to hide the "data transfer" display is not received. (1 second units in the activated application)					

### Explanation

In order to avoid alternate sector processing when saving a PDA application file or a data file that contains a PDA file list icon (i.e., so that the PDA program can be saved to consecutive memory), call McxShowTrans() before opening the file. Then call McxHideTrans() after saving and closing the file.

Since MemCardFormat() and \_card\_format() also initialize alternate sectors, do not call McxShowTrans() when formatting the Memory Card (formatting will fail without initializing the alternate sectors).

When this function is called, a file transfer control callback is generated from the PDA kernel to the currently executing PDA application. This callback, previously registered for "start/stop the data transfer display" using the PDA's "set user callback (swi 1)" terminates the data transfer display on the LCD screen of the PDA.

The timeout setting allows the PDA application itself to hide the "data transfer" display, if the PlayStation is reset unexpectedly, etc. Normally, McxHideTrans() is called to hide the display after the file transfer has completed.

(For a description of the required processing, please refer to the PDA Kernel Specification document.)

This function performs process registration only. Before calling another process registration function or a Memory Card access function, check for process completion using McxSync().

### **Return value**

1: Process registration was accepted.

0: Process registration failed. (An attempt was made to register a new process before the previously registered process completed.)

See note on page 18-4 for more information.

### See also

McxHideTrans(), McxSync()

# **McxStartCom**

Start the PDA system

Library	Header File	Introduced	Documentation Date
libmcx.lib	libmcx.h	4.4	12/14/98

#### Syntax

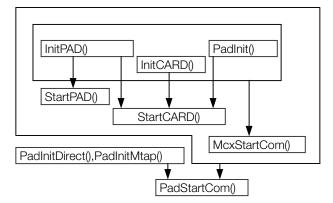
#### void McxStartCom(void)

#### Explanation

Starts the PDA system. Enables PDA processing-related interrupts, and allows each of the PDA's process registration functions to be used. The PDA library does not contain any initialization functions (like InitCARD() or MemCardInit()). Instead, the PDA system is activated simply by calling McxStartCom().

McxStartCom() has a restriction in that it must be called in a specific sequence relative to other functions.

For functions connected with arrows, the function at the starting point of the arrows must be called first.



A standard sequence would be as follows.

```
PadInit();
InitPAD();
StartPAD();
InitCARD();
StartCARD();
McxStartCom();
PadInitDirect();
PadStartCom();
```

However, the following three sets of function pairs cannot be called simultaneously:

[PadInit()],[InitPAD(),StartPAD()],[PadInitDirect(),PadStartCom()].

An appropriate set from the three sets should be selected when writing programs.

MemCardInit() and MemCardStart() can be replaced with InitCARD() and StartCARD(). InitPAD() and StartPAD() can be replaced with InitTAP() and StartTAP() or InitGun() and StartGUN().

See also

McxStopCom()

# **McxStopCom**

Stop the PDA system

Library	Header File	Introduced	Documentation Date
libmcx.lib	libmcx.h	4.4	12/14/98

### Syntax

## void McxStopCom(void)

### Explanation

Halts PDA system-related interrupts and shuts down the PDA system.

The McxStartCom() and McxStopCom() pair of start/stop functions must be correctly nested with the calling sequence of the start/stop function pairs determined in McxStartCom().

#### See also

McxStartCom()

# **McxSync**

Confirm the completion of a registered process

Library	Header File	Introduced	Documentation Date
libmcx.lib	libmcx.h	4.4	12/14/98
Syntax			
int McxSync (			
int <i>mode</i> ,	0: Wait until the registered process completes. 1: Check the current state and return it immediately.		
long *cmd,	Completed command number		
long *result)	Registered process result		

## Explanation

Use McxAllInfo(), McxCurrCtrl(), etc., to check the progress of a registered process. The command number of the executing or completed process is returned in *cmd*. The contents of *cmd* are shown in the following table.

#### Table 18-11

Value	Macro	Function
1	McxFuncGetApl	McxGetApl()
2	McxFuncExecApl	McxExecApl()
3	McxFuncGetTime	McxGetTime()
4	McxFuncGetMem	McxGetMem()
5	McxFuncSetMem	McxSetMem()
6	McxFuncShowTrans	McxShowTrans()
7	McxFuncHideTrans	McxHideTrans()
8	McxFuncCurrCtrl	McxCurrCtrl()
9	McxFuncSetLED	McxSetLED()
10	McxFuncGetSerial	McxGetSerial()
11	McxFuncExecFlag	McxExecFlag()
12	McxFuncAllInfo	McxAllInfo()
13	McxFuncFlashAcs	McxFlashAcs()
14	McxFuncReadDev	McxReadDev()
15	McxFuncWriteDev	McxWriteDev()
16	McxFuncGetUIFS	McxGetUIFS()
17	McxFuncSetUIFS	McxSetUIFS()
18	McxFuncSetTime	McxSetTime()

The processing result is returned in "result."

#### Table 18-12

Value	Macro	Result
0	McxErrSuccess	Normal termination
1	McxErrNoCard	Neither PDA nor Memory Card inserted
2	McxErrInvalid	Communication failure
3	McxErrNewCard	Normal termination (card has been swapped)

### **Return value**

Table 18-13

Value	Macro	Process state
0	McxSyncRun	Processing
1	McxSyncFin	Process complete
-1	McxSyncNone	Process unregistered

### See also

McxGetApl(), McxExecApl(), McxGetTime(), McxGetMem(), McxSetMem(), McxShowTrans(), McxHideTrans(), McxCurrCtrl(), McxFlashAcs(), McxSetLED(), McxGetSerial(), McxExecFlag(), McxAllInfo()

# **McxWriteDev**

Write to a PDA device (process registration)

Library	Header File	Introduced	Documentation Date
libmcx.lib	libmcx.h	4.4	12/14/98
Syntax			
int McxReadDev (			
int <i>port</i> ,	Port number (see Table 18-1 on page 18-3)		
int <i>dev,</i>	Called device number (Reserved devices: 0: RTC read/write,1: PDA memory read/write, 2: user interface status read/write)		
unsigned char * <i>param,</i> unsigned char * <i>data</i> )	Parameter passed to device Data written to device		

### Explanation

Performs a write to a user-defined device or to a reserved device provided on the PDA. In order to write to a user-defined device, it is necessary to create a subroutine as specified in the PDA Kernel Specification document (Kernel Services Overview - Device Entry Callback section of "Communication with the PlayStation"), then enter it in the device entry table in the Memory Card file header.

This function only registers a process. Check the contents of the buffer in which the results are stored after confirming that the process has completed. Use McxSync() to check for process completion.

### **Return value**

1: Process registration was accepted.

0: Process registration failed. (An attempt was made to register a new process before the previously registered process completed.)

See note on page 18-4 for more information.

See also

McxReadDev(), McxSync()

# Chapter 19: Memory Card GUI Module (mcgui) Table of Contents

### Structures

McGuiEnv	19-3
sMcGuiBg	19-4
sMcGuiCards	19-5
sMcGuiController	19-6
sMcGuiCursor	19-7
sMcGuiSnd	19-8
sMcGuiTexture	19-9
Functions	
McGuiLoad	19-10
McGuiSave	19-11

# McGuiEnv

Memory Card GUI module structure

Module	Header File	Introduced	Documentation Date
mcgui.obj	mcgui.h	4.4	12/14/98

## Structure

struct McGuiEnv {	
sMcGuiCards cards;	Memory Card data structure
sMcGuiBg bg;	BG data structure
sMcGuiController controller;	Controller-related data structure
sMcGuiSnd sound;	BGM and sound effect data structure
sMcGuiTexture texture;	Texture data structure
sMcGuiCursor cursor;	Cursor data structure

# };

### Explanation

This is the main structure used by the memory card GUI module.

Each member is a separate structure.

# sMcGuiBg

BG data structure

Module	Header File	Introduced	Documentation Date	
mcgui.obj	mcgui.h	4.4	12/14/98	
Structure				
struct sMcGuiBg {				
short <i>mode</i> ;	BG mode	BG mode		
signed char scrollDire	1: Use the textur ect; Scroll direction (v	0: up, 1: top left, 2: left, 3: bottom left 4: down, 5: botto		
signed char scrollSpe	ed; Scroll speed (valio	Scroll speed (valid when BG mode = $0$ )		
-	0: Stopped 1: 1/	0: Stopped 1: 1/60 sec., 2: 1/30 sec., 3: 1/20 sec.		
u_long* <i>timadr</i> ;	Header address of	of TIM data for BG (valid w	/hen BG mode = 1)	
};				
Explanation				

Part of the McGuiEnv structure.

# sMcGuiCards

Memory Card data structure

Module	Header File	Introduced	Documentation Date
mcgui.obj	mcgui.h	4.4	12/14/98
Structure			
struct sMcGuiCards { char <i>file</i> [21];		only ASCII except for minated by 0x00.	or 0x00, 0x2a(*), and 0x3f(?).
char <i>title</i> [65];	and level-1 kan	•	characters of (SJIS) non-kanji f to 0x889e cannot be used.
char <i>fram</i> e;	Reserved area	(unusable)	
char <i>block</i> ;		n images (automatica	
u_long* <i>iconAddr</i> ;		er address for icon ir	nage
u_long* dataAddr;		s of game data	
long <i>dataBytes</i> ; };	0	ne data bytes (128-b ne data blocks (1-15	- ,

# Explanation

This structure holds information used for loading and saving game data.

Part of the McGuiEnv structure.

# sMcGuiController

Controller data structure

Module Head	der File	Introduced	Documentation Date
mcgui.obj mcg	ui.h	4.4	12/14/98
Structure			
<pre>struct sMcGuiController {</pre>			
volatile u_char* <i>buf[2]</i> ;	C	ontroller's receive data buffer	
struct {			
int flag;			
u_long BUTTON_OK			
u_long BUTTON_CA	-	efault controller	
} type1; struct {	De		
int flag;			
u_long BUTTON_OK	:		
u_long BUTTON_CA			
} type2;	М	louse	
struct {			
int <i>flag;</i>	-		
u_long BUTTON_OK			
u_long BUTTON_CA	-	pologiovatial DUAL SHOCK	
} <i>type3</i> ; struct {	AI	nalog joystick, DUAL SHOCK	
int flag;			
u_long BUTTON_OK	:		
u_long BUTTON_CA			
} type4;	-	eGcon	
};			

## Explanation

This structure holds controller information. It is part of the McGuiEnv structure.

Set the *flag* members of the supported controller types to 1, and set the respective button codes in the *BUTTON\_OK/BUTTON\_CANCEL* fields. Set the *flag* members of unsupported controller types to 0.

# sMcGuiCursor

Cursor data structure

Module	Header File	Introduced	Documentation Date
mcgui.obj	mcgui.h	4.4	12/14/98

Structure

struct sMcGuiCursor {

char type;	Cursor shape (not supported)
u_char <i>r</i> ;	Color code (0-255)
u_char <i>g</i> ;	Color code (0-255)
u_char <i>b</i> ;	Color code (0-255)

};

### Explanation

This structure sets the color and shape of the menu cursor. It is part of the McGuiEnv structure.

**Note:** *type* is currently not supported.

# sMcGuiSnd

BGM and sound effects data structure

Module	Header File	Introduced	Documentation Date	
mcgui.obj	mcgui.h	4.4	12/14/98	
Structure				
struct sMcGuiSnd {				
int <i>MVOL</i> ;	Main volum	e (0-127)		
int <i>isReverb</i> ;	0: reverb O	0: reverb OFF, 1: reverb ON		
int reverbType;	Reverb type	Reverb type		
int reverbDepth;	Reverb dep	oth (0-127)		
struct {				
int <i>isbgm</i> ;	0: no BGM,	0: no BGM, 1:BGM		
u_long* seq;	Header add	Header address of SEQ data		
u_long* <i>vh</i> ;	Header add	Header address of VH data for SEQ		
u_long* <i>vb</i> ;	Header add	Header address of VB data for SEQ		
int SVOL;	SEQ volum	SEQ volume (0-127)		
} bgm;				
struct {				
int <i>isse</i> ;		0: no sound effects, 1: sound effects		
u_long* <i>vh</i> ;		Header address of VH data for SE		
u_long* <i>vb</i> ;		Header address of VB data for SE		
int <i>vol</i> ;		Sound effects volume		
int <i>prog</i> ;		Sound effects program number		
int TONE_OK;		Tone number of confirmation/execution tone		
int TONE_CANC		Tone number of CANCEL tone		
int TONE_CURS		Tone number during cursor operation		
int TONE_ERRO	<b>R;</b> Tone numb	er of error tone		
} se;				
};				

## Explanation

This structure contains information about the BGM that plays on the Memory Card screen and the sound effect that is produced when the cursor is moved, etc.

# sMcGuiTexture

Texture data structure

Module	Header File	Introduced	Documentation Date
mcgui.obj	mcgui.h	4.4	12/14/98

## Structure

struct sMcGuiTexture {

u\_long\* *addr*; Header address of TIM data

};

## Explanation

This structure specifies the texture data used internally by the module. It is part of the McGuiEnv structure.

Note: For format information, refer to the Run-time Library Overview.

# McGuiLoad

Load game data

Module	Header File	Introduced	Documentation Date
mcgui.obj	mcgui.h	4.4	12/14/98
Syntax			
int McGuiLoad( <mark>McGuiEnv</mark> * <i>env</i> )	Memory Card GUI module structure		
Explanation			
Invokes the load operat	ion of the Memory Car	d screen.	
Terminates when the lo	ad has completed or w	hen the cancel button is	clicked on the Slot Selection scree

### **Return value**

1 after the load operation completes

0 if the cancel button was used to terminate the load

-1 if an invalid value is specified in the McGuiEnv structure

# **McGuiSave**

Save game data

Module	Header File	Introduced	Documentation Date
mcgui.obj	mcgui.h	4.4	12/14/98

Memory Card GUI module structure

### Syntax

int McGuiSave(

McGuiEnv \*env

)

# Explanation

Invokes the save operation of the Memory Card screen.

Terminates when the save is completed or when the cancel button is clicked on the Slot Selection screen.

### **Return value**

1 after the save operation completes.

0 if the cancel button was used to terminate the save.

-1 if an invalid value is specified in the McGuiEnv structure.

# Index

#### **Structures**

\_GsFCALL (libgs), 9-27 \_GsPOSITION (libgs), 9-30 \_SsFCALL (libsnd), 14-12

## С

CdIAtv (libcd), 10-3 CdIFILE (libcd), 10-4 CdIFILTER (libcd), 10-5 CdILOC (libcd), 10-6 CRVECTOR3 (libgte), 8-5 CRVECTOR4 (libgte), 8-7

### D

DECDCTENV (libpress), 6-3 DIRENTRY (libapi), 1-3 DISPENV (libgpu), 7-4 DIVPOLYGON3 (libgte), 8-8 DIVPOLYGON4 (libgte), 8-9 DR\_AREA (libgpu), 7-7 DR\_ENV (libgpu), 7-8 DR\_LOAD (libgpu), 7-9 DR MODE (libapu), 7-10, 7-11 DR\_OFFSET (libgpu), 7-12 DR\_STP (libgpu), 7-13 DR\_TPAGE (libgpu), 7-14 DR\_TWIN (libgpu), 7-15 DRAWENV (libgpu), 7-5 DsIATV (libds), 11-3 DsIFILE (libds), 11-4 DsIFILTER (libds), 11-5 DslLOC (libds), 11-6 DVECTOR (libgte), 8-10

# Е

ENCSPUENV (libpress), 6-4 EvCB (libapi), 1-4 EVECTOR (libgte), 8-11 EXEC (libapi), 1-5

## G

GsARGUNIT (libhmd), 17-3 GsARGUNIT\_ANIM (libhmd), 17-4 GsARGUNIT\_GND... (libhmd), 17-5 GsARGUNIT\_IMAGE (libhmd), 17-6 GsARGUNIT\_JntMIMe (libhmd), 17-7 GsARGUNIT\_NORMAL (libhmd), 17-8 GsARGUNIT RstJntMIMe (libhmd), 17-9 GsARGUNIT\_RstVNMIMe (libhmd), 17-10 GsARGUNIT\_SHARED (libhmd), 17-11 GsARGUNIT\_VNMIMe (libhmd), 17-12 GsBG (libgs), 9-3 GsBOXF (libgs), 9-4 GsCELL (libgs), 9-5 GsCOORD2PARAM (libgs), 9-6 GsCOORDINATE2 (libgs), 9-7 GsCOORDUNIT (libhmd), 17-13 GsDOBJ2 (libgs), 9-8 GsDOBJ3 (libgs), 9-10 GsDOBJ5 (libgs), 9-11 GsF\_LIGHT (libgs), 9-14

GsFOGPARAM (libgs), 9-13 GsGLINE (libgs), 9-15 GsIMAGE (libgs), 9-16 GsLINE (libgs), 9-17 GsMAP (libgs), 9-18 GsOBJTABLE2 (libgs), 9-19 GsOT (libgs), 9-20 GsOT\_TAG (libgs), 9-21 GsRVIEW2 (libgs), 9-22 GsRVIEWUNIT (libhmd), 17-14 GsSEH (libhmd), 17-15 GsSEQ (libhmd), 17-16 GsSPRITE (libgs), 9-23 GsTYPEUNIT (libhmd), 17-18 GsUNIT (libhmd), 17-20 GsVIEW2 (libgs), 9-25 GsVIEWUNIT (libhmd), 17-21 GsWORKUNIT (libhmd), 17-22

# L

LINE\_F2, LINE\_F3, LINE\_F4 (libgpu), 7-16 LINE\_G2, LINE\_G3, LINE\_G4 (libgpu), 7-17

## Μ

MATRIX (libgte), 8-12 McGuiEnv (mcgui), 19-3

## Ρ

POL3 (libgte), 8-13 POL4 (libgte), 8-14 POLY\_F3, POLY\_F4 (libgpu), 7-19 POLY\_FT3, POLY\_FT4 (libgpu), 7-20 POLY\_G3, POLY\_G4 (libgpu), 7-22 POLY\_GT3, POLY\_GT4 (libgpu), 7-23 ProgAtr (libsnd), 14-5

# Q

QMESH (libgte), 8-15

## R

RECT (libgpu), 7-25, 7-26 RVECTOR (libgte), 8-16

# S

sMcGuiBg (mcgui), 19-4 sMcGuiCards (mcgui), 19-5 sMcGuiController (mcgui), 19-6 sMcGuiCursor (mcgui), 19-7 sMcGuiSnd (mcgui), 19-8 sMcGuiTexture (mcgui), 19-9 SndRegisterAttr (libsnd), 14-6 SndVoiceStats (libsnd), 14-7 SndVolume (libsnd), 14-8 SndVolume2 (libsnd), 14-9 SPOL (libgte), 8-17 SPRT (libgpu), 7-27 SPRT\_8, SPRT\_16 (libgpu), 7-28 SpuCommonAttr (libspu), 15-5 SpuDecodeData (libspu), 15-6 SpuEnv (libspu), 15-7

SpuExtAttr (libspu), 15-8 SpuReverbAttr (libspu), 15-10 SpuStEnv (libspu), 15-11 SpuStVoiceAttr, 15-12 SpuVoiceAttr (libspu), 15-13 SpuVolume (libspu), 15-14 StHEADER (libcd), 10-7 SVECTOR (libgte), 8-18

## т

TCB (libapi), 1-6 TCBH (libapi), 1-7

### Functions

\_96\_init (libapi), 1-78 \_96\_remove (libapi), 1-79 \_boot (libapi), 1-80 \_bu\_init (libcard), 4-6 \_card\_auto (libcard), 4-7 \_card\_chan (libcard), 4-8 \_card\_clear (libcard), 4-9 \_card\_format (libcard), 4-10 card info (libcard), 4-11 \_card\_load (libcard), 4-12 \_card\_read (libcard), 4-13 \_card\_status (libcard), 4-14 \_card\_wait (libcard), 4-15 \_card\_write (libcard), 4-16 \_comb\_control (libcomb), 13-3 \_get\_errno (libapi), 1-81 \_get\_error (libapi), 1-82 \_new\_card (libcard), 4-17 \_sio\_control (libsio), 16-6

## A

abs (libc/libc2), 2-2 acos (libmath), 3-3 AddCOMB (libcomb), 13-6 AddPrim (libgpu), 7-33 AddPrims (libgpu), 7-34 AddSIO (libsio), 16-3 ApplyMatrix (libgte), 8-21 ApplyMatrixLV (libgte), 8-22 ApplyMatrixSV (libgte), 8-23 ApplyRotMatrix (libgte), 8-24 ApplyRotMatrixLV (libgte), 8-25 ApplyTransposeMatrixLV (libgte), 8-26 asin (libmath), 3-4 atan (libmath), 3-5 atan2 (libmath), 3-6 atof (libc/libc2), 3-7 atoi (libc/libc2), 2-3 atol (libc/libc2), 2-4 AverageZ3 (libgte), 8-27 AverageZ4 (libgte), 8-28

# В

bcmp (libc/libc2), 2-5 bcopy (libc/libc2), 2-6 BreakDraw (libgpu), 7-35 bsearch (libc/libc2), 2-7 bzero (libc/libc2), 2-8

## С

calloc (libc/libc2), 2-9 calloc2 (libapi), 1-9 calloc3 (libapi), 1-10

Run-Time Library Reference

TILE (libgpu), 7-29 TILE\_1, TILE\_8, TILE\_16 (libgpu), 7-30 TIM\_IMAGE (libgpu), 7-31 TMD\_PRIM (libgpu), 7-32 TMD\_STRUCT (libgs), 9-26 TMESH (libgte), 8-19 ToT (libapi), 1-8

### V

VabHdr (libsnd), 14-10 VagAtr (libsnd), 14-11 VECTOR (libgte), 8-20

catan (libgte), 8-29 CatPrim (libgpu), 7-36 ccos (libgte), 8-30 cd (libapi), 1-11 CdComstr (libcd), 10-8 CdControl (libcd), 10-9 CdControlB (libcd), 10-11 CdControlF (libcd), 10-12 CdDataCallback (libcd), 10-13 CdDataSync (libcd), 10-14 CdDiskReady (libcd), 10-15 CdFlush (libcd), 10-16 CdGetDiskType (libcd), 10-17 CdGetSector (libcd), 10-18 CdGetSector2 (libcd), 10-19 CdGetToc (libcd), 10-20 CdInit (libcd), 10-21 CdIntstr (libcd), 10-22 CdIntToPos (libcd), 10-23 CdLastCom (libcd), 10-24 CdLastPos (libcd), 10-25 CdMix (libcd), 10-26 CdMode (libcd), 10-27 CdPlay (libcd), 10-28 CdPosToInt (libcd), 10-29 CdRead (libcd), 10-30 CdRead2 (libcd), 10-31 CdReadBreak (libcd), 10-32 CdReadCallback (libcd), 10-33 CdReadExec (libcd), 10-34 CdReadFile (libcd), 10-35 CdReadSync (libcd), 10-36 CdReady (libcd), 10-37 CdReadyCallback (libcd), 10-38 CdReset (libcd), 10-39 CdSearchFile (libcd), 10-40 CdSetDebug (libcd), 10-41 CdStatus (libcd), 10-42 CdSync (libcd), 10-43 CdSyncCallback (libcd), 10-44 ceil (libmath), 3-8 ChangeClearPAD (libapi), 1-12 ChangeTh (libapi), 1-13 CheckCallback (libetc), 12-3 CheckPrim (libgpu), 7-37 ClearImage (libgpu), 7-38 ClearImage2 (libgpu), 7-39 ClearOTag (libgpu), 7-40 ClearOTagR (libgpu), 7-41 Clip3F (libgte), 8-31, 8-33 Clip3FP (libgte), 8-31, 8-33 Clip3FT (libgte), 8-31, 8-33 Clip3FTP (libgte), 8-31, 8-33 Clip3G (libgte), 8-31, 8-33 Clip3GP (libgte), 8-31, 8-33

Clip3GT (libgte), 8-31, 8-33 Clip3GTP (libgte), 8-31, 8-33 cln (libgte), 8-35 close (libapi), 1-14 CloseEvent (libapi), 1-15 CloseTh (libapi), 1-16 ColorCol (libgte), 8-36 ColorDpq (libgte), 8-37 ColorMatCol (libgte), 8-38 ColorMatDpq (libgte), 8-39 CompMatrix (libgte), 8-40 CompMatrixLV (libgte), 8-41 ContinueDraw (libgpu), 7-42 cos (libmath), 3-9 cosh (libmath), 3-10 csin (libgte), 8-42 csqrt (libgte), 8-43

#### D

DecDCTBufSize (libpress), 6-5 DecDCTGetEnv (libpress), 6-6 DecDCTin (libpress), 6-7 DecDCTinCallback (libpress), 6-8 DecDCTinSync (libpress), 6-9 DecDCTout (libpress), 6-10 DecDCToutCallBack (libpress), 6-11 DecDCToutSync (libpress), 6-12 DecDCTPutEnv (libpress), 6-13 DecDCTReset (libpress), 6-14 DecDCTvlc (libpress), 6-15 DecDCTvlc2 (libpress), 6-16 DecDCTvlcBuild (libpress), 6-17 DecDCTvlcSize (libpress), 6-18 DecDCTvlcSize2 (libpress), 6-19 delete (libapi), 1-23 DeliverEvent (libapi), 1-17 DelSIO (libsio), 16-4 DisableEvent (libapi), 1-18 DisablePAD (libapi), 1-19 DisableTAP (libtap), 12-4 DivideF3 (libgte), 8-44 DivideF4 (libgte), 8-44 DivideFT3 (libgte), 8-44 DivideFT4 (libgte), 8-44 DivideG3 (libgte), 8-44 DivideG4 (libgte), 8-44 DivideGT3 (libgte), 8-44 DivideGT4 (libgte), 8-44 dmy\_Ss... (libsnd), 14-14 dmyGsPrst... (libgs), 9-31 dmyGsTMD... (libgs), 9-32 DpqColor (libgte), 8-46 DpqColor3 (libgte), 8-47 DpqColorLight (libgte), 8-48 DrawOTag (libgpu), 7-43, 7-47 DrawOTag2 (libgpu), 7-44 DrawOTagEnv (libgpu), 7-45 DrawOTagIO (libgpu), 7-46 DrawSync (libgpu), 7-48 DrawSyncCallback (libgpu), 7-49 DsClose (libds), 11-7, 11-9, 11-22 DsCommand (libds), 11-8 DsControl (libds), 11-10 DsControlB (libds), 11-11 DsControlF (libds), 11-12 DsDataCallback (libds), 11-13 DsDataSync (libds), 11-14 DsEndReadySystem (libds), 11-15 DsFlush (libds), 11-16 DsGetDiskType (libds), 11-17 DsGetSector (libds), 11-18

DsGetSector2 (libds), 11-19 DsGetToc (libds), 11-20 DsInit (libds), 11-21 DsIntToPos (libds), 11-23 DsLastPos (libds), 11-24, 11-25 DsMix (libds), 11-26 DsPacket (libds), 11-27 DsPlay (libds), 11-28 DsPosToInt (libds), 11-29 DsQueueLen (libds), 11-30 DsRead (libds), 11-31 DsRead2 (libds), 11-32 DsReadBreak (libds), 11-33 DsReadCallback (libds), 11-34 DsReadExec (libds), 11-35 DsReadFile (libds), 11-36 DsReadSync (libds), 11-37 DsReady (libds), 11-38 DsReadyCallback (libds), 11-39 DsReadySystemMode (libds), 11-40 DsReset (libds), 11-41 DsSearchFile (libds), 11-42 DsSetDebug (libds), 11-43 DsShellOpen (libds), 11-44 DsStartReadySystem (libds), 11-45 DsStatus (libds), 11-46 DsSync (libds), 11-47 DsSyncCallback (libds), 11-48 DsSystemStatus (libds), 11-49 DumpClut (libgpu), 7-50 DumpDispEnv (libgpu), 7-51 DumpDrawEnv (libgpu), 7-52 DumpOTag (libgpu), 7-53 DumpTPage (libgpu), 7-54

## Е

EigenMatrix (libgte), 8-49 EnableEvent (libapi), 1-20 EnablePAD (libapi), 1-21 EnableTAP (libtap), 12-5 EncSPU (libpress), 6-20 EnterCriticalSection (libapi), 1-22 erase (libapi), 1-23 Exception (libapi), 1-24 Exec (libapi), 1-25 exit (libc/libc2), 2-10 ExtiCriticalSection (libapi), 1-26 exp (libmath), 3-11

## F

firstfile (libapi), 1-27 floor (libmath), 3-13 FlushCache (libapi), 1-28 fmod (libmath), 3-14 FntFlush (libgpu), 7-55 FntLoad (libgpu), 7-56 FntDpen (libgpu), 7-57 FntPrint (libgpu), 7-58 format (libapi), 1-29 free (libc/libc2), 2-11 free2 (libapi), 1-30 free3 (libapi), 1-31 freexp (libmath), 3-15

# G

getc (libc/libc2), 2-12 getchar (libc/libc2), 2-13 GetClut (libgpu), 7-59 GetConf (libapi), 1-32 GetCr (libapi), 1-33 GetDispEnv (libgpu), 7-60 GetDrawArea (libgpu), 7-61 GetDrawEnv (libgpu), 7-62 GetDrawMode (libgpu), 7-63 GetDrawOffset (libgpu), 7-64 GetGp (libapi), 1-34 GetGraphDebug (libgpu), 7-65 GetODE (libgpu), 7-66 GetRCnt (libapi), 1-35 qets (libc/libc2), 2-14 GetSp (libapi), 1-36 GetSr (libapi), 1-37 GetSysSp (libapi), 1-38 GetTexWindow (libgpu), 7-67 GetTimSize (libgpu), 7-68 GetTPage (libgpu), 7-69 GetVideoMode (libetc), 12-6 GsA4div... (libgs), 9-33 GsClearOt (libgs), 9-36 GsClearVcount (libgs), 9-37 GsCutOt (libgs), 9-38 GsDefDispBuff (libgs), 9-39 GsDefDispBuff2 (libgs), 9-40 GsDrawOt (libgs), 9-41 GsDrawOtIO (libgs), 9-42 GsGetActiveBuffer (libgs), 9-43 GsGetHeadpUnit (libhmd), 17-23 GsGetLs (libgs), 9-44 GsGetLsUnit (libhmd), 17-24 GsGetLw (libgs), 9-45 GsGetLws (libgs), 9-46 GsGetLwsUnit (libhmd), 17-25 GsGetLwUnit (libhmd), 17-26 GsGetTimInfo (libgs), 9-47 GsGetVcount (libgs), 9-48 GsGetWorkBase (libgs), 9-49 GsInit3D (libgs), 9-50 GsInitCoordinate2 (libgs), 9-51 GsInitFixBg16 (libgs), 9-52 GsInitFixBg32 (libgs), 9-52 GsInitGraph (libgs), 9-53 GsInitGraph2 (libgs), 9-54 GsInitRstNrmMIMe (libhmd), 17-27 GsInitRstVtxMIMe (libhmd), 17-28 GsInitVcount (libgs), 9-55 GsLinkAnim (libhmd), 17-29 GsLinkObject3 (libgs), 9-56 GsLinkObject4 (libgs), 9-57 GsLinkObject5 (libgs), 9-58 GsMapCoordUnit (libhmd), 17-30 GsMapModelingData (libgs), 9-59 GsMapUnit (libhmd), 17-31 GsMulCoord0 (libgs), 9-60 GsMulCoord2 (libgs), 9-61 GsMulCoord3 (libgs), 9-62 GsPresetObject (libgs), 9-63 GsPrst... (libgs), 9-64 GsScaleScreen (libgs), 9-67 GsScanAnim (libhmd), 17-32 GsScanUnit (libhmd), 17-33 GsSetAmbient (libgs), 9-68 GsSetClip (libgs), 9-69 GsSetClip2 (libgs), 9-70 GsSetClip2D (libgs), 9-71 GsSetDrawBuffClip (libgs), 9-72 GsSetDrawBuffOffset (libgs), 9-73 GsSetFlatLight (libgs), 9-74 GsSetFogParam (libgs), 9-75 GsSetLightMatrix (libgs), 9-76 GsSetLightMatrix2 (libgs), 9-77

GsSetLightMode (libgs), 9-78 GsSetLsMatrix (libgs), 9-79 GsSetOffset (libgs), 9-80 GsSetOrign (libgs), 9-81 GsSetProjection (libgs), 9-82 GsSetRefView2 (libgs), 9-83 GsSetRefView2L (libgs), 9-84 GsSetRefViewLUnit (libhmd), 17-34 GsSetRefViewUnit (libhmd), 17-35 GsSetView2 (libgs), 9-85 GsSetViewUnit (libhmd), 17-36 GsSetWorkBase (libgs), 9-86 GsSortBg, GsSortFastBg (libgs), 9-87 GsSortBoxFill (libgs), 9-88 GsSortClear (libgs), 9-89 GsSortFixBg16 (libgs), 9-90 GsSortFixBg32 (libgs), 9-90 GsSortGLine (libgs), 9-91 GsSortLine (libgs), 9-91 GsSortObject3 (libgs), 9-92 GsSortObject4 (libgs), 9-93 GsSortObject4J (libgs), 9-94 GsSortObject5 (libgs), 9-95 GsSortObject5J (libgs), 9-96 GsSortOt (libgs), 9-97 GsSortPoly (libgs), 9-98 GsSortSprite, GsSortFastSprite, GsSortFlipSprite (libgs), 9-99 GsSortUnit (libhmd), 17-37 GsSwapDispBuffer (libgs), 9-100 GsTMDdiv... (libgs), 9-101 GsTMDfast... (libgs), 9-105 GsTMDfastN... (libgs), 9-105 GsU ... (libhmd), 17-38 GsU\_03000000 (libhmd), 17-39 GsU\_03000001... (libhmd), 17-41 GsU\_03010110... (libhmd), 17-43 GsU\_04010010... (libhmd), 17-45 ateMIMefunc (libate), 8-50

## Н

hypot (libmath), 3-16

## I

InitCARD (libcard), 4-3 InitClip (libgte), 8-51 InitGeom (libgte), 8-52 InitGUN (libgun), 12-7 InitHeap (libapi), 1-39 InitHeap2 (libapi), 1-40 InitHeap3 (libapi), 1-41 InitPAD (libapi), 1-42 InitTAP (libtap), 12-8 Intpl (libgte), 8-53 InvSquareRoot (libgte), 8-54 ioctl (libapi), 1-43 Iseek (libapi), 1-49 IsEndPrim (libgpu), 7-70 IsIdleGPU (libgpu), 7-71 IsIdMatrix (libgte), 8-55

## Κ

KanjiFntClose (libgpu), 7-72 KanjiFntFlush (libgpu), 7-73 KanjiFntOpen (libgpu), 7-74 KanjiFntPrint (libgpu), 7-75 Krom2RawAdd (libapi), 1-44 Krom2RawAdd2 (libapi), 1-45 Krom2Tim (libgpu), 7-76

## L

labs (libc/libc2), 2-16 Idexp (libmath), 3-17 LightColor (libgte), 8-56 Load (libapi), 1-46 LoadAverage0 (libgte), 8-57 LoadAverage12 (libgte), 8-58 LoadAverageByte (libgte), 8-59 LoadAverageCol (libgte), 8-60 LoadAverageShort0 (libgte), 8-61 LoadAverageShort12 (libgte), 8-62 LoadClut (libgpu), 7-77 LoadClut2 (libgpu), 7-78 LoadExec (libapi), 1-47 LoadImage (libgpu), 7-79 LoadImage2 (libgpu), 7-80 LoadTest (libapi), 1-48 LoadTPage (libgpu), 7-81 LocalLight (libgte), 8-63 log (libmath), 3-18 log10 (libmath), 3-19 longjmp (libc/libc2), 2-17 Lzc (libgte), 8-64

### Μ

malloc (libc/libc2), 2-18 malloc2 (libapi), 1-50 malloc3 (libapi), 1-51 MargePrim (libgpu), 7-82 MatrixNormal (libgte), 8-65 MatrixNormal\_0 (libgte), 8-66 MatrixNormal\_1 (libgte), 8-67 MatrixNormal\_2 (libgte), 8-68 McGuiLoad (mcgui), 19-10, 19-11 McxAllInfo (libmcx), 18-3 McxCardType (libmcx), 18-5 McxCurrCtrl (libmcx), 18-6 McxExecApl (libmcx), 18-7 McxExecFlag (libmcx), 18-8 McxFlashAcs (libmcx), 18-9 McxGetApl (libmcx), 18-10 McxGetMem (libmcx), 18-11 McxGetSerial (libmcx), 18-12 McxGetTime (libmcx), 18-13 McxGetUIFS (libmcx), 18-14 McxHideTrans (libmcx), 18-15 McxReadDev (libmcx), 18-16 McxSetLED (libmcx), 18-17 McxSetMem (libmcx), 18-18 McxSetTime (libmcx), 18-19 McxSetUIFS (libmcx), 18-20 McxShowTrans (libmcx), 18-21 McxStartCom (libmcx), 18-22 McxStopCom (libmcx), 18-23 McxSync (libmcx), 18-24 McxWriteDev (libmcx), 18-26 MemCardAccept (libmcrd), 5-3 MemCardCallback (libmcrd), 5-4 MemCardClose (libmcrd), 5-5 MemCardCreateFile (libmcrd), 5-6 MemCardDeleteFile (libmcrd), 5-7 MemCardEnd (libmcrd), 5-8 MemCardExist (libmcrd), 5-9 MemCardFormat (libmcrd), 5-10 MemCardGetDirentry (libmcrd), 5-11 MemCardInit (libmcrd), 5-12 MemCardOpen (libmcrd), 5-13 MemCardReadData (libmcrd), 5-14 MemCardReadFile (libmcrd), 5-15 MemCardStart (libmcrd), 5-16

MemCardStop (libmcrd), 5-17 MemCardSync (libmcrd), 5-18, 5-19 MemCardWriteData (libmcrd), 5-20 MemCardWriteFile (libmcrd), 5-21 memchr (libc/libc2), 2-19 memcmp (libc/libc2), 2-20 memcpy (libc/libc2), 2-21 memmove (libc/libc2), 2-22 memset (libc/libc2), 2-23 modf (libmath), 3-20 Movelmage (libgpu), 7-83 Movelmage2 (libgpu), 7-84 MulMatrix (libgte), 8-69 MulMatrix0 (libgte), 8-70 MulMatrix2 (libgte), 8-71 MulRotMatrix (libgte), 8-72 MulRotMatrix0 (libgte), 8-73

### Ν

nextfile (libapi), 1-52 NextPrim (libgpu), 7-85 NormalClip (libgte), 8-74 NormalColor (libgte), 8-75 NormalColor3 (libgte), 8-75 NormalColor3 (libgte), 8-76 NormalColorCol (libgte), 8-77 NormalColorCol\_nom (libgte), 8-77 NormalColorCol3 (libgte), 8-78 NormalColorCol3\_nom (libgte), 8-78 NormalColorCol3\_nom (libgte), 8-78 NormalColorDpq (libgte), 8-79 NormalColorDpq3\_nom (libgte), 8-80 NormalColorDpq3\_nom (libgte), 8-80

# 0

open (libapi), 1-53 OpenEvent (libapi), 1-54 OpenTh (libapi), 1-55 OpenTIM (libgpu), 7-86 OpenTMD (libgpu), 7-87 otz2p (libgte), 8-81 OuterProduct0 (libgte), 8-82 OuterProduct12 (libgte), 8-83

# Ρ

p2otz (libgte), 8-84 PadChkVsync (libpad), 12-9 PadEnableCom (libpad), 12-10 PadEnableGun (libpad), 12-11 PadGetState (libpad), 12-12 PadInfoAct (libpad), 12-13 PadInfoComb (libpad), 12-15 PadInfoMode (libpad), 12-16 PadInit (libetc), 12-18 PadInitDirect (libpad), 12-19 PadInitGun (libpad), 12-20 PadInitMtap (libpad), 12-22 PadRead (libetc), 12-23 PadRemoveGun (libpad), 12-24 PadSetAct (libpad), 12-25 PadSetActAlign (libpad), 12-27 PadSetMainMode (libpad), 12-28 PadStartCom (libpad), 12-29 PadStop (libetc), 12-30 PadStopCom (libpad), 12-31 pers map (libgte), 8-85 PhongLine (libgte), 8-86 PopMatrix (libgte), 8-87

pow (libmath), 3-21 printf (libc/libc2), 2-24 printf2 (libmath), 3-22 PushMatrix (libgte), 8-88 putc (libc/libc2), 2-25 putchar (libc/libc2), 2-26 PutDispEnv (libgpu), 7-88 PutDrawEnv (libgpu), 7-89 puts (libc/libc2), 2-27

## Q

qsort (libc/libc2), 2-28

### R

rand (libc/libc2), 2-29 ratan2 (libgte), 8-89 rcos (libgte), 8-90 RCpolyF3 (libgte), 8-91 RcpolyF4 (libgte), 8-92 RCpolyFT3 (libgte), 8-91 RcpolyFT4 (libgte), 8-92 RCpolyG3 (libgte), 8-91 RcpolyG4 (libgte), 8-92 RCpolyGT3 (libgte), 8-91 RcpolyGT4 (libgte), 8-92 read (libapi), 1-56 ReadColorMatrix (libgte), 8-93 ReadGeomOffset (libgte), 8-94 ReadGeomScreen (libgte), 8-95 ReadLightMatrix (libgte), 8-96 ReadRGBfifo (libgte), 8-97 ReadRotMatrix (libgte), 8-98 ReadSXSYfifo (libgte), 8-99 ReadSZfifo3 (libgte), 8-100 ReadSZfifo4 (libgte), 8-101 ReadTIM (libgpu), 7-90 ReadTMD (libgpu), 7-91 realloc (libc/libc2), 2-30 realloc2 (libapi), 1-57 realloc3 (libapi), 1-58 RemoveGUN (libgun), 12-32 rename (libapi), 1-59 ResetCallback (libetc), 12-33 ResetGraph (libgpu), 7-92 ResetRCnt (libapi), 1-60 RestartCallback (libetc), 12-34 ReturnFromException (libapi), 1-61 RotAverage3 (libgte), 8-102 RotAverage3\_nom (libgte), 8-102 RotAverage4 (libgte), 8-103 RotAverageNclip3 (libgte), 8-104 RotAverageNclip3\_nom (libgte), 8-105 RotAverageNclip4 (libgte), 8-106 RotAverageNclipColorCol3 (libgte), 8-107 RotAverageNclipColorCol3\_nom (libgte), 8-108 RotAverageNclipColorDpq3 (libgte), 8-109 RotAverageNclipColorDpq3\_nom (libgte), 8-110 RotColorDpq (libgte), 8-111 RotColorDpq\_nom (libgte), 8-112 RotColorDpg3 (libgte), 8-113 RotColorDpq3\_nom (libgte), 8-114 RotColorMatDpg (libgte), 8-115 RotMatrix (libgte), 8-116 RotMatrix \_gte libgte), 8-118 RotMatrixC (libgte), 8-119 RotMatrixX (libgte), 8-120 RotMatrixY (libgte), 8-121 RotMatrixYXZ\_gte (libgte), 8-122 RotMatrixZ (libgte), 8-123 RotMatrixZYX\_gte (libgte), 8-124

RotMeshH (libgte), 8-125 RotMeshPrimQ\_T (libgte), 8-126 RotMeshPrimR\_... (libgte), 8-127 RotMeshPrimS ... (libgte), 8-128 RotNclip3 (libgte), 8-129 RotNclip3\_nom (libgte), 8-130 RotNclip4 (libgte), 8-131 RotPMD\_... (libgte), 8-132 RotPMD\_SV\_... (libgte), 8-133 RotRMD\_... (libgte), 8-134 RotRMD SV... (libgte), 8-135 RotSMD\_... (libgte), 8-136 RotSMD\_SV\_... (libgte), 8-137 RotTrans (libgte), 8-138 RotTrans\_nom (libgte), 8-139 RotTransPers (libgte), 8-140 RotTransPers\_nom (libgte), 8-141 RotTransPers3 (libgte), 8-142 RotTransPers3\_nom (libgte), 8-143 RotTransPers3N (libgte), 8-144 RotTransPers4 (libgte), 8-145 RotTransPers4\_nom (libgte), 8-146 RotTransPersN (libgte), 8-147 RotTransSV (libgte), 8-148 rsin (libate), 8-149

### S

ScaleMatrix (libgte), 8-150 ScaleMatrixL (libgte), 8-151 SelectGUN (libgun), 12-35 SendTAP (libtap), 12-36 SetBackColor (libgte), 8-152 SetColorMatrix (libgte), 8-153 SetConf (libapi), 1-62 SetDefDispEnv (libgpu), 7-93 SetDefDrawEnv (libgpu), 7-94 SetDispMask (libgpu), 7-95 SetDrawArea (libgpu), 7-96 SetDrawEnv (libgpu), 7-97 SetDrawLoad (libgpu), 7-98 SetDrawMode (libgpu), 7-99 SetDrawMove (libgpu), 7-100 SetDrawOffset (libgpu), 7-101 SetDrawStp (libgpu), 7-102 SetDrawTPage (libgpu), 7-103 SetDumpFnt (libgpu), 7-104 SetFarColor (libgte), 8-154 SetFogFar (libgte), 8-155 SetFogNear (libgte), 8-156 SetFogNearFar (libgte), 8-157 SetGeomOffset (libgte), 8-158 SetGeomScreen (libgte), 8-159 SetGraphDebug (libgpu), 7-105 setjmp (libc/libc2), 2-31 SetLightMatrix (libgte), 8-160 SetLineF2, SetLineF3, SetLineF4 (libgpu), 7-106 SetLineG2, SetLineG3, SetLineG4 (libgpu), 7-106 SetMem (libapi), 1-63 SetMulMatrix (libgte), 8-161 SetMulRotMatrix (libgte), 8-162 SetPolyF3, SetPolyF4 (libgpu), 7-107 SetPolyG3, SetPolyG4 (libgpu), 7-107 SetPolyGT3, SetPolyGT4 (libgpu), 7-107 SetRCnt (libapi), 1-64 SetRGBcd (libgte), 8-163 SetRotMatrix (libgte), 8-164 SetSemiTrans (libgpu), 7-108 SetShadeTex (libgpu), 7-109 SetSp (libapi), 1-65 SetSprt, SetSprt8, SetSprt16 (libgpu), 7-110 SetTexWindow (libgpu), 7-111

Run-Time Library Reference

SetTile, SetTile1, SetTile8, SetTile16 (libgpu), 7-112 SetTransMatrix (libgte), 8-165 SetVideoMode (libetc), 12-38 sin (libmath), 3-23 sinh (libmath), 3-24 Sio1Callback (libsio), 16-5 sprintf (libc/libc2), 2-32 sprintf2 (libmath), 3-25 SpuClearReverbWorkArea (libspu), 15-15 SpuFlush (libspu), 15-16 SpuFree (libspu), 15-17 SpuGetAllKeysStatus (libspu), 15-18 SpuGetCommonAttr (libspu), 15-19 SpuGetCommonCDMix (libspu), 15-20 SpuGetCommonCDReverb (libspu), 15-21 SpuGetCommonCDVolume (libspu), 15-22 SpuGetCommonMasterVolume (libspu), 15-23 SpuGetCommonMasterVolumeAttr (libspu), 15-24 SpuGetCommonMasterVolumeX (libspu), 15-25 SpuGetIRQ (libspu), 15-26 SpuGetIRQAddr (libspu), 15-27 SpuGetKeyStatus (libspu), 15-28 SpuGetMute (libspu), 15-29 SpuGetNoiseClock (libspu), 15-30 SpuGetNoiseVoice (libspu), 15-31 SpuGetPitchLFOVoice (libspu), 15-32 SpuGetReverb (libspu), 15-33 SpuGetReverbModeDelayTime (libspu), 15-34 SpuGetReverbModeDepth (libspu), 15-35 SpuGetReverbModeFeedback (libspu), 15-36 SpuGetReverbModeParam (libspu), 15-37 SpuGetReverbModeType (libspu), 15-38 SpuGetReverbVoice (libspu), 15-39 SpuGetTransferMode (libspu), 15-40 SpuGetTransferStartAddr (libspu), 15-41 SpuGetVoiceADSR (libspu), 15-42 SpuGetVoiceADSRAttr (libspu), 15-43 SpuGetVoiceAR (libspu), 15-44 SpuGetVoiceARAttr (libspu), 15-45 SpuGetVoiceAttr (libspu), 15-46 SpuGetVoiceDR (libspu), 15-47 SpuGetVoiceEnvelope (libspu), 15-48 SpuGetVoiceEnvelopeAttr (libspu), 15-49 SpuGetVoiceLoopStartAddr (libspu), 15-50 SpuGetVoiceNote (libspu), 15-51 SpuGetVoicePitch (libspu), 15-52 SpuGetVoiceRR (libspu), 15-53 SpuGetVoiceRRAttr (libspu), 15-54 SpuGetVoiceSampleNote (libspu), 15-55 SpuGetVoiceSL (libspu), 15-56 SpuGetVoiceSR (libspu), 15-57 SpuGetVoiceSRAttr (libspu), 15-58 SpuGetVoiceStartAddr (libspu), 15-59 SpuGetVoiceVolume (libspu), 15-60 SpuGetVoiceVolumeAttr (libspu), 15-61 SpuGetVoiceVolumeX (libspu), 15-62 Spulnit (libspu), 15-63 SpulnitHot (libspu), 15-64 SpulnitMalloc (libspu), 15-65 SpulsReverbWorkAreaReserved (libspu), 15-66 SpulsTransferCompleted (libspu), 15-67, 15-68 SpuMalloc (libspu), 15-69 SpuMallocWithStartAddr (libspu), 15-70 SpuNGetVoiceAttr (libspu), 15-71 SpuNSetVoiceAttr (libspu), 15-72 SpuQuit (libspu), 15-73 SpuRead (libspu), 15-74 SpuReadDecodedData (libspu), 15-75 SpuReserveReverbWorkArea (libspu), 15-76 SpuRGetAllKeysStatus (libspu), 15-77 SpuRSetVoiceAttr (libspu), 15-78

SpuSetCommonAttr (libspu), 15-79 SpuSetCommonCDMix (libspu), 15-81 SpuSetCommonCDReverb (libspu), 15-82 SpuSetCommonCDVolume (libspu), 15-83 SpuSetCommonMasterVolume (libspu), 15-84 SpuSetCommonMasterVolumeAttr (libspu), 15-85 SpuSetEnv (libspu), 15-86 SpuSetIRQ (libspu), 15-87 SpuSetIRQAddr (libspu), 15-88 SpuSetIRQCallback (libspu), 15-89 SpuSetKey (libspu), 15-90 SpuSetKeyOnWithAttr (libspu), 15-91 SpuSetMute (libspu), 15-92 SpuSetNoiseClock (libspu), 15-93 SpuSetNoiseVoice (libspu), 15-94 SpuSetPitchLFOVoice (libspu), 15-95 SpuSetReverb (libspu), 15-96 SpuSetReverbDepth (libspu), 15-97 SpuSetReverbModeDelayTime (libspu), 15-98 SpuSetReverbModeDepth (libspu), 15-99 SpuSetReverbModeFeedback (libspu), 15-100 SpuSetReverbModeParam (libspu), 15-101 SpuSetReverbModeType (libspu), 15-103 SpuSetReverbVoice (libspu), 15-104 SpuSetTransferCallback (libspu), 15-105 SpuSetTransferMode (libspu), 15-106 SpuSetTransferStartAddr (libspu), 15-107 SpuSetVoiceADSR (libspu), 15-108 SpuSetVoiceADSRAttr (libspu), 15-109 SpuSetVoiceAR (libspu), 15-110 SpuSetVoiceARAttr (libspu), 15-111 SpuSetVoiceAttr (libspu), 15-112 SpuSetVoiceDR (libspu), 15-116 SpuSetVoiceLoopStartAddr (libspu), 15-117 SpuSetVoiceNote (libspu), 15-118 SpuSetVoicePitch (libspu), 15-119 SpuSetVoiceRR (libspu), 15-120 SpuSetVoiceRRAttr (libspu), 15-121 SpuSetVoiceSampleNote (libspu), 15-122 SpuSetVoiceSL (libspu), 15-123 SpuSetVoiceSR (libspu), 15-124 SpuSetVoiceSRAttr (libspu), 15-125 SpuSetVoiceStartAddr (libspu), 15-126 SpuSetVoiceVolume (libspu), 15-127 SpuSetVoiceVolumeAttr (libspu), 15-128 SpuStart (libspu), 15-129 SpuStGetStatus (libspu), 15-130 SpuStGetVoiceStatus (libspu), 15-131 SpuStInit (libspu), 15-132 SpuStQuit (libspu), 15-133 SpuStSetPreparationFinishedCallback (libspu), 15-134 SpuStSetStreamFinishedCallback (libspu), 15-135 SpuStSetTransferFinishedCallback (libspu), 15-136 SpuStTransfer (libspu), 15-137 SpuWrite (libspu), 15-138 SpuWriteO (libspu), 15-139 SpuWritePartly (libspu), 15-140 sqrt (libmath), 3-26 Square SL0 (libgte), 8-170 Square SL12 (libgte), 8-171 Square SS0 (libgte), 8-172 Square SS12 (libgte), 8-173 Square0 (libgte), 8-166 Square12 (libgte), 8-167 SquareRoot0 (libgte), 8-168 SquareRoot12 (libgte), 8-169 srand (libc/libc2), 2-33 SsAllocateVoices (libsnd), 14-15 SsBlockVoiceAllocation (libsnd), 14-16 SsChannelMute (libsnd), 14-17 SsEnd (libsnd), 14-18

SsGetActualProgFromProg (libsnd), 14-19 SsGetChannelMute (libsnd), 14-20 SsGetCurrentPoint (libsnd), 14-21 SsGetMute (libsnd), 14-22 SsGetMVol (libsnd), 14-23 SsGetNck (libsnd), 14-24 SsGetRVol (libsnd), 14-25 SsGetSerialAttr (libsnd), 14-26 SsGetSerialVol (libsnd), 14-27 SsGetVoiceMask (libsnd), 14-28 SsInit (libsnd), 14-29 SsInitHot (libsnd), 14-30 SslsEos (libsnd), 14-31 SsPitchFromNote (libsnd), 14-32 SsPlayBack (libsnd), 14-33 SsQueueKeyOn (libsnd), 14-34 SsQueueRegisters (libsnd), 14-35 SsQueueReverb (libsnd), 14-37 SsQuit (libsnd), 14-38 SsSepClose (libsnd), 14-39 SsSepOpen (libsnd), 14-40 SsSepOpenJ (libsnd), 14-41 SsSepPause (libsnd), 14-42 SsSepPlay (libsnd), 14-43 SsSepReplay (libsnd), 14-44 SsSepSetAccelerando (libsnd), 14-45 SsSepSetCrescendo (libsnd), 14-46 SsSepSetDecrescendo (libsnd), 14-47 SsSepSetRitardando (libsnd), 14-48 SsSepSetVol (libsnd), 14-49 SsSepStop (libsnd), 14-50 SsSeqCalledTbyT (libsnd), 14-51 SsSeqClose (libsnd), 14-52 SsSegGetVol (libsnd), 14-53 SsSeqOpen (libsnd), 14-54 SsSeqOpenJ (libsnd), 14-55 SsSeqPause (libsnd), 14-56 SsSeqPlay (libsnd), 14-57 SsSeqPlayPtoP, 14-58 SsSeqReplay (libsnd), 14-59 SsSeqSetAccelerando (libsnd), 14-60 SsSegSetCrescendo (libsnd), 14-61 SsSeqSetDecrescendo (libsnd), 14-62 SsSeqSetNext (libsnd), 14-63 SsSeqSetRitardando (libsnd), 14-64 SsSeqSetVol (libsnd), 14-65 SsSeqSkip, 14-66 SsSeqStop (libsnd), 14-67 SsSetAutoKeyOffMode (libsnd), 14-68 SsSetCurrentPoint, 14-69 SsSetLoop (libsnd), 14-70 SsSetMarkCallback (libsnd), 14-71 SsSetMono (libsnd), 14-72 SsSetMute (libsnd), 14-73 SsSetMVol (libsnd), 14-74 SsSetNck (libsnd), 14-24 SsSetNext (libsnd), 14-75 SsSetNoiseOff (libsnd), 14-24 SsSetNoiseOn (libsnd), 14-24 SsSetReservedVoice (libsnd), 14-76 SsSetRVol (libsnd), 14-77 SsSetSerialAttr (libsnd), 14-78 SsSetSerialVol (libsnd), 14-79 SsSetStereo (libsnd), 14-80 SsSetTableSize (libsnd), 14-81 SsSetTempo (libsnd), 14-82 SsSetTickCallBack (libsnd), 14-83 SsSetTickMode (libsnd), 14-84 SsSetVoiceMask (libsnd), 14-85 SsSetVoiceSettings (libsnd), 14-86 SsStart (libsnd), 14-87

SsStart2 (libsnd), 14-88 SsUnBlockVoiceAllocation (libsnd), 14-89 SsUtAllKeyOff (libsnd), 14-90 SsUtAutoPan (libsnd), 14-91 SsUtAutoVol (libsnd), 14-92 SsUtChangeADSR (libsnd), 14-93 SsUtChangePitch (libsnd), 14-94 SsUtFlush (libsnd), 14-95 SsUtGetDetVVol (libsnd), 14-96 SsUtGetProgAtr (libsnd), 14-97 SsUtGetReverbType (libsnd), 14-98 SsUtGetVabHdr (libsnd), 14-99 SsUtGetVagAddr (libsnd), 14-100 SsUtGetVagAddrFromTone (libsnd), 14-101 SsUtGetVagAtr (libsnd), 14-102 SsUtGetVBaddrInSB (libsnd), 14-103 SsUtGetWol (libsnd), 14-104 SsUtKeyOff (libsnd), 14-105 SsUtKeyOffV (libsnd), 14-106 SsUtKeyOn (libsnd), 14-107 SsUtKeyOnV (libsnd), 14-108 SsUtPitchBend (libsnd), 14-109 SsUtReverbOff (libsnd), 14-110 SsUtReverbOn (libsnd), 14-111 SsUtSetDetVVol (libsnd), 14-112 SsUtSetProgAtr (libsnd), 14-113 SsUtSetReverbDelay (libsnd), 14-114 SsUtSetReverbDepth (libsnd), 14-115 SsUtSetReverbFeedback (libsnd), 14-116 SsUtSetReverbType (libsnd), 14-117 SsUtSetVabHdr (libsnd), 14-118 SsUtSetVagAtr (libsnd), 14-119 SsUtSetVVol (libsnd), 14-120 SsVabClose (libsnd), 14-121 SsVabFakeBody (libsnd), 14-122 SsVabFakeHead (libsnd), 14-123 SsVabOpen (libsnd), 14-124 SsVabOpenHead (libsnd), 14-125 SsVabOpenHeadSticky (libsnd), 14-126 SsVabTransBody (libsnd), 14-127 SsVabTransBodyPartly (libsnd), 14-128 SsVabTransCompleted (libsnd), 14-129 SsVabTransfer (libsnd), 14-130 SsVoiceCheck (libsnd), 14-131 SsVoKeyOff (libsnd), 14-132 SsVoKeyOn (libsnd), 14-133 StartCARD (libcard), 4-4 StartGUN (libgun), 12-39 StartPAD (libapi), 1-66 StartRCnt (libapi), 1-67 StartTAP (libtap), 12-40 StCdInterrupt (libcd), 10-45 StClearRing (libcd), 10-46 StFreeRing (libcd), 10-47 StGetBackloc (libcd), 10-48 StGetNext (libcd), 10-49 StGetNextS (libcd), 10-50 StNextStatus (libcd), 10-51 StopCallback (libetc), 12-41 StopCARD (libcard), 4-5 StopGUN (libgun), 12-42 StopPAD (libapi), 1-68 StopRCnt (libapi), 1-69 StopTAP (libtap), 12-43 Storelmage (libgpu), 7-113 Storelmage2 (libgpu), 7-114 strcat (libc/libc2), 2-34 strchr (libc/libc2), 2-35 strcmp (libc/libc2), 2-36 strcpy (libc/libc2), 2-37 strcspn (libc/libc2), 2-38

StRingStatus (libcd), 10-52 strlen (libc/libc2), 2-39 strncat (libc/libc2), 2-40 strncmp (libc/libc2), 2-41 strncpy (libc/libc2), 2-42 strpbrk (libc/libc2), 2-43 strrchr (libc/libc2), 2-44 strspn (libc/libc2), 2-45 strstr (libc/libc2), 2-46 strtod (libc/libc2), 3-27 strtok (libc/libc2), 2-47 strtol (libc/libc2), 2-48 strtoul (libc/libc2), 2-49 StSetChannel (libcd), 10-53 StSetEmulate (libcd), 10-54 StSetMask (libcd), 10-55 StSetRing (libcd), 10-56 StSetStream (libcd), 10-57 StUnSetRing (libcd), 10-58 SubPol3 (libgte), 8-174 SubPol4 (libgte), 8-175 SwEnterCriticalSection (libapi), 1-70 SwExitCriticalSection (libapi), 1-71 SystemError (libapi), 1-72

# Т

tan (libmath), 3-28 tanh (libmath), 3-29

#### Macros

### A

addPrim (libgpu), 7-33 addPrims (libgpu), 7-34 addVector (libgpu), 7-118 applyVector (libgpu), 7-119

# С

catPrim (libgpu), 7-36 ChangeClearSIO (libcomb), 13-7 CombAsyncRequest (libcomb), 13-9 CombBytesRemaining (libcomb), 13-10 CombBytesToRead (libcomb), 13-11 CombBytesToWrite (libcomb), 13-12 CombCancelRead (libcomb), 13-13 CombCancelWrite (libcomb), 13-14 CombControlStatus (libcomb), 13-15 CombCTS (libcomb), 13-16 CombGetBPS (libcomb), 13-17 CombGetMode (libcomb), 13-18 CombGetPacketSize (libcomb), 13-19 CombReset (libcomb), 13-20 CombResetError (libcomb), 13-21 CombResetVBLANK (libcomb), 13-22 CombSetBPS (libcomb), 13-23 CombSetControl (libcomb), 13-24 CombSetMode (libcomb), 13-25 CombSetPacketSize (libcomb), 13-26 CombSetRTS (libcomb), 13-27 CombSioStatus (libcomb), 13-28 CombWaitCallback (libcomb), 13-29 copyVector (libgpu), 7-120

# D

DelCOMB (libcomb), 13-8 dump... (libgpu), 7-124 dumpClut (libgpu), 7-50 dumpMatrix (libgpu), 7-121 TermPrim (libgpu), 7-115 TestEvent (libapi), 1-73 TransMatrix (libgte), 8-176 TransposeMatrix (libgte), 8-177 TransRot\_32 (libgte), 8-180 TransRotPers (libgte), 8-178 TransRotPers3 (libgte), 8-179

# U

undelete (libapi), 1-74 UnDeliverEvent (libapi), 1-75

## V

VectorNormal (libgte), 8-181 VectorNormalS (libgte), 8-182 VectorNormalSS (libgte), 8-183 VSync (libetc), 7-116 VSyncCallback (libetc), 7-117

## W

WaitEvent (libapi), 1-76 write (libapi), 1-77

dumpRECT (libgpu), 7-122 dumpTPage (libgpu), 7-54 dumpVector (libgpu), 7-123

# F

fabs (libmath), 3-12

# G

getClut (libgpu), 7-59 getTPage (libgpu), 7-69 GsClearDispArea (libgs), 9-110 GsIncFrame (libgs), 9-111 GsSetAzwh (libgs), 9-112

## 

isendprim (libgpu), 7-70 isXXXX... (libc/libc2), 2-15

# Ν

nextPrim (libgpu), 7-85

# S

setClut (libgpu), 7-125 setDrawTPage (libgpu), 7-103 setLineF2, setLineF3, setLineF4 (libgpu), 7-106 setLineG2, setLineG3, setLineG4 (libgpu), 7-106 setPolyF3, setPolyF4 (libgpu), 7-107 setPolyG3, setPolyG4 (libgpu), 7-107 setRECT (libgpu), 7-126 setRGB0, setRGB1, setRGB2, setRGB3 (libgpu), 7-127 setSemiTrans (libgpu), 7-108 setShadeTex (libgpu), 7-109 setSprt, setSprt8, setSprt16 (libgpu), 7-110 setTexWindow (libgpu), 7-111

#### I-10 Index

setTile, setTile1, setTile8, setTile16 (libgpu), 7-112 setTPage (libgpu), 7-128 setUV0, setUV3, setUV4 (libgpu), 7-129 SetUVWH (libgpu), 7-130 setVector (libgpu), 7-131 setWH (libgpu), 7-132 setXY0, set XY2, setXY3, setXY4 (libgpu), 7-133 setXYWH (libgpu), 7-134

# Т

termPrim (libgpu), 7-115 toascii (libc/libc2), 2-50 tolower (libc/libc2), 2-51 toupper (libc/libc2), 2-52